

# Doing Business 2018 Reforming to Create Jobs





Comparing Business Regulation for Domestic Firms in **190** Economies

© 2018 International Bank for Reconstruction and Development / The World Bank 1818 H Street NW Washington DC 20433 Telephone: 202-473-1000 Internet: www.worldbank.org

This work is a product of the staff of The World Bank with external contributions. The findings, interpretations, and conclusions expressed in this work do not necessarily reflect the views of The World Bank, its Board of Executive Directors, or the governments they represent.

The World Bank does not guarantee the accuracy of the data included in this work. The boundaries, colors, denominations, and other information shown on any map in this work do not imply any judgment on the part of The World Bank concerning the legal status of any territory or the endorsement or acceptance of such boundaries.

## **Rights and Permissions**

The material in this work is subject to copyright. Because The World Bank encourages dissemination of its knowledge, this work may be reproduced, in whole or in part, for noncommercial purposes as long as full attribution to this work is given.

Any queries on rights and licenses, including subsidiary rights, should be addressed to World Bank Publications, The World Bank Group, 1818 H Street NW, Washington, DC 20433, USA; fax: 202-522-2625; e-mail: pubrights@worldbank.org.

Cover design: Corporate Visions, Inc.

# Doing Business 2018 Reforming to Create Jobs



COMPARING BUSINESS REGULATION FOR DOMESTIC FIRMS IN **190** ECONOMIES **A World Bank Group Flagship Report** 



# Resources on the Doing Business website

### **Current features**

News on the Doing Business project http://www.doingbusiness.org

## Rankings

How economies rank—from 1 to 190 *http://www.doingbusiness.org/rankings* 

## Data

All the data for 190 economies—topic rankings, indicator values, lists of regulatory procedures and details underlying indicators http://www.doingbusiness.org/data

## **Reports**

Access to *Doing Business* reports as well as subnational and regional reports, case studies and customized economy and regional profiles

http://www.doingbusiness.org/reports

## Methodology

The methodologies and research papers underlying *Doing Business* http://www.doingbusiness.org/methodology

## Research

Abstracts of papers on *Doing Business* topics and related policy issues http://www.doingbusiness.org/research

## **Doing Business reforms**

Short summaries of DB2018 business regulation reforms and lists of reforms since DB2006 http://www.doingbusiness.org/reforms

### **Historical data**

Customized data sets since DB2004 http://www.doingbusiness.org/custom-query

## **Law library**

Online collection of business laws and regulations relating to business http://www.doingbusiness.org/law-library

## Contributors

More than 13,000 specialists in 190 economies who participate in Doing Business http://www.doingbusiness.org/contributors /doing-business

### **Entrepreneurship data**

Data on new business density (number of newly registered companies per 1,000 working-age people) for 143 economies http://www.doingbusiness.org/data /exploretopics/entrepreneurship

## **Distance to frontier**

Data benchmarking 190 economies to the frontier in regulatory practice and a distance to frontier calculator http://www.doingbusiness.org /data/distance-to-frontier

## Information on good practices

Showing where the many good practices identified by *Doing Business* have been adopted http://www.doingbusiness.org/data /good-practice



- Doing Business 2018 is the 15th in a series of annual reports investigating the regulations that enhance business activity and those that constrain it. Doing Business presents quantitative indicators on business regulation and the protection of property rights that can be compared across 190 economies—from Afghanistan to Zimbabwe—and over time.
- Doing Business measures aspects of regulation affecting 11 areas of the life of a business. Ten of these areas are included in this year's ranking on the ease of doing business: starting a business, dealing with construction permits, getting electricity, registering property, getting credit, protecting minority investors, paying taxes, trading across borders, enforcing contracts and resolving insolvency. Doing Business also measures features of labor market regulation, which is not included in this year's ranking.
- Data in *Doing Business 2018* are current as of June 1, 2017. The indicators are used to analyze economic outcomes and identify what reforms of business regulation have worked, where and why.

# Contents

- iv Foreword
- 1 Overview
- 11 About Doing Business
- 22 Reforming the Business Environment in 2016/17

## **Case studies**

- 39 Starting a Business Transparency of information at business registries
- 45 Dealing with Construction Permits Private sector participation in construction regulation
- 51 Registering Property Using information to curb corruption
- 56 Resolving Insolvency The challenges of successfully implementing insolvency reforms
- 62 References
- 67 Data Notes
- 119 Distance to Frontier and Ease of Doing Business Ranking
- 126 Summaries of Doing Business Reforms in 2016/17
- 142 Country Tables
- 206 Labor Market Regulation
- 222 Acknowledgments



# Foreword

In its 14 years of publication, *Doing Business* has come a long way. At a recent international forum, I heard the leaders of India and the Russian Federation talking about how important it is for their countries to improve their *Doing Business* rankings and create more jobs for young workers.

When the first edition was published in September 2003, little data was available on regulation affecting business activity. Doing Business created a new approach to policy reform-one informed by hard data and focused on domestic companies. The objectives of Doing Business are as clear as they are ambitious: to inform the design of reforms and motivate these reforms through country benchmarking. Behind each set of indicators lies rigorous academic analysis, done in cooperation with leading scholars. For example, the indicators on efficient insolvency systems were created with the help of Professor Oliver Hart from Harvard University, the 2016 Nobel Prize winner in economics.<sup>1</sup> In the years since the start of the project, over 3,000 peer-reviewed academic papers and another 7,000 working papers have been written using the Doing Business data. Their findings improve our knowledge of how economic policy works.

Since its inception-when Doing Business covered 145 economies-the scope of the report has expanded to 190 economies worldwide. The regulatory areas measured by the report have also been expanded to include more aspects that are relevant to the daily operations of domestic small and medium-size firms. For eight of the 11 Doing Business indicator sets, the report's traditional focus on efficiency-defined as the time, cost and number of interactions necessary to incorporate a new business or connect a warehouse to the electrical grid-has been complemented with a new focus on regulatory quality. Doing Business data shows that efficiency and quality go hand in hand, reinforcing each other.

Despite these additions and improvements, one aspect of *Doing Business* has remained unchanged: its focus on promoting regulatory reform that strengthens the ability of the private sector to create jobs, lift people out of poverty and create more opportunities for the economy to prosper. The notion that the private sector has substantial economic, social and development impact is now universally recognized. Responsible for an estimated 90% of employment in developing economies, the private sector

1. Djankov and others 2008.

is ideally placed to alleviate poverty by providing the opportunities to secure a good and sustainable standard of living.

Policy reforms catalyze private investment. Promoting a well-functioning private sector is a major undertaking for any government. It requires long-term policies of removing administrative barriers and strengthening laws that promote entrepreneurship. Hard data helps do that. It gives a voice to the people to demand improved public services. It also increases government accountability. Over the past decade, more than 60 economies have established regulatory reform committees that use the *Doing Business* indicators. As a result, governments have reported more than 3,180 regulatory reforms, including about 920 reforms that have been inspired by *Doing Business*. This is true impact.

Kristalina Georgieva Chief Executive Officer The World Bank Washington, DC



- Doing Business uses 11 indicator sets to measure aspects of business regulation that matter for entrepreneurship.
- Although good regulatory practices can be found around the world, they are most common in OECD highincome economies and the economies of Europe and Central Asia.
- Sub-Saharan Africa has the widest variation in performance among the areas measured by *Doing Business*, with Mauritius standing at 25 in the ranking and Somalia at 190.
- South Asia is the only region not represented in the top 50 ranking for ease of doing business. However, India stands out this year as one of the 10 economies that improved the most in the areas measured by *Doing Business*.
- The regions with the highest share of reforming economies in *Doing Business* 2018 are Europe and Central Asia, South Asia and Sub-Saharan Africa.
- Crises are opportunities for reform; economies are more likely to implement regulatory reforms in the areas measured by *Doing Business* when there is fiscal distress. Evidence shows that an economic crisis creates a stronger motivation for reform than a change of government.
- Better performance in *Doing Business* is associated with lower levels of unemployment and poverty.

# Overview

This year marks the 15th *Doing Business* report. Since the inception of the project in 2003, the global business regulatory environment has changed dramatically. Governments around the world have embraced and nurtured advances in information technology to reduce bureaucratic hurdles and increase transparency. Today, in 65 of the 190 economies covered by *Doing Business*, entrepreneurs can complete at least one business incorporation procedure online, compared with only nine of the 145 economies measured in *Doing Business 2004*. Furthermore, in 31 economies it is now possible to initiate a commercial dispute online. This kind of progress can also be observed in the other areas measured by *Doing Business*.

Doing Business measures aspects of business regulation and their implications for firm establishment and operations. It does not include all the issues that are relevant for businesses' decisions, but it does cover important areas that are under the control of policy makers. Governments worldwide recognize the economic and political benefits of improved business regulation. In fact, 119 of the 190 economies measured by Doing Business 2018 enacted at least one business regulation reform in 2016/17. Of these, 79.8% implemented at least one reform for a second consecutive year and 64.7% for a third.

Business regulation can enable new ideas to come to life. When a software engineer realizes that she can develop a better and less-expensive product than is currently available, she may choose to start her own company to develop the idea. She will be more likely to become an entrepreneur in an economy where the rules governing start-ups are accessible, transparent and predictable. Conversely, in an economy where business regulation is cumbersome or ambiguous, she may be less willing to start her own company. In this case, the economy forfeits a new entrepreneur —as well as the associated capital investment and job creation. In turn, consumers have fewer, lower quality and more expensive product choices. Such a scenario highlights the way in which cumbersome regulation can distort resource allocation by stifling entrepreneurial endeavors in favor of maintaining a less optimal status quo.

Consider the case of the potential software entrepreneur. If she were a national of Canada, it would take just two procedures, one and a half days and less than 1% of income per capita to start her business in Toronto. First, she would need to file for federal incorporation and provincial registration online via Industry Canada's Electronic Filing Centre; this costs 200 Canadian dollars (\$159) and is completed within a day. Second, she would need to 2

register online for value added tax; this costs nothing and is completed within half a day. She can perform these steps online from the comfort of her home. As her business expands and becomes profitable, she would be expected to pay 20.9% of her commercial profits in taxes and contributions annually. However, if the same entrepreneur were a national of the Philippines, living in Quezon City, the business incorporation process would require 16 procedures, take 28 days and cost around 16% of income per capita. She would need to make 20 different tax and contribution payments and visit multiple agencies in person. Furthermore, her business would be expected to pay 42.9% of its commercial profits in taxes and contributions annually. Cumbersome business regulatory structures such as these constrain the ability of entrepreneurs to transform their ideas into viable businesses.

Doing Business measures the processes for starting a business, obtaining a building permit, getting an electricity connection, transferring property, paying taxes, taking a commercial dispute to court, and resolving an insolvency case, as well as credit and equity market regulations and logistics of importing and exporting goods (figure 1.1). There are many other factors that influence firm decisions—such as the availability of skilled labor or market size—that are not captured in *Doing Business*. But *Doing Business* focuses on key areas of interaction between the government and entrepreneurs, where policy makers and regulators can directly influence procedures to facilitate these interactions. For more information on what is measured and what is not, see the chapter About *Doing Business*.

## WHAT ARE THE BENEFITS OF IMPROVED BUSINESS REGULATION?

The 11 *Doing Business* indicator sets capture the effectiveness and quality of business regulation. Research findings substantiate the economic relevance of the aspects of business regulation measured by *Doing Business*. Recent research, for example, examines the impact of improving business regulation. One study finds that high start-up costs can result in lower overall productivity. Specifically, incumbent firms are more likely to continue operating despite poor productivity because there is little competition from new, more productive firms. In the absence of effective regulation, firms are also less inclined to leave the informal sector.<sup>1</sup>

In addition, Doing Business measures the coverage, scope and quality of credit information available from credit registries and bureaus. When functioning well, these institutions form an essential element of an economy's financial infrastructure by strengthening access to financial services, particularly credit. By collecting and sharing credit information, such agencies reduce information asymmetries, increase access to credit for small firms, lower interest rates, improve borrower discipline and strengthen bank supervision and credit risk monitoring. Indeed, a study of a credit bureau serving the equipment finance industry in the United States found that better exchange of information between lenders results in improved repayment behavior by firms, including lower incidences of delinguencies and defaults. This impact was stronger for firms that typically lack





Source: Doing Business database.

Note: Labor market regulation is not included in the ease of doing business ranking.

informational transparency, such as small and young firms.<sup>2</sup>

Doing Business places emphasis on the quality of legal infrastructure and the strength of legal institutions. The protecting minority investors indicator set, for example, measures the protection of minority shareholders. For businesses to secure equity finance, legal mechanisms are needed to prevent the use of corporate assets by company insiders for personal gain-especially during financial crises or times of market distress. Research has shown that during the 2008 global financial crisis, for example, companies in economies with better investor protections and stronger corporate governance experienced a smaller decrease in their market value. Conversely, firms in economies with weak legal structures saw a more significant decline in value.<sup>3</sup>

The Doing Business indicators on resolving insolvency provide evidence of a strong relationship between regulatory quality and efficient outcomes. The indicator set measures the quality of regulation as the recovery rate for secured creditors and the extent to which domestic law has incorporated certain internationally-accepted principles on liquidation and reorganization proceedings. Efficient outcomes occur when viable businesses are given a chance to survive, while loss-prone, inefficient firms exit the market, putting resources to better use elsewhere in the economy. In the absence of strong legal bankruptcy legislation, however, the balance between firm survival and efficient exit is distorted. This distortion was highlighted by research using data from Hungary, where the majority of firms in bankruptcy were preserved and allowed to continue operating as going concerns-despite generating substantial operating losses and resulting in low recovery rates for creditors. The main cause of this distortion was the inadequate allocation of control rights between secured and unsecured creditors, which decreased the recovery value by not allowing creditors to take important decisions related to the company assets during insolvency procedures. Another cause was the establishment of a compensation scheme for agents managing bankruptcy proceedings based on assets sold and operating revenues of a firm, which created a significant increase in the cost of bankruptcy procedures and reduced creditors' recovery rate.<sup>4</sup>

In the area of cross-border trade, Doing Business measures the effectiveness of trade logistics. Several studies have underscored the importance of port automation and efficiency for both trade facilitation and regional economic development. These studies have found that ports that are more automated require less maintenance, are more cost-effective and ensure better worker safety. Furthermore, a study of the determinants of shipping costs from Latin America to the United States found that-for most exporting economies-high transportation costs pose even greater barriers to trade than import tariffs, and that port inefficiencies significantly add to these costs. One of the most striking findings is that by improving port efficiency from the 25th to the 75th percentile, shipping costs are lowered by 12%, substantially increasing the volume of bilateral trade.5 One of the principal causes of port inefficiency is excessive regulation-precisely what Doing Business advocates to curb.

## WHERE IS BUSINESS REGULATION BETTER?

The overall measure of the ease of doing business gives an indication of where it is easier for domestic small and mediumsize firms to do business. Although the economies with the most businessfriendly regulation in this year's ease of doing business ranking are relatively diverse, the economies within the top 20 share some common features. Fourteen of the top 20 are OECD high-income economies; three are from Europe and

Central Asia and three from East Asia and the Pacific. Eighteen of the top 20 are classified as high-income economies. The top 5 performers are New Zealand, Singapore, Denmark, the Republic of Korea and Hong Kong SAR, China. The former Yugoslav Republic of Macedonia is the only upper-middle-income economy on the list, while Georgia is the only lower-middle-income one (table 1.1). To date, no low-income economy has reached the top 20 group. However, being wealthy does not guarantee a front-runner position in the ease of doing business ranking; many high-income economies still have room for progress. Having few bureaucratic hurdles, robust legal institutions and laws and regulations that are based on international good practices is what matters most for a good performance in the ease of doing business ranking.

Among the top 20 economies, Georgia, with a ranking of 9, has implemented the highest number of business regulation reforms since the launch of Doing Business in 2003-a total of 47. With 41, FYR Macedonia has carried out the second highest number of reforms among the top 20. During the same period, Latvia and Lithuania have also actively reformed their business regulatory environments, with 28 and 31 reforms respectively. Among other reforms, Lithuania has made six reforms to its business incorporation processes, five reforms to bankruptcy proceedings and four reforms to its taxation system. Many other topranked economies have followed this pattern of continuous reform, demonstrating that comprehensive reform efforts can lead to considerable improvements in an economy's regulatory and business environment. Another feature that the top 20 economies have in common-albeit not measured by Doing Business—is that on average they have higher labor force participation rates and lower levels of income inequality. Indeed, the average Gini coefficient<sup>6</sup> of the top 20 economies is 0.3 (with 0 representing perfect equality and 1 representing perfect inequality), compared to 0.4 for the lowest 20.7

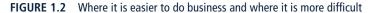
4

| TABL            | E 1.1 Ease of doing             | busines        | s ranking      |              |                                |                |                |              |                                   |                |                |
|-----------------|---------------------------------|----------------|----------------|--------------|--------------------------------|----------------|----------------|--------------|-----------------------------------|----------------|----------------|
| DB              |                                 | D.7.5          |                | DB           |                                | D.7.5          | D.7.5          | DB           |                                   |                | 0.75           |
| 2018<br>Rank    | Economy                         | DTF<br>score   | DTF<br>change  | 2018<br>Rank | Economy                        | DTF<br>score   | DTF<br>change  | 2018<br>Rank | Economy                           | DTF<br>score   | DTF<br>change  |
| 1               | New Zealand                     | 86.55          | -0.18          | 65           | Albania                        | 68.70          | + 0.96         | 129          | St. Vincent and the Grenadines    |                | +0.01          |
| 2               | Singapore                       | 84.57          | +0.04          | 66           | Bahrain                        | 68.13          | +0.01          | 130          | Palau                             | 55.58          | +0.46          |
| 3               | Denmark                         | 84.06          | -0.01          | 67           | Greece                         | 68.02          | +0.01          | 131          | Nicaragua                         | 55.39          | +0.09          |
| 4               | Korea, Rep.                     | 83.92          | 0.00           | 68           | Vietnam                        | 67.93          | +2.85          | 132          | Barbados                          | 55.20          | -0.09          |
| 5               | Hong Kong SAR, China            | 83.44          | +0.29          | 69           | Morocco                        | 67.91          | -0.03          | 133          | Lebanon                           | 54.67          | -0.10          |
| 6               | United States                   | 82.54          | -0.01          | 70           | Jamaica                        | 67.27          | +0.57          | 134          | St. Kitts and Nevis               | 54.52          | +0.18          |
|                 | United Kingdom<br>Norway        | 82.22<br>82.16 | -0.12<br>-0.25 | 71           | Oman<br>Indonesia              | 67.20<br>66.47 | +0.08<br>+2.25 | 135<br>136   | Cambodia<br>Maldives              | 54.47<br>54.42 | +0.23<br>+0.64 |
| 9               | Georgia                         | 82.04          | +2.12          | 73           | El Salvador                    | 66.42          | +2.25          | 130          | Tanzania                          | 54.42          | +0.04<br>+0.11 |
| 10              | Sweden                          | 81.27          | +0.03          | 74           | Uzbekistan                     | 66.33          | +4.46          | 138          | Mozambique                        | 54.00          | +0.97          |
| 11              | Macedonia, FYR                  | 81.18          | -0.21          | 75           | Bhutan                         | 66.27          | +1.06          | 139          | Côte d'Ivoire                     | 53.71          | +2.04          |
| 12              | Estonia                         | 80.80          | +0.05          | 76           | Ukraine                        | 65.75          | +1.90          | 140          | Senegal                           | 53.06          | +3.75          |
| <u>13</u><br>14 | Finland<br>Australia            | 80.37<br>80.14 | -0.11<br>0.00  | 77           | Kyrgyz Republic                | 65.70<br>65.29 | +0.54          | 141          | Lao PDR                           | 53.01<br>52.94 | +0.43<br>-0.11 |
| 14              | Taiwan, China                   | 80.14          | +0.41          | 78           | China<br>Panama                | 65.29          | +0.40<br>+1.25 | 142<br>143   | Grenada<br>Mali                   | 52.94          | +0.30          |
| 16              | Lithuania                       | 79.87          | +1.05          | 80           | Kenya                          | 65.15          | +2.59          | 144          | Niger                             | 52.32          | +2.26          |
| 17              | Ireland                         | 79.51          | -0.19          | 81           | Botswana                       | 64.94          | +0.07          | 145          | Nigeria                           | 52.03          | +3.85          |
| 18              | Canada                          | 79.29          | -0.09          | 82           | South Africa                   | 64.89          | -0.08          | 146          | Gambia, The                       | 51.92          | -0.01          |
| 19              | Latvia                          | 79.26          | -0.79<br>-0.19 | 83           | Qatar                          | 64.86          | +0.61          | 147          | Pakistan<br>Burking Face          | 51.65<br>51.54 | +0.71<br>+0.20 |
| 20              | Germany<br>United Arab Emirates | 79.00<br>78.73 | -0.19<br>+1.87 | 84<br>85     | Malta<br>Zambia                | 64.72<br>64.50 | +0.43<br>+3.92 | 148<br>149   | Burkina Faso<br>Marshall Islands  | 51.54          | +0.20<br>+0.03 |
| 22              | Austria                         | 78.54          | -0.15          | 86           | Bosnia and Herzegovina         | 64.20          | +0.42          | 150          | Mauritania                        | 50.88          | +1.56          |
| 23              | Iceland                         | 78.50          | +0.01          | 87           | Samoa                          | 63.89          | +2.06          | 151          | Benin                             | 50.47          | +1.85          |
| 24              | Malaysia                        | 78.43          | +0.96          | 88           | Tunisia                        | 63.58          | -0.20          | 152          | Bolivia                           | 50.18          | +0.32          |
| 25              | Mauritius                       | 77.54          | +2.09          | 89           | Tonga                          | 63.43          | +0.50          | 153          | Guinea                            | 49.80          | +0.32          |
| 26<br>27        | Thailand<br>Poland              | 77.44          | +5.68<br>+0.18 | 90<br>91     | Vanuatu<br>St. Lucia           | 63.08<br>62.88 | +0.02<br>+0.01 | 154<br>155   | Djibouti<br>Micronesia, Fed. Sts. | 49.58<br>48.99 | +3.99<br>+0.01 |
| 28              | Spain                           | 77.02          | 0.00           | 92           | Saudi Arabia                   | 62.50          | +2.92          | 156          | Togo                              | 48.88          | +0.64          |
| 29              | Portugal                        | 76.84          | -0.14          | 93           | San Marino                     | 62.47          | -0.03          | 157          | Kiribati                          | 48.74          | -0.31          |
| 30              | Czech Republic                  | 76.27          | +0.03          | 94           | Uruguay                        | 61.99          | +0.35          | 158          | Comoros                           | 48.52          | +0.47          |
|                 | France                          | 76.13          | -0.06          | 95           | Seychelles                     | 61.41          | +1.01          | 159          | Zimbabwe                          | 48.47          | +0.80          |
| 32              | Netherlands<br>Switzerland      | 76.03<br>75.92 | +0.51<br>+0.19 | 96<br>97     | Kuwait<br>Guatemala            | 61.23<br>61.18 | +1.52<br>-0.43 | 160<br>161   | Sierra Leone<br>Ethiopia          | 48.18<br>47.77 | -0.06<br>+2.08 |
| 34              | Japan                           | 75.68          | +0.07          | 98           | Dominica                       | 60.96          | +0.34          | 162          | Madagascar                        | 47.67          | +3.05          |
| 35              | Russian Federation              | 75.50          | +0.81          | 99           | Dominican Republic             | 60.93          | +2.52          | 163          | Cameroon                          | 47.23          | +2.18          |
| 36              | Kazakhstan                      | 75.44          | +1.06          | 100          | India                          | 60.76          | +4.71          | 164          | Burundi                           | 46.92          | +0.06          |
| 37              | Slovenia                        | 75.42          | +0.99          | 101          | Fiji                           | 60.74          | +0.04          | 165          | Suriname                          | 46.87          | +0.11          |
| 38<br>39        | Belarus<br>Slovak Republic      | 75.06<br>74.90 | +0.55<br>-0.25 | 102          | Trinidad and Tobago<br>Jordan  | 60.68<br>60.58 | -0.19<br>+2.38 | 166<br>167   | Algeria<br>Gabon                  | 46.71<br>46.19 | -0.01<br>+1.33 |
| 40              | Kosovo                          | 73.49          | +4.98          | 103          | Lesotho                        | 60.42          | +0.54          | 167          | Iraq                              | 44.87          | +0.48          |
| 41              | Rwanda                          | 73.40          | +3.21          | 105          | Nepal                          | 59.95          | +2.35          | 169          | São Tomé and Príncipe             | 44.84          | +0.39          |
| 42              | Montenegro                      | 73.18          | +1.64          | 106          | Namibia                        | 59.94          | +0.54          | 170          | Sudan                             | 44.46          | +0.17          |
| 43              | Serbia                          | 73.13          | +0.26          | 107          | Antigua and Barbuda            | 59.63          | +0.98          | 171          | Myanmar                           | 44.21          | +0.30          |
| 44              | Moldova<br>Romania              | 73.00          | +0.20<br>+0.17 | 108<br>109   | Paraguay<br>Papua New Guinea   | 59.18<br>59.04 | +0.06<br>+0.17 | 172          | Liberia<br>Equatorial Guinea      | 43.55<br>41.66 | +3.10<br>+1.77 |
| 45              | Italy                           | 72.87          | +0.17          | 1109         | Malawi                         | 59.04          | +0.17<br>+6.33 | 173          | Syrian Arab Republic              | 41.66          | +1.77<br>+0.08 |
| 47              | Armenia                         | 72.51          | +0.59          | 111          | Sri Lanka                      | 58.86          | +0.13          | 175          | Angola                            | 41.49          | +1.38          |
| 48              | Hungary                         | 72.39          | +0.26          | 112          | Swaziland                      | 58.82          | +0.25          | 176          | Guinea-Bissau                     | 41.45          | +0.23          |
| 49              | Mexico                          | 72.27          | +0.18          | 113          | Philippines                    | 58.74          | +0.42          | 177          | Bangladesh<br>Tiasan Lasta        | 40.99          | +0.15          |
| 50<br>51        | Bulgaria                        | 71.91          | +0.10<br>+0.05 | 114          | West Bank and Gaza<br>Honduras | 58.68<br>58.46 | +3.80          | 178          | Timor-Leste<br>Congo, Rep.        | 40.62<br>39.57 | -0.07<br>-0.52 |
| 52              | Croatia<br>Belgium              | 71.70          | +0.05          | 115          | Solomon Islands                | 58.40          | -0.07<br>-0.01 | 179<br>180   | Congo, Rep.<br>Chad               | 39.57          | -0.52<br>-0.28 |
| 53              | Cyprus                          | 71.63          | -0.49          | 117          | Argentina                      | 58.11          | +0.07          | 181          | Haiti                             | 38.24          | +0.01          |
| 54              | Israel                          | 71.42          | +0.05          | 118          | Ecuador                        | 57.83          | -0.01          | 182          | Congo, Dem. Rep.                  | 37.65          | +0.22          |
| 55              | Chile                           | 71.22          | +0.37          | 119          | Bahamas, The                   | 57.47          | +0.82          | 183          | Afghanistan                       | 36.19          | -1.80          |
| 56<br>57        | Brunei Darussalam               | 70.60          | +5.83<br>+3.12 | 120          | Ghana<br>Belize                | 57.24<br>57.11 | +0.34          | 184<br>185   | Central African Republic          | 34.86<br>33.21 | +0.78<br>+0.03 |
| 57              | Azerbaijan<br>Peru              | 70.19<br>69.45 | +3.12          | 121<br>122   | Uganda                         | 56.94          | +0.03<br>+0.42 | 185          | Libya<br>Yemen, Rep.              | 33.00          | +0.03          |
| 59              | Colombia                        | 69.41          | -0.11          | 123          | Tajikistan                     | 56.86          | +0.93          | 187          | South Sudan                       | 32.86          | -0.33          |
| 60              | Turkey                          | 69.14          | +1.16          | 124          | Iran, Islamic Rep.             | 56.48          | +0.26          | 188          | Venezuela, RB                     | 30.87          | -0.79          |
| 61              | Costa Rica                      | 69.13          | +1.23          | 125          | Brazil                         | 56.45          | +0.38          | 189          | Eritrea                           | 22.87          | +0.42          |
| 62<br>63        | Mongolia<br>Luxembourg          | 69.03          | +1.27<br>+0.35 | 126          | Guyana<br>Cabo Verde           | 56.28<br>56.24 | +0.39          | 190          | Somalia                           | 19.98          | -0.31          |
| 64              | Puerto Rico (U.S.)              | 69.01<br>68.85 | +0.35          | 127<br>128   | Egypt, Arab Rep.               | 56.22          | +0.42<br>+0.10 |              |                                   |                |                |
|                 |                                 | 00.00          |                |              |                                | 50.22          |                |              |                                   |                |                |

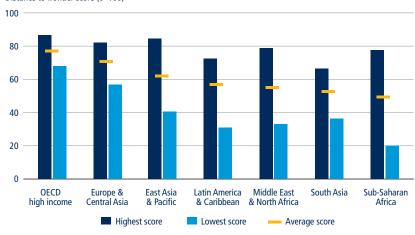
Source: Doing Business database.

Note: The DB 2018 rankings are benchmarked to June 2017 and based on the average of each economy's distance to frontier (DTF) scores for the 10 topics included in the aggregate ranking. For the economies for which the data cover two cities, scores are a population-weighted average for the two cities. A positive change indicates an improvement in the score between 2016 and 2017 (and therefore an improvement in the overall business environment as measured by Doing Business), while a negative change indicates a deterioration and 0.00 indicates no change in the score.

What can the Doing Business 2018 data tell us about global patterns? Good regulatory practices are present in almost all of the world's regions. Aside from 28 OECD high-income economies, the 50 highestranked economies include 13 from Europe and Central Asia, five from East Asia and the Pacific, two from Sub-Saharan Africa and one each from the regions of Latin America and the Caribbean and the Middle East and North Africa. Each region also has a relatively wide spectrum of strong and weak performers. Economies are ranked based on the distance to frontier score. This measure shows the distance of each economy to the "frontier," which represents the best performance observed on each of the indicators across all economies in the Doing Business sample (box 1.1). In OECD high-income economies, for example, New Zealand, Denmark and Korea have the highest overall distance to frontier scores at 86.55, 84.06 and 83.92, respectively. Conversely, Greece, Luxembourg and Chile have the lowest scores in this group, at 68.02, 69.01 and 71.22. However, the OECD high-income group has the smallest gap between the highest and the lowest scores, of only 18.53 percentage points (figure 1.2). Sub-Saharan Africa has the widest gap (57.56 percentage points), with a regional average score of only 50.43-the lowest



Distance to frontier score (0–100)



Source: Doing Business database.

across all regions. Among the economies of Sub-Saharan Africa, Mauritius has the highest distance to frontier score (77.54), while Somalia the lowest (19.98).

Regional rankings across different *Doing Business* indicator sets also show large variations. South Asia, for example—the only region not represented in the top 50 list—scores comparatively well for starting a business, with an average distance to frontier score of 83.27. In contrast, South Asia's regional average score for resolving

## BOX 1.1 What is the distance to frontier score?

Doing Business measures many different dimensions of business regulation. To combine measures with different units such as the number of days to obtain a construction permit and the number of procedures to start a business into a single score, Doing Business computes the distance to frontier score. The distance to frontier score captures the gap between an economy's current performance and the best practice across the entire sample of 41 indicators across 10 Doing Business indicator sets. For example, according to the Doing Business database across all economies and over time, the least time to start a business is 0.5 days while in the worst 5% of cases it takes more than 100 days to incorporate a company. Half a day is, therefore, considered the frontier of best performance, while 100 days is the worst. Higher distance to frontier scores show absolute better ease of doing business (as the frontier is set at 100 percentage points), while lower scores show absolute poorer ease of doing business (the worst performance is set at 0 percentage points). The percentage point distance to frontier scores of an economy on different indicators are averaged to obtain an overall distance to frontier score. For more details, see the chapter on the distance to frontier and ease of doing business ranking.

insolvency is only 33.04. Indeed, Doing Business data show considerable variation in performance between economies within the same region and within the same regulatory area. Within South Asia, India has the highest score (80) for protecting minority investors compared to Afghanistan's score of 10. Similarly, there is a substantial difference in scores between economies in the Middle East and North Africa region. Malta, for example, has a distance to frontier score for trading across borders of 91.01, while Algeria only scores 24.15. Interestingly, all regions have at least one economy in the top 20 ranking on the protecting minority investors indicators and all regions-except the OECD high-income group-have at least one economy in the bottom 20 ranking on the protecting minority investors indicators. These patterns indicate that there is further room for improvement across all regions and at all income levels.

## WHICH ECONOMIES IMPROVED THE MOST IN DOING BUSINESS 2018?

Doing Business 2018 captures 264 business regulation reforms across the 10 measured indicator sets. As in previous years, Sub-Saharan Africa is the region 6

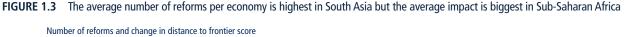
with the highest number of reforms (83 in total), followed by East Asia and the Pacific (45) and Europe and Central Asia (44). The regions with the highest share of reforming economies are Europe and Central Asia (79%), South Asia (75%) and Sub-Saharan Africa (79%), while the OECD high-income group has the lowest share (46%). The indicator sets for starting a business and getting credit record the highest number of reforms (38 each) in 2016/17. They are closely followed by the trading across borders indicator set with 33 reforms. The least-reformed areas as captured by Doing Business continue to be the indicators with a legal focus-for example, resolving insolvency (13 reforms) and enforcing contracts (20). Legal reforms are typically slow to advance, mainly because they require long-term political commitments, substantial resources and close collaboration between multiple regulatory agencies and rulemaking institutions.

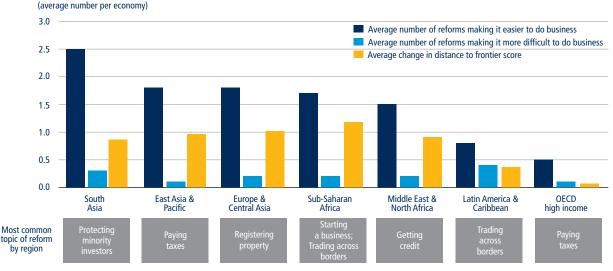
It is important to look at both the number of reforms and their impact on the distance to frontier score because they provide different information. The number of reforms indicates *how many* areas an

economy chose to target for improvement, while the change in the distance to frontier score indicates the size of the impact those changes had on the Doing Business data. Across all economies, the average distance to frontier score increase is 0.76 percentage points, with the highest regional increase in Sub-Saharan Africa (1.18), although this region does not have the highest percentage of economies implementing at least one business regulatory reform. Nevertheless, there is a strong correlation between the number of reforms and the actual improvement in the distance to frontier score.<sup>8</sup> Doing Business data show that it has become easier for small and medium-size enterprises to do business in 62.6% of economies worldwide (or 119 of the 190 economies measured by Doing Business).

While economies in the Sub-Saharan Africa region show the highest average increase in the distance to frontier score, economies in the OECD highincome group have the lowest average increase (0.11 percentage points). This is not surprising as most OECD highincome economies are already near to global good practices. The *Doing Business*  indicator sets capturing the most business regulation reforms across regions in 2016/17 are paying taxes and trading across borders. Indeed, the reform agendas of OECD high-income and East Asia and the Pacific economies appear to be dominated by regulatory changes captured by the paying taxes indicator set (figure 1.3). Lower-middle-income economies have the highest average reform count at 1.9 reforms each; low-income economies are second highest at 1.3 reforms. Unsurprisingly, high-income economies recorded the lowest average reform count (1).

Of the 10 economies showing the most improvement in performance on the *Doing Business* indicators, three are from Sub-Saharan Africa, two from East Asia and the Pacific, two from Europe and Central Asia, one from Latin America and the Caribbean, one from the Middle East and North Africa and one from South Asia. Brunei Darussalam, the only high-income economy on the list of top 10 improvers, showed the largest advance toward the global good practice frontier after implementing eight reforms in 2016/17; it joins this list for the second year in a





Source: Doing Business database.

Note: The average change in the distance to frontier score shows the change between Doing Business 2018 and Doing Business 2017.

7

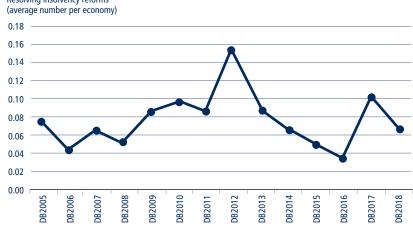
row. El Salvador, India, Malawi, Nigeria and Thailand also made impressive strides and joined the 10 top improvers for the first time. Among top improvers, Brunei Darussalam, India and Thailand implemented the highest number of business regulation reforms in 2016/17, with eight reforms each. The remaining four economies in the list of top improvers are: Kosovo, Uzbekistan, Zambia and Djibouti. For details on the reforms these countries undertook, see the chapter on reforming the business environment in 2016/17.

The database of Doing Business reforms indicates differences in reform momentum, both within topics and across regions. Why are reforms more common in some vears than others? When do economies tend to reform in the areas covered in Doing Business? Two main theories explain the timing of regulatory reform. The first suggests that economies reform when they must-that is, when there is no choice but to implement a regulatory change. In this case, an increase in reforms would be more likely during crises.9 A second theory argues that economies reform when they can-that is, when governments are recently elected and are in the "honeymoon period."10

Doing Business data can be used to explore which theory is more likely to hold true in practice. Recent research shows that governments are more likely to reform business regulation when their economy is experiencing a fiscal crisis.<sup>11</sup> This is particularly true for regulation concerning resolving insolvency, which showed a spike in reform activity in 2010/11,12 a couple of years after the 2008/09 financial crisis. The reason is that these kinds of reforms take time to be implemented and captured by Doing Business (figure 1.4). However, the effect of fiscal crises on reform intensity is less robust when public debt is lower. When a fiscal crisis can be solved-albeit temporarily-by increasing borrowing, the need for reform becomes less urgent. In contrast, the "honeymoon" theory of reforms has less evidence to support



Resolving insolvency reforms



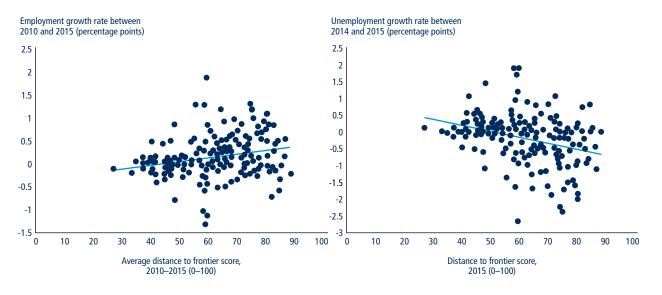
Source: Djankov, Georgieva and Ramalho 2017a.

it. In general, political change is not associated with more reform unless the political change takes place after the fiscal crisis. Indeed, economies tend to reform when they must, rather than when they can.

## WHAT IMPACT DOES **BUSINESS REGULATION** HAVE ON EMPLOYMENT AND **POVERTY?**

Many factors explain poverty. These can include vulnerability to natural disasters, remoteness, quality of governance, property rights, availability of infrastructure and services, proximity to markets, social relationships, the gender of the head of household, employment status, hours worked, property owned and educational attainment.<sup>13</sup> Several of these factors have a direct link to the areas measured in Doing Business since the Doing Business indicators measure factors such as the quality of governance and property rights. Furthermore, Doing Business can have an indirect link to these factors as improvements to business regulation can drive additional job creation. And ultimately, as a reliable source of income, employment can lift people out of poverty.

Reforming in the areas measured by Doing Business can be particularly beneficial to employment creation when those reforms take place in the areas of starting a business and labor market regulation.<sup>14</sup> Such an assertion, however, is made with some caveats from other research exploring causal relationships between business entry regulation and job creation.<sup>15</sup> Nonetheless, one of the mechanisms through which business regulation can impact employment directly is the simplification of business start-up regulations. Across economies there is a significant positive association between employment growth and the distance to frontier score (figure 1.5). While this result shows an association, and cannot be interpreted in a causal fashion, it is reassuring to see that economies with better business regulation, as measured by Doing Business, also tend to be the economies that are creating more job opportunities.16 When it comes to unemployment, the expected opposite result is evident. Economies with less streamlined business regulation are those with higher levels of unemployment on average. In fact, a one-point improvement in the distance to frontier score is associated with a 0.02 percentage point decline in unemployment growth rate.<sup>17</sup>



#### FIGURE 1.5 Better business regulation is associated with employment growth and poorer regulation with higher unemployment

Sources: Doing Business database; International Labor Organization data (http://www.ilo.org/ilostat).

Note: The relationships are significant at the 1% level after controlling for income per capita. The left-hand side relationship also holds when using employment growth rate and distance to frontier average score between 2010 and 2015.

Doing Business 2017 reported that there is a negative association between the Gini index, which measures income inequality within an economy, and the distance to frontier score. Economies with poor quality business regulation have higher levels of income inequality on average. This relationship can be partially explained by the strong association between measures of poverty and the distance to frontier score. When business regulation is overly cumbersome, entrepreneurs and workers are pushed out of the formal sector and must resort to operating in the informal sector.<sup>18, 19</sup> The informal sector is characterized by a lack of regulation, minimal social protection and increased levels of poverty.20 Individuals living in poverty are likely to gain the most from smarter and more streamlined business regulation. When bureaucratic hurdles are high, only the most privileged members of society can get things done, either through hiring third parties or paying bribes. In economies with complex company incorporation processes, for example, entrepreneurs tend to hire lawyers to

assist with the process of registering their businesses.

The data support this interpretation as there is a strong association between inequality, poverty and business regulation. In fact, economies with better business regulation have lower levels of poverty on average. Indeed, a 10 percentage point improvement in the distance to frontier is associated with a 2 percentage point reduction in the poverty rate, measured as the percentage of people earning less than \$1.90 a day.<sup>21</sup> Fragility is also a factor linked to poverty. However, even fragile economies can improve in areas that ultimately reduce poverty levels. Despite their fragile status, several economies implemented reforms as captured by Doing Business 2018 (box 1.2).

## WHAT IS NEW IN THIS YEAR'S REPORT?

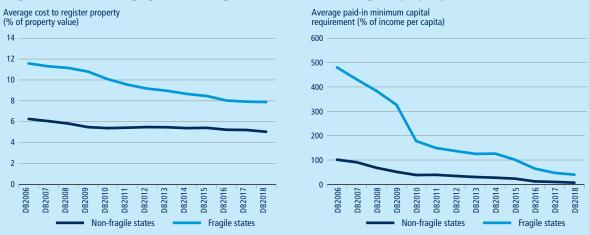
This year's report presents four case studies, two of which focus on transparency. The case study on starting a business analyzes new data about the information available at business registries. It finds that economies with more transparent and accessible information have lower levels of corruption on average. The case study on registering property analyzes the transparency of information as captured by the quality of land administration index and shows that transparent land administration systems are associated with a lower incidence of bribery.

The case study on dealing with construction permits analyzes private sector participation in construction regulation. It demonstrates that economies which employ some form of private sector involvement in construction regulation tend to have more efficient processes and better quality controls. However, they also exhibit higher costs and a propensity for conflicts of interest. Finally, the case study on resolving insolvency discusses three successful insolvency reforms—in France, Slovenia and Thailand—and the lessons learned that are transferable to other economies.

## BOX 1.2 Crises as opportunities?

Fragile states, often characterized by weak governance, residual violence, concentrated poverty and inequality, face myriad development and humanitarian challenges. Depleted human capital, minimal rule of law and violence all contribute to significant—and often extreme—rates of poverty in fragile states.<sup>a</sup> While fragile states are not home to the majority of the world's poor, the poor are disproportionately located in fragile states, <sup>b</sup>underscoring the need to address poverty in these economies. In poor and fragile states, the private sector is often constrained by a lack of infrastructure, political instability, high rates of informality and poor business skills. Private sector job creation is one of the factors that can diminish the incentives to engage in violence, thereby reducing both fragility and poverty.<sup>c</sup>

*Doing Business* data show that fragile economies are reforming and approaching crises as opportunities for better business regulations. As a result, the gap with non-fragile economies in some areas of business regulation has been narrowing over time (see figure). In 2016/17, of the 34 economies classified as most vulnerable by the World Bank Group's 2017 Harmonized List of Fragile Situations,<sup>d</sup> 14 implemented at least one business regulation reform and six economies implemented two reforms or more. Getting credit was the most reformed area of business regulation, accounting for eight of the 24 reforms implemented by this group. Djibouti recorded five reforms, the highest number among all fragile states. Djibouti reduced the fees associated with starting a business and construction inspections, implemented decennial liability for all professionals involved in construction projects, increased the transparency of its land administration system and established a new credit information system. As a result of these reforms, Djibouti's distance to frontier score improved by 3.79 percentage points.



Fragile states are converging with non-fragile states on the cost to register property and start a business

Source: Doing Business database.

Note: Fragile states are classified based on the World Bank Group's Harmonized List of Fragile Situations for fiscal year 2017. The sample includes 174 economies where data is available back to Doing Business 2006.

Kosovo, the second most-reformed country in the fragile states group, implemented three business regulation reforms. Iraq, Madagascar, Myanmar, and Sierra Leone made two reforms each in 2016/17. Iraq simplified the process of starting a business by combining multiple registration procedures and reducing the time to register a company. It also launched a new credit registry, improving access to credit information. Similarly, Myanmar adopted a regulation that allows the creation of credit bureaus, while Madagascar increased the coverage of its credit registry. Kosovo and Liberia undertook reforms in the area of resolving insolvency in 2016/17. Both of these economies introduced a legal framework for corporate insolvency, making liquidation and reorganization procedures available to debtors and creditors.

a. World Bank 2011.

b. Burt, Hughes and Milante 2014.

c. Collier and Hoeffler 2004.

d. The harmonized list also includes Tuvalu, the only economy from the list that is not measured by Doing Business.

## NOTES

- 1. Moscoso Boedo and Mukoyama 2012.
- 2. Doblas-Madrid and Minetti 2013.
- 3. Enikolopov, Petrova and Stepanov 2014.
- 4. Franks and Loranth 2014.
- 5. Clark, Dollar and Micco 2004.
- The Gini coefficient, the most commonlyused measure of inequality, is a measure of statistical dispersion intended to represent the income or wealth distribution of an economy's residents.
- The relationship is significant at the 1% level after controlling for income per capita.
- The correlation between the number of reforms and the actual improvement in the distance to frontier score is 0.57.
- 9. Drazen and Grilli 1993; Ranciere and Tornell 2015.
- 10. Haggard and Williamson 1994.
- 11. Djankov, Georgieva and Ramalho 2017a.
- 12. The second peak is explained by substantial business regulation reforms undertaken by the 17 member states of the Organization for the Harmonization of Business Law in Africa, known by its French acronym OHADA. The organization adopted a revised Uniform Act Organizing Collective Proceedings for Wiping Off Debts in 2015, which introduced

a simplified preventive settlement procedure for small companies and a new reconciliation procedure for companies facing financial difficulties, encouraging an agreement between a debtor and its main creditors. The OHADA Uniform Act also introduced provisions on cross-border insolvency that were implemented in all 17 OHADA member states.

- Kraay and McKenzie 2014; Banerjee and Duflo 2011; Rodrick, Subramanian and Trebbi 2004; Buvinic and Gupta 1997.
- 14. Bruhn 2011; Bruhn 2013; Branstetter and others 2014.
- Bruhn 2013; Fajnzylber, Maloney and Montes-Rojas 2011; Kaplan, Piedra and Seira 2011.
- 16. The relationship is significant at the 1% level after controlling for income per capita.
- 17. The relationship is significant at the 1% level after controlling for income per capita and population size; it is shown in figure 1.5.
- 18. De Soto 1989.
- 19. Dabla-Norris, Gradstein, and Inchauste 2008.
- 20. Loayza and Serven 2010.
- 21. Djankov, Georgieva and Ramalho 2017b. This association is significant when using the following indicator sets individually: starting a business, dealing with construction permits, getting credit and enforcing contracts. The relationship holds after controlling for income per capita and government expenditure.

# About Doing Business

The foundation of *Doing Business* is the notion that economic activity benefits from clear and coherent rules: rules that set out and clarify property rights and facilitate the resolution of disputes. And rules that enhance the predictability of economic interactions and provide contractual partners with essential protections against arbitrariness and abuse. Such rules are much more effective in shaping the incentives of economic agents in ways that promote growth and development where they are reasonably efficient in design, are transparent and accessible to those for whom they are intended and can be implemented at a reasonable cost. The quality of the rules also has a crucial bearing on how societies distribute the benefits and finance the costs of development strategies and policies.

Good rules create an environment where new entrants with drive and good ideas can get started in business and where good firms can invest, expand and create new jobs. The role of government policy in the daily operations of domestic small and medium-size firms is a central focus of the Doing Business data. The objective is to encourage regulation that is designed to be efficient, accessible to all and simple to implement. Onerous regulation diverts the energies of entrepreneurs away from developing their businesses. But regulation that is efficient, transparent and implemented in a simple way facilitates business expansion and innovation, and makes it easier for aspiring entrepreneurs to compete on an equal footing.

Doing Business measures aspects of business regulation for domestic firms through an objective lens. The focus of the project is on small and medium-size companies in the largest business city of an economy. Based on standardized case studies, Doing Business presents quantitative indicators on the regulations that apply to firms at different stages of their life cycle. The results for each economy can be compared with those for 189 other economies and over time.

## FACTORS DOING BUSINESS MEASURES

Doing Business captures several important dimensions of the regulatory environment as it applies to local firms. It provides quantitative indicators on regulation for starting a business, dealing with construction permits, getting electricity, registering property, getting credit, protecting minority investors, paying taxes, trading across borders, enforcing contracts and resolving insolvency (table 2.1). Doing Business also measures features of labor market regulation. Although Doing Business does not present rankings of economies on the labor market regulation indicators or include the topic in the aggregate distance to frontier score or ranking on the ease of doing business, it does present the data for these indicators.

## Doing Business 2018



- Doing Business measures aspects of business regulation affecting domestic small and medium-size firms defined based on standardized case scenarios and located in the largest business city of each economy. In addition, for 11 economies a second city is covered.
- Doing Business covers 11 areas

   of business regulation across
   190 economies. Ten of these
   areas—starting a business, dealing
   with construction permits, getting
   electricity, registering property, getting
   credit, protecting minority investors,
   paying taxes, trading across borders,
   enforcing contracts and resolving
   insolvency—are included in the
   distance to frontier score and ease of
   doing business ranking. Doing Business
   also measures features of labor market
   regulation, which is not included in
   these two measures.
- Doing Business relies on four main sources of information: the relevant laws and regulations, Doing Business respondents, the governments of the economies covered and the World Bank Group regional staff.
- More than 43,000 professionals in 190 economies have assisted in providing the data that inform the *Doing Business* indicators over the past 15 years.
- Doing Business data are widely used by governments, researchers, international organizations and think tanks to guide policies, conduct research and develop new indexes.

| TABLE 2.1         What Doing Business measures—11 areas of business regulation |  |  |  |  |  |  |  |  |  |  |
|--|--|--|--|--|--|--|--|--|--|--|
| Indicator set  | What is measured   |  |  |  |  |  |  |  |  |  |
| Starting a business  | Procedures, time, cost and paid-in minimum capital to start a limited liability company  |  |  |  |  |  |  |  |  |  |
| Dealing with construction permits  | Procedures, time and cost to complete all formalities to build a warehouse and the quality control and safety mechanisms in the construction permitting system   |  |  |  |  |  |  |  |  |  |
| Getting electricity  | Procedures, time and cost to get connected to the electrical grid,<br>the reliability of the electricity supply and the transparency of tariffs  |  |  |  |  |  |  |  |  |  |
| Registering property   | Procedures, time and cost to transfer a property and the quality of the land administration system $% \left( {{{\rm{T}}_{\rm{s}}}} \right) = {{\rm{T}}_{\rm{s}}} \left( {{{\rm{T}}_{\rm{s}}}} \right)$ |  |  |  |  |  |  |  |  |  |
| Getting credit   | Movable collateral laws and credit information systems   |  |  |  |  |  |  |  |  |  |
| Protecting minority investors  | Minority shareholders' rights in related-party transactions and in corporate governance  |  |  |  |  |  |  |  |  |  |
| Paying taxes   | Payments, time and total tax and contribution rate for a firm to comply with all tax regulations as well as post-filing processes  |  |  |  |  |  |  |  |  |  |
| Trading across borders   | Time and cost to export the product of comparative advantage a import auto parts   |  |  |  |  |  |  |  |  |  |
| Enforcing contracts  | Time and cost to resolve a commercial dispute and the quality of judicial processes  |  |  |  |  |  |  |  |  |  |
| Resolving insolvency   | Time, cost, outcome and recovery rate for a commercial insolvence<br>and the strength of the legal framework for insolvency  |  |  |  |  |  |  |  |  |  |
| Labor market regulation  | Flexibility in employment regulation and aspects of job quality  |  |  |  |  |  |  |  |  |  |

## How the indicators are selected

The design of the *Doing Business* indicators has been informed by theoretical insights gleaned from extensive research and the literature on the role of institutions in enabling economic development.<sup>1</sup> In addition, the background papers developing the methodology for each of the *Doing Business* indicator sets have established the importance of the rules and regulations that *Doing Business* focuses on for such economic outcomes as trade volumes, foreign direct investment, market capitalization in stock exchanges and private credit as a percentage of GDP.<sup>2</sup>

The choice of the 11 sets of *Doing Business* indicators has also been guided by economic research and firm-level data, specifically data from the World Bank Enterprise Surveys.<sup>3</sup> These surveys provide data highlighting the main obstacles to business activity as reported by entrepreneurs in more than 131,000 companies in 139 economies. Access to finance and access to electricity, for example, are among the factors identified by the surveys as important to businesses—inspiring the design of the *Doing*  *Business* indicators on getting credit and getting electricity.

Some Doing Business indicators give a higher score for more regulation and better-functioning institutions (such as courts or credit bureaus). Higher scores are given for stricter disclosure requirements for related-party transactions, for example, in the area of protecting minority investors. Higher scores are also given for a simplified way of applying regulation that keeps compliance costs for firms low-such as by easing the burden of business start-up formalities with a one-stop shop or through a single online portal. Finally, Doing Business scores reward economies that apply a risk-based approach to regulation as a way to address social and environmental concerns—such as by imposing a greater regulatory burden on activities that pose a high risk to the population and a lesser one on lower-risk activities. Thus, the economies that rank highest on the ease of doing business are not those where there is no regulation-but those where governments have managed to create rules that facilitate interactions in the

marketplace without needlessly hindering the development of the private sector.

## The distance to frontier and ease of doing business ranking

To provide different perspectives on the data, Doing Business presents data both for individual indicators and for two aggregate measures: the distance to frontier score and the ease of doing business ranking. The distance to frontier score aids in assessing the absolute level of regulatory performance and how it improves over time. This measure shows the distance of each economy to the "frontier." which represents the best performance observed on each of the indicators across all economies in the Doing Business sample since 2005 or the third year in which data were collected for the indicator. The frontier is set at the highest possible value for indicators calculated as scores, such as the strength of legal rights index or the quality of land administration index. This underscores the gap between a particular economy's performance and the best performance at any point in time and is used to assess the absolute change in the economy's regulatory environment over time as measured by Doing Business. The distance to frontier is first computed for each topic and then averaged across all topics to compute the aggregate distance to frontier score. The ranking on the ease of doing business complements the distance to frontier score by providing information about an economy's performance in business regulation relative to the performance of other economies as measured by Doing Business.

Doing Business uses a simple averaging approach for weighting component indicators, calculating rankings and determining the distance to frontier score.<sup>4</sup> Each topic covered by *Doing Business* relates to a different aspect of the business regulatory environment. The distance to frontier scores and rankings of each economy vary, often considerably, across topics, indicating that a strong performance by an economy in one area of regulation can coexist with weak performance in another (figure 2.1). One way to assess the variability of

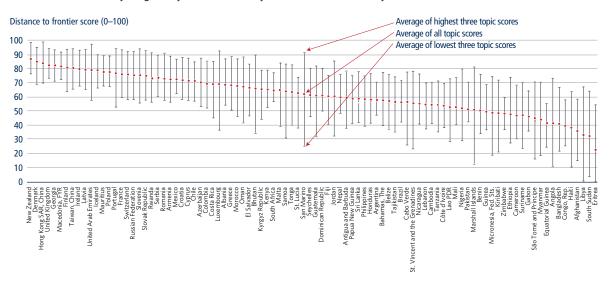


FIGURE 2.1 An economy's regulatory environment may be more business-friendly in some areas than in others

Source: Doing Business database.

Note: The distance to frontier scores reflected are those for the 10 Doing Business topics included in this year's aggregate distance to frontier score. The figure is illustrative only; it does not include all 190 economies covered by this year's report. See the country tables for the distance to frontier scores for each Doing Business topic for all economies.

an economy's regulatory performance is to look at its distance to frontier scores across topics (see the country tables). Morocco, for example, has an overall distance to frontier score of 67.91, meaning that it is about two-thirds of the way from the worst to the best performance. Its distance to frontier score is 92.46 for starting a business, 85.72 for paying taxes and 81.12 for trading across borders. At the same time, it has a distance to frontier score of 34.03 for resolving insolvency, 45 for getting credit and 58.33 for protecting minority investors.

## FACTORS DOING BUSINESS DOES NOT MEASURE

Many important policy areas are not covered by *Doing Business*; even within the areas it covers its scope is narrow (table 2.2). *Doing Business* does not measure the full range of factors, policies and institutions that affect the quality of an economy's business environment or its national competitiveness. It does not, for example, capture aspects of macroeconomic stability, development of the financial system, market size, the incidence of bribery and corruption or the quality of the labor force.

The focus is deliberately narrow even within the relatively small set of indicators included in Doing Business. The time and cost required for the logistical process of exporting and importing goods is captured in the trading across borders indicators, for example, but they do not measure the cost of tariffs or of international transport. Doing Business provides a narrow perspective on the infrastructure challenges that firms face, particularly in the developing world, through these indicators. It does not address the extent to which inadequate roads, rail, ports and communications may add to firms' costs and undermine competitiveness (except to the extent that the trading across borders indicators indirectly measure the quality of ports and border connections). Similar to the indicators on trading across borders, all aspects of commercial legislation are not covered by those on starting a business or protecting minority investors. And while Doing Business measures only a few aspects within each area that it covers, business regulation

reforms should not focus only on these aspects, because those that it does not measure are also important.

Doing Business does not attempt to quantify all costs and benefits of a particular law or regulation to society as a whole. The paying taxes indicators measure the tax and contribution rate, which, in isolation, is a cost to businesses. However, the indicators do not measure—nor are they intended to measure—the benefits of the social and economic programs funded with tax revenues. Measuring the quality and efficiency of business regulation provides only one input into the debate on the regulatory burden associated with achieving regulatory objectives, which can differ across economies. *Doing Business* provides

## TABLE 2.2Examples of areas notcovered by Doing Business

Macroeconomic stability Development of the financial system Quality of the labor force Incidence of bribery and corruption Market size Lack of security a starting point for this discussion and should be used in conjunction with other data sources.

## ADVANTAGES AND LIMITATIONS OF THE METHODOLOGY

The *Doing Business* methodology is designed to be an easily replicable way to benchmark specific aspects of business regulation. Its advantages and limitations should be understood when using the data (table 2.3).

Ensuring comparability of the data across a global set of economies is a central consideration for the Doing Business indicators, which are developed using standardized case scenarios with specific assumptions. One such assumption is the location of a standardized businessthe subject of the Doing Business case study—in the largest business city of the economy. The reality is that business regulations and their enforcement may differ within a country, particularly in federal states and large economies. But gathering data for every relevant jurisdiction in each of the 190 economies covered by Doing Business is infeasible. Nevertheless, where policy makers are interested in generating data at the local level, beyond

the largest business city, and learning from local good practices, *Doing Business* has complemented its global indicators with subnational studies (box 2.1). Also, coverage was extended to the second largest business city in economies with a population of more than 100 million (as of 2013) in *Doing Business 2015*.

Doing Business recognizes the limitations of the standardized case scenarios and assumptions. But while such assumptions come at the expense of generality, they also help to ensure the comparability of data. Some Doing Business topics are complex, and so it is important that the standardized cases are defined carefully. For example, the standardized case scenario usually involves a limited liability company or its legal equivalent. There are two reasons for this assumption. First, private limited liability companies are the most prevalent business form (for firms with more than one owner) in many economies around the world. Second, this choice reflects the focus of Doing Business on expanding opportunities for entrepreneurship: investors are encouraged to venture into business when potential losses are limited to their capital participation.

Another assumption underlying the *Doing Business* indicators is that entrepreneurs have knowledge of and comply

| TABLE 2.3         Advantages and limitations of the <i>Doing Business</i> methodology |  |   |  |  |  |  |  |  |  |
|---|--|---|--|--|--|--|--|--|--|
| Feature   | Advantages   | Limitations   |  |  |  |  |  |  |  |
| Use of standardized case scenarios  | Makes data comparable across economies<br>and methodology transparent  | Reduces scope of data; only regulatory reforms in areas measured can be systematically tracked  |  |  |  |  |  |  |  |
| Focus on largest business city <sup>a</sup>   | Makes data collection manageable (cost-<br>effective) and data comparable                                      | Reduces representativeness of data<br>for an economy if there are significant<br>differences across locations                                   |  |  |  |  |  |  |  |
| Focus on domestic<br>and formal sector  | Keeps attention on formal sector—where<br>regulations are relevant and firms are<br>most productive            | Unable to reflect reality for informal<br>sector—important where that is<br>large—or for foreign firms facing a<br>different set of constraints |  |  |  |  |  |  |  |
| Reliance on expert respondents  | Ensures that data reflect knowledge of those with most experience in conducting types of transactions measured | Indicators less able to capture variation in experiences among entrepreneurs  |  |  |  |  |  |  |  |
| Focus on the law  | Makes indicators "actionable"—because the law is what policy makers can change                                 | Where systematic compliance with the<br>law is lacking, regulatory changes will<br>not achieve full results desired                             |  |  |  |  |  |  |  |

a. In economies with a population of more than 100 million as of 2013, *Doing Business* covers business regulation in both the largest and second largest business city.

with applicable regulations. In practice, entrepreneurs may not be aware of what needs to be done or how to comply with regulations and may lose considerable time trying to find out. Alternatively, they may intentionally avoid compliance-by not registering for social security, for example. Firms may opt for bribery and other informal arrangements intended to bypass the rules where regulation is particularly onerous-an aspect that helps explain differences between the de jure data provided by Doing Business and the de facto insights offered by the World Bank Enterprise Surveys.<sup>5</sup> Levels of informality tend to be higher in economies with particularly burdensome regulation. Compared with their formal sector counterparts, firms in the informal sector typically grow more slowly, have poorer access to credit and employ fewer workers-and these workers remain outside the protections of labor law and, more generally, other legal protections embedded in the law.<sup>6</sup> Firms in the informal sector are also less likely to pay taxes. Doing Business measures one set of factors that help explain the occurrence of informality and provides policy makers with insights into potential areas of regulatory reform.

## DATA COLLECTION IN PRACTICE

The Doing Business data are based on a detailed reading of domestic laws and regulations as well as administrative requirements. The report covers 190 economies-including some of the smallest and poorest economies, for which little or no data are available from other sources. The data are collected through several rounds of communication with expert respondents (both private sector practitioners and government officials), through responses to questionnaires, conference calls, written correspondence and visits by the team. Doing Business relies on four main sources of information: the relevant laws and regulations, Doing Business respondents, the governments of the economies covered and the World Bank Group regional staff (figure 2.2). For a

## BOX 2.1 Subnational Doing Business indicators: regional-level benchmarking in the European Union

Subnational *Doing Business* studies point to differences in business regulation and its implementation—as well as in the pace of regulatory reform—across locations in a single economy or region. For several economies, subnational studies are now periodically updated to measure change over time or to expand geographic coverage to additional cities. Six economies completed subnational studies this year: Afghanistan, Colombia, three EU member states (Bulgaria, Hungary and Romania) and Kazakhstan. In addition, an ongoing study updated data for Nigeria.

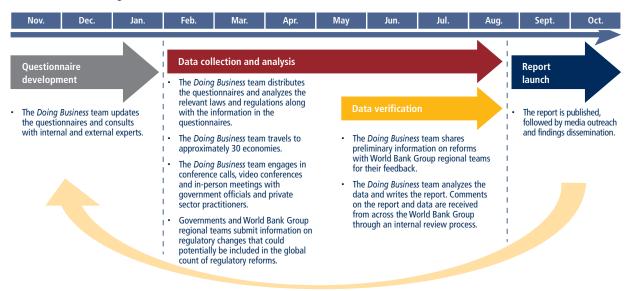
With funding from the European Commission's Directorate-General for Regional and Urban Policy (DG REGIO), the first of a series of new subnational reports was launched focusing on the European Union member states. *Doing Business in the European Union 2017: Bulgaria, Hungary and Romania* builds on subnational studies completed in Italy, Spain and Poland. The next study in the subnational series will cover Croatia, the Czech Republic, Portugal and the Slovak Republic.

These studies will provide valuable input to individual country reports produced for the European Semester, the European Union's economic and fiscal policy coordination framework, and will be closely linked with the Lagging Regions initiative launched by the European Commission in June 2015, which studies constraints to growth and investment in the European Union's low-income and low-growth regions.

Doing Business in the European Union 2017: Bulgaria, Hungary and Romania goes beyond the largest business cities of Sofia, Budapest and Bucharest to benchmark an additional 19 locations. In total, the study measures business regulation in 22 locations—six in Bulgaria, seven in Hungary and nine in Romania. The study benchmarks the locations using five *Doing Business* indicator sets: starting a business, dealing with construction permits, getting electricity, registering property and enforcing contracts.

The study finds that there are locations in each economy that outperform the EU average in at least one area. In Bulgaria, for example, Varna and Pleven outperform the EU average on the starting a business indicators. This is also the case in Pecs and Szeged (Hungary), which outperform the EU average on the dealing with construction permits indicators. All Hungarian cities and Oradea (Romania) perform above the EU average for registering property; most locations also do so for enforcing contracts. However, none of the subnational locations surveyed came close to the EU average on the indicators for getting electricity.

While no single location excels in all five areas covered by the study, most demonstrate a noteworthy performance in at least one area, providing reform-minded officials with examples of existing good practices that can be replicated. For example, Bulgarian cities could make starting a business easier by adopting the good practices observed in Varna. Cities in Hungary could make it easier to get electricity by emulating the good practices of Szeged and Szekesfehervar. And Romanian cities could strengthen their own contract enforcement regimes by studying the example of Timisoara. The study, which also includes comparisons with 187 other economies worldwide, provides practical recommendations and showcases good practices for improving the business environment.



### FIGURE 2.2 How Doing Business collects and verifies the data

detailed explanation of the *Doing Business* methodology, see the data notes.

#### **Relevant laws and regulations**

The *Doing Business* indicators are based mostly on laws and regulations: approximately two-thirds of the data embedded in the *Doing Business* indicators are based on a reading of the law. In addition to filling out questionnaires, *Doing Business* respondents submit references to the relevant laws, regulations and fee schedules. The *Doing Business* team collects the texts of the relevant laws and regulations and checks the questionnaire responses for accuracy. The team will examine the civil procedure code, for example, to check the maximum number of adjournments in a

commercial court dispute, and read the insolvency code to identify if the debtor can initiate liquidation or reorganization proceedings. These and other types of laws are available on the Doing Business law library website.7 Since the data collection process involves an annual update of an established database, having a very large sample of respondents is not strictly necessary. In principle, the role of the contributors is largely advisory-helping the Doing Business team to locate and understand the laws and regulations. There are quickly diminishing returns to an expanded pool of contributors. This notwithstanding, the number of contributors rose by 60% between 2010 and 2017.

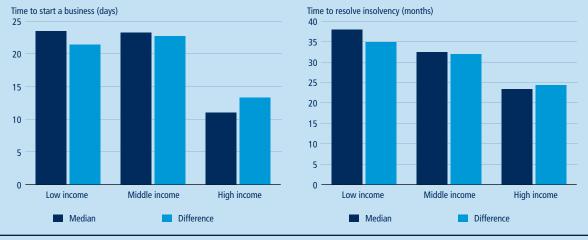
Extensive consultations with multiple contributors are conducted by the team to minimize measurement error for the rest of the data. For some indicators-for example, those on dealing with construction permits, enforcing contracts and resolving insolvency-the time component and part of the cost component (where fee schedules are lacking) are based on actual practice rather than the law on the books. This introduces a degree of judgment by respondents on what actual practice looks like. When respondents disagree, the time indicators reported by Doing Business represent the median values of several responses given under the assumptions of the standardized case (box 2.2).

#### BOX 2.2 Where is the implementation of regulation more predictable and does it matter?

Doing Business measures the median duration of each procedure or process individually across the different indicator sets with time components. However, in practice, the time it takes to complete the same transaction can differ significantly from one entrepreneur to another. Because entrepreneurs place a premium on reliability and low risk, this variability in time can have important implications.

This year, *Doing Business* sets out to better understand these differences for the eight indicators with a time component, namely starting a business, dealing with construction permits, getting electricity, registering property, paying taxes, trading across borders, enforcing contracts and resolving insolvency. To do so, *Doing Business* collected data estimating the time to complete a procedure in both the best and worst case scenarios in an economy. The data show that in Spain, for example, a commercial dispute trial takes 280 days on average in a normal case, but can range from 180 days to 550 days depending on the individual circumstances.

The data show that—across the eight *Doing Business* indicators mentioned above—high-income economies have lower time variability and, therefore, more predictable regulatory environments than low- or middle-income economies (see figure below for an example). In addition, the data confirm that the median is very much at the center of the time distribution. In the United Kingdom, for example, the median time for dealing with construction permits is 90 days. The worst case scenario is 120 days and the best case scenario is 60 days, meaning that the distribution is centered around the median plus or minus 30 days.

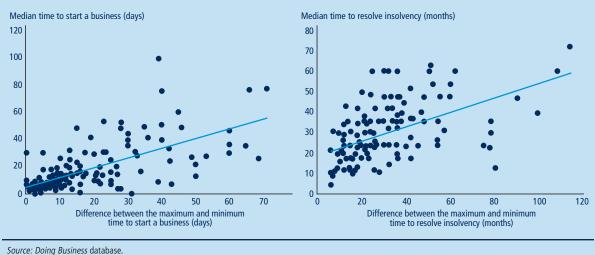


#### High-income economies have the smallest difference between the best and worst case scenario time estimates

Source: Doing Business database.

## BOX 2.2 Where is the implementation of regulation more predictable and does it matter? (continued)

Doing Business data also show that the median is positively correlated with the difference between the best and worst case scenarios (see figure below). The longer the median time to comply with a regulation, the more difficult it becomes to predict the time needed to do so—the median becomes a measure for the unpredictability in time. In fact, economies with more variability in time do not experience higher levels of corruption on average other than what is already predicted by the median.



In economies where it takes longer to start or close a business, the time to do so is less predictable

### **Doing Business respondents**

More than 43,000 professionals in 190 economies have assisted in providing the data that inform the *Doing Business* indicators over the past 15 years.<sup>8</sup> This year's report draws on the inputs of more than 13,000 professionals.<sup>9</sup> The *Doing Business* website shows the number of respondents for each economy and each indicator set.

Selected on the basis of their expertise in these areas, respondents are professionals who routinely administer or advise on the legal and regulatory requirements in the specific areas covered by Doing Business. Because of the focus on legal and regulatory arrangements, most of the respondents are legal professionals such as lawyers, judges or notaries. In addition, officials of the credit bureau or registry complete the credit information questionnaire. Accountants, architects, engineers, freight forwarders and other professionals answer the questionnaires related to paying taxes, dealing with construction permits, trading across borders

and getting electricity. Information that is incorporated into the indicators is also provided by certain public officials (such as registrars from the company or property registry).

The *Doing Business* approach is to work with legal practitioners or other professionals who regularly undertake the transactions involved. Following the standard methodological approach for time-and-motion studies, *Doing Business* breaks down each process or transaction, such as starting a business or registering a building, into separate steps to ensure a better estimate of time. The time estimate for each step is given by practitioners with significant and routine experience in the transaction.

There are two main reasons that *Doing Business* does not survey firms. The first relates to the frequency with which firms engage in the transactions captured by the indicators, which is generally low. For example, a firm goes through the startup process once in its existence, while an incorporation lawyer may carry out 10 such transactions each month. The incorporation lawyers and other experts providing information to Doing Business are therefore better able to assess the process of starting a business than are individual firms. They also have access to current regulations and practices, while a firm may have faced a different set of rules when incorporating years before. The second reason is that the Doing Business questionnaires mostly gather legal information, which firms are unlikely to be fully familiar with. For example, few firms will know about all the main legal procedures involved in resolving a commercial dispute through the courts, even if they have gone through the process themselves. But a litigation lawyer should have little difficulty in providing the requested information on all the procedures.

## Governments and World Bank Group regional staff

After receiving the completed questionnaires from the *Doing Business*  respondents, verifying the information against the law and conducting follow-up inquiries to ensure that all relevant information is captured, the Doing Business team shares the preliminary descriptions of regulatory reforms with governments (through the World Bank Group's Board of Executive Directors) and regional staff of the World Bank Group. Through this process, government authorities and World Bank Group staff working on the economies covered by Doing Business can alert the team about, for example, regulatory reforms not reported by the respondents or additional achievements of regulatory reforms. The Doing Business team can then turn to the local private sector experts for further consultation and, as needed, corroboration. In addition, the team responds formally to the comments of governments or regional staff and provides explanations of the scoring decisions.

## Data adjustments

Information on data corrections is provided in the data notes and on the *Doing Business* website. A transparent complaint procedure allows anyone to challenge the data. From November 2016 to October 2017 the team received and responded to over 180 queries on the data.

## USES OF THE DOING BUSINESS DATA

Doing Business was designed with two main types of users in mind: policy makers and researchers. It is a tool that governments can use to design sound business regulatory policies. Nevertheless, the Doing Business data are limited in scope and should be complemented with other sources of information. Doing Business focuses on a few specific rules relevant to the specific case studies analyzed. These rules and case studies are chosen to be illustrative of the business regulatory environment, but they are not a comprehensive description of that environment. By providing a unique data set that enables analysis aimed at better understanding the role of business regulation in economic development, *Doing Business* is also an important source of information for researchers.

## **Governments and policy makers**

Doing Business offers policy makers a benchmarking tool useful in stimulating policy debate, both by exposing potential challenges and by identifying good practices and lessons learned. Despite the narrow focus of the indicators, the initial debate in an economy on the results they highlight typically turns into a deeper discussion on areas where business regulatory reform is needed, including areas well beyond those measured by Doing Business. In economies where subnational studies are conducted, the Doing Business indicators go one step further in offering policy makers a tool to identify good practices that can be adopted within their economies (box 2.1).

Many Doing Business indicators can be considered "actionable." For example, governments can set the minimum capital requirement for new firms, invest in company and property registries to increase their efficiency, or improve the efficiency of tax administration by adopting the latest technology to facilitate the preparation, filing and payment of taxes by the business community. And they can undertake court reforms to shorten delays in the enforcement of contracts. But some Doing Business indicators capture procedures, time and costs that involve private sector participants, such as lawyers, notaries, architects, electricians or freight forwarders. Governments may have little influence in the short run over the fees these professions charge, though much can be achieved by strengthening professional licensing regimes and preventing anticompetitive behavior. And governments have no control over the geographic location of their economy, a factor that can adversely affect businesses.

While many *Doing Business* indicators are actionable, this does not necessarily

mean that they are all "action-worthy" in a particular context. Business regulatory reforms are only one element of a strategy aimed at improving competitiveness and establishing a solid foundation for sustainable economic growth. There are many other important goals to pursue-such as effective management of public finances, adequate attention to education and training, adoption of the latest technologies to boost economic productivity and the quality of public services, and appropriate regard for air and water quality to safeguard public health. Governments must decide what set of priorities best suits their needs. To say that governments should work toward a sensible set of rules for private sector activity (as embodied, for example, in the Doing Business indicators) does not suggest that doing so should come at the expense of other worthy policy goals.

Over the past decade governments have increasingly turned to Doing Business as a repository of actionable, objective data providing unique insights into good practices worldwide as they have come to understand the importance of business regulation as a driving force of competitiveness. To ensure the coordination of efforts across agencies, economies such as Colombia, Malaysia and the Russian Federation have formed regulatory reform committees. These committees use the Doing Business indicators as one input to inform their programs for improving the business environment. More than 60 other economies have also formed such committees. In East Asia and the Pacific, they include Brunei Darussalam; Indonesia; the Republic of Korea; the Philippines; Taiwan, China; and Thailand. In the Middle East and North Africa: the Arab Republic of Egypt, Kuwait, Morocco, Saudi Arabia and the United Arab Emirates. In South Asia: Bangladesh, India and Pakistan. In Europe and Central Asia: Albania, Croatia, Georgia, Kazakhstan, Kosovo, the Kyrgyz Republic, the former Yugoslav Republic of Macedonia, Moldova, Montenegro, Poland, Tajikistan, Turkey, Ukraine and Uzbekistan. In Sub-Saharan Africa: Benin,

Burundi, the Comoros, the Democratic Republic of Congo, the Republic of Congo, Côte d'Ivoire, Guinea, Guinea-Bissau, Kenya, Liberia, Malawi, Mali, Mauritius, Niger, Nigeria, Rwanda, Senegal, Sierra Leone, Sudan, Tanzania, Togo, Zambia and Zimbabwe. And in Latin America and the Caribbean: Argentina, Brazil, Chile, Costa Rica, the Dominican Republic, Guatemala, Jamaica, Mexico, Nicaragua, Panama, Peru and St. Lucia. Since 2003, governments have reported more than 3,180 regulatory reforms, about 920 of which have been informed by *Doing Business*.<sup>10</sup>

Many economies share knowledge on the regulatory reform process related to the areas measured by *Doing Business*. Among the most common venues for this knowledge sharing are peer-to-peer learning events—workshops where officials from different governments across a region or even across the globe meet to discuss the challenges of regulatory reform and to share their experiences.

## Think tanks and other research organizations

Doing Business data are widely used by think tanks and other research organizations, both for the development of new indexes and to produce research papers.

Many research papers have shown the importance of business regulation and how it relates to different economic outcomes.<sup>11</sup> One of the most cited theoretical mechanisms on how excessive business regulation affects economic performance and development is that it makes it too costly for firms to engage in the formal economy, causing them not to invest or to move to the informal sector. Recent studies have conducted extensive empirical testing of this proposition using Doing Business and other related indicators. According to one study, for example, a reform that simplified business registration in Mexican municipalities increased registration by 5% and wage employment by 2.2%—and, as a result of increased competition, reduced the income of incumbent businesses by 3%.12 Business

registration reforms in Mexico also resulted in 14.9% of informal business owners shifting to the formal economy.<sup>13</sup>

Efficient and non-distortionary business regulations are important drivers of productivity. A study on India, for example, shows that inefficient licensing and size restrictions cause a misallocation of resources, reducing total factor productivity by preventing efficient firms from achieving their optimal scale and allowing inefficient firms to remain in the market.<sup>14</sup> The study shows that removing these restrictions would boost total factor productivity by an estimated 40-60%. In the European Union and Japan, implicit taxes on capital use were shown to reduce the average size of firms by 20%, output by 8.1% and output per firm by 25.6%.<sup>15</sup> A recent study on Côte d'Ivoire, Ethiopia, Ghana and Kenya demonstrates large productivity gains following the removal of firm-level distortions caused by uneven regulations and a poor business environment.<sup>16</sup> Research also shows that raising the efficiency level of bankruptcy laws in select OECD high-income economies to that of the United States would increase the total factor productivity of the former by about 30% through a rise in bank loans to large firms.<sup>17</sup>

Considerable effort has been devoted to studying the link between government regulation of firm entry and employment growth. In Portugal, business reforms resulted in a reduction of the time and cost needed for company formalization, increasing the number of business startups by 17% and creating 7 new jobs per 100,000 inhabitants per month. New start-ups were more likely to be femaleowned, were smaller and headed by less experienced, less-educated entrepreneurs than before the reform, suggesting that the reform created a more inclusive environment for aspiring entrepreneurs.<sup>18</sup>

In many economies, companies engaged in international trade struggle with high trade costs arising from transport, logistics and regulations that impede their competitiveness and prevent them from taking full advantage of their productive capacity. With the availability of *Doing Business* indicators on trading across borders—which measure the time, procedural and monetary costs of exporting and importing—several empirical studies have assessed how trade costs affect the export and import performance of economies. A rich body of empirical research shows that efficient infrastructure and a healthy business environment are positively linked to export performance.<sup>19</sup>

Improving infrastructure efficiency and trade logistics bring documented benefits to an economy's balance of trade and individual traders. However, delays in transit time can reduce exports: a study analyzing the importance of trade logistics found that a 1-day increase in transit time reduces exports by an average of 7% in Sub-Saharan Africa.<sup>20</sup> Another study found that a 1-day delay in transport time for landlocked economies and for timesensitive agricultural and manufacturing products has a particularly large negative impact, reducing trade by more than 1% for each day of delay.<sup>21</sup> Delays while clearing customs procedures also negatively impact a firm's ability to export, particularly when goods are destined for new clients.22 And in economies with flexible entry regulations, a 1% increase in trade is associated with an increase of more than 0.5% in income per capita, but has no positive income effects in economies with more rigid regulation.23 Research has also found that—although domestic buyers benefit from having goods of varying quality and price to choose from-import competition only results in minimal quality upgrading in OECD highincome economies with cumbersome regulation while it has no effect on quality upgrading in non-OECD economies with cumbersome regulation.<sup>24</sup> Therefore, the potential gains for consumers from import competition are reduced where regulation is cumbersome.

*Doing Business* measures aspects of business regulation affecting domestic firms.

However, research shows that better business regulation—as measured by Doing Business—is associated with higher levels of foreign direct investment.<sup>25</sup> Furthermore, foreign direct investment can either impede or promote domestic investment depending on how business friendly entry regulations are in the host economy. In fact, foreign direct investment has been shown to crowd out domestic investment in economies with costly processes for starting a business.<sup>26</sup> Another study showed that economies with higher international market integration have, on average, easier and simpler processes for starting a business.27

Recent empirical work shows the importance of well-designed credit market regulations and well-functioning court systems for debt recovery. For example, a reform making bankruptcy laws more efficient significantly improved the recovery rate of viable firms in Colombia.<sup>28</sup> In a multi-economy study, the introduction of collateral registries for movable assets was shown to increase firms' access to finance by approximately 8%.<sup>29</sup> In India the establishment of debt recovery tribunals reduced non-performing loans by 28% and lowered interest rates on larger loans, suggesting that faster processing of debt recovery cases cut the cost of credit.<sup>30</sup> An in-depth review of global bank flows revealed that firms in economies with better credit information sharing systems and higher branch penetration evade taxes to a lesser degree.<sup>31</sup> Strong shareholder rights have been found to lower financial frictions, especially for firms with large external finance relative to their capital stock (such as small firms or firms in distress).<sup>32</sup>

There is also a large body of theoretical and empirical work investigating the distortionary effects of high tax rates and cumbersome tax codes and procedures. According to one study, business licensing among retail firms rose 13% after a tax reform in Brazil.<sup>33</sup> Another showed that a 10% reduction in tax complexity is comparable to a 1% reduction in effective corporate tax rates.<sup>34</sup>

Labor market regulation—as measured by *Doing Business*—has been shown to have important implications for the labor market. According to one study, graduating from school during a time of adverse economic conditions has a persistent, harmful effect on workers' subsequent employment opportunities. The persistence of this negative effect is stronger in economies with stricter employment protection legislation.<sup>35</sup> Rigid employment protection legislation can also have negative distributional consequences. A study on Chile, for example, found that the tightening of job security rules was associated with lower employment rates for youth, unskilled workers and women.<sup>36</sup>

By expanding the time series dimension and the scope of the data, *Doing Business* hopes to continue being a key reference for the debate on the importance of business regulation for economic development both within and outside the World Bank Group (box 2.3).

### Indexes

Doing Business identified 17 different data projects or indexes that use Doing Business as one of its sources of data.<sup>37</sup> Most of these projects or institutions use indicator level data and not the aggregate ease of doing business ranking. The indicator set most widely used is starting a business, followed by labor market regulation and paying taxes. These indexes typically combine Doing Business data with data from other sources to assess an economy along a particular aggregate dimension such as competitiveness or innovation.

## BOX 2.3 Recent *Doing Business* research drawing on new data from *Doing Business* and World Bank Enterprise Surveys

The *Doing Business* team conducted several studies in 2016/17 analyzing how the current data on business regulations from *Doing Business* and the World Bank Enterprise Surveys are associated with various economic and institutional outcomes. These studies found that:

- Small and medium-size firms are more likely to be credit constrained. In addition, a more advanced credit information system is associated with lower levels of credit constraints, particularly for smaller firms, firms that are not externally audited or firms that lack a quality certification.<sup>a</sup>
- Fiscal pressures encourage regulatory reform. However, the effect of fiscal imbalances on reform weakens when governments can rely on low borrowing costs.<sup>b</sup>
- Service unreliability is a significant factor in low-income economies, where power outages fluctuate significantly from year to year. Furthermore, burdensome electricity connections are associated with utility corruption and higher electricity sector constraints reduce firm demand for energy inputs.<sup>c</sup>
- There is a significant negative relationship between corruption and firm productivity when business regulation is high, but there is no significant relationship when business regulation is low.<sup>d</sup>

a. Chávez 2017.

b. Djankov, Georgieva and Ramalho 2017a.

c. Arlet 2017.

d. Amin and Ulku 2017.

The Heritage Foundation's Index of Economic Freedom, for example, has used 22 *Doing Business* indicators to measure the degree of economic freedom in the world in four areas, including rule of law, government size, regulatory efficiency and market openness.<sup>38</sup> Economies that score better in these four areas also tend to have a high degree of economic freedom.

Similarly, the World Economic Forum uses Doing Business data in its Global Competitiveness Index to demonstrate how competitiveness is a global driver of economic growth. The organization also uses 13 Doing Business indicators in five indexes that measure institutions, product market efficiency, labor market efficiency, financial market development and business dynamism. These publicly accessible sources expand the general business environment data generated by Doing Business by incorporating it into the study of other important social and economic issues across economies and regions. They prove that, taken individually, Doing Business indicators remain a useful starting point for a rich body of analysis across different areas and dimensions in the research world.

## NOTES

- 1. Djankov 2016.
- These papers are available on the Doing Business website at http://www .doingbusiness.org/methodology.
- For more on the World Bank Enterprise Surveys, see the website at http://www enterprisesurveys.org.
- 4. For getting credit, indicators are weighted proportionally, according to their contribution to the total score, with a weight of 60% assigned to the strength of legal rights index and 40% to the depth of credit information index. In this way, each point included in these indexes has the same value independent of the component it belongs to. Indicators for all other topics are assigned equal weights. For more details, see the chapter on the distance to frontier and ease of doing business ranking.
- 5. Hallward-Driemeier and Pritchett 2015.
- 6. Schneider 2005; La Porta and Shleifer 2008.
- For the law library, see the website at http:// www.doingbusiness.org/law-library.
- The annual data collection exercise is an update of the database. The *Doing Business* team and the contributors examine the extent to which the regulatory framework

has changed in ways relevant for the features captured by the indicators. The data collection process should therefore be seen as adding each year to an existing stock of knowledge reflected in the previous year's report, not as creating an entirely new data set.

- 9. While about 13,000 contributors provided data for this year's report, many of them completed a questionnaire for more than one *Doing Business* indicator set. Indeed, the total number of contributions received for this year's report is more than 16,000, which represents a true measure of the inputs received. The average number of contributions per indicator set and economy is more than seven. For more details, see http://www.doingbusiness.org /contributors/doing-business.
- These are reforms for which *Doing Business* is aware that information provided by *Doing Business* was used in shaping the reform agenda.
- 11. The papers cited here are just a few examples of research done in the areas measured by *Doing Business*. Since 2003, when the *Doing Business* report was first published, more than 10.000 working papers and research articles published in peer-reviewed academic journals have discussed how regulation in the areas measured by *Doing Business* influences economic outcomes.
- 12. Bruhn 2011.
- 13. Bruhn 2013.
- 14. Hsieh and Klenow 2009.
- 15. Guner, Ventura and Xu 2008.
- 16. Cirera, Fattal Jaef and Maemir 2017.
- 17. Neira 2017.
- 18. Branstetter and others 2014.
- 19. Portugal-Perez and Wilson 2011.
- 20. Freund and Rocha 2011.
- 21. Djankov, Freund and Pham 2010.
- 22. Martincus, Carballo and Graziano 2015.
- 23. Freund and Bolaky 2008.
- 24. Amiti and Khandelwal 2011.
- 25. Corcoran and Gillanders 2015.
- 26. Munemo 2014.
- 27. Norbäck, Persson and Douhan 2014.
- 28. Giné and Love 2006.
- 29. Love, Martinez-Peria and Singh 2013.
- 30. Visaria 2009.
- 31. Beck, Lin and Ma 2014.
- 32. Claessens, Ueda and Yafeh 2014.
- 33. Monteiro and Assunção 2012.
- 34. Lawless 2013.
- 35. Kawaguchi and Murao 2014.
- 36. Montenegro and Pagés 2003.
- 37. The projects or indexes using Doing Business as a source of data are the following: Fraser Institute's Economic Freedom of the World (EFW); The Heritage Foundation's Index of Economic Freedom (IEF); The World Economic Forum's Global Competitiveness Index (GCI); Networked Readiness Index (NRI, jointly with INSEAD); Human Capital Index (HCI); Enabling Trade Index (ETI); Travel and Tourism Competitiveness Index (TTCI); INSEAD's Global Talent Competitiveness Index (GTCI); Global Innovation Index (GII, jointly with Cornell University and the World Intellectual Property Organization); KPMG's Change Readiness Index (CRI); Citi and Imperial College London's Digital Money

Index; International Institute for Management Development's World Competitiveness Yearbook; DHL's Global Connectedness Index (GCI); PricewaterhouseCoopers' Paying Taxes 2016: The Global Picture; Legatum Institute's Legatum Prosperity Index; The Millennium Challenge Corporation's Open Data Catalog; International Civil Service Effectiveness (InCiSE) Index of Oxford University, Blavatnik School of Government and The Institute for Government.

 For more on the Heritage Foundation's Index of Economic Freedom, see the website at http://heritage.org/index.



- From June 2, 2016, to June 1, 2017, Doing Business recorded 264 regulatory reforms making it easier to do business—with 119 economies implementing at least one reform across the different areas measured by Doing Business.
- The economies that showed the most notable improvement in *Doing Business* 2018 are Brunei Darussalam, Thailand, Malawi, Kosovo, India, Uzbekistan, Zambia, Nigeria, Djibouti and El Salvador.
- Starting a business and getting credit were the areas with the highest incidence of reforms in 2016/17, with 38 reforms recorded in each area. Simplifying registration formalities was the most common feature of reforms making it easier to start a business. The most common feature of reforms making it easier to get credit was the introduction of new credit bureaus and registries.
- Europe and Central Asia continued to be the region with the highest share of economies (79%) implementing at least one business regulation reform, a trend that began over a decade ago. Sub-Saharan Africa, however, was the region with the highest total number of reforms in 2016/17, with 83 reforms recorded across all areas measured by *Doing Business*.
- East Asia and the Pacific had the highest number of economies recording the greatest overall number of reforms making it easier to do business in 2016/17. Brunei Darussalam and Thailand each implemented eight reforms while Indonesia implemented seven reforms.

# Reforming the Business Environment in 2016/17

Starting a business in Thailand used to take 27.5 days. Today, thanks to a series of business regulation reforms, the process takes only 4.5 days. First, Thailand eliminated the requirement that companies obtain a company seal. Previously, every certificate of shares had to be signed by at least one director and bear the company seal. And second, Thailand repealed the requirement to obtain approval of the company's work regulations from the Labor Department. Before the reform, companies with more than 10 employees were required to submit their work regulations to the Labor Department for approval. The company's work regulations are now checked during regular labor inspections. Thailand's case is not unique. In all, 38 economies reduced the complexity and cost of business incorporation processes in 2016/17, making it easier and faster for entrepreneurs to start a business.

Reform pays off. Reducing administrative burdens, simplifying regulation, strengthening competition and cutting red tape are reforms that are positively associated with higher manufacturing productivity growth in low-income economies and aggregate productivity growth in middle-income economies.1 There is ample evidence of the positive impact of reforming in the Doing Business areas with a historically higher number of reforms-namely starting a business, paying taxes and trading across borders. Regulatory reforms that make it easier to start a formal business. for example, are associated with an increase in the number of registered firms and with a higher level of employment and productivity.<sup>2</sup> The composition and quality of taxation can have a significant impact on productivity and economic growth.3 Tax policies can negatively impact productivity by creating disincentives for firms to engage in innovative activities or distorting the capital-labor allocation when considering labor taxes, including mandatory social contributions. Research shows that eliminating such fiscal barriers would lift real GDP growth rates by about 1 percentage point per year on average over the next two decades.<sup>4</sup> Improving infrastructure efficiency and trade logistics bring documented benefits to an economy's external trade balance and individual traders but transit delays can reduce exports. A study analyzing the importance of trade logistics found that a 1-day increase in transit time reduces exports by an average of 7% in Sub-Saharan Africa.<sup>5</sup>

# WHO REFORMED THE MOST IN 2016/17?

From June 2, 2016, to June 1, 2017, *Doing Business* recorded 264 regulatory reforms making it easier to do business—with 119 economies implementing at least one reform across the different areas measured by *Doing Business* (see table 3A.1 at the end of this chapter). However, starting a business, getting credit and trading across borders are the topics with the highest incidence of reforms in 2016/17 (table 3.1).

| TABLE 3.1  | Economies in Europe and Central Asia recorded the highest share of |
|------------|--|
| reforms ma | king it easier to do business in 2016/17                           |

| Area of reform                    | Number of reforms<br>in 2016/17 | Region with the highest share of reformers in 2016/17 |  |  |  |
|-----------------------------------|---------------------------------|---|--|--|--|
| Starting a business               | 38                              | South Asia  |  |  |  |
| Dealing with construction permits | 22                              | Sub-Saharan Africa                                    |  |  |  |
| Getting electricity               | 20                              | Europe & Central Asia                                 |  |  |  |
| Registering property              | 29                              | Europe & Central Asia                                 |  |  |  |
| Getting credit                    | 38                              | South Asia  |  |  |  |
| Protecting minority investors     | 21                              | South Asia  |  |  |  |
| Paying taxes                      | 30                              | East Asia & Pacific                                   |  |  |  |
| Trading across borders            | 33                              | South Asia  |  |  |  |
| Enforcing contracts               | 20                              | South Asia  |  |  |  |
| Resolving insolvency              | 13                              | South Asia  |  |  |  |

Source: Doing Business database.

Note: The labor market regulation indicators also recorded 17 regulatory changes in the Doing Business 2018 report. These changes are not included in the total reform count.

The region with the highest share of economies reforming across all topics is Europe and Central Asia, continuing a trend that began over a decade ago. Indeed, 79% of economies in the region implemented at least one business regulation reform recorded by Doing Business 2018. With five reforms, Uzbekistan is the regional leader on the total count of reforms, followed by Lithuania and Azerbaijan with four reforms each. However, Sub-Saharan Africa is the region with the highest total

number of reforms in 2016/17 with 83 reforms recorded across all areas measured by Doing Business. Three-quarters of economies in the region implemented at least one business regulation reform in 2016/17. Similarly, 75% of economies in South Asia have implemented at least one business regulation reform captured in Doing Business 2018.

East Asia and the Pacific has the greatest number of economies recording the greatest overall number of reforms making it easier to do business in 2016/17; Brunei Darussalam and Thailand each implemented eight reforms while Indonesia implemented seven reforms. Latin America and the Caribbean and the OECD high-income group had the smallest shares of economies implementing business regulation reforms. The Middle East and North Africa was also among the regions with a relatively small share of economies reforming (65%). Nonetheless, Saudi Arabia implemented six reforms.

The 10 economies showing the most notable improvement in performance on the Doing Business indicators in 2016/17 were Brunei Darussalam. Thailand, Malawi, Kosovo, India, Uzbekistan, Zambia, Nigeria, Djibouti and El Salvador (table 3.2). These economies together implemented 53 business regulation reforms across 10 of the areas measured by Doing Business. Overall, the 10 top improvers implemented the most regulatory reforms in the area of getting credit (eight reforms), starting a business, dealing with construction permits and paying taxes (seven reforms in each area).

| TABLE 3.2 The 10 economies improving the most across three or more areas measured by <i>Doing Business</i> in 2016/17 |                           |                           |   |   |                        |                      |                   |                                     |                 |                              |                     |                      |
|---|---------------------------|---------------------------|---|---|------------------------|----------------------|-------------------|-------------------------------------|-----------------|------------------------------|---------------------|----------------------|
|   | Ease of                   |                           | Reforms making it easier to do business |   |                        |                      |                   |                                     |                 |                              |                     |                      |
| Economy   | doing<br>business<br>rank | Change<br>in DTF<br>score | Starting a business                     | Dealing with<br>construction<br>permits | Getting<br>electricity | Registering property | Getting<br>credit | Protecting<br>minority<br>investors | Paying<br>taxes | Trading<br>across<br>borders | Enforcing contracts | Resolving insolvency |
| Brunei<br>Darussalam  | 56                        | 5.77                      | ~                                       | ~                                       |                        | ~                    | ~                 | ~                                   | ~               | V                            | ~                   |                      |
| Thailand  | 26                        | 5.65                      | ~                                       |   | ~                      | ~                    | ~                 | ~                                   | ~               |                              | ~                   | ~                    |
| Malawi  | 110                       | 5.42                      |   | ~                                       |                        |                      | ~                 |                                     |                 | ~                            |                     | ~                    |
| Kosovo  | 40                        | 4.94                      | ~                                       |   |                        |                      | ~                 |                                     |                 |                              |                     | ~                    |
| India   | 100                       | 4.66                      | ~                                       | ~                                       |                        |                      | ~                 | ~                                   | ~               | ~                            | ~                   | ~                    |
| Uzbekistan  | 74                        | 4.50                      | ~                                       | ~                                       | ~                      |                      |                   | ~                                   | ~               |                              |                     |                      |
| Zambia  | 85                        | 3.94                      |   |   |                        |                      | ~                 |                                     | ~               | ~                            |                     |                      |
| Nigeria   | 145                       | 3.82                      | ~                                       | ~                                       |                        | ~                    | ~                 |                                     | ~               |                              |                     |                      |
| Djibouti  | 154                       | 3.79                      | ~                                       | ~                                       |                        | ~                    | ~                 | ~                                   |                 |                              |                     |                      |
| El Salvador   | 73                        | 3.56                      |   | ~                                       | ~                      |                      |                   |                                     | ~               | ~                            |                     |                      |

Source: Doing Business database.

Note: Economies are selected on the basis of the number of reforms and ranked on how much their distance to frontier (DTF) score improved. First, Doing Business selects the economies that implemented reforms making it easier to do business in three or more of the 10 areas included in this year's aggregate distance to frontier score. Regulatory changes making it more difficult to do business are subtracted from the number of those making it easier. Second, Doing Business ranks these economies on the increase in their distance to frontier score due to reforms from the previous year (the impact due to changes in income per capita and the lending rate is excluded). The improvement in their score is calculated not by using the data published in 2016 but by using comparable data that capture data revisions and methodology changes. The choice of the most improved economies is determined by the largest improvements in the distance to frontier score among those with at least three reforms.

Among the 10 top improvers, Brunei Darussalam made the biggest advance toward the regulatory frontier for the second consecutive year by implementing eight reforms making it easier to do business. Brunei Darussalam removed post-incorporation procedures and implemented new building guidelines for construction, eliminating the requirement to obtain a hoarding permit and to submit both the commencement and completion notice to the one-stop shop. Additionally, Brunei Darussalam adopted a new secured transactions law that strengthened the rights of borrowers and creditors and strengthened minority investor protections by increasing shareholders' rights and role in major corporate decisions, clarifying ownership and control structures and requiring greater corporate transparency. The economy also introduced an electronic case management system for use by judges and lawyers and introduced an online system for filing and payment of the contributions to the employee provident fund. Finally, in 2016/17 Brunei Darussalam enhanced its National Single Window for goods clearance.

Thailand, the other economy in East Asia and the Pacific that made it to the list of the 10 top improvers, implemented changes in eight areas measured by Doing Business. Thailand streamlined the postregistration process to start a new business. Thailand also adopted a new secured transactions law that strengthened the rights of borrowers and creditors, introduced an automated risk-based system for selecting companies for tax audit and increased the automation and efficiency of enforcement processes in Bangkok. In addition, Thailand strengthened its land administration system by implementing a geographic information system and scanning the majority of maps in Bangkok.

Three Sub-Saharan African economies— Nigeria, Malawi and Zambia—made it to the list of 10 top improvers in 2016/17. Nigeria made starting a business faster by introducing the electronic approval of registration documents. Nigeria also

increased the transparency of dealing with construction permits by publishing all relevant regulations, fee schedules and pre-application requirements online. In addition, Nigeria improved access to credit information by legally guaranteeing borrowers the right to inspect their own data and by starting to provide credit scores to banks, financial institutions and borrowers. Nigeria also introduced new centralized electronic payment channels for the payment of all federal taxes. Malawi halved the fees charged by the city council and reduced the time to process building plan approvals. It also improved access to credit information by establishing a new credit bureau. Zambia made exporting and importing easier by implementing the ASYCUDA World data management system and made tax compliance easier by introducing an online platform for filing and paying taxes. All three economies introduced or made amendments to their secured transactions laws.

Kosovo and Uzbekistan are the two economies in Europe and Central Asia that made the biggest advances toward the frontier in 2016/17. Kosovo recorded three reforms making it easier to do business, including adopting a new law that establishes clear priority rules inside bankruptcy for secured creditors and clear grounds for relief from a stay for secured creditors during reorganization procedures. Uzbekistan, which recorded five reforms, streamlined the process of obtaining an electricity connection by introducing a "turnkey" service at the utility that fulfills all connection-related services, including the design and construction completion of the external connection.

With eight reforms making it easier to do business in 2016/17, India was the only economy in South Asia to join the list of the 10 top improvers. India made obtaining a building permit faster by implementing an online Single Window System for the approval of building plans; the new system allows for the submission and approval of building plans prior to requesting the building permit. India also streamlined the business incorporation process by introducing the SPICe form (INC-32), which combined the application for the Permanent Account Number (PAN) and the Tax Account Number (TAN) into a single submission. Furthermore, following improvements to the online system in 2016, the time needed to complete the applications for Employee's Provident Fund Organization (EPFO) and the Employee's State Insurance Corporation (ESIC) decreased. The joint application for the Mumbai Value Added Tax (VAT) and the Profession Tax (PT) also was fully implemented in January 2017. India also strengthened access to credit by amending the rules on priority of secured creditors outside reorganization proceedings and adopting a new insolvency and bankruptcy code that introduced a reorganization procedure for corporate debtors. In trading across borders, India reduced border compliance time by improving infrastructure at the Nhava Sheva Port in Mumbai. Export and import border compliance costs were also reduced in both Delhi and Mumbai after merchant overtime fees were abolished. Thanks to the increased use of electronic and mobile platforms, since July 2016 importers under the Authorized Economic Operator (AEO) program have been able to clear cargo faster through simplified customs procedures.

With four reforms—captured in the indicators for dealing with construction permits, getting electricity, paying taxes and trading across borders—El Salvador is the only economy in Latin America and the Caribbean on this year's list of 10 top improvers. Similarly, Djibouti (with five reforms) is the only economy in the Middle East and North Africa region on the list.

## REMOVING OBSTACLES TO STARTING A BUSINESS

Entrepreneurs in many economies continue to face significant barriers to entry when starting a business. Burdensome and costly regulation can prevent entrepreneurs from entering the formal economy, negatively impacting both the public and private sectors. Formalization allows entrepreneurs and employees to access the legal and financial services available to registered companies (such as obtaining loans and social security benefits). There is clear evidence that streamlining regulatory procedures can encourage business entry, business growth, job creation and rising national incomes.

Thirty-eight economies made starting a business easier in 2016/17 by reducing the procedures, time or cost associated with the process. Two-thirds of these economies simplified registration formalities by, for example, abolishing requirements to obtain various approvals or consolidating several registration processes into one. Others streamlined postregistration procedures by eliminating the need to obtain a general business license or company seal. And still others set up or improved one-stop shops, reduced or eliminated minimum capital requirements and set up online platforms for entrepreneurs. Of the 38 economies that reformed in this area, 12 implemented complex improvements associated with two or more types of reforms.

Equatorial Guinea advanced the most toward the frontier in starting a business in 2016/17. It did this by abolishing the requirement to obtain an authorization of establishment from the Office of the Prime Minister to start a business. Previously, it took four months on average for each new business to obtain this authorization.

Niger, another economy that notably improved the ease of starting a business, reduced its minimum capital requirement, allocated more personnel to its one-stop shop—resulting in a reduction in the time required to register a company—and allowed for the publication of the notice of company incorporation online free of charge. Since its inception, *Doing Business* has captured at least one reform making it easier to start a business in almost 95% of economies. These reforms have made it faster and easier for firms to launch and formally operate. Fifteen years ago, it took entrepreneurs worldwide 52 days on average to start and formally operate a firm. Today, it takes 20 days.

Simplifying registration requirements can range from merging registration procedures to eliminating redundant processes. Several economies in Sub-Saharan Africa took steps to streamline these formalities in 2016/17 (figure 3.1). By eliminating the requirement that a woman must obtain her husband's permission to operate a business, the Democratic Republic of Congo made it easier for women to register firms. And by combining multiple business registration procedures, the Democratic Republic of Congo also reduced the time required to start a business by nearly a business week.

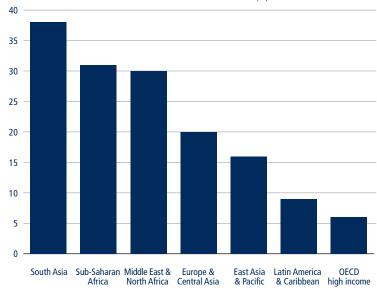
## STREAMLINING THE PROCESS OF OBTAINING A BUILDING PERMIT

The construction sector is a critical indicator of the health of an economy. An abundance of stalled construction projects is a visible sign of economic hardship, while a booming construction industry is indicative of economic growth. Although various obstacles remain-including the fragmented nature of the construction industry and its hesitancy to adapt to technological change-governments around the world are focused on implementing reforms that reduce the time and cost to obtain permission to build.6 In 2016/17, five of the 22 economies that reformed their construction permitting processes focused their reforms on reducing the time to obtain the building permit itself (figure 3.2).

Côte d'Ivoire, which showed the most significant improvement in this area in

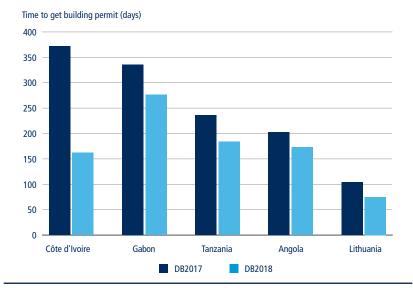
**FIGURE 3.1** Economies in South Asia and Sub-Saharan Africa have the highest share of reforms making it easier to start a business in 2016/17

Share of economies that made it easier to start a business in 2016/17 (%)



Source: Doing Business database.

FIGURE 3.2 Many economies made getting construction permits faster in 2016/17



Source: Doing Business database.

2016/17, established a one-stop shop for building permits and published deadlines, costs and procedures related to obtaining the urban planning certificate. As a result, Côte d'Ivoire reduced the number of required procedures by four and the time to process applications by 210 days.

Notable progress was also made elsewhere in Sub-Saharan Africa, where 15 economies reformed multiple aspects of their construction permitting processes. Gabon streamlined procedures and reduced the time to obtain a building permit by setting up an internal pre-approval meeting of relevant technical experts who examine the application prior to a formal committee meeting. Gabon also made its building regulations, fee schedules and requirements to obtain a building permit available online. Similarly, Benin and Ghana improved transparency by making regulations concerning construction openly accessible online while Rwanda increased quality control during construction by introducing risk-based inspections. Kenya reduced construction fees by eliminating clearance fees from the National Environment Management Authority and the National Construction Authority. Malawi halved building permit fees. Tanzania streamlined

its permitting process by improving the efficiency of its one-stop shop and increasing the frequency of building permit council meetings to once a month.

In Europe and Central Asia, Ukraine reduced the cost of construction by significantly lowering mandatory investor contributions to Kyiv's social and engineering-transport infrastructure. Lithuania reduced the time needed to obtain technical conditions and the building permit. Uzbekistan streamlined the process for obtaining approvals of land plot allocations from various agencies.

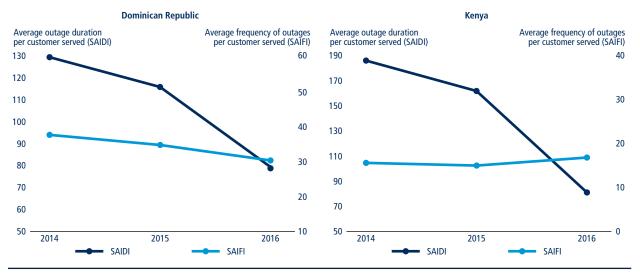
## MAKING ACCESS TO ELECTRICITY MORE EFFICIENT AND RELIABLE

World Bank Enterprise Surveys data show that business owners in developing economies identify access to reliable electrical services as the fourth largest obstacle to doing business.<sup>7</sup> However, electricity sector constraints vary. A difficult connection process is associated with utility corruption and may hamper firms,<sup>8</sup> while an unreliable electricity supply is linked to low firm productivity.<sup>9</sup> Both an efficient connection process and safeguards to mitigate outage risks are crucial to business owners. Effective customer protections and regulations also provide predictability for firms, enabling them to better forecast risks.

Given the importance of the electricity sector, many economies aim to improve access to electricity and the quality of supply to strengthen the operating environment for small and medium-size enterprises. *Doing Business* recorded reforms in 20 economies making it easier to get electricity in 2016/17. Of these, 12 economies focused on improving the connection process and eight on the reliability of electricity supply.

The most common feature of electricity reforms in the past year was improvement to the connection process. Regulatory changes that reduce the number of interactions required between the utility or other third parties and customers when they apply for an electricity connection are an effective way to improve the connection process. Armenia successfully reduced the number of interactions required in 2016/17 by installing a geographic information system, eliminating the need for a site inspection to issue the technical conditions. As a result, the total time to obtain a connection was reduced from 138 days in 2016 to 127 days in 2017.

In the Dominican Republic and Kenya changes were made to improve the reliability of power supply. Major upgrades were made to the network infrastructure in Santo Domingo and Nairobi, resulting in a notable reduction in the duration of outages (figure 3.3). In Kenya, the utility in Nairobi invested in its distribution lines and transformers and set up a squad specializing in restoring power when outages occur. In the Dominican Republic, the utility in Santo Domingo built new substations, redesigned the network zoning plan and established a response squad to quickly restore service after an outage. The initiatives implemented by





Source: Doing Business database.

Note: The figures show the average number of hours without electricity supply (as measured by SAIDI) and the average number of power outages (as measured by SAIFI) per customer served over the course of a year in the largest business city in each economy.

the utilities in both economies resulted in significant improvements in the reliability of electric supply. As a result, Kenya and the Dominican Republic became eligible to score on *Doing Business'* reliability of supply and transparency of tariff index as their System Average Interruption Duration Index (SAIDI) and System Average Interruption Frequency Index (SAIFI) scores are now below 100.

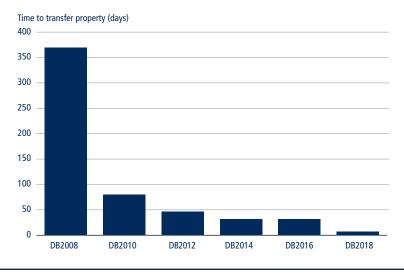
# IMPROVING THE QUALITY OF LAND ADMINISTRATION

Valid property rights are necessary to support investment, productivity and economic growth. Evidence from economies around the world suggests that property owners with registered titles are more likely to invest. They also have a better chance of getting credit when using their property as collateral. Likewise, having reliable, up-to-date information in cadasters and land registries is essential for governments to correctly assess and collect property taxes.

Twenty-nine economies made registering a property easier by increasing the efficiency of property transfers and improving the quality of land administration in 2016/17. The most common improvements included increasing transparency of information and increasing administrative efficiency by reducing the time to transfer property.

Mauritius made the biggest improvement in the ease of registering property in 2016/17. It did this by eliminating the 10% transfer tax and registration duty, implementing a complaint mechanism and publishing service standards. Rwanda also made improvements to its property registration process in 2016/17. Rwanda reduced the time for a property transfer by introducing new online services such as user searches of property information and online property transfer filing and registration (figure 3.4). It is





Source: Doing Business database.

now possible to search online for owners of specific properties, locations and the encumbrances affecting the property. In addition, the parties, or their notary, can file the property transfer deed for registration online. Niger significantly reduced registration costs by reducing notary fees from 4% of the property value to a regressive fee scheme based on the property value. The government also made changes to the General Tax Code to lower property transfer registration fees.

Among regions, Europe and Central Asia and Sub-Saharan Africa tie as the regions with the most reforms relating to the transfer of property in 2016/17. In Europe and Central Asia, Croatia passed the Real Estate Transfer Act, which decreased the real estate transfer tax from 5% to 4%, while Kazakhstan made cadastral plans in Almaty available to the public via the government's website and began publishing statistics on land disputes. The Russian Federation made property registration services available at its one-stop shop and passed legislation requiring that property registrations be completed within nine working days. In Sub-Saharan Africa, the land registry in Mauritania launched a website that provides relevant information to the public on land registry services, including property transfer regulations, procedures and fees. Senegal decreased property registration times by streamlining the interactions between different departments at the property registry, introducing internal mechanisms to identify bottlenecks and enacting internal time limits to speed up the registration process.

## STRENGTHENING ACCESS TO CREDIT

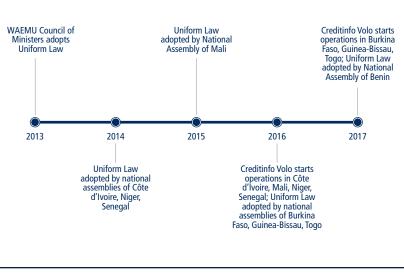
Twenty-four economies implemented reforms improving their credit information systems in 2016/17. The most common feature of reform was the introduction of new credit bureaus and registries to improve the sharing of credit information. Malawi made the most improvement in credit reporting by operationalizing a new credit bureau, Credit Data CRB, in July 2016. The credit bureau distributes positive and negative credit information on both firms and individuals and borrowers have a legally-guaranteed right to inspect their own data. Cameroon, Indonesia, Iraq, Jordan and Slovenia all established a new credit bureau or registry in 2016/17. Azerbaijan, Djibouti and Myanmar improved their regulatory framework for credit reporting, enabling the creation of new credit bureaus in the near future.

Economies in West Africa also implemented reforms in 2016/17 to improve their credit reporting systems. All West African Economic and Monetary Union (WAEMU) member states have now formally adopted the Uniform Law on the Regulation of Credit Information Bureaus. WAEMU's regional credit bureau, Creditinfo VoLo, began operations in Burkina Faso, Guinea-Bissau and Togo in early 2017. These economies joined Côte d'Ivoire, Mali, Niger and Senegal, where Creditinfo VoLo was launched in 2016 (figure 3.5).

Elsewhere, economies adopted global good practices in credit reporting. The

credit bureaus in Nigeria, Qatar and the United Arab Emirates began offering credit scores to their data users as a value-added service. Improvements were also made in the distribution of data from sources other than financial institutions. In Bhutan, two utility companies began submitting positive and negative information on consumer accounts to the credit bureau. In Kenya, public utility companies and savings and credit cooperative organizations are now required to share credit information. In the Islamic Republic of Iran, a vehicle dealership began sharing information on credit-based transactions with the credit bureau.

In 2016/17, 18 economies made it easier for businesses to obtain credit by modifying legislation to encourage the use of moveable property as collateral. The most common feature of reform included improvements in the legislative framework for secured transactions encompassing functional equivalents to security interests and creating modern, searchable collateral registries which are accessible on-line for the registration, modification and cancelation of security interests. West Bank and Gaza



**FIGURE 3.5** Timeline of West African Economic and Monetary Union regional credit bureau

Source: Doing Business database.

made the most noteworthy improvement in 2016/17 by adopting a secured transactions law in 2016 that establishes a modern collateral registry and allows a general description of present and future assets used as security interests. The new rules also establish priority for secured creditors outside insolvency and permit out-of-court enforcement.

created Registry Belarus the of Encumbrances on Movable Property in 2016 to record, store and provide information on security interests in movable assets. Mongolia's Law on Movable and Intangible Property Pledges, which entered into force in March 2017, regulates the assignment of receivables, financial leases and retention-of-title sales, requiring their registration with the collateral registry. Similarly, Brunei Darussalam, the Kyrgyz Republic, Mongolia, Malaysia, Nepal, Nigeria, Russia, Samoa, Turkey and Zambia introduced new laws establishing modern collateral registries.

## PROTECTING THE RIGHTS OF MINORITY SHAREHOLDERS

Djibouti made the most noteworthy improvements to minority investor protections in 2016/17. A new law, Law No. 191/AN/17/7, which modified the Code of Commerce, takes significant steps to mitigate the risk of prejudicial conflicts of interest in companies. The law requires directors to inform their board in detail of any conflict of interest they may have on a proposed transaction. If they decide to proceed, they must also include the terms of the transaction and the extent of the conflict of interest in the annual report. Even after these precautions, shareholders can file in court to cancel the transaction and recover any profits made by the interested parties if the transaction was prejudicial to the company. Shareholders can also inspect transaction documents before filing a suit and seek reimbursement of their legal expenses. In addition, the law stipulates that transactions representing 51% of a company's assets must be authorized by its shareholders and that the notice of meeting should be sent 21 days in advance. As a result of these and other amendments, Djibouti improved its score on all six indices of the indicator set, resulting in a 21.67-percentage point increase in its distance to frontier score for minority investor protections (figure 3.6).

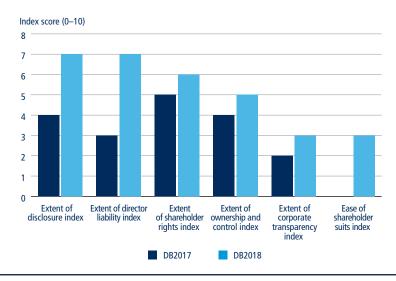
Twenty other economies also strengthened minority shareholder protections in 2016/17.10 Costa Rica enacted Law No. 9392 in October 2016 which provides specific protections for minority investors and strengthens safeguards against conflicts of interest. The board of directors now must vote on transactions with interested parties and board members who have a personal interest must clearly disclose their interest and abstain from voting in this case. Should shareholders choose to file a claim against the transaction, the law also increases their access to evidence both before and during court proceedings. As a result, Costa Rica's score improved significantly on both the extent of disclosure index and the ease of shareholder suits index, resulting in a 10 percentage point increase in its distance to frontier score for minority investor protections.

Thirteen economies—Azerbaijan, Brunei Darussalam, Djibouti, Arab Republic of Egypt, France, Indonesia, Kazakhstan, Lithuania, Malaysia, Nepal, Rwanda, Saudi Arabia and Uzbekistan—passed legislation in 2016/17 that increased corporate transparency requirements. These laws give more agenda-setting power to shareholders and disclose board member activities in other companies, executive compensation and audit reports. As a result, all of these economies improved their scores on the extent of corporate transparency index.

Azerbaijan, Bhutan, Brunei Darussalam, Djibouti, Georgia, Kazakhstan, Rwanda, Saudi Arabia and Thailand took steps to clarify corporate governance, ownership and control structures by, for example, enacting legislation that requires companies to nominate independent board members and set up an audit committee. These changes resulted in improvements in the scores of these nine economies on the extent of ownership and control index.

Finally, 11 economies enacted regulation in 2016/17 enhancing approval and disclosure requirements for related-party transactions. Among them, Luxembourg





Source: Doing Business database.

made it easier for shareholders representing 10% of the share capital of their company to get access to corporate information and to sue directors in cases of prejudicial third-party transactions. These 11 economies—Costa Rica, Djibouti, Georgia, India, Kazakhstan, Luxembourg, Pakistan, Rwanda, Saudi Arabia, Thailand and Ukraine—improved on the extent of approval, extent of director liability and ease of shareholder suits indices.

#### ENHANCING TAX COMPLIANCE SYSTEMS

Properly developed, effective taxation systems are crucial for a well-functioning society. In most economies, taxes are the main source of revenue to fund public spending on education, health care, public transport, infrastructure and social programs, among others. Tax policy is one of the most contentious areas of public policy. A large body of theoretical and empirical work examines the effects of high tax rates and complex fiscal systems. Although determining the optimal tax system can be challenging because context matters when economies want to maximize their welfare, there is less uncertainty-from both theoretical and empirical perspectives-about the distortionary effects of high taxes and cumbersome tax systems. A good tax system should ensure that taxes are proportionate and certain (not arbitrary) and that the method of paying taxes is convenient to taxpayers. Lastly, taxes should be easy to administer and collect

El Salvador made the greatest advances in tax payment systems in 2016/17. Following regulatory changes, all companies are now required to submit their tax returns electronically. Electronic payments are now used by a majority of companies in El Salvador for profit taxes, value added taxes and labor taxes, including mandatory contributions. The tax administration also moved to a different assessment criteria for selecting companies for a tax audit, with its focus now primarily on larger companies. Low-risk companies and small businesses would not be selected for a tax audit in the case of an underpayment or self-reporting an error in the corporate income tax return.

The most common feature of reforms in the area of paying taxes over the past year was the implementation or enhancement of electronic filing and payment systems. Besides El Salvador, 16 other economies—Botswana, Brunei Darussalam, India, Indonesia, Kenya, Lithuania, Maldives, Morocco, New Zealand, the Philippines, Rwanda, Saudi Arabia, Uruguay, Uzbekistan, Vietnam and Zambia-introduced or enhanced systems for filing and paying taxes online. India eased tax compliance on businesses by implementing an online platform for the electronic payment of the Employee Provident Fund and introducing administrative measures to ease corporate income tax compliance (figure 3.7).

The use of electronic tax filing and payment systems has increased substantially since 2006, with the most notable progress in the economies of Europe and Central Asia. Sub-Saharan Africa remains the region with the smallest share of economies using electronic filing or payments. However, in 2016 the use of online systems for filing and payment of taxes resulted in efficiency gains in several economies in the region, including Botswana, Kenya, Rwanda and Zambia. Angola, Mauritania, Senegal and Togo are improving their systems to enable taxpayers to shift from manual to online filing of tax returns in the near future.

Other economies directed efforts at reducing the financial burden of taxes on businesses and keeping tax rates at a reasonable level to encourage private sector development. With the objective of promoting more stable employment conditions, Italy exempted employers from social security contributions for a maximum of 36 months for hires with open-ended contracts from January 1, 2015 to December 31, 2015. Japan reduced the corporate income tax rate at the national level from 25.5% to 23.9% for tax years beginning on or after April 1, 2015. The Bahamas reduced the rate of stamp duty on land sales from 10% in 2015 to 2.5% in 2016.

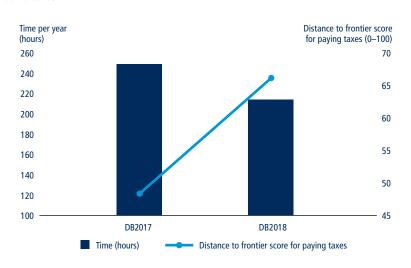


FIGURE 3.7 India made paying taxes faster by requiring the electronic payment of some taxes

Source: Doing Business database.

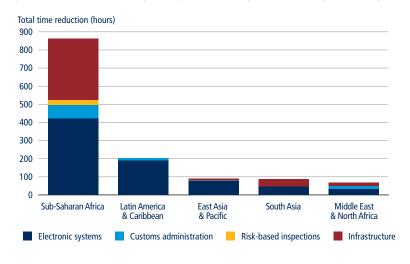
#### FACILITATING INTERNATIONAL TRADE

International trade is a cornerstone of economic development, as access to international markets is strongly correlated with economic growth.<sup>11</sup> Although tariffs on exports and imports have fallen on average in recent decades, non-tariff measures have gained increasing prominence.<sup>12</sup> Optimizing time and costs in the trade sector is strongly associated with trade growth, diversification and economic expansion.<sup>13</sup> Accordingly, global trade policies have shifted their focus from tariffs to trade facilitation, including the elimination of trade-related transactions costs. Doing Business tracks global trade policies and reforms that facilitate trade by implementing cost-effective, time-efficient and transparent regulatory practices (figure 3.8).

Of the 33 economies that undertook reforms making it easier to trade across borders in 2016/17, 22 improved their existing electronic systems for exports or imports, reducing the time

of documentary and border compliance by more than 760 hours overall. More than half of this time savings is associated with the enhancement of existing electronic systems. Zambia reduced the time to complete documentary and border compliance by about 30%, underscoring the impact of roll out of the ASYCUDA World system, an automated customs data management system, to multiple customs offices nationwide. In 2017 Zambia increased the functionality of the platform, enabling the electronic submission of declarations, supporting documents and the online payment of customs fees. Following its upgrade from ASYCUDA to the Sistema Único de Modernización Aduanera (Single Customs Modernization System: SUMA), Bolivia has enabled traders to clear their goods electronically, submitting customs declarations and supporting documents online and eliminating the need for visits to multiple government agencies to obtain clearance. As a result, Bolivia reduced the time required to prepare and submit all required documentation by 72 hours overall.

**FIGURE 3.8** Reforms affecting customs, especially those regarding the implementation of electronic systems, produce the highest time savings across regions



#### Source: Doing Business database.

Note: The time reduction captures reforms that were implemented and had a positive impact on time for the trading across borders indicator set from 2016 to 2017. The reforms recorded during this period are aggregated in four wide-ranging categories: electronic systems, customs administration, risk-based inspections and infrastructure. Regions with no reforms on time are excluded from the figure.

Eleven economies significantly upgraded their trade logistics infrastructure in 2016/17. Inadequate infrastructure is one of the main burdens in international trade.<sup>14</sup> As part of its National Development Plan 2013-2017, Angola has significantly rehabilitated and upgraded the port of Luanda, expanding the terminals, adding new berths and acquiring equipment. This has resulted in improvements in handling processes and reduced border compliance time for both exports and imports.

The regions implementing the most reforms making it easier to trade across borders in 2016/17 were Sub-Saharan Africa (46% of reforms in this area) and East Asia and the Pacific (18%). Together, the economies in these two regions account for nearly 64% of reforms in this area as captured by *Doing Business 2018*. The remainder of reforms were made by economies in Latin America and the Caribbean (15%), the Middle East and North Africa (9%), South Asia (9%) and Europe and Central Asia (3%).

#### ENHANCING JUDICIAL EFFICIENCY

A judicial system that provides effective commercial dispute resolution is crucial to a healthy economy.<sup>15</sup> Case management systems supporting manual case flow through forms and files contribute to the overall timeliness and efficiency of the justice system, especially when combined with increased court automation and information communication technology solutions.<sup>16</sup> The introduction of new case management features, or the expansion of existing case management or court automation systems, was the most common reform feature recorded in 2016/17. Some economies-Guyana and Kazakhstan, for example-focused on strengthening regulatory case management principles by introducing tighter time standards for key court events. Others-such as Switzerland and Taiwan, China-focused on the

implementation of a platform for the electronic submission of the initial complaint. Hungary strengthened its existing electronic-filing system by integrating it with a platform that allows litigants to pay court fees electronically.

Namibia, the economy that improved most notably in the area of enforcing contracts in 2016/17, is witnessing the results of a seven-year reform process in case management and information communication technology systems that began with a peer learning exercise with some of the top-performing economies on the enforcing contracts indicators. The reform process led to the approval of new court rules in 2014 that incorporated many case management principles such as time limits for key court events, early case management through pretrial conferences, earlier intervention by the judge, tools to dispose of cases that have been "abandoned" by the parties and court-connected mediation. The court also upgraded its information communication technology systems and court users are now able to submit their initial complaint online, while judges and lawyers have access to a dedicated

online case management system. Today the Windhoek High Court has a case clearance rate of above 110% (figure 3.9), higher than some of the most sophisticated economies in the world, including Finland and Sweden.<sup>17</sup>

Other economies have strengthened judicial efficiency through the introduction of a specialized commercial court. Bhutan introduced dedicated benches that only hear commercial cases. Guyana, Nicaragua, the Slovak Republic and Vietnam strengthened their regulatory environment by introducing a new Code of Civil Procedure.

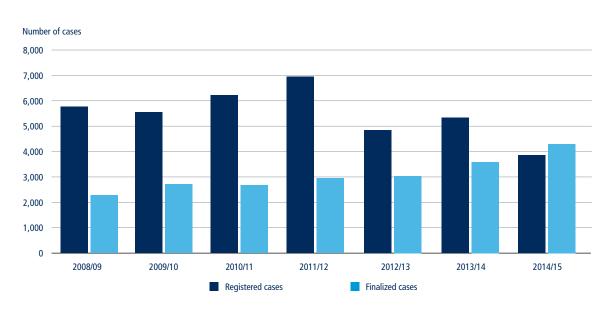
#### PROMOTING EFFICIENT BANKRUPTCY REGIMES

Efficient regulation of corporate insolvency is associated with increased access to credit for firms and on better terms.<sup>18</sup> Creditors are more willing to lend because they are more likely to recover their loans. Additionally, economies that reform their insolvency law to provide a mechanism for business rescue may reduce the failure rate among firms, help maintain a higher overall level of entrepreneurship in the economy and preserve jobs.<sup>19</sup> By facilitating the efficient business exit and liquidation of nonviable companies, an insolvency framework supports the efficient reallocation of resources across the economy.<sup>20</sup>

In 2016/17 *Doing Business* recorded 13 reforms making it easier to resolve insolvency. The most common feature of reform was the introduction of a reorganization procedure as an alternative to liquidation. Cabo Verde, the Dominican Republic, Grenada, India, Kosovo, Liberia, Malawi, Panama, Singapore and the United Arab Emirates adopted legal regulations enabling parties to make use of reorganization procedures for the purpose of saving viable businesses where there is a prospect of financial recovery.

The reform in Kosovo is particularly noteworthy. A comprehensive insolvency law, which was adopted in July 2016, introduced a number of modern features that are aligned with international good practices. In addition to establishing reorganization and liquidation procedures, the law provided the debtor with





Source: Namibia Superior Courts data (http://www.ejustice.moj.na).

the option to submit a pre-packaged rehabilitation plan before the commencement of reorganization proceedings and established expedited insolvency proceedings for small and medium-size enterprises. These new elements not only streamline liquidation and reorganization proceedings in Kosovo in general, but are also likely to shorten the timeframe for resolving insolvency. The law also allows the debtor to obtain new financing after the commencement of insolvency proceedings to facilitate continued operations, regulates the treatment of contracts and establishes a cross-border insolvency regime (table 3.3).

Upper-middle-income and high-income economies mainly focused their efforts on strengthening the rights of creditors in insolvency proceedings in 2016/17. Azerbaijan, the Dominican Republic, Grenada, and Panama made important amendments to their legal frameworks to provide creditors with additional safeguards and enable their participation in important decisions that affect their interests. The Dominican Republic and Grenada granted creditors the right to approve the sale of substantial assets of the debtor. Azerbaijan and Grenada provided creditors with the right to request information on the financial affairs of the debtor at any time. Additionally, Azerbaijan and Georgia granted creditors the right to object to the decision accepting or rejecting creditors' claims.

#### CHANGING LABOR MARKET REGULATION

Regulation of labor markets is essential for the achievement of primary economic goals, such as the efficient allocation of resources-that is, the distribution of resources to their most productive uses.<sup>21</sup> Labor regulation is also indispensable in protecting vulnerable groups from market failures, such as forced labor and discrimination.<sup>22</sup> In addition to these fundamental functions, smart labor regulation can help advance a myriad of economic and social goals, ranging from better responses to economic shocks to the promotion of equal opportunities and social cohesion. The challenge in developing labor policies is to prevent both over- and under-regulation by balancing labor flexibility with worker protection.<sup>23</sup>

In 2016/17, *Doing Business* recorded 17 reforms in the areas covered by the indicators for labor market regulation,

| TABLE 3.3 Kosovo's previous and new insolvency frameworks   |   |  |  |
|---|---|--|--|
| Previous framework  | New framework   |  |  |
| Can a debtor initiate liquidation or reorganization procedures?   |   |  |  |
| No liquidation or reorganization available.   | Yes. Debtors can initiate both procedures.  |  |  |
| Do creditors vote on the reorganization plan?   |   |  |  |
| No reorganization available.  | Yes. Creditors whose rights are affected by the proposed plan vote on it.   |  |  |
| Can a court invalidate preferential and undervalued transactions concluded before insolvency proceedings? |   |  |  |
| No provisions.  | Yes.  |  |  |
| Can a debtor obtain credit after commencement of insolvency proceedings?                                  |   |  |  |
| No provisions.  | Yes. The debtor or the administrator may obtain new financing after<br>the commencement of insolvency proceedings and the priorities of<br>the new financing are clearly established.   |  |  |
| Can creditors participate in important decisions?   |   |  |  |
| No provisions.  | Yes. Every creditor has the right to request information on the debtor's financial situation from the insolvency representative and may object to the decision regarding its own claims as well as claims of other creditors. |  |  |

Source: Doing Business database.

| TABLE 3.4 Puerto Rico (U.S.)'s<br>Transformation and Labor Flexibility<br>Act (TLFA) |                  |  |  |
|--|------------------|--|--|
| Old framework  | Labor reform     |  |  |
| Length of the maximum probationary period for permanent employees                    |                  |  |  |
| 3 months 9 months  |                  |  |  |
| Wage premium for daily overtime work and weekly holiday work                         |                  |  |  |
| 100% premium rate  | 50% premium rate |  |  |
| Mandatory paid annual leave, workers with 1 year tenure                              |                  |  |  |
| 15 days 9 days   |                  |  |  |
| Mandatory paid annual leave, workers with 5-10 years tenure                          |                  |  |  |
| 15 days 12 days  |                  |  |  |

Source: Doing Business database.

including the hiring of workers, working hours, redundancy rules and job quality. Some economies made their labor regulation more rigid while others made it more flexible; in some economies, the changes were in both directions. Puerto Rico (U.S.), for example, undertook a substantial regulatory reform effort by adopting the Transformation and Labor Flexibility Act (TLFA), which introduced comprehensive changes to regulation in all areas measured by the indicator for labor market regulation (table 3.4). The TLFA increased the length of the maximum probationary period for permanent employees, decreased the premium for daily overtime work and the wage premium for weekly holiday, decreased the mandatory paid annual leave and established severance payments for all employees wrongfully made redundant.

Kiribati also implemented significant changes to labor regulation by approving the Employment and Industrial Relation Code (EIRC) which regulates the number of work hours per day, establishes paid annual leave and paid sick-leave and clarifies rules governing redundancies.

Changes to the regulation of working hours was a common feature of reform in 2016/17. Albania reduced the number of work hours to 48 per week. Similarly, the Democratic Republic of Congo established a standard workday of eight hours per day and designated Sunday as a weekly rest day. Taiwan, China, increased the number of weekly rest days from one to two and also extended the length of mandatory paid annual leave. Bosnia and Herzegovina decreased wage premiums for overtime work, night work and weekly holiday work. Tajikistan abolished restrictions on night work by non-pregnant women and non-nursing mothers.

In addition, some economies made changes to legislation regulating redundancy rules and costs. Tajikistan increased the amount of severance pay that an employer must provide when making an employee redundant. The Bahamas amended its legislation to introduce priority rules that apply to reemployment and Singapore adopted legislation requiring employers to notify the Ministry of Manpower when terminating a group of nine redundant workers.

Economies also implemented legislation in the area of job quality in 2016/17. The United States (Los Angeles) established a maximum of six working days of paid sick leave a year. Colombia, the Dominican Republic, India and Paraguay increased the duration of paid maternity leave.

#### NOTES

- 1. Dabla-Norris and others 2013.
- 2. Klapper and Love 2011.
- 3. IMF 2015.
- 4. IMF 2017.
- 5. Freund and Rocha 2011.
- 6. World Economic Forum 2017.
- 7. Enterprise Surveys database (http://www .enterprisesurveys.org/), World Bank.
- 8. Geginat and Ramalho 2015.
- 9. Grimm, Hartwig and Lay 2012.
- The economies that strengthened minority shareholder rights in 2016/17 are Azerbaijan, Bhutan, Brunei Darussalam, Costa Rica, Djibouti, Egypt, France, Georgia, India, Indonesia, Kazakhstan, Lithuania, Luxembourg, Malaysia, Nepal, Pakistan, Rwanda, Saudi Arabia, Thailand, Ukraine and Uzbekistan.
- World Bank Group and WTO 2015.
- 12. Hoekman and Nicita 2011.
- 13. Arvis and others 2016.
- 14. Lanz, Roberts and Taal 2016.
- 15. Ramello and Voigt 2012.
- 16. Gramckow and others 2016.

- 17. CEPEJ 2016.
- 18. Cirmizi, Klapper and Uttamchandani 2010.
- 19. Klapper and Love 2011.
- For more on how insolvency frameworks support the efficient reallocation of resources across the economy, see Djankov 2009, Funchal 2008, Klapper 2011 and Visaria 2009.
   World Bank 2012.
- 22. Agell 1999.
- 23. Kuddo and others 2015.

| TABLE 3A.1 Who reduced  | d regulatory complexity and cost and/or streng   | thened legal institutions in 2016/17—and what did they do?  |  |
|---|--|---|--|
| Feature   | Economies  | Some highlights   |  |
| Making it easier to start a l   | business   |   |  |
| Simplified preregistration<br>and registration formalities<br>(publication, notarization,<br>inspection, and other<br>requirements) | Bhutan; China; Democratic Republic of Congo;<br>Republic of Congo; Czech Republic; Djibouti;<br>Dominican Republic; Equatorial Guinea;<br>Ethiopia; Gabon; Indonesia; Iraq; Jamaica; Kenya;<br>Madagascar; Mauritius; Morocco; Nigeria; Pakistan;<br>Saudi Arabia; Senegal; Serbia; Thailand; Uzbekistan | Djibouti made starting a business more affordable by reducing the fees to register<br>and publish the notice of commencement of activity.   |  |
| Cut or simplified<br>postregistration procedures<br>(tax registration, social security<br>registration, licensing)                  | The Bahamas; Brunei Darussalam; Greece; India;<br>Iraq; Kenya; Kosovo; Madagascar; Malta; Niger;<br>Tajikistan; Thailand; Zimbabwe   | The Bahamas made starting a business easier by merging the process of registering for the business license and value added tax. Greece made starting a business easier by creating a unified social security institution.   |  |
| Introduced or improved online procedures  | India; Kuwait; Saudi Arabia  | Saudi Arabia made starting a business easier through the use of an online system, which merges the name reservation and submission of the articles of association into one procedure. Saudi Arabia also improved the online payment system, removing the need to pay fees in person.  |  |
| Created or improved one-<br>stop shop   | Democratic Republic of Congo; Kuwait;<br>Mauritania; Moldova; Niger; Sierra Leone  | Mauritania made starting a business easier by combining multiple registration procedures.   |  |
| Abolished or reduced minimum capital requirement  | Cameroon; Republic of Congo; Ethiopia; Gabon;<br>Niger   | Cameroon made starting a business easier by reducing the minimum capital requirement. Gabon made starting a business easier by reducing the minimum capital requirement and by making the notarization of incorporation documents optional.   |  |
| Making it easier to deal wi   | th construction permits  |   |  |
| Reduced time for processing permit applications   | Angola; Brunei Darussalam; Côte d'Ivoire;<br>El Salvador; Gabon; India; Kenya; Lithuania;<br>Mauritius; Niger; Nigeria; Tanzania; United Arab<br>Emirates; Uzbekistan  | Lithuania reduced the time it takes to obtain technical conditions and the building permit. Niger introduced new rules to obtain a water connection as well as service delivery objectives, resulting in a reduction in the time to obtain a water connection. The Waste Water Management Authority (WMA) in Mauritius outsourced the design and construction of sewage connection works to five private companies, thereby reducing the time to provide sewage connection. |  |
| Improved transparency   | Benin; Cabo Verde; Gabon; Ghana; Niger; Nigeria;<br>Seychelles   | Gabon improved the transparency of information by publishing legislation related to the construction industry online. Nigeria (Kano and Lagos) increased transparency by publishing all relevant regulations, fee schedules and pre-<br>application requirements online.  |  |
| Streamlined procedures  | Brunei Darussalam; Gabon; Niger; Nigeria;<br>Uzbekistan  | Brunei Darussalam eliminated the requirement to obtain a hoarding permit and to submit both the commencement and completion notice to the one-stop shop. Niger streamlined its internal processes and set up a building permit commission which meets every Thursday to rule on permit applications.  |  |
| Adopted new building regulations  | Djibouti; El Salvador; Niger; Rwanda; United Arab<br>Emirates; Uzbekistan  | Djibouti implemented a decree clearly establishing decennial liability for all professionals<br>engaged in construction projects. Uzbekistan introduced a new system of allocating<br>land through a competitive selection process for land plots of up to a hectare.   |  |
| Reduced fees  | Djibouti; Kenya; Malawi; Niger; Ukraine; United<br>Arab Emirates   | Kenya eliminated fees to obtain clearance from the National Environment<br>Management Authority and the National Construction Authority. Malawi halved the<br>fees to obtain a building permit. The National Laboratory of Djibouti published new<br>official fees for its services, reducing the cost of concrete inspections.   |  |
| Improved or introduced<br>electronic platforms or online<br>services  | Angola; El Salvador; India   | El Salvador introduced a single window system, making preliminary construction fees payable online. The Municipality of Greater Mumbai introduced an online single window system that allows for the submission and approval of building plans prior to requesting the building permit along with various other services.   |  |
| Introduced or improved one-<br>stop shop  | Côte d'Ivoire; Tanzania  | Côte d'Ivoire created a one-stop shop for processing building permits. Tanzania increased the efficiency of its one-stop shop by improving coordination among agencies.   |  |
| Making it easier to get electricity   |  |   |  |
| Facilitated more reliable power<br>supply and transparency of tariff<br>information   | Dominican Republic; El Salvador; Jamaica; Kenya;<br>Mexico; Montenegro; Senegal; Vietnam   | Jamaica improved the reliability of supply in Kingston by investing in the<br>distribution network through several initiatives, including the installation of smart<br>meters and distribution automation switches.   |  |
| Improved process efficiency   | Angola; Armenia; Indonesia; Italy; Niger;<br>Philippines   | Armenia made getting electricity easier by imposing new deadlines for connection procedures and introducing a new geographic information system at the utility.   |  |
| Streamlined approval process  | Indonesia; Lithuania; Mozambique; Thailand;<br>United Arab Emirates; Uzbekistan  | Mozambique reduced the time to get an electricity connection by streamlining<br>procedures through the utility instead of various agencies. Mozambique also<br>reduced costs by eliminating the security deposit for large commercial clients.  |  |
| Improved regulation of<br>connection processes and<br>costs   | Georgia; Indonesia; Mozambique; United Arab<br>Emirates  | Georgia made getting electricity more affordable by reducing connection costs for new customers.  |  |

| Feature  | Economies   | Some highlights   |  |
|--|---|---|--|
| Making it easier to registe  | r property  |   |  |
| Increased transparency of information  | Benin; Brunei Darussalam; Djibouti; Hong Kong<br>SAR, China; Kazakhstan; Kuwait; Mauritania;<br>Mauritius; Nigeria; Pakistan; Seychelles; Suriname      | Mauritania created a new section on the government website containing<br>information on the services provided by the land registry. Kazakhstan made<br>cadastral plans in Almaty available to the public and began publishing statistics or<br>the number of land disputes.   |  |
| Increased administrative<br>efficiency   | Antigua and Barbuda; Costa Rica; Guyana;<br>Kuwait; Nigeria; Russian Federation; Rwanda;<br>Saudi Arabia; Senegal; Tajikistan                           | Saudi Arabia implemented an online system to check for property ownership and<br>encumbrances. Rwanda reduced the time to complete a property transfer from 12 to<br>seven days, by reducing the time needed to conduct a title search and registration.  |  |
| Reduced taxes or fees  | Benin; Croatia; Indonesia; Mauritius; Myanmar;<br>Niger; Senegal; Turkey  | Niger decreased registration fees, effectively lowering the cost to register a property by 15%. Turkey made registering property easier by reducing mortar dues (property transfer registration fees) from 4% to 3%.  |  |
| Increased reliability of<br>infrastructure   | Hong Kong SAR, China; Romania; Serbia;<br>Seychelles; Thailand  | Serbia and Thailand improved the reliability of their land administration systems<br>by implementing a geographic information system. Hong Kong SAR, China, linked<br>information recorded by the Lands Department with that of the Land Registry.<br>Romania digitized its land book system in Bucharest.  |  |
| Improved the accessibility of<br>the land dispute resolution<br>mechanism                      | Armenia; Brunei Darussalam; Kazakhstan; Saudi<br>Arabia   | Armenia, Brunei Darussalam, Kazakhstan and Saudi Arabia made their land disput<br>mechanism more accessible by publishing statistics on land-related cases filed at<br>the court of first instance.   |  |
| Strengthening legal rights   | of borrowers and lenders  | -<br>-  |  |
| Created a unified and/or<br>modern collateral registry for<br>movable property                 | Belarus; Brunei Darussalam; Kyrgyz Republic;<br>Malaysia; Mongolia; Nepal; Nigeria; Russian<br>Federation; Samoa; Turkey; West Bank and Gaza;<br>Zambia | Zambia strengthened access to credit by adopting a new law on secured transactions that establishes a modern and centralized collateral registry.   |  |
| Introduced a functional and secured transactions system  | Brunei Darussalam; Mongolia; Nepal; Nigeria;<br>Samoa; West Bank and Gaza; Zambia   | West Bank and Gaza strengthened access to credit by adopting the Security<br>Interests in Moveable Property Act. The new law on secured transactions<br>implements a functional secured transactions system. The law regulates functiona<br>equivalents to loans secured with movable property, such as financial leases and<br>retention-of-title sales. |  |
| Allowed for general<br>description of assets that can<br>be used as collateral                 | otion of assets that can can be used as collateral.   |   |  |
| Expanded range of movable<br>assets that can be used as<br>collateral                          | Thailand; Vietnam   | Thailand introduced a law that broadens the scope of assets which can be used a collateral to secure a loan.  |  |
| Granted absolute priority to<br>secured creditors or allowed<br>put-of-court enforcement       | Albania; Brunei Darussalam; India; Kosovo;<br>Malawi; Thailand; Turkey; West Bank and Gaza  | Turkey introduced a law that allows out-of-court enforcement.   |  |
| Granted exemptions to<br>secured creditors from<br>automatic stay in insolvency<br>proceedings | India; Kosovo; Thailand   | Kosovo adopted a new bankruptcy law that includes protections for secured creditors during an automatic stay in reorganization proceedings.   |  |
| Improving the sharing of c   | redit information   |   |  |
| Established a new credit<br>bureau or registry   | Burkina Faso; Cameroon; Guinea-Bissau;<br>Indonesia; Iraq; Jordan; Malawi; Slovenia; Togo   | Indonesia improved access to credit information by launching a new credit bureau  |  |
| mproved regulatory<br>framework for credit<br>reporting  | Azerbaijan; Benin; Djibouti; Guinea-Bissau; Kyrgyz<br>Republic; Myanmar; Turkey   | Djibouti improved access to credit information by adopting a law that creates a new credit information system.  |  |
| Expanded scope of<br>information collected and<br>reported by credit bureau or<br>registry     | Bhutan; Islamic Republic of Iran; Kenya;<br>Netherlands   | In Bhutan, two utility companies began submitting positive and negative information on consumer accounts to the credit bureau.  |  |
|  |   |   |  |

| reported by credit bureau or<br>registry                                    |                                      |  |
|---|--------------------------------------|--|
| Introduced bureau or registry<br>credit scores as a value-<br>added service | Nigeria; Qatar; United Arab Emirates | In the United Arab Emirates, the credit bureau began offering consumer credit scores to banks and financial institutions as a value-added service to help them assess the creditworthiness of borrowers.   |
| Guaranteed by law borrowers' right to inspect data                          | Nigeria; Swaziland                   | Swaziland adopted the Consumer Credit Act 2016 guaranteeing borrowers' right to inspect their own data.  |
| Expanded borrower coverage by credit bureau or registry                     | Madagascar                           | In Madagascar, the credit registry for microfinance institutions was consolidated with the registry for banks, expanding the number of borrowers listed in the registry's database with information on their borrowing history from the past five years to more than 5% of the adult population. |

| TABLE 3A.1 Who reduced regulatory complexity and cost and/or strengthened legal institutions in 2016/17—and what did they do? |   |   |  |
|---|---|---|--|
| Feature   | Economies   | Some highlights   |  |
| Strengthening minority investor protections   |   |   |  |
| Expanded shareholders' role<br>in company management  | Azerbaijan; Bhutan; Brunei Darussalam; Djibouti;<br>Arab Republic of Egypt; France; Georgia; Indonesia;<br>Kazakhstan; Lithuania; Malaysia; Nepal; Rwanda;<br>Saudi Arabia; Thailand; Uzbekistan                  | Lithuania enacted a law requiring the disclosure of information about board members' other directorships as well as basic information on their primary employment.  |  |
| Enhanced access to<br>information in shareholder<br>actions   | Costa Rica; Djibouti; Georgia; Kazakhstan;<br>Luxembourg; Rwanda; Thailand  | Luxembourg adopted legislation allowing shareholders that represent at least 10% of the share capital to inspect transactions documents before filing a suit.   |  |
| Increased disclosure<br>requirements for related-party<br>transactions  | Costa Rica; Djibouti; India; Saudi Arabia; Ukraine  | Costa Rica adopted a law requiring board members who have a personal interest<br>in a proposed transaction to clearly disclose it and not participate in the decision.  |  |
| Increased director liability  | Djibouti; India; Luxembourg; Pakistan   | Djibouti adopted a law allowing shareholders to hold interested directors (as well as other board members) liable when a transaction with interested parties is unfair or prejudicial to the company and to have them repay profits made from the transaction upon a successful claim.  |  |
| Making it easier to pay tax   | es  |   |  |
| Introduced or enhanced<br>electronic systems  | Botswana; Brunei Darussalam; El Salvador; India;<br>Indonesia; Kenya; Lithuania; Maldives; Morocco;<br>New Zealand; Philippines; Rwanda; Saudi Arabia;<br>Uruguay; Uzbekistan; Vietnam; Zambia                    | El Salvador mandated all business taxpayers to file their annual income tax<br>return through one of the available electronic methods (DET software or online<br>processing). The general online tax processing and payment system was also<br>consolidated.  |  |
| Reduced profit tax rate   | Japan; Norway   | Japan adopted the 2016 Tax Reform Bill on February 5, 2016, which reduced the corporate income tax rate at the national level from 25.5% to 23.9% for tax years beginning on or after April 1, 2015.  |  |
| Reduced labor taxes and mandatory contributions   | Belgium; France; Italy; Japan; Ukraine  | Ukraine introduced in 2016 a flat rate of 22% for the Unified Social Contribution tax paid by employers, which replaced the previous differentiated rates ranging from 36.76% to 49.7%.   |  |
| Reduce taxes other than profit and labor  | The Bahamas; Indonesia; Thailand; Zambia  | Indonesia reduced the statutory rate for capital gains tax from 5% to 2.5% in 2016.   |  |
| Simplified tax compliance<br>processes or decreased<br>number of tax filings or<br>payments                                   | China; India; Italy; Nigeria; Mauritania; Palau;<br>Ukraine   | India introduced the Income Computation and Disclosure Standards (ICDS) in 20 to standardize the methods of computing taxable income and other tax account standards. Data gathering became more automated in India due to the use of modern enterprise resource planning (ERP) software.   |  |
| Introduced a risk-based tax audit selection system  | El Salvador; Thailand   | Thailand implemented a new automatic risk-based system for selecting companie<br>for a tax audit in 2016. The system does not flag for a tax audit in cases of self-<br>reporting an error or an underpayment of tax liability due.   |  |
| Introduced time limits for<br>processing VAT cash refunds   | Senegal   | Senegal mandated by law that value added tax refunds be paid within 90 days from the moment the tax authority receives the documents from the taxpayer and the request for value added tax credit refund must be taken into account by the administration within 30 days from the time the request has been submitted. These changes were applied in practice.      |  |
| Making it easier to trade a   | cross borders   |   |  |
| Introduced or improved<br>electronic submission and<br>processing of documents for<br>exports                                 | Bolivia; Botswana; Brazil; Brunei Darussalam;<br>Cabo Verde; Comoros; Malawi; Mauritius;<br>Oman; Pakistan; Sierra Leone; Sri Lanka; St. Kitts<br>and Nevis; Swaziland; Taiwan, China; Uganda;<br>Vietnam; Zambia | Bolivia upgraded its automated customs system (SUMA) and reduced documentary compliance time to export. Zambia expanded its customs management system nationwide, allowing electronic payments.   |  |
| Introduced or improved<br>electronic submission and<br>processing of documents for<br>imports                                 | Bolivia; Brazil; Brunei Darussalam; Cabo Verde;<br>Comoros; Indonesia; Jamaica; Kenya; Malawi;<br>Mauritius; Oman; Pakistan; Sri Lanka; Swaziland;<br>Vietnam; Zambia   | Due to improvements made to their respective electronic customs platforms,<br>Cabo Verde and Kenya both reduced import documentary compliance time by<br>24 hours. Brazil made trading across borders faster by enhancing its electronic<br>system—integrating customs, tax and administrative agencies—reducing import<br>documentary compliance time by 72 hours. |  |
| Strengthened transport or port infrastructure for exports   | Angola; India; Malaysia; Mauritania; Mauritius;<br>Mozambique; Pakistan; Qatar; Russian Federation;<br>Singapore; Uganda  | Angola rehabilitated the Port of Luanda, improving handling processes and reducing border compliance time. The Russian Federation opened a deep water port on the coast of the Gulf of Finland, increasing competition and reducing the cost of border compliance at the Port of St. Petersburg.  |  |
| Strengthened transport or port infrastructure for imports   | Angola; India; Malaysia; Mauritania; Mauritius;<br>Pakistan; Qatar; Russian Federation; Singapore   | Qatar made trading across borders easier by inaugurating the Hamad Port. Expansion of existing ports in Singapore and Malaysia improved the terminal handling process.  |  |
| Facilitated customs<br>administration for exports<br>and imports  | Botswana; Brunei Darussalam; El Salvador;<br>Ethiopia; India; Mauritania; Mauritius; São Tomé e<br>Príncipe; Saudi Arabia; Sierra Leone; Vietnam  | El Salvador increased the number of customs officers for clearance and inspections, reducing border compliance time. Mauritius decreased the number of intrusive inspections, which reduced border compliance time for both exports and imports by 10 hours.  |  |

| TABLE 3A.1       Who reduced regulatory complexity and cost and/or strengthened legal institutions in 2016/17—and what did they do? |  |   |  |  |
|---|--|---|--|--|
| Feature   | Economies  | Some highlights   |  |  |
| Making it easier to enforce   | Making it easier to enforce contracts  |   |  |  |
| Introduced significant<br>changes to the applicable civil<br>procedure or enforcement<br>rules                                      | Guyana; Kazakhstan; Nicaragua; Senegal; Serbia;<br>Slovak Republic; Spain; Vietnam   | Nicaragua and the Slovak Republic each introduced a new Code of Civil<br>Procedure. Serbia adopted a new enforcement law that broadens and clarifies the<br>responsibilities of enforcement agents. Spain reduced the fees to file new cases. |  |  |
| Expanded court automation<br>by introducing electronic<br>payment or by publishing<br>judgments                                     | Azerbaijan; Hungary; Mauritania; Rwanda;<br>Thailand   | Azerbaijan, Hungary and Thailand implemented platforms to pay fees electronically.<br>Mauritania and Rwanda made decisions rendered at all levels in commercial cases<br>publicly available.  |  |  |
| Introduced or expanded the electronic case management system  | Brunei Darussalam; India; Namibia; Saudi Arabia  | India introduced the possibility of generating performance measurement reports.<br>Brunei Darussalam, Namibia and Saudi Arabia introduced electronic case<br>management systems.  |  |  |
| Introduced electronic filing  | Namibia; Switzerland; Taiwan, China  | Namibia, Switzerland and Taiwan, China, introduced electronic filing systems for commercial cases, allowing attorneys to submit the initial summons online.   |  |  |
| Introduced or expanded specialized commercial court   | Bhutan   | Bhutan introduced a dedicated bench to resolve commercial disputes.   |  |  |
| Expanded the alternative dispute resolution framework   | Vietnam  | Vietnam introduced a new law regulating voluntary mediation.  |  |  |
| Making it easier to resolve   | insolvency   |   |  |  |
| Improved the likelihood of successful reorganization  | Azerbaijan; Cabo Verde; Dominican Republic;<br>Georgia; Grenada; India; Kosovo; Liberia; Malawi;<br>Panama; Thailand; United Arab Emirates | Cabo Verde established the possibility for the debtor to receive new financing after the commencement of insolvency proceedings and introduced corresponding priority rules.  |  |  |
| Introduced a new<br>restructuring procedure   | Cabo Verde; Dominican Republic; Grenada; India;<br>Kosovo; Liberia; Malawi; Panama; Singapore;<br>United Arab Emirates                     | The United Arab Emirates introduced the option of reorganization for commercial entities as an alternative to liquidation.  |  |  |
| Strengthened creditors' rights  | Azerbaijan; Cabo Verde; Dominican Republic;<br>Georgia; Grenada; Kosovo; Liberia; Panama   | The Dominican Republic granted creditors the right to object to decisions of special importance made by the insolvency representative, such as the sale of substantial assets of the debtor in the course of insolvency proceedings.          |  |  |
| Improved provisions on<br>treatment<br>of contracts during insolvency   | Azerbaijan; Cabo Verde; Dominican Republic;<br>Georgia; Kosovo; Liberia; Malawi; Panama; United<br>Arab Emirates                           | Liberia allowed avoidance of preferential and undervalued transactions concluded prior to commencement of insolvency proceedings.   |  |  |
| Regulated the profession of insolvency administrators   | India; Liberia; Malawi; Panama   | Malawi regulated the profession of insolvency administrator, including its duties, powers and liabilities.  |  |  |
| Changing labor legislation  |  |   |  |  |
| Altered hiring rules and probationary period  | Finland; Mongolia; Puerto Rico (U.S.)  | Puerto Rico (U.S.) increased the length of the maximum probationary period for permanent employees, hired after the effective date of the Transformation and Labor Flexibility Act (TLFA).  |  |  |
| Amended regulation of<br>working hours  | Albania; Bosnia and Herzegovina; Democratic<br>Republic of Congo; Kiribati; Taiwan, China;<br>Tajikistan                                   | Kiribati established rules for the number of work hours per day and the maximum<br>number of working days per week.   |  |  |
| Changed redundancy rules and cost   | The Bahamas; Kiribati; Puerto Rico (U.S.);<br>Singapore; Tajikistan  | Singapore adopted legislation requiring employers to notify the Ministry of Manpower when terminating a group of nine redundant workers.  |  |  |
| Reformed legislation<br>regulating worker protection<br>and social benefits   | Albania; Colombia; Dominican Republic; India;<br>Kiribati; Latvia; Paraguay; Puerto Rico (U.S.);<br>United States                          | The United States (Los Angeles) adopted the Paid Sick Leave Ordinance, allowing<br>for a maximum of six working days of paid sick leave a year upon the oral or<br>written request of an employee.  |  |  |

Source: Doing Business database. Note: Reforms affecting the labor market regulation indicators are included here but do not affect the ranking on the ease of doing business.

### Doing Business 2018

## Starting a Business

### Transparency of information at business registries

Governments and civil society have come together in recent years to increase the transparency of business information. New regulations have been adopted to improve transparency, particularly regarding the dissemination of company data. These changes have been made in the wake of a series of revelations—such as the Panama papers and the Bahamas leaks—that showed the extent to which individuals take advantage of obscure company ownership structures to illicitly move money around the globe. There is now strong momentum behind expanding access to corporate information, including company ownership.

One way to increase transparency in the business environment is to disclose beneficial ownership information publicly—that is, to reveal the identity of individuals who ultimately enjoy the benefits of property rights in equity, even if they are not legal owners. Disclosure of beneficial ownership is useful in identifying suspected money laundering and potential terrorist financing.

To make ownership more transparent, Singapore amended its Companies Act to require locally-incorporated companies and foreign companies registered in Singapore to maintain beneficial ownership information and to make the data public upon request. Ghana amended its Companies Act in 2016 to regulate disclosure of information on beneficial ownership. In May 2017 Germany's parliament passed a law requiring that the owners of all German enterprises (including offshore entities) be identified in an electronic beneficial ownership registry. Access to corporate information is vital for individuals and institutions looking to make sound investment decisions. It is crucial for investors to know who they are doing business with in the global economy.

Providing public access to company information through business registries strengthens confidence in businesses and institutions, but it also helps to manage financial exposure and increase market stability, thereby reducing the risks associated with doing business. Improving transparency necessitates the drafting of laws that expand public access to additional corporate data, such as the identities of the company directors, shareholders and beneficial owners.

This year, Doing Business has collected preliminary data on the information gathered and shared by business registries in 190 economies. Doing Business collects data on the public availability of both detailed corporate information (such as company name, directors, shareholders, beneficial owners and so on) and the information needed to start a business (for example, a documents list, fee schedule, services standards and official statistics on firm creation). Each type of information obtained without the need for any personal interaction is assigned points to reflect greater transparency. The features of transparency of information range from 0 (least transparent) to 18



- Transparent information provided to the public by business registries can reduce transactions costs and facilitate investment decisions.
- The most common types of information shared by business registries include the company's name, its legal address and the names of its directors.
- Information on beneficial ownership, corporate structure and annual financial returns is less commonly collected and made available to the public.
- Technological advances have greatly enhanced access to information.
- There is a strong association between a transparent business registry and higher efficiency, as well as a lower incidence of bribery.

(most transparent). The aim is to capture new and actionable aspects related to the business incorporation framework and to understand how transparency of information in business registration varies across regions and how it is associated with other institutional and economic outcomes.

#### HOW IMPORTANT IS TRANSPARENCY IN BUSINESS REGISTRIES?

As the principal agency responsible for registering firms, business registries allow companies to acquire a legal identity. This legal status enables a firm to enter into contracts with other firms, access formal financial systems and bid on public-sector contracts.<sup>1</sup> Business registries play a vital role by ensuring that the information they collect from these companies is not only captured within their systems but is also available to the public. Sharing information publicly makes it easier to ensure that the information is accurate.

Business registry transparency can increase the accountability of firms and public officials. By improving the

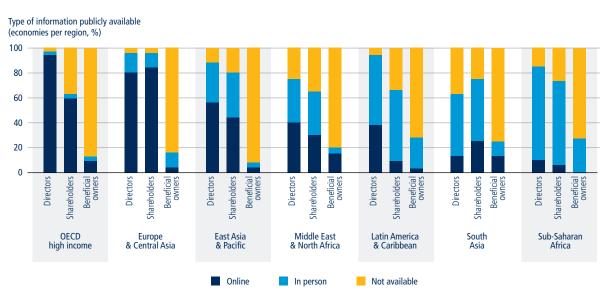
predictability of transactions, transparency can also benefit financial institutions and company services providers as it becomes easier for them to obtain the information they need to comply effectively with due diligence requirements.<sup>2</sup> Registries with clearly-stipulated requirements facilitate the process of registering and verifying information. There tends to be a culture of greater competition and economic growth in economies where it is easier for companies to enter the market.<sup>3</sup>

Transparency of information can broaden the pool of potential investors by reducing the need for personal connections. It can level the playing field for a budding entrepreneur who may lack the necessary connections to formally launch his or her company. By reducing the risk associated with an investment, transparency can help investors determine the viability of a transaction.<sup>4</sup> Revealing public information to curb information asymmetry can also reduce a firm's cost of capital by attracting increased demand from large investors (due to increased liquidity of its securities).5 The financial cost of a lack of data transparency can be significant: in 2011 alone it is estimated that developing economies suffered nearly \$1 trillion in illicit financial outflows.<sup>6</sup> Transparent data on company ownership are vital in combating money laundering, tax evasion, corruption and other illegal activities.

#### WHAT KIND OF BUSINESS INFORMATION IS AVAILABLE TO THE PUBLIC?

Most business registries share some data with the public about the companies registered with them. The types of information that are most commonly made public by the business registry are the company's name, legal address, year of incorporation, type of business activity and the names of its directors.<sup>7</sup>

Information regarding a firm's corporate structure, annual returns and beneficial ownership is less commonly made available to the public. It is possible to access information on a company's corporate structure—that is, whether it has subsidiaries or belongs to a holding company—and its beneficial ownership in only a few economies (figure 4.1).



#### FIGURE 4.1 Data on shareholders and directors are more accessible than data on beneficial owners

Data on a firm's corporate structure, for example, is readily available in less than one-third of economies worldwide. Furthermore, the identity of a company's beneficial owners is made public in fewer than one-quarter of economies globally; only 8% of economies in East Asia and the Pacific and 15% of OECD high-income economies collect data on beneficial ownership and make it publicly available.

In general, the types of business registry information made available to the public vary little across economies. The names of a company's directors, for example, are publicly available in 92% of high-income economies covered by Doing Business; this figure is only slightly lower in low-income economies (84%). For other categories of information, however, public access is not equally provided across economies. In 75% of high-income economies, for example, one can verify the number and type of company shares. This information can be publicly accessed at business registries in fewer than half of low-income economies. Similarly, while businesses' annual accounts are available for public consultation in most high-income economies, these are available in only 10% of low-income economies. Registries in manv developing economies either do not require companies to file annual accounts with the business registry or provide limited access to businesses' annual accounts. As a result, the economy may be negatively impacted as poor quality corporate governance regimes can restrict access to information and reduce investment returns.8

Some kinds of business data are more accessible than others. In general, public access is greater when the information available is considered less sensitive. Basic data such as a company's type of activity or year of incorporation can be found easily in most economies, but for business reasons some companies may prefer not to disclose their annual returns or annual accounts.

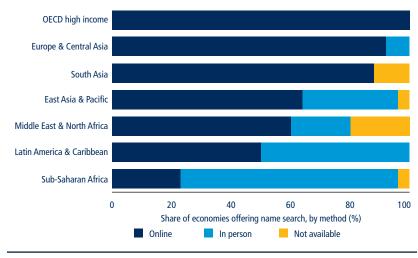
#### HOW IS INFORMATION MADE AVAILABLE TO THE PUBLIC?

During the past decade government agencies around the world have explored ways to increase business registry transparency. The need for access to corporate information in the name of greater transparency pushed many economies to digitize their business registries and publish data online. By allowing aroundthe-clock, online access to registry information, the need for personal visits has been reduced, significantly enhancing the utility of these registries.

Where company details can be searched remotely, information and transaction costs are reduced. Basic information underlying potential trade or business dealings—for example, whether an entity has the legal authority to commit to an export contract or whether a particular company is in good financial standing—can be obtained quickly. The majority of the business registries in the economies covered by *Doing Business* share some company information online. Business registries in OECD high-income economies publish most of the information collected on their websites.

The business registry information most widely available online includes the name of the company, its identification number, its legal address and the year the company was incorporated. The most basic information-the company name-is the information most commonly made available online. The names of existing companies are available online in 62% of economies covered by Doing Business, primarily because a company name must be verified before it can be registered as a new business. The business registries in all OECD high-income economies offer online company name search. In contrast, business registries in fewer than 10 economies in Sub-Saharan Africaincluding Nigeria and Rwanda-offer this service (figure 4.2). More detailed information—such as information on a firm's shareholders, directors or beneficial ownership—is less commonly made available online.

Information on a company's directors, shareholders and beneficial owners is particularly important because it allows both business representatives and private individuals to identify the ownership of companies with which they may choose to do business or invest. In some

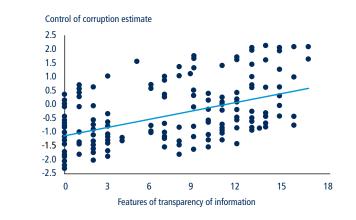


#### FIGURE 4.2 Company name search is mostly done in person in Sub-Saharan Africa

Source: Doing Business database.

regions, however, this information is either not available or can only be obtained in person. In South Asia, for example, business registries in 75% of economies only allow information about shareholders to be made available in person. In contrast, less than 20% of economies in Europe and Central Asia require that those seeking this information appear in person at the business registry; in the vast majority of economies in this region, shareholder information can be obtained online. In Sub-Saharan Africa, business registries in 77% of economies do not make the names of registered companies available online. In East Asia and the Pacific, onethird of economies do not publish the legal address or the names of company directors online. This type of information would allow a company, before doing business with an individual, to verify, for example, whether that person is a legitimate company representative.

Even when business registry information is published online, it is not always provided free of charge or made easily searchable. In many economies, online access to company information is only available after preregistration or the payment of a subscription fee, limiting the information to those people who can pay for it. In contrast, Denmark and the **FIGURE 4.3** Higher levels of transparency at the business registry are associated with higher overall levels of transparency in an economy

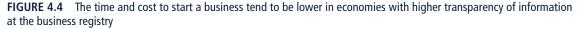


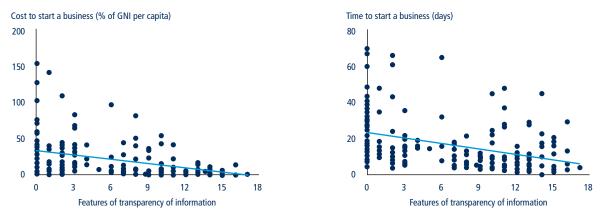
Sources: Doing Business database; Worldwide Governance Indicators (https://www.govindicators.org), World Bank. Note: The Worldwide Governance Indicators control of corruption indicator captures perceptions of the extent to which public power is exercised for private gain, including both petty and grand forms of corruption, as well as "capture" of the state by elites and private interests. Estimate gives the economy's score on the aggregate indicator in units of a standard normal distribution, ranging from approximately -2.5 to 2.5, with higher values representing lower corruption perceptions. The features of transparency of information range from 0 (not transparent) to 18 (transparent). The sample includes 189 economies covered by both *Doing Business* and the control of corruption estimate (data on control of corruption estimate not available for San Marino). The relationship is significant at the 1% level after controlling for income per capita.

United Kingdom publish their entire business registry database free of charge.<sup>9</sup> The presentation of the information can also be a barrier. If data are available only through record-by-record searches, for example, a person must begin their search with the company name or identification number to access information about it.

#### HOW IS TRANSPARENCY OF INFORMATION ASSOCIATED WITH EFFICIENCY AND CORRUPTION?

Business registries facilitate the operation of firms in the formal economy and they are often the first public institution





Source: Doing Business database.

Note: The cost of starting a business is recorded as percentage of GNI per capita. The time required to start a business is recorded in calendar days. The features of transparency of information range from 0 (not transparent) to 18 (transparent). Samples include 185 and 184 economies after the five highest cost estimates and the six highest time estimates are removed as outliers, respectively. The relationship between the cost of starting a business and the features of transparency of information is significant at the 1% level after controlling for income per capita. The same applies when the analysis is done using the time to start a business.

with which entrepreneurs interact. This first interaction can have a formative impact on the entrepreneur's perception of the efficacy of the public administration. Indeed, the level of transparency and trust in an economy has been shown to be highly correlated with the level of transparency of information at the business registry (figure 4.3). When business registry information is easily accessible and can be searched remotely, it can facilitate business transactions by removing unnecessary steps and reducing transactions costs.

The level of transparency of information at business registries is also associated with the time and cost to start a business. Data show that, on average, economies with greater transparency of information tend to have faster and less costly processes for starting a business (figure 4.4). In economies where official information on how to incorporate a business is not made readily available, entrepreneurs may have to seek legal advice from third parties or visit various government offices to find reliable information. In contrast, when the information is consolidated and easily obtained, entrepreneurs can spend less time and money finding it; they can dedicate more time to running their business.

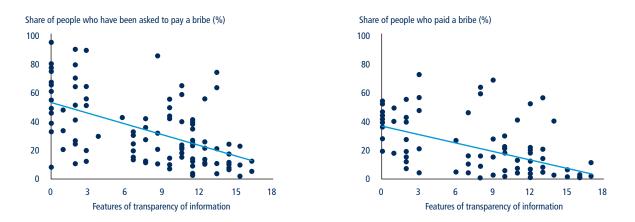
Transparency can be approached from multiple aspects. Beyond providing readily available and reliable information about existing companies, it is important that entrepreneurs can openly access information about the requirements to establish a business (such as a list of required documents, fee schedules and services standards). When public access to information on company incorporation requirements is limited, it can represent a substantial obstacle to entrepreneurs who want to start a business. However, when transparency is a priority for business registries and all requirements are made public, more firms are able to enter the formal sector. If anyone can easily obtain transparent information before a business transaction, it can increase the ability of companies to conduct proper Know-Your-Client procedures, raising the level of trust in transactions and counterparts. Easy access to relevant information is also correlated with increased transparency of interactions with public officials. Doing Business data show that economies with transparent business registries tend to have lower incidences of bribery, both asked and given (figure 4.5). Transparent information provides citizens with the data they need to hold their counterparts accountable and improves trust in public agencies (including business

registries), particularly when transparency is conveyed on multiple levels (such as clearly stating business registration fees and the expected time to receive incorporation documents).

#### CONCLUSION

The transparency of the information provided by the business registry plays a vital role in an economy. Transparent business registries reduce information asymmetry among entrepreneurs and broaden the pool of potential investors by reducing the need for personal connections. Transparency can also raise the accountability of public officials and strengthen trust in public agencies. In the past decade, government agencies around the world have used technology to increase the transparency of public services. Technology can be utilized by governments to improve transparency of company ownership and the procedures to start a business. This case study has shown that the public availability of information on company ownership and starting a business is associated with an increase in an economy's overall level of transparency, an increase in the efficiency of business registration and a decrease in bribery.

#### FIGURE 4.5 Levels of bribery tend to be lower in economies with higher transparency of information at the business registry



Sources: Doing Business database; Transparency International database (https://www.transparency.org).

Note: The features of the transparency of information range from 0 (not transparent) to 18 (transparent). The samples include 100 and 89 economies covered by both the Doing Business database and the Transparency International database. The relationships are significant at the 1% level after controlling for income per capita.

#### NOTES

This case study was written by Cyriane Coste, Frederic Meunier, Nadia Novik, Morgann Reeves and Erick Tjong.

- 1. ASORLAC, CRF, ECRF and IACA 2016.
- 2. De Simone and Fagan 2014.
- 3. Klapper, Laeven and Rajan 2006.
- 4. Malesky, McCulloch and Duc Nhat 2015.
- 5. Diamond and Verrecchia 1991.
- 6. Palstra 2014.
- 7. Accessibility to 14 types of business information is included in this case study. These are the following: name of company, name of directors, name of shareholders, name of beneficial owners, articles of association, year of incorporation, company identification number, legal address, physical address, type of activity, annual accounts, annual returns, capital structure and corporate structure. In addition, the documents to start a business, fees, service standards and statistics are also included.
- 8. Bradley 2003.
- 9. Quintanilla and Darbishire 2016.

### Doing Business 2018

## Dealing with Construction Permits

## Private sector participation in construction regulation

The world has witnessed an unparalleled expansion of cities in recent decades. The urban population of developing economies is projected to double by 2030, while the area covered by cities could triple.<sup>1</sup> In tandem with this trend, the construction industry is forecast to grow by more than 70%,<sup>2</sup> reaching \$15 trillion by 2025.<sup>3</sup> With the population of cities rising around the world, municipal authorities are struggling to keep up with increased demand for their services. In developing economies, in particular, building departments operating under tight budgets and resource constraints are finding it increasingly difficult to enforce building codes, ensure that quality standards are met and adhere to efficient service delivery processing times.

In some economies, local municipalities have partnered with the private sector to supplement their strained capacity to oversee construction. However, faster and more efficient services provided by third-party inspectors inevitably cost more. Doing Business data show that the need to hire qualified third-party professionals on construction projects raises the cost of regulatory compliance by 1% on average in lower-middle-income economies and by 1.3% on average in upper-middle-income economies. The average cost of regulatory compliance in low-income economies without thirdparty involvement is 7.8% lower: the tradeoff is that it takes longer than in those with third-party involvement.

The use of independent, private-sector entities in construction regulation has provided a conduit for the increased participation of the private sector in the regulatory process and—when appropriate safeguards are in place—has offered an innovative way of addressing regulatory gaps. Low compensation for public sector regulators has resulted in a scarcity of qualified building professionals in local governments. Hiring private sector experts has addressed this critical gap while improving the efficiency of the regulatory process. When it solicits the experts of private third-party engineering and architectural firms, the public sector taps into specialized skills that enable more robust compliance checks. These firms play a key role in monitoring the enforcement of building regulations and ensuring adherence to adequate standards of quality control at various stages of construction.

Initially pioneered in high-income economies—such as Australia, Japan and the United Kingdom—the trend toward involving private third-party engineers or specialized construction firms in public service delivery has been gradually gaining traction in lower-middle-income and upper-middle-income economies. Modern construction systems increasingly involve licensed or approved private engineers or firms, often enabled by the municipality and local enforcement agencies, to fulfill a building control function. Indeed, data show that 93 out of the 190 economies covered by *Doing Business* use



- Involving private sector engineers or firms in construction regulation is a trend that has been gaining traction in economies around the world.
- Some form of private sector participation in construction regulation is employed in 93 of the 190 economies covered by *Doing Business*.
- Private sector participation in building regulatory processes has shown positive results in achieving regulatory goals.
   However, the delegation of authority from the public to the private sector has generated significant challenges.
- Economies that employ some form of private sector involvement in construction regulation tend to have more efficient processes and better quality controls. Yet, they also exhibit higher costs and a propensity for conflicts of interest.
- The policy choice to integrate private sector entities in construction regulation should be accompanied by appropriate safeguards that favor the public interest over private profits.

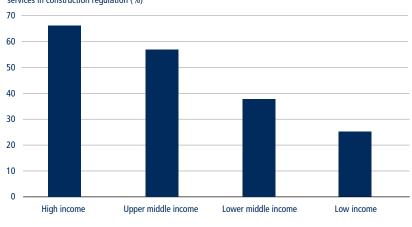
some form of private third-party service in construction regulation. Of high-income and upper-middle-income economies, 66.1% and 56.9%, respectively, use thirdparty services in construction regulation, while 37.7% of lower-middle-income economies use third-party services. In contrast, only 25% of low-income economies make use of private thirdparty services in construction regulation (figure 5.1).

#### THE PRIVATE SECTOR'S ROLE IN CONSTRUCTION REGULATION

Over the past two decades, several models of private sector participation in building regulatory processes have emerged in economies around the world. Private participation in construction regimes can range from a very limited role for the private sector-such as in the Arab Republic of Egypt, where the Syndicate of Licensed Engineers merely certifies the qualifications of the supervising engineer-to a more comprehensive role where a private firm has complete authority over the entire process—such as in Australia, where private building surveyors directly oversee building design, control and inspection. In the United Kingdom, builders are given the option of either working with an approved private inspector or completing the required procedures with the public authorities. In other economies, such as France and the Republic of Congo, building controls are associated with an insurance-driven regulatory regime in which insurance and warranty firms engage private inspection firms in third-party reviews. While these two economies share the same insurance regime, there is a large disparity in terms of their performance on the quality control index, where France scores significantly higher than the Republic of Congo. At least two parties are held liable for any construction failure for a period of 10 years in 32% of high-income economies allowing third-party involvement, but this figure falls to just 9% for

## **FIGURE 5.1** Private third-party services are more commonly used in construction regulation in high-income and upper-middle-income economies

Share of economies using private third-party services in construction regulation (%)

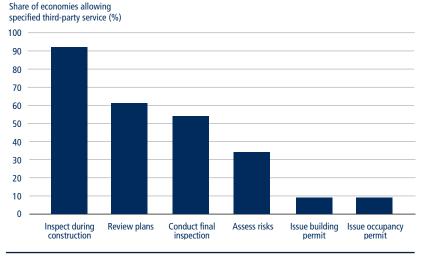


Source: Doing Business database.

low-income economies. Under this legal framework, only buildings deemed safe by independent third-party entities can be insured by an insurance company.

The degree to which the private sector is engaged in regulatory activities varies significantly across economies (figure 5.2). However, the primary function of private third-party entities involved in construction regulation tends to focus on building inspections during project execution, as is the case in 92% of economies with private participation mechanisms. Of these economies, 61% engage private entities in reviewing building plans, 54% in conducting final inspections upon the completion of construction and 33% in conducting risk assessments of projects. Nonetheless, the issuance of building and occupancy permits remains largely under the purview of local authorities with only

## **FIGURE 5.2** Almost all economies employing private-sector regulatory support allow third-party inspections during construction



Source: Doing Business database.

9% of economies delegating these regulatory roles to the private sector.

#### BENEFITS OF THIRD-PARTY INVOLVEMENT IN CONSTRUCTION REGULATION

Economies can reap numerous benefits when private sector involvement is carefully implemented within a coherent regulatory framework. In most EU economies, there has been a complete shift from public to private governance mechanisms in building regulation, reflecting a desire to improve the quality of regulation, reduce the administrative burden for applicants and support a greater focus on risk mitigation.<sup>4</sup>

Public-private collaboration on construction regulation has shown positive results including improved compliance with building regulations, more rigorous quality control throughout the project lifecycle and better processing efficiency. Doing Business data show that private third-party involvement is associated with better building quality in construction as measured by the building quality control index.<sup>5</sup> Private sector involvement in construction regulation can support the enforcement of building codes and other applicable regulations. It effectively promotes compliance with the existing legal framework, particularly in economies where clear, transparent rules and specific technical instructions are prescribed.

Economies that integrated the private sector into regulatory functions decades ago have seen notable improvements in building quality control. Japan, for example, suffers from an extremely high exposure to natural hazards such as typhoons and earthquakes. The authorities reformed building regulations in 1998 by introducing private third-party services to significantly expand its capacity to carry out building inspections. By doing so, it managed to increase the rate of final inspections to more than 90% in 2016 compared with just 40% before June 2000. By establishing a successful regulatory system that relies on third-party checks, Japan increased its capacity to detect deficiencies in building design and construction, offering timely and appropriate remedies. Private third-party firms now play an instrumental and dominant role in inspection works (figure 5.3).

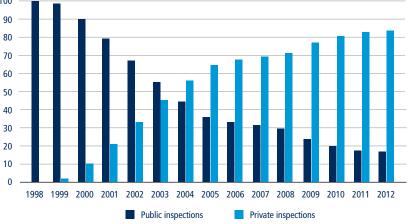
Similarly, to improve the energy efficiency of its large stock of new buildings, in 2005 the Chinese government introduced an innovative private third-party mechanism to carry out compliance checks of green building code provisions, effectively tapping a vast and readily-available pool of private sector expertise. Five years after the reform, compliance rates with regulatory requirements had effectively doubled.<sup>6</sup>

The former Yugoslav Republic of Macedonia initiated sweeping construction reforms in 2007/08 mandating the use of private engineers licensed by the Chamber of Engineers to undertake independent building plan reviews. Since then, FYR Macedonia has seen significant improvements in the efficiency of construction regulation as measured by *Doing Business*. The tradeoff has been an increase in regulatory cost (figure 5.4). Even the Netherlands—one of the few EU economies that has maintained exclusive public enforcement of building regulation is now preparing to shift toward a more hybrid system of enforcement involving private third-party mechanisms.

Introducing private third-party involvement in construction regimes can also expand regulatory capacity through efficiency gains. The use of private sector third-party services allows for the flexibility to hire specialized expertise that is usually scarce in local municipal governments, particularly in low- and middle-income economies. Local governments are often subject to hiring restrictions and operate with less competitive pay scales that limit their capacity to hire well-qualified staff or contain the high level of staff turnover. These limitations are usually compounded by a wide range of factors, including inadequate local tax bases to fund service delivery, limited transfers from national governments and institutional capacity constraints.

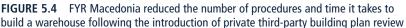
Doing Business data show that the process of dealing with construction permits tends to be faster in economies with private participation in construction





Source: Japan, Ministry of Land, Infrastructure, Transport and Tourism database (http://www.mlit.go.jp).





Source: Doing Business database.

regulation. High-income economies employing private sector regulatory support experience time savings of up to 60 days on average compared to economies that do not rely on third-party participation. Private sector involvement in building control activities has the potential to promote administrative efficiency, which in turn results in favorable economic outcomes. A study of the economic impact of expediting permit processing reveals that improving administrative efficiency results in a 16.5% increase in property tax collection, a 5.7% increase in construction spending and a 0.6% increase in the rate of financial return for the investor.7 In contrast, regulatory delays could undermine the profitability of building projects,<sup>8</sup> adding a financial burden that amounts to 5% of total construction costs incurred by developers9 and reducing the likelihood of further investment.

Economies with the least efficient construction permitting procedures have enforcement systems that rely exclusively on public authorities. Conversely, some economies that have transitioned from a public approach to a more open system involving partnerships with the private sector have experienced significant gains in efficiency. The planning office in Bogotá, Colombia, for example, reduced the average time needed to process a construction permit from three years in 1995 to 73 days in 2012 after it began using private professionals to carry out plan reviews and issue building permits. Given the successful integration of thirdparty professionals in building control activities, the authorities are now considering extending the use of specialized engineers to building inspections, which remain under the jurisdiction of local public officials.

#### CHALLENGES OF THIRD-PARTY INVOLVEMENT IN CONSTRUCTION REGULATION

Models of private sector participation in construction regimes vary. While third-party involvement in construction regulation can facilitate doing business in the construction industry by reducing the burden on local authorities, it comes with tradeoffs—including higher construction costs. Privatization of public services should be implemented carefully, with due regard to standards of transparency and accountability. The delegation of such a key regulatory mandate to the private sector should always be coupled with strict oversight safeguards designed to hold public interest above private profits.

For the private sector to successfully assume such an important regulatory role, a robust vetting system should be in place. Private third-party entities carrying out controls on construction are entrusted to promote compliance with building codes and regulations and enforce rigorous safeguards in favor of the public interest. For such an arrangement to work as intended, the public sector should regulate private third-party professionals and firms. Public sector agencies do so by enforcing professional certification criteria that render individuals and firms eligible to take on a regulatory mandate. Insufficient qualifications of private individuals or firms would undermine the objective of such a regulatory mechanism as the quality of service provided by these professionals would fail to meet the required standards of safety.

Economies with third-party involvement in regulatory functions often adopt specific standards of eligibility for private sector entities to be able to fulfill such a critical regulatory role. These standards typically include a minimum number of years of professional experience, certification by a recognized professional body and proof of performance on previous contracts. When private certification requirements were not properly implemented in New Zealand in the 1990s, the authorities quickly abandoned the shift to private sector building controls and reverted to the traditional public sector regulatory role. New Zealand's attempt to adopt third-party inspections failed due to the lack of strong regulatory safeguards. This resulted in the "leaky building syndrome." In 2008, the cost to repair 42,000 leaky buildings was estimated around 11.3 billion New Zealand dollars (approximately \$8.3 billion).<sup>10</sup> Third-party involvement in construction regulation holds the

promise of improving the regulatory framework, but it could also result in unintended adverse consequences if inadequately implemented. Although 22.2% of high-income economies with third-party involvement covered by *Doing Business* have standard eligibility requirements—including number of years of experience, a university degree and proof of performance on similar projects—only 3.3% of low-income economies require these standard qualifications.

Certifying agencies are mandated with monitoring the enforcement of professional standards. Government agencies represent the largest share of certifying bodies (68.5%) in those economies covered by Doing Business, followed by the national order of engineers (19.6%) and other independent bodies (13%) (table 5.1). In the United States, professional certification for third-party services is provided by the International Code Council (ICC), a non-governmental organization. Japan and China, by contrast, host this important function under central ministerial authorities.11 The United Kingdom has mandated an independent organization-the Construction Industry Council-to administer the registration system for Approved Inspectors (Als).

Having strict qualification standards in place is an essential and necessary element of a third-party regulatory regime, but this alone is insufficient to ensure that qualified professionals are delivering a satisfactory service. Special attention should be given to the effective enforcement of these professional certification

## TABLE 5.1Distribution of certifyingbodies for third-party entities involvedin construction regulation

| Certification agency for third-<br>party entities in construction | Number of economies |
|---|---------------------|
| Government  | 63                  |
| Order of architects or engineers                                  | 18                  |
| Other independent body  | 12                  |
|   |                     |

Source: Doing Business database.

requirements. This may entail the introduction of oversight mechanisms, a liability and insurance regime and a disciplinary framework that accompanies the transfer of regulatory authority from public officials to third-party entities as part of an essential quality assurance mechanism of third-party providers. China, for example, directed the Ministry of Housing and Urban-Rural Development to certify private third-party companies to carry out compliance checks of green building code provisions. The ministry maintains a comprehensive online public database that contains information on certified third-party firms. It requires the management of construction inspection companies to maintain accountability and quality of service, enforcing penalties when violations are discovered by regular inspections of third-party firms.

When the regulatory framework clearly defines the roles and responsibilities of private service providers, third-party entities are aware of their rights and obligations under the law and can exercise their authority within a legally transparent environment. Furthermore, accountability provisions governing conflicts of interest should be put in place to minimize their incidence and promote unbiased and independent regulatory control. Regulations in 76% of economies that make use of thirdparty inspectors explicitly require the independence of third-party inspectors; they should have no financial interests in the project and should not be related to the investor or builder.

Without strong liability and insurance regimes and rigorous professional certification mechanisms, third-party involvement in construction regulation can become inefficient or fail to ensure high quality building standards. Moreover, builders could incur the high costs that often accompany private-sector regulatory control without fully benefiting from the advantages that this control is intended to offer. Some economies regulate the cost of such services to acceptable levels by enforcing fee schedules (within suggested industry guidelines) or by requiring fewer external professionals to be engaged by investors or local construction companies. In the Republic of Korea, for example, an independent third-party may not charge more than 1.29% of the estimated construction cost, in accordance with the Regulation for Scope of Architect Services and Fee Standard. In other economies, the local building authority either conducts all construction oversight or absorbs the cost of engaging external third-party professionals in the process through outsourcing. In South Africa, local authorities can temporarily appoint external building inspectors to conduct inspections on behalf of the local authority.

#### CONCLUSION

Sound construction regulation can save human lives, improve health and safety and support a prosperous and sustainable building sector and economy.<sup>12</sup> It can help facilitate doing business by safeguarding lucrative investments, strengthening property rights and protecting the public from faulty building practices. Private sector involvement in the enforcement of building regulations has shown positive results in achieving regulatory goals.<sup>13</sup> However, several challenges should be addressed before a policy of private sector involvement in construction regulation is pursued. The transfer of authority from the public to the private sphere could undermine the public interest. Public-private collaboration in building regulation has delivered successful results when authorities have enforced strict qualification requirements, effective oversight mechanisms and provisions on conflicts of interest, among other fundamental safeguards. A wealth of peer experience accumulated over the past 20 years is now available to economies considering integrating third-party entities in construction regulation.

#### NOTES

This case study was written by Baria Nabil Daye, Marie Lily Delion, Imane Fahli, Thomas Moullier, Keiko Sakoda, Jayashree Srinivasan and Yelizaveta Yanovich.

- 1. UN-Habitat 2016.
- 2. Moullier 2013.
- 3. Global Construction Perspectives and Oxford Economics 2013.
- 4. Meijer and Visscher 2005.
- 5. For more on the building quality control index, see the data notes.
- As reported by the American Council for an Energy-Efficient Economy. http://aceee.org /research-report/i121.
- 7. PricewaterhouseCoopers 2005.
- 8. Wrenn and Irwin 2015.
- 9. Hsueh 2010.
- 10. Lovegrove 2016.
- The Ministry of Land, Infrastructure, Transport and Tourism (MLIT) in Japan and the Ministry of Housing and Urban-Rural Development (MoHURD) in China.
- 12. Van der Heijden 2009.
- 13. Moullier 2017.

### Doing Business 2018

## Registering Property

Using information to curb corruption

Transparency is a key element of the quality of land administration systems. Transparency eliminates asymmetrical information between users and officials with respect to services provided by the land administration, thereby increasing the efficiency of the real estate market. Transparent systems also strengthen public confidence in governments and facilitate substantial reductions in the cost of doing business.

In 2013 Transparency International reported that one in five users of land services globally claimed to have paid a bribe for services such as registering a land title or obtaining updated property ownership information. The prevalence of bribery in the land sector creates a substantial informal cost for those trying to register or transfer land. For those unable to afford illegal payments, it can also reduce access to land administration services, hindering property registration and increasing land tenure informality. In addition to bribes, corruption can take the form of land record fraud or alteration, land document forgery and multiple allocations of the same plot of land. Officials may also leverage their position to benefit from parties with an interest in acquiring, disposing of and developing land.1

Integral components of a transparent and efficient land administration system include easy access to clear and credible information on property ownership, open public access to information on procedures and fees for public services as well as active public dissemination of regulations affecting land rights. These measures can reduce corruption and increase accountability of land administration authorities.<sup>2</sup> As a component of its registering property indicator set, *Doing Business* has measured the transparency of land administration systems for the past four years.<sup>3</sup> This research has focused on whether information concerning the ownership and physical location of a property is public, whether essential information on the property transfer process is made accessible, if there is an independent and specific complaint mechanism to respond to issues raised by land registry users and whether statistics on property transfers in the largest business city of an economy are published.<sup>4</sup>

Since 2013, 25 economies have improved transparency by launching websites, publishing fee schedules, setting time limits and implementing specific complaint mechanisms. Senegal introduced a comprehensive website for its land administration system, which includes a list of procedures, required documents, service standards and official fees to complete any property transaction.5 Similarly, Qatar and Guyana have increased transparency in their land administration systems by expanding web-based land administration portals to include dedicated and comprehensive sections on the services provided.6,7



- Transparency of information provided by land administration systems can reduce transaction costs and facilitate investment in immovable property.
- In economies where information on fee schedules and documentary requirements is easily available, the process of completing property transfers tends to be more efficient.
- Since 2013, 25 economies have become more transparent by launching websites, publishing fee schedules, setting time limits and implementing specific complaint mechanisms.
- In 51 economies, the only way to obtain information about documentary requirements for property registration is by having an in-person interaction with a public official.
- Property-specific and independent complaint mechanisms are not common around the globe, indicating an area for improvement to increase transparency.
- A transparent land administration system reduces opportunities for corruption.

#### ACCESS TO INFORMATION DURING DUE DILIGENCE

Information on the property, the parties and the transfer process is fundamental for a property transaction to occur. Buyers and sellers will only be able to make informed decisions when this information is widely available, either at a low cost or free of charge. The parties should know the costs, required documents and the expected duration of the transfer process before the transaction takes place. Although these conditions are necessary for a sound land administration, whether an agency can deliver its services with efficiency and accountability depends on other variables such as the capacity and reliability of its infrastructure.

Around the world, 158 economies publish fee schedules for services offered at the land registry. If a fee schedule is public, it is also likely to be available online. In 131 economies, this information can be accessed through a dedicated website. Although the use of online platforms is common in high-income economieswhere 80% publish fees on websitesonly a third of low-income economies have such portals. One example is Zimbabwe. In 2016, the economy launched an official website that includes a list of documents and fees required to complete a land transaction, as well as a specific time frame for delivering legally-binding documents proving property ownership.

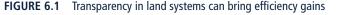
The documentary requirements for land registration should also be made available to the public. Parties involved in a property transaction can streamline their interactions with the agency in charge of property registration if they know beforehand what documents they will be required to submit. This greatly reduces the risk of unforeseen delays or obstacles to submitting a property transfer—including the incidence of informal payments. When the list of required documents is public and complete, for example, the likelihood that the parties would be requested to come back with additional documents is reduced, expediting the registration process.

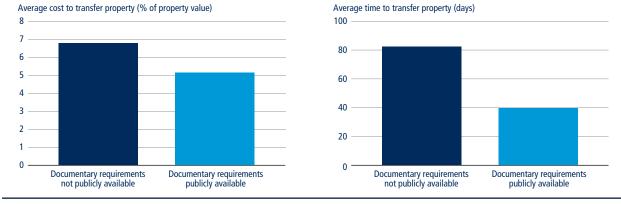
Transparency of documentary requirements may also simplify a transaction by potentially reducing the need to resort to third-party professionals to prepare a property transfer application (figure 6.1). In 51 economies, the only way to obtain information about documentary requirements for property registration is by having an in-person interaction with a public official. In Zambia, for example, where the list of required documents is not publicly available, a lawyer is hired to complete most of the property transfer steps for a commercial warehouse, costing an entrepreneur an additional 2.5% of the property value.

To promote full transparency, in addition to document and fee schedules, all services provided by land registries—such as title search, ownership certificate or transfer of ownership—should be clearly specified, including the timeframes for their completion. This allows the public to know beforehand what level of service they can expect to receive, how much it will cost and how long it will take. Moreover, by providing clear public guidelines, governments set the standard for accountability of services offered by their land administration systems. Land registry services that lack established timeframes for completion can foster corruption in the form of bribes. An official might purposely delay registration, for example, to encourage clients to make facilitation payments to accelerate the process. Furthermore, in the absence of enforced time limits, land registry users are unable to monitor the status of their transactions.

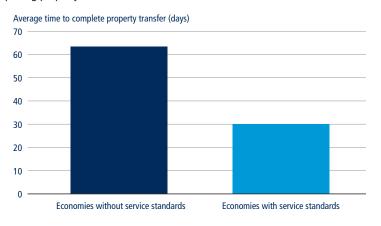
Service standards at land registries are rare. Land registry users are not aware of any specific time limits promulgated by law in 122 economies covered by *Doing Business*. In addition, economies that do not establish service standards, such as specific time limits, tend to complete property transfers less efficiently (figure 6.2).

The Land Revenues Office charter, published in June 2013 by Nepal's Department of Land Reform and Management, provides a good example of how to set effective time limits. The charter contains a comprehensive list of services provided by the Land Revenue Office, the list of documents needed to





Source: Doing Business database.



**FIGURE 6.2** Economies that publish effective time limits tend to be more efficient in completing property transfers

Source: Doing Business database.

complete each service, the applicable fees and the effective deadline within which the agency commits to deliver specific services. Similarly, the government of Thailand established a one-day service standard to register property transactions. To comply with this commitment, the number of staff is determined based on the average number of transactions, preventing delays.<sup>8</sup>

#### ACCESS TO INFORMATION DURING A PROPERTY TRANSACTION

Land administration is defined by the United Nations Economic Commission for Europe (UNECE) as "the processes of determining, recording and disseminating information about the ownership, value and use of land when implementing land management policies."<sup>9</sup> One of the major roles of a land registry is to make land transactions public. By doing so, it safeguards the interests of all parties involved in sales or leases.

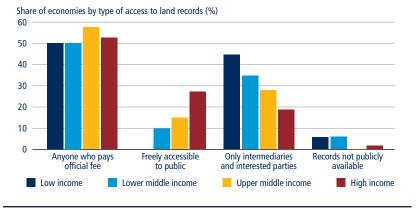
When parties engage in a property transaction, it is essential that they obtain legally reliable information regarding the actual property involved in the transaction. The availability of information on the property—as well as its owners or creditors—helps to eliminate uncertainty over property rights or obligations that may encumber the property. In the absence of any public records or any related rights to a property, the transaction costs can become overwhelming, risking that ownership becomes untraceable.

In 127 of the 190 economies covered by *Doing Business*, the information recorded by the land registry is openly available to the public. In the remaining economies, mainly because of privacy concerns, only owners or third parties who prove legitimate interest can access the information kept in the land registry. In those economies, parties must hire an authorized professional to obtain ownership information, making the process more burdensome. In both cases, the agency in charge of registering immovable property can reject applications to access and retrieve ownership information on a discretionary basis. Public access should be embedded in land administration systems.

Among the economies covered by *Doing Business*, more than 70% of upper-middle -income and high-income economies make information on property ownership available to the public, whether for a nominal fee or free of charge. By contrast, only 50% of low-income economies open their records on land ownership to the public. Globally, information about land ownership is restricted to intermediaries and interested parties in 31% of economies. In 27 out of 190 economies—including Chile, Poland and the United States—this information is freely available (figure 6.3).

Because cadastral maps do not usually contain any personal information about the property owner, privacy concerns do not typically impact mapping agencies. However, the number of economies offering open access to maps is similar to the ones with open ownership information.<sup>10</sup> Overall, among the economies covered by *Doing Business*, 33% do not





Source: Doing Business database.

make information on land boundaries publicly available. Sweden, on the other hand, has an online system allowing anyone to freely access property ownership information and maps dating back 400 years.<sup>11</sup>

#### ACCESS TO INFORMATION AFTER COMPLETION OF A PROPERTY TRANSACTION

After property transactions are completed, it is important to provide citizens with a safe environment where they can register complaints. Unlike courts, an informal structure allows users to be more forthcoming about possible abuses, relieving the courts of additional cases. In addition to allowing citizens to contribute to a better business environment, an independent and specific mechanism for filing complaints would also help governments to track issues and respond accordingly.<sup>12</sup>

Such complaint mechanisms promote three desired outcomes. First, the rights of citizens are safeguarded against any sub-standard service-whether by mistake or fault-provided by the land registry. Consequently, citizens can expect the land registry to provide services in accordance with the applicable rules and service guidelines. Second, citizens can have more confidence in a land tenure governance system where information is transparent and the officials providing land transfer services are held accountable for their actions. Third, candid feedback can help improve the administrative tasks performed by the land registry, resulting in a higher quality of service.

Only 24 economies measured by *Doing Business* have established complaint mechanisms that improve the overall quality of land registries; half of these (12) are OECD high-income economies or East Asia and the Pacific economies. Such complaint mechanisms are not in place in any of the economies of South Asia or the Middle East and North Africa (figure 6.4). Globally, 22 economies offer complaint mechanisms in their cadastre or mapping agency. *Doing Business* data suggest that this is one of the areas with the most room for improvement worldwide.

An independent and specific complaint mechanism is important in the fight against corruption. A study by Transparency International conducted in Burundi, Kenya, Rwanda, Tanzania and Uganda found that about 90% of respondents that encountered a bribery incident did not report it or make a complaint to any authority or official; the reasons differed from economy to economy. In Kenya, most of the respondents indicated that they did not know where to report the incident, while in Tanzania most felt that no action would be taken to resolve their complaint.13 As of June 2017 it was possible to file a complaint online in only 19 economies covered by Doing Business. The Singapore Land Authority recently introduced a web portal to file complaints about any issues related to their services. The Swedish Land and Cadastral Authority introduced a new mechanism for filing complaints regarding errors identified on maps of land plots.<sup>14</sup> Similarly, Guatemala and Vanuatu have successfully implemented alternative offline solutions. In Guatemala, an agency within the public ministry investigates claims related to the land registry. In 2014 Vanuatu appointed the first Land's

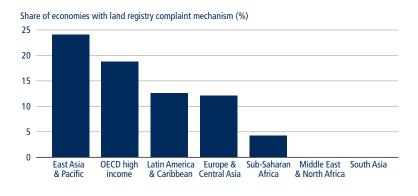
Ombudsman, an official responsible for following up on all complaints, whose duty is to report to the lands ministry as well as the client within 30 days.

Governments can keep their stakeholders engaged by collecting and publishing statistics on land transactions. Transaction statistics benefit regulators as well as the real estate sector, serving as a data analysis tool for policy makers to monitor the real estate market. Currently, 122 economies covered by *Doing Business* publish statistics on land transactions. In Japan, for example, data on land transactions are published monthly at the municipal level. In the United Arab Emirates, numbers on land transactions in Dubai are compiled daily and published on the land registry's web portal.

#### REDUCING OPPORTUNITIES FOR CORRUPTION THROUGH TRANSPARENCY

Transparency in a land administration system provides a defense against bribes intended to expedite the process of registering property, changing a title, acquiring information on land or processing cadastral surveys. Corruption in land administration can result in fraudulent land transfers, undermine public confidence in existing land rights while reducing investment and formal land

**FIGURE 6.4** Most economies do not provide an independent and specific complaint mechanism for land registry issues



Source: Doing Business database.

registration.<sup>15</sup> Such corrupt behaviors spur inefficient land ownership, with land being owned by those most able to participate in corrupt activities.<sup>16</sup>

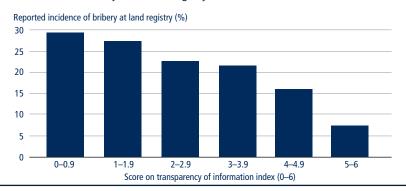
Furthermore, corruption and abuse of power can hinder the development of the real estate market. It can have adverse consequences on the business climate and economic activities by increasing the costs of doing business, thus undermining private sector confidence. High costs, together with inefficient procedures discourage people from registering land transactions, steering them instead into the informal land market. Corruption in land management can have a direct negative impact on business operations.

To be successfully deployed, full-fledged land reforms are time-consuming, costly, demanding an immense effort from governments and stakeholders. But a transparent land administration system-one in which all land-related information is publicly available, all procedures regarding property transactions are clearly documented and information on fees for public services is easy to access-minimizes the opportunities for informal payments and abuses of the system. Indeed, crosscountry data show that the greater the quality and transparency of a land administration system, the lower the incidence of bribery at the land registry (figure 6.5).

#### CONCLUSION

Transparency is one of the most important tools for combating corruption—it is the basic pillar of enhancing the quality of land administration.<sup>17</sup> Moreover, rather than serving as a complementary tool, transparency should be considered as a key component when designing land policies. It is crucial that citizens have complete access to official land information, regulations and applicable fees. By establishing mechanisms that shield citizens from informal payments or other abuses, governments not only strengthen institutions but also increase the public's

## **FIGURE 6.5** A more transparent land administration system is associated with a lower incidence of bribery at the land registry



*Sources: Doing Business* database; Transparency International data (https://www.transparency.org/gcb2013). *Note:* The analysis is based on data collected for the 95 economies covered in 2013/14 by both *Doing Business* and Transparency International's Global Corruption Barometer 2013. The relationship is significant at the 1% level after controlling for income per capita.

confidence in them. Having well-defined rules and standards—in addition to a safe environment to censure wrongdoing—is essential to ensure quality and efficiency in the administration of land tenure rights.

#### NOTES

This case study was written by Yuriy Valentinovich Avramov, Albert Nogués i Comas, Laura Diniz, Brendan Meighan, Esperanza Pastor Nunes and Geyi Zheng.

- 1. Kakai 2012; Obala and Mattingly 2014.
- 2. Zakout, Wehrmann and Törhönen 2006.
- 3. For more information on the transparency of information index, see the data notes.
- In 11 economies with a population of more than 100 million as of 2013, *Doing Business* also collects data for the second largest business city.
- For more on Senegal's land administration system, see http://www.impotsetdomaines .gouv.sn/fr/demarches-affaires-domaniales -cadastres.
- For more on Qatar's web portal, see https:// sak.gov.qa/.
- For more on Guyana's efforts to increase transparency in land administration, see http://minbusiness.gov.gy/doing-business/3 -how-to-get-property/.
- 8. Zakout, Wehrmann and Törhönen 2006.
- 9. UNECE 1996.
- According to Doing Business data, 129
  economies provide for open access to maps
  recorded at the agency in charge of surveying
  privately held land plots, while 127 economies
  provide for open access to ownership
  information recorded at the land registry.
- For more information on Sweden's mapping, cadastral and land registration authority, see http://www.lantmateriet.se.

- 12. The registering property indicator set only considers dispute resolution mechanisms that (i) have been designed specifically to cover the services provided by the agency in charge of land registration and (ii) are managed by a body that is independent from the agency in charge. These requirements are essential in constituting an efficient, fair and legitimate governance system over land tenure rights.
- 13. Transparency International 2014.
- For more on Sweden's mechanism for filing complaints regarding errors identified on maps of land plots, see http://www.sla.gov.sg/.
- 15. Transparency International 2013.
- 16. Søreide and Williams 2014.
- 17. Peisakhin 2012; Rose-Ackerman 2004.

### Doing Business 2018



- Since 2013/14, 19 economies have introduced reorganization procedures and another nine economies have improved their existing procedures. However, making them workable in practice can be challenging.
- France introduced a restructuring procedure—the procédure de sauvegarde (safeguard procedure) in 2005 to enable debtors to prevent economic and financial difficulties. Today, the procedure facilitates business survival in three out of four initiated cases.
- Slovenia brought its legal framework closer to international good practices in 2013. Greater access to the reorganization procedures for creditors has been accompanied by an impressive survival rate of viable companies.
- Although it took some time for stakeholders in Thailand to get accustomed to reorganization procedures, filings at the Central Bankruptcy Court increased steadily from 1% of total insolvency cases in 2011 to almost 9% in 2016.

## Resolving Insolvency

The challenges of successfully implementing insolvency reforms

Access to finance is key to the development of the private sector. Lenders need tools to assess not only the risk of non-repayment but also what happens if a debtor cannot repay debts as they mature. A good insolvency framework—one with clear rules, that efficiently rehabilitates viable companies and liquidates non-viable ones—provides entrepreneurs and lenders with tools to evaluate the consequences of a worst-case scenario.

Existing literature shows that legal protection of creditors and efficient enforcement are conducive to larger and more developed capital markets and that there is a link between insolvency reforms and access to credit.<sup>1</sup> The specific features of an economy's insolvency regime and its enforcement are important aspects for the legal protection of creditors. Several studies show that reforms strengthening the insolvency framework may reduce the cost of credit, increase the level of credit and lower interest rates on large loans.<sup>2</sup> A study on the 2005 Brazilian bankruptcy reform found a reduction in the cost of debt together with a significant increase in the amount of total and long-term debt.<sup>3</sup> A more recent study found that the same reform led to an increase in secured loans, as well as an increase in investment and value of output in the years after the reform in Brazilian municipalities with less-congested courts.<sup>4</sup> Another study shows that, across a sample of Organisation for Economic Co-operation and Development (OECD) countries, efficient bankruptcy procedures are associated with a higher proportion of new bank loans to large firms.5

Other studies show that insolvency reforms that introduce or promote reorganization procedures through the adoption of several international good practices may decrease the failure rate of insolvent firms. Research on the 1999 Colombian bankruptcy reform shows that by reducing reorganization costs through, for example, streamlining the reorganization process and establishing mandatory deadlines on the length of proceedings, the new law enabled viable companies to reorganize and inefficient ones to liquidate (this was not possible before the reform).<sup>6</sup>

Doing Business tracks insolvency reforms across 190 economies. Since Doing Business 2005, 110 economies have introduced 205 changes aimed at facilitating the efficient resolution of corporate insolvency. This case study uses the specific examples of France, Slovenia and Thailand to illustrate successful insolvency reforms that can inspire similar efforts elsewhere.

#### HOW HAVE ECONOMIES REFORMED THEIR INSOLVENCY SYSTEMS?

Insolvency laws have traditionally focused on enabling the swift liquidation of insolvent companies while organizing the repayment of creditors. The focus of modern insolvency regimes has been to offer restructuring tools to companies that are economically viable but face temporary financial distress in order to maintain the business activity. Recent reform efforts around the world have introduced this modern feature to insolvency frameworks while also allowing the speedy liquidation of nonviable businesses.

In 2013/14, the resolving insolvency indicators started measuring whether insolvency laws complied with certain international standards, including access to reorganization proceedings for debtors and creditors. Since then, the most common type of reform recorded by the indicators has been the introduction of or improvements to reorganization procedures. During this period, 19 economies introduced reorganization procedures and another nine economies improved their existing procedures.<sup>7</sup>

Providing creditors with greater access to and participation in insolvency proceedings has been another common area of reform. Economies including Cyprus, Jamaica, Kazakhstan, Mexico, Mozambique, St. Vincent and the Grenadines, Switzerland and Uganda have implemented reforms in this direction. Enabling creditors' meaningful participation in the process can make them more cooperative and less litigious, and it can result in shorter proceedings.

Many factors, however, can make it challenging to implement insolvency reforms. Doing so requires not only the adoption of an insolvency law or amendments to existing legislation but also changes to regulation to make the law workable in practice. An insolvency law often requires setting up new structures under the regulatory framework such as, for example, a professional body of insolvency administrators. Successful implementation also requires the buy-in and active participation of the judiciary.

#### WHAT DID SUCCESSFUL REFORMERS DO DIFFERENTLY?

Doing Business has recorded several notable insolvency reforms. However, France, Slovenia and Thailand were selected for this case study because they implemented insolvency reforms that brought them closer to internationally -recognized good practices—particularly through the introduction and improvement of restructuring procedures (table 7.1). There is also a significant amount of information available on the evolution of court procedures following these reforms. Business reorganization has become an increasingly utilized option for viable firms in financial distress in all three countries.

#### The case of France

Since the 1980s France has regularly assessed and updated its insolvency legal framework to encourage business rescue. In the mid-1980s-when the number of firms declaring bankruptcy doubled compared to the previous decade-liquidation was the only option available to companies in financial distress. The number of business liquidations rose from 11,000 in 1970 to 25,000 in 1984. Members of the legislature realized that some of these companies could have been saved had they been given the tools to restructure. The legislature subsequently adopted three laws in 1985 with the objective of saving viable businesses. A reorganization procedure, open to debtors in cessation of payments that had a prospect of survival, was introduced.

Many companies, however, still ended up stopping operations and being liquidated, mainly because they began the reorganization process when their financial situation was already severely compromised. In response, the government amended the insolvency law in 2005 to focus on preventing firms' economic and financial difficulties. A new restructuring tool—the *procédure de sauvegarde* (safeguard procedure)—was introduced. It allowed debtors that are facing difficulties (but which have not yet ceased payments) to apply for court protection while they negotiate a restructuring plan with creditors.

Contrary to initial expectations, the safeguard procedure was not widely used. When the procedure became available for the first time in 2006, only 509 safeguard applications were filed (compared to 16,046 judicial reorganizations and 31,045 judicial liquidations).<sup>8</sup> One reason was that the criteria required to initiate the safeguard procedure were too strict. Debtors had to demonstrate that they were facing difficulties that would result in insolvency, which was challenging. Another reason was that the law did not clearly stipulate which party-the company managers or the court-appointed administrator-was responsible for the preparation of the safeguard plan, an issue which could deter managers from starting the proceedings.

| Country  | Motivation  | Reform content   | Outcome   |
|----------|---|--|---|
| France   | High number of bankruptcy<br>cases; no possibility for<br>companies to reorganize<br>prior to the reform  | Starting in 1985, introduced<br>restructuring procedures with focus<br>on preventing firms economic and<br>financial difficulties  | Increased number of<br>initiated and successful<br>reorganization cases |
| Slovenia | High number of insolvent<br>companies as a result of the<br>2008 global financial crisis;<br>features of restructuring<br>procedures not suited;<br>no preventive procedures<br>available | Starting in 2008, introduced<br>preventive restructuring procedure<br>for medium and large-size<br>companies and simplified<br>reorganization procedure for micro<br>and small-size companies; improved<br>access to reorganization proceedings<br>for creditors | Increased number of<br>initiated and successful<br>reorganization cases |
| Thailand | High number of non-<br>performing loans in the<br>context of the 1997 Asian<br>financial crisis; no possibility<br>for companies to reorganize<br>prior to the reform                     | Starting in 1998, introduced<br>reorganization procedure for<br>corporate debtors; created<br>specialized bankruptcy court   | Increased number of<br>initiated and successful<br>reorganization cases |

## TABLE 7.1 France, Slovenia and Thailand successfully implemented insolvency reforms

Source: Doing Business database.

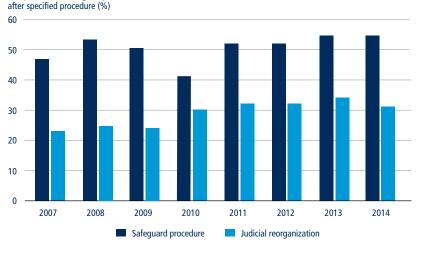
The insolvency law was amended again in 2008 to make the safeguard procedure more accessible and attractive to debtors by simplifying the eligibility criteria. Debtors had only to demonstrate difficulties-economic, financial, or legal -that they could not overcome, without having to define or qualify the gravity or extent of those difficulties. The 2008 amendment also made the procedure more attractive by clarifying that the managers of the company were responsible for preparing the safeguard plan with the assistance of the court-appointed administrator. Furthermore, in 2011 France introduced a procedure—the sauvegarde financière accélérée (accelerated financial safeguard)—under which a debtor can reach an out-of-court arrangement with a majority of its financial creditors and then initiate summary court proceedings to validate the agreement without negatively impacting non-financial creditors.

These changes led to a significant increase in the number of new safeguard procedures filed, to 1,386 cases in 2009. Since then the number of filings has risen steadily, to 1,620 new cases in 2014. Not only did the use of safeguard procedures increase, but three out of four cases terminated with an agreement with creditors to enable the company to continue operating (figure 7.1). However, the increased use of the safeguard procedure was accompanied by a significant number of filings for liquidation, which in 2014 amounted to 69% of all insolvency cases filed.

By allowing viable companies to restructure and continue operating as going concerns, the amendments to the insolvency law aimed to support entrepreneurial risktaking and encourage enterprise creation. Insolvency reforms may have contributed in part to the surge in new businesses in France—525,000 companies were created in 2015, twice as many as in 2000. This growth underscores the connection made in the literature between sound insolvency systems and the level of entrepreneurship development as

## **FIGURE 7.1** A significant number of companies undergoing restructuring proceedings in France continue operating at the end of proceedings

Companies continuing to operate



Source: Deloitte and Altares 2016.

Note: Companies that continue operating include companies that adopted a reorganization or safeguard plan, or that were sold as a whole.

measured by the rate of new firm entry and entrepreneurship support.<sup>9</sup>

#### The case of Slovenia

The early 2000s were a period of significant reform in Slovenia as the country prepared to join the European Union in 2004. A new insolvency law was adopted in 2007, but it was insufficient to cope with the challenging economic and financial conditions brought on by the global financial crisis of 2008; many companies became insolvent. Firms suffered from over-indebtedness and had difficulties repaying their loans, leading to an increase in corporate non-performing loans to around 20% of total loans.10 Firms in Slovenia needed effective corporate restructuring procedures to guide the restructuring of their debt.

To address these needs and to bring the legal framework closer to international good practices, the government modified the corporate restructuring framework in 2013. The changes included the creation of a new pre-insolvency restructuring procedure for distressed medium and large-size companies to restructure their

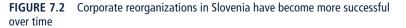
financial claims, as well as a new simplified compulsory settlement procedure to offer a reorganization option for micro and small companies. A change was also made to the existing compulsory settlement procedure to enable creditors to initiate the reorganization of companies for the first time.

The procedures quickly became a popular option for debtors and creditors. In the first two years following the reform, the proportion of companies using one of the three procedures more than doubled, rising from 6% of total insolvency proceedings in 2013 to 14% in 2015.11 Microenterprises, however, underwent corporate liquidation proceedings in the vast majority of cases (96%) in 2016. Microenterprises have less capacity to face a reorganization and to secure resources to enable them to operate in a situation of financial distress. Despite these challenges, microenterprises have also benefited from the restructuring options. Indeed, the number of simplified compulsory settlement proceedings for the benefit of microenterprises increased from 59 cases in 2014 to 85 in 2016.

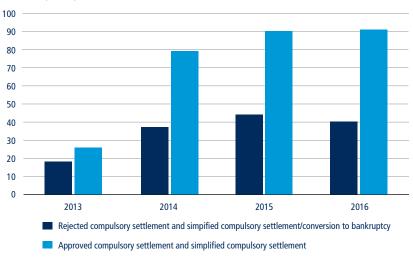
Creditors have progressively taken advantage of the enabled access to compulsory settlement proceedings granted to them in 2013; by 2016 they initiated almost one-third of all cases. During the same period, the number of successfully terminated reorganization proceedings increased significantly. In 2016, most ended with an approved settlement (figure 7.2).

One of the companies that benefited from the restructuring procedures was Pivovarna Laško, Slovenia's largest brewer. By the end of 2014, the company's total financial liabilities stood at 226.8 million euros (about \$268 million). It negotiated a restructuring plan with its creditors, which included a two-year debt rescheduling, the sale of shares in other companies and an intensive search for additional capital. Following the agreement, the company was bought by Heineken International BV, which committed to provide financial stability to the company. Following the sale of its assets in various corporations and entering into long-term loan agreements with Heineken, the company was able to repay its creditors in full in October 2015. Its value increased, the brewery was able to continue operating, saving hundreds of jobs.

Apart from increasing the likelihood of business survival—as shown by the rising number of successfully-terminated compulsory settlement and simplified settlement procedures—the insolvency reform may have contributed to broader positive economic effects. First, the level of entrepreneurship and company formation in Slovenia increased. One year after the reform was introduced, 6,243 new businesses were registered in Slovenia, the highest number in a decade (and similar to pre-crisis levels). Second, progress has been made in addressing Slovenia's high level of non-performing loans, which decreased from 15% of total loans in 2012 to 7.9% in 2016. While these results do not establish a causal relationship with the insolvency reform, they suggest that sound insolvency



Procedures (number)



Source: Slovenia Ministry of Justice 2017.

regimes may encourage entrepreneurship and accelerate the speed of adjustment of non-performing loans.<sup>12</sup>

#### The case of Thailand

The 1997 Asian financial crisis prompted a major insolvency reform in Thailand. Non-performing loans had been increasing before the crisis, reaching a peak of 42.9% of total loans in 1998. Thailand's antiquated insolvency law needed to be revised and given the features necessary to perform. The 1940 Thai Bankruptcy Act established the procedure of judicial liquidation for debtors unable to meet their financial commitments. It relied on an agency within the Ministry of Justicethe Legal Execution Department-to direct the proceedings. The only aim of the law was to organize the repayment of creditors through liquidation procedures; it did not offer a channel for viable companies to survive.

Amendments brought by the Bankruptcy Act of 1998 built on the existing legal and institutional framework. They introduced a reorganization procedure for corporate entities, giving insolvent debtors the chance to negotiate a reorganization plan with creditors. A specialized bankruptcy court was established in 1999 to adjudicate cases. Also, the Business Reorganization Office (within the Legal Execution Department) was set up to administer new reorganization cases.

Considerable time was needed in Thailand for stakeholders to become accustomed to reorganization procedures. Finding expertise within Thailand to prepare reorganization plans proved challenging; it required the capacity to negotiate a plan with multiple creditors in a short period of time to return the company to profitability. Managers of companies in financial difficulties found it challenging to formulate a reorganization plan effectively. Debtors turned to large companies with foreign human capital that had expertise in drafting such plans. However, this approach was expensive, making reorganization procedures accessible to only a small number of large debtors.

As a result, in the years following the reform, the number of annual applications for reorganization was modest, averaging 30 to 70 (compared to approximately 700 annual applications for liquidation).<sup>13</sup> Realizing that the benefits of the procedure had to be explained to stakeholders, the government undertook outreach efforts. As local firms gained the necessary expertise to advise debtors during the reorganization process, reorganization practices progressively became more widespread in Bangkok. Consequently, all parties were able to experience the advantages of the new mechanism, enabling them to make use of it to save viable businesses. Together with a greater understanding of the law, reorganization filings rose to 3.5% of total insolvency cases in 2014 (from 1.1% in 2011).<sup>14</sup> The share almost doubled in 2015 and continued to rise in 2016, when 8.5% of insolvency petitions received by the judiciary were reorganization cases (figure 7.3).

The rising use of reorganization proceedings in Thailand has driven an increase in the rate of successful reorganizations (that is, cases that end up with the approval of the reorganization plan, regardless of whether they continue operating in the longer term). The Central Bankruptcy Court's reorganization plan approval rate reached 25% in 2016, up from 20% in 2015. The connection between the insolvency reform and the likelihood of business survival is reflected in *Doing Business* data. Resolving simple reorganization cases in Bangkok has become easier over time. Companies are now more likely to continue operating at the end of reorganization procedures. Also, today it takes 18 months on average, half the time it took in 2010, for a small company to go through reorganization, counted up to the moment the reorganization plan is approved by creditors.

Studies on the effect of insolvency reforms that accelerate the procedures find that they increase the aggregate level of credit. Other studies suggest that where insolvency regimes are most effective, creditors are more willing to lend because they are more likely to recoup a larger share of a troubled loan.<sup>15</sup> Following the reform in Thailand, domestic credit to the private sector rose from 93% of GDP in 2001 to 147% of GDP in 2016.<sup>16</sup> Banks are more willing to lend in Thailand than in other parts of East Asia and the Pacific. Data from the World Bank Enterprise Surveys show that only 2.4% of firms in Thailand identify access to finance as a major constraint to doing business, compared to 12.2% of firms in the region and 26.5% in all economies. While no causal relationship can be established between these results and the bankruptcy reform in Thailand, they do show that access to credit improved in the years following the reform.

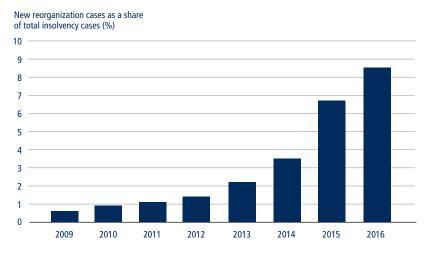
#### CONCLUSION

The successful implementation of insolvency reforms is not easy. Many factors must come into play for an insolvency reform to yield positive effects in both insolvency practice and the economy. Even in economies with strong legal frameworks and institutions, insolvency reforms take time. It is a complex area of law, which is why different agencies including the judiciary as well as insolvency administrators—need to be trained and given the means to carry out the tasks envisioned in the law.

Lessons can be drawn from reforms implemented worldwide. The French and Slovenian examples show the importance of constantly assessing the insolvency system. Insolvency law is not a static field. Rather, it serves the economic system and needs to adapt as the structure of the economy evolves. Implementing and refining insolvency reform takes time; a quick fix will not bring positive long-term results. The example of Thailand illustrates the importance of utilizing the existing infrastructure to drive change—the focus should be on building on existing laws and institutions and creating new ones only when the existing system cannot be adapted. A new framework requires training along with patience. Amending the law should not be seen as a goal in itself, but rather as a first step to be followed by the thorough implementation of the amended law.

All in all, the three examples suggest that sound insolvency reforms can have a positive impact on an economy. Providing corporate debtors with the option to





Source: Thailand Office of the Judiciary 2016.

reorganize increases the chances of debt recovery by creditors, positively influencing their willingness to lend. The availability of reorganization procedures also increases the likelihood that viable firms will continue operating despite financial difficulties, thus decreasing the failure rate of firms, preserving jobs and encouraging entrepreneurship.

#### NOTES

This case study was written by Faiza El Fezzazi El Maziani, Raman Maroz and María A. Quesada.

- 1. La Porta and others 1997; La Porta and others 1998; Klapper 2011.
- 2. Visaria 2009; Funchal 2008; Rodano, Serrano-Velarde and Tarantino 2011.
- 3. Araujo, Ferreira and Funchal 2012.
- 4. Ponticelli and Alencar 2016.
- 5. Neira 2017.
- 6. Foley 1999; Dewaelheyns and Van Hulle 2006. For Colombia, Giné and Love 2008.
- 7. The 19 economies that have introduced reorganization procedures are Brunei Darussalam, Cabo Verde, Cyprus, the Dominican Republic, Grenada, India, Jamaica, Kenya, Kosovo, Liberia, Malawi, Mozambique, Panama, St. Kitts and Nevis, St. Vincent and the Grenadines, the Seychelles, Trinidad and Tobago, Uganda, and the United Arab Emirates. The nine economies that improved their existing reorganization procedures are Chile, Georgia, Kazakhstan, Kenya, Mexico, Romania, Slovenia, Thailand, and Switzerland.
- 8. Deloitte and Altares 2016.
- 9. Lee and others 2011; Peng, Yamakawa and Lee 2010.
- 10. IMF 2015.
- 11. Slovenia, Ministry of Justice 2017.
- 12. Carpus-Carcea and others 2015.
- 13. Wisitsora-at 2015.
- 14. Thailand, Office of the Judiciary 2016.
- 15. Visaria 2009; Funchal 2008.
- These data are from the World Development Indicators database (http://data.worldbank .org/indicator), World Bank.

### Doing Business 2018



# References

- Agell, Jonas. 1999. "On the Benefits from Rigid Labour Markets: Norms, Market Failures, and Social Insurance." *The Economic Journal* 109 (453): 143–64.
- Amin, Mohammad. 2007. "Are Labor Regulations Driving Computer Usage in India's Retail Stores?" Policy Research Working Paper 4274, World Bank, Washington, DC.
- Amin, Mohammad, and Hulya Ulku. 2017. "Corruption, Regulatory Burden and Firm Productivity." World Bank, Washington, DC.
- Amiti, Mary, and Amit K. Khandelwal. 2011. "Import Competition and Quality Upgrading." *Review of Statistics and Economics* 95 (2): 476–90.
- Araujo, Aloisio P., Rafael V. X. Ferreira, and Bruno Funchal. 2012. "The Brazilian Bankruptcy Law Experience." *Journal of Corporate Finance* 18 (4): 994–1004.
- Arlet, Jean. 2017. "Electricity Sector Constraints for Firms Across Economies: A Comparative Analysis." Doing Business Research Notes No.1, World Bank Group, Washington, DC.
- Arvis, Jean-François, Daniel Saslavsky,
  Lauri Ojala, Ben Shepherd, Christina
  Busch, Anasuya Raj, and Tapio Naula.
  2016. Connecting to Compete 2016: Trade
  Logistics in the Global Economy—The
  Logistics Performance Index and Its
  Indicators. World Bank, Washington, DC.
- ASORLAC (Association of Registers of Latin America and the Caribbean), CRF (Corporate Registers Forum), ECRF (European Commerce Registers' Forum) and IACA (International Association of Commercial Administrators). 2016. The International Business Registers

Report. Available from http://www .corporateregistersforum.org/wp-content /uploads/IBRR\_2016\_webb.pdf.

- Banerjee, Abhijit V., and Esther Duflo. 2011. Poor Economics: A Radical Rethinking of the Way to Fight Global Poverty. New York, NY: Public Affairs.
- Beck, Thorsten, Chen Lin, and Yue Ma. 2014. "Why Do Firms Evade Taxes? The Role of Information Sharing and Financial Sector Outreach." *Journal of Finance* 69: 763–817.
- Botero, Juan Carlos, Simeon Djankov, Rafael La Porta, Florencio López-de-Silanes, and Andrei Shleifer. 2004. "The Regulation of Labor." Quarterly *Journal of Economics* 119 (4): 1339–82.
- Bradley, Nick. 2003. "Corporate Governance: A Risk Worth Measuring?" In Selected Issues in Corporate Governance: Regional and Country Experiences. New York and Geneva: UNCTAD (United Nations Conference on Trade and Development).
- Branstetter, Lee G., Francisco Lima, Lowell J. Taylor, and Ana Venâncio. 2014. "Do Entry Regulations Deter Entrepreneurship and Job Creation? Evidence from Recent Reforms in Portugal." *Economic Journal* 124 (577): 805–32. doi:10.1111// ecoj.12044.
- Bruhn, Miriam. 2011. "License to Sell: The Effect of Business Registration Reform on Entrepreneurial Activity in Mexico." *Review of Economics and Statistics* 93 (1): 382–86.

- Buvinic, M., and G. R. Gupta. 1997. "Female-Headed Households and Female-Maintained Families: Are They Worth Targeting to Reduce Poverty in Developing Countries?" *Economic Development and Cultural Change* 45 (2): 259–80.
- Carpus-Carcea, Mihaela, Daria Ciriaci, Carlos Cuerpo, Dimitri Lorenzani, and Peter Pontuch. 2015. "The Economic Impact of Rescue and Recovery Frameworks in the EU." EU Discussion Paper 004, European Union, Luxembourg.
- CEPEJ (European Commission for the Efficiency of Justice). 2016. European Judicial Systems. Efficiency and Quality of Justice. Strasbourg: European Commission for the Efficiency of Justice.
- Chávez, Édgar. 2017. "Credit Information and Firms' Access to Finance: Evidence from an Alternative Measure of Credit Constraints." Doing Business Research Notes No. 2, World Bank Group, Washington, DC.
- Cirera, Xavier, Roberto N. Fattal Jaef, and Hibret B. Maemir. 2017. "Taxing the Good? Distortions, Misallocation, and Productivity in Sub-Saharan Africa." Policy Research Working Paper 7949, World Bank, Washington, DC.
- Cirmizi, Elena, Leora Klapper, and Mahesh Uttamchandani. 2010. "The Challenges of Bankruptcy Reform." Policy Research Working Paper 5448, World Bank, Washington, DC.
- Claessens, Stijn, Kenichi Ueda, and Yishay Yafeh. 2014. "Institutions and Financial Frictions: Estimating with Structural Restrictions on Firm Value and Investment." *Journal of Development Economics* 110: 107-22.
- Clark, Ximena, David Dollar, and Alejandro Micco. 2004. "Port Efficiency, Maritime Transport Costs and Bilateral Trade." *Journal of Development Economics* 75 (2): 417-50.

- Collier, Paul, and Anke Hoeffler. 2004. "Greed and Grievance in Civil War." Oxford Economic Papers 56 (2004): 563–95.
- Corcoran, Adrian, and Robert Gillanders. 2015. "Foreign Direct Investment and the Ease of Doing Business." *Review of World Economics* 151 (1): 103–26.
- Dabla-Norris, Era, Mark Gradstein, and Gabriela Inchauste. 2008. "What Causes Firms to Hide Output? The Determinants of Informality." Journal of Development Economics 85 (1-2): 1-27.
- Dabla-Norris, Era, Giang Ho, Kalpana Kochhar, Annette Kyobe, and Robert Tchaidze. 2013. "Anchoring Growth: The Importance of Productivity-Enhancing Reforms in Emerging Market and Developing Economies." IMF Staff Discussion Notes 13/08, International Monetary Fund, Washington, DC.
- Deloitte and Altares. 2016. L'entreprise en difficulté en France. Gagner plus de lisibilité pour aller de l'avant. 11th edition, March.
- De Simone, Matteo, and Craig Fagan. 2014. "Ending Secrecy to End Impunity: Tracing the Beneficial Owner." Transparency International Policy Brief 02/2014, Berlin: Transparency International.
- De Soto, H. 1989. *The Other Path: The Invisible Revolution in the Third World*. New York: Harper and Row.
- Dewaelheyns, Nico, and Cynthia Van Hulle. 2006. "Legal Reform and Aggregate Small and Micro Business Bankruptcy Rates: Evidence from the 1997 Belgian Bankruptcy Code." *Small Business Economics* 31 (4): 409-24.
- Diamond, Douglas, and Robert E. Verrecchia. 1991. "Disclosure, Liquidity, and the Cost of Capital." *Journal of Finance* (46): 1325–59.
- Djankov, Simeon. 2009. "Bankruptcy Regimes during Financial Distress." Working Paper 50332, World Bank, Washington, DC.
- \_\_\_\_\_. 2016. "The Doing Business Project: How It Started: Correspondence." *Journal* of Economic Perspectives 30 (1): 247-48.
- Djankov, Simeon, Caroline Freund, and Cong S. Pham. 2010. "Trading on Time." *Review* of *Economics and Statistics* 92 (1): 166–73.

- Djankov, Simeon, Dorina Georgieva, and Rita Ramalho. 2017a. "Determinants of Regulatory Reform." LSE Discussion Paper 765, Financial Management Group, London School of Economics, London. Available from http://www.lse.ac.uk /fmg/news/newsPDFs
  - /DjankovDeterminantsOfRegulatoryReform .pdf.
- 2017b. "Business Regulation and Poverty." LSE Discussion Paper 766, London School of Economics, London. Available from http://www.lse.ac.uk /fmg/dp/discussionPapers/fmgdps /DP766.pdf.
- Djankov, Simeon, Oliver Hart, Caralee McLiesh, and Andrei Shleifer. 2008. "Debt Enforcement around the World." *Journal of Political Economy* 116 (6): 1105–49.
- Djankov, Simeon, Rafael La Porta, Florencio López-de-Silanes, and Andrei Shleifer. 2002. "The Regulation of Entry." *Quarterly Journal of Economics* 117 (1): 1–37.
- Djankov, Simeon, Darshini Manraj, Caralee McLiesh, and Rita Ramalho. 2005. "Doing Business Indicators: Why Aggregate, and How to Do It." World Bank, Washington, DC.
- Djankov, Simeon, Caralee McLiesh, and Andrei Shleifer. 2003. "Courts." *Quarterly Journal of Economics* 118 (2): 453–517.
- . 2007. "Private Credit in 129 Countries." *Journal of Financial Economics* 84 (2): 299–329.
- Doblas-Madrid, Antonio, and Raoul Minetti. 2013. "Sharing Information in the Credit Market: Contract-Level Evidence from US firms." *Journal of Financial Economics* 109 (1): 198-223.
- Drazen, Allan, and Vittorio Grilli. 1993. "The Benefit of Crises for Economic Reforms." *American Economic Review* 83 (3): 598–607.
- Enikolopov, Ruben, Maria Petrova, and Sergey Stepanov. 2014. "Firm Value in Crisis: Effects of Firm-Level Transparency and Country-Level Institutions." *Journal of Banking and Finance* 46 (C): 72–84.
- Fajnzylber, P., W. Maloney, and G. Montes-Rojas. 2011. "Does Formality Improve Micro-Firm Performance? Evidence from the Brazilian SIMPLES Program."

Journal of Development Economics 94 (2): 262-76.

Foley, C. Fritz. 1999. "Going Bust in Bangkok: Lessons from Bankruptcy Law Reform in Thailand." Harvard Business School, Cambridge, MA. Available from http://www.people.hbs.edu/ffoley /ThaiBankruptcy.pdf.

Franks, Julian, and Gyongyi Loranth. 2014. "A Study of Bankruptcy Costs and the Allocation of Control." *The Review of Finance* 18 (3): 961–97.

Freund, Caroline, and Bineswaree Bolaky. 2008. "Trade, Regulations, and Income." *Journal of Development Economics* 87: 309–21.

- Freund, Caroline, and Nadia Rocha. 2011. "What Constrains Africa's Exports?" The World Bank Economic Review 25 (3): 361–86.
- Funchal, Bruno. 2008. "The Effects of the 2005 Bankruptcy Reform in Brazil." *Economics Letters* 101 (2008): 84–86.
- Geginat, Carolin, and Rita Ramalho. 2015. "Electricity Connections and Firm Performance in 183 Countries." Global Indicators Group, World Bank Group, Washington, DC. Available from http://www.doingbusiness.org /-/media/GIAWB/Doing%20Business /Documents/Special-Reports

/DB15-Electricity-Connections-and-Firm-Performance.pdf.

- Giné, Xavier, and Inessa Love. 2006. "Do Reorganization Costs Matter for Efficiency? Evidence from a Bankruptcy Reform in Colombia." Policy Research Working Paper 3970, World Bank, Washington, DC.
- Global Construction Perspectives and Oxford Economics. 2013. *Global Construction 2025*. London: Global Construction Perspectives.
- Gramckow, Heike, Omniah Ebeid, Erica Bosio, and Jorge Luis Silva Mendez. 2016. "Good Practices for Courts Report: Helpful Elements for Good Court Performance and the World Bank's Quality of Judicial Process Indicators— Key Elements, Lessons Learned, and Good Practice Examples." Working Paper 108234, World Bank, Washington, DC.

- Grimm, Michael, Renate Hartwig, and Jann Lay. 2012. "How Much Does Utility Access Matter for the Performance of Micro and Small Enterprises?" Policy Research Working Paper 77935, World Bank, Washington, DC.
- Guner, Nezih, Gustavo Ventura, and Yi Xu. 2008. "Macroeconomic Implications of Size-Dependent Policies." *Review of Economic Dynamics* 11: 721-44.
- Haggard, Stephan, and John Williamson.
  1994. "The Political Conditions for Economic Reform." In *The Political Economy of Policy Reform*, edited by J.
  Williamson, 525–96. Washington, DC: Institute for International Economics.
- Hallward-Driemeier, Mary, and Lant Pritchett. 2015. "How Business Is Done in the Developing World: Deals versus Rules." *Journal of Economic Perspectives* 29 (3): 121-40.
- Hoekman, Bernard, and Alessandro Nicita. 2011. "Trade Policy, Trade Costs, and Developing Country Trade." *World Development* 39 (12): 2069-79.

Hsieh, Chang-Tai, and Peter J. Klenow. 2009. "Misallocation and Manufacturing TFP in China and India." *Quarterly Journal of Economics* 124 (4): 1403-48.

- Hsueh, Natalie. 2010. "Philadelphia's Development Permit Review Process: Recommendations for Reform." Presented to the City of Philadelphia, Pennsylvania, January 2010.
- IMF (International Monetary Fund). 2015. Country Report No. 15/42, Republic of Slovenia. Washington, DC: International Monetary Fund.

\_\_\_\_\_. 2017. Fiscal Monitor: Achieving More with Less. Washington, DC, April.

- Kakai, Sèdagban Hygin F. 2012. "Government and Land Corruption in Benin." Land Deal Politics Initiative Working Paper 12, The Land Deal Politics Initiative, International Institute of Social Studies, The Hague.
- Kawaguchi, Daiji, and Tetsushi Murao. 2014. "Labor-Market Institutions and Long-Term Effects of Youth Unemployment." *Journal of Money Credit and Banking* 46 (S2): 95-116.
- Kaplan, David, Eduardo Piedra, and Enrique Seira. 2011. "Entry Regulation and Business Start-ups: Evidence from

Mexico." Journal of Public Economics 95 (11-12): 1501-15.

- Klapper, Leora. 2011. "Saving Viable Businesses." Public Policy Journal Note 328, World Bank Group, Washington DC.
- Klapper, Leora, Luc Laeven, and Raghuram Rajan. 2006. "Entry Regulation as a Barrier to Entrepreneurship." *Journal of Financial Economics* (82): 591–629.
- Klapper, Leora, and Inessa Love. 2011. "The Impact of Business Environment Reforms on New Firm Registration." Policy Research Working Paper 5493, World Bank, Washington, DC.
- Kraay, Aart, and David McKenzie. 2014.
  "Do Poverty Traps Exist? Assessing the Evidence." *Journal of Economic Perspectives* 28 (3): 127-48.
- Kuddo, Arvo, D. Robalino, and Michael Weber. 2015. "Balancing Regulations to Promote Jobs: from Employment Contracts to Unemployment Benefits." Working Paper 101596, World Bank, Washington, DC.
- Lanz, Rainer, Michael Roberts, and Sainabou Taal. 2016. "Reducing Trade Costs in LDCs: The Role of Aid for Trade." WTO Working Paper, World Trade Organization, Geneva.
- La Porta, Rafael, Florencio Lopez-de-Silanes, Andrei Shleifer, and Robert W. Vishny. 1997. "Legal Determinants of External Finance." *The Journal of Finance* (52): 1131–50.

\_\_\_\_\_. 1998. "Law and Finance." Journal of Political Economy (106): 1113–55.

- La Porta, Rafael, and Andrei Shleifer. 2008. "The Unofficial Economy and Economic Development." Tuck School of Business Working Paper 2009-57, Dartmouth College, Hanover, NH. Available from Social Science Research Network (SSRN). http://ssrn.com/abstract=1304760.
- Lawless, Martina. 2013. "Do Complicated Tax Systems Prevent Foreign Direct Investment?" *Economica* 80 (317): 1–22.
- Lee, Seung-Hyun, Yasuhiro Yamakawa, Mike W. Peng, and Jay B. Barney. 2011. "How do Bankruptcy Laws Affect Entrepreneurship Development Around the World?" *Journal of Business Venturing* 26 (5): 505–20.

Loayza, Norman, and Luis Serven. 2010. Business Regulation and Economic Performance. Washington, DC: World Bank.

Love, Inessa, María Soledad Martínez Pería, and Sandeep Singh. 2013. "Collateral Registries for Movable Assets: Does Their Introduction Spur Firms' Access to Bank Finance?" Policy Research Working Paper 6477, World Bank, Washington, DC.

Lovegrove, Kim. 2016. "Australasian Building Control: A Journey from Monopoly to Free Market to Benefits of Hindsight." Background paper, World Bank, Washington, DC.

- Malesky, Edmund, Neil McCulloch, and Nguyen Duc Nhat. 2015. "The Impact of Governance and Transparency on Firm Investment in Vietnam." *Economics of Transition* (23): 677–715.
- Martin, John P. P., and Stefano Scarpetta. 2012. "Setting It Right: Employment Protection, Labour Reallocation and Productivity." *De Economist* 160 (2): 89–116.
- Martincus, Christian Volpe, Jeronimo Carballo, and Alejandro Graziano. 2015. "Customs." *Journal of International Economics* 96 (2015): 119–37.
- Meijer, Frits, and Henk Visscher. 2005. "Building Control: Private Versus Public Responsibilities." Delft University, Delft.
- Monteiro, Joana, and Juliano J. Assunção. 2012. "Coming Out of the Shadows? Estimating the Impact of Bureaucracy Simplification and Tax Cut on Formality in Brazilian Microenterprises." Journal of Development Economics 99: 105–15.
- Montenegro, Claudio, and Carmen Pagés. 2003. "Who Benefits from Labor Market Regulations?" Policy Research Working Paper 3143, World Bank, Washington DC.
- Moscoso Boedo, Hernan J., and Toshihiko Mukoyama. 2012. "Evaluating the Effects of Entry Regulations and Firing Costs on International Income Differences." *Journal of Economic Growth* 17 (2): 143–70.
- Moullier, Thomas. 2013. "Good Practices for Construction Regulation and Enforcement Reform: Guidelines for Reformers." World Bank Working Paper 77100, World Bank, Washington, DC.

- Munemo, Jonathan. 2014. "Business Start-Up Regulations and the Complementarity Between Foreign and Domestic Investment" *Review of World Economics* 150 (4): 745–61.
- Neira, Julian. 2017. "Bankruptcy and Cross-Country Differences in Productivity." Journal of Economic Behavior and Organization (2017). Available from http://dx.doi.org/10.1016/j.jebo .2017.07.011.
- Norbäck, Pehr-Johan, Lars Persson, and Robin Douhan. 2014. "Entrepreneurship Policy and Globalization." *Journal of Development Economics* 110: 22–38
- Obala, Luke, and Michael Mattingly. 2014. "Ethnicity, Corruption and Violence in Urban Land Conflict in Kenya." Urban Studies 51: 2735-51.
- Palstra, Nienke. 2014. "Fighting Money Laundering in the EU: From Secret Ownership to Public Registries." EU Policy Paper 01/2014, Brussels: Transparency International.
- Peisakhin, Leonid. 2012. "Transparency and Corruption: Evidence from India." *The Journal of Law and Economics* 55 (1): 129–49.
- Peng, Mike W., Yasuhiro Yamakawa, and Seung-Hyun Lee. 2010. "Bankruptcy Laws and Entrepreneur-Friendliness." *Entrepreneurship Theory and Practice* (34): 517–30.
- Ponticelli, Jacopo, and Leonardo S. Alencar. 2016. "Court Enforcement, Bank Loans and Firm Investment: Evidence from a Bankruptcy Reform in Brazil." Working Paper 425, Research Department, Central Bank of Brazil.
- Portugal-Perez, Alberto, and John S. Wilson. 2011. "Export Performance and Trade Facilitation Reform: Hard and Soft Infrastructure." *World Development* 40 (7): 1295-1307.
- PricewaterhouseCoopers. 2005. "Economic Impact of Accelerating Permit Processes on Local Development and Government Revenues." Report prepared for the

American Institute of Architects, Washington, DC.

- Quintanilla, Pamela Bartlett and Helen Darbishire. 2016. "It's None of Your Business! 10 Obstacles to Accessing Company Register Data Using the Right to Information." Access Info Europe and Organized Crime and Corruption Reporting Project. Available from http:// slideflix.net/doc/4075921/%E2%80 %9Cit%E2%80%99s-none-of-yourbusiness-%E2%80%9D-10-obstaclesto-accessing-c.
- Ramello, Giovanni, and Stephen Voigt. 2012. "The Economics of Efficiency and the Judicial System." *International Review of Law and Economics* 32: 1–2.
- Ranciere, Romain, and Aaron Tornell. 2015. "Why Do Reforms Occur in Crises Times?" Economics Department Working Paper, University of California at Los Angeles (UCLA), Los Angeles.
- Rodano, Giacomo, Nicolas Andre Benigno Serrano-Velarde, and Emanuele Tarantino. 2011. "The Causal Effect of Bankruptcy Law on the Cost of Finance." Available from Social Science Research Network (SSRN): http://dx.doi .org/10.2139/ssrn.1967485.
- Rodrick, D., A. Subramanian, and F. Trebbi. 2004. "Institutions Rule: The Primacy of Institutions over Geography and Integration in Economic Development." *Journal of Economic Growth* 9 (2): 131-65.
- Rose-Ackerman, Susan. 2004. "Governance and Corruption." In *Global Crises, Global Solutions*, edited by Bjorn Lomborg, 301-38. Cambridge: Cambridge University Press.
- Schneider, Friedrich. 2005. "The Informal Sector in 145 Countries." Department of Economics, University Linz, Austria.
- Slovenia, Ministry of Justice. 2017. "Evaluation of the Implementation of ZFPPIPP after the enforcement of ZFPPIPP-E and ZFPPIPP-F Amending Acts, Including ZFPPIPP-G Amending act (January 2017) Preliminary Report." Ministry of Justice, Slovenia.
- Søreide, Tina, and Aled Williams, ed. 2014. Corruption, Grabbing and Development: Real World Problems. Edward Elgar: Cheltenham.

- Thailand, Office of the Judiciary. 2016. Annual Judicial Statistics (2008–2016). Statistics Division, Planning and Budget Department, Bangkok.
- Transparency International. 2013. *Global Corruption Barometer 2013*. Berlin: Transparency International. Available from http://www.wingia.com/web/files /news/61/file/61.pdf.
- UNCITRAL (United Nations Commission on International Trade Law). 2004. Legislative Guide on Insolvency Law. New York: United Nations.
- UNECE (United Nations Economic Commission for Europe). 1996. Land Administration Guidelines with Special Reference to Countries in Transition. New York and Geneva: UNECE.
- UN-Habitat (United Nations Human Settlements Programme). 2016. World Cities Report 2016. Urbanization and Development: Emerging Futures. Nairobi: UN-Habitat.
- Van der Heijden, Jeroen. 2009. "Building Regulatory Enforcement Regimes: Comparative Analysis of Private Sector Involvement in the Enforcement of Public Building Regulations." PhD thesis, Delft University of Technology.
- Visaria, Sujata. 2009. "Legal Reform and Loan Repayment: The Microeconomic Impact of Debt Recovery Tribunals in India." American Economic Journal: Applied Economics 1(3): 59–81.
- Wisitsora-at, Wisit. 2015. "Bankruptcy Reform in Thailand and the Lessons to be Learned from this." *Assumption University* 50 (2550): 129–135.
- World Bank. 2011a. World Development Report 2011. Washington DC: World Bank.
  - 2011b. Principles for Effective Insolvency and Creditor/Debtor Regimes. Revised. Washington, DC: World Bank. Available from http://siteresources .worldbank.org /EXTGILD /Resources/5807554-1357753926066
  - /ICRPrinciples-Jan2011[FINAL].pdf.
  - \_\_\_\_\_. 2012. World Development Report 2013: Jobs. Washington, DC: World Bank.

- World Bank Group and World Trade Organization (WTO). 2015. *The Role of Trade in Ending Poverty*. Geneva: WTO.
- World Economic Forum. 2017. Shaping the Future of Construction: Inspiring Innovators Redefine the Industry. Geneva: World Economic Forum.
- WTO (World Trade Organization). 2015. World Trade Report 2015. Geneva: WTO. \_\_\_\_\_. 2016. World Trade Report 2016. Geneva: WTO.
- Wrenn, Douglas H., and Elena G. Irwin.
  2015. "Time is Money: An Empirical Examination of the Effects of Regulatory Delay on Residential Subdivision Development." *Regional Science and Urban Economics* (51): 25–36.
- Zakout, Wael, Babette Wehrmann, and Mika-Petteri Törhönen. 2006. "Good Governance in Land Administration Principles and Good Practices." Food and Agriculture Organization of the United Nations (FAO), Rome, Italy.

# Data Notes

The indicators presented and analyzed in *Doing Business* measure business regulation and the protection of property rights—and their effect on businesses, especially small and medium-size domestic firms. First, the indicators document the complexity of regulation, such as the number of procedures to start a business or to register a transfer of commercial property. Second, they gauge the time and cost to achieve a regulatory goal or comply with regulation, such as the time and cost to enforce a contract, go through bankruptcy or trade across borders. Third, they measure the extent of legal protections of property, for example, the protections of minority investors against looting by company directors or the range of assets that can be used as collateral according to secured transactions laws. Fourth, a set of indicators documents the tax burden on businesses. Finally, a set of data covers different aspects of employment regulation. The 11 sets of indicators measured in *Doing Business* were added over time, and the sample of economies and cities expanded (table 8.1).

#### METHODOLOGY

The Doing Business data are collected in a standardized way. To start, the Doing Business team, with expert advisers, designs a questionnaire. The questionnaire uses a simple business case to ensure comparability across economies and over time—with assumptions about the legal form of the business, its size, its location and the nature of its operations.

Questionnaires are administered to more than 13,000 local experts, including lawyers, business consultants, accountants, freight forwarders, government officials and other professionals routinely administering or advising on legal and regulatory requirements (table 8.2). These experts have several rounds of interaction with the *Doing Business* team, involving conference calls, written correspondence and visits by the team. For *Doing Business 2018* team members visited 26 economies to verify data and recruit respondents. The data from questionnaires are subjected to numerous rounds of verification, leading to revisions or expansions of the information collected.

The Doing Business methodology offers several advantages. It is transparent, using factual information about what laws and regulations say and allowing multiple interactions with local respondents to clarify potential misinterpretations of questions. Having representative samples of respondents is not an issue; Doing Business is not a statistical survey, and the texts of the relevant laws and regulations are collected and answers checked for accuracy. The methodology is easily replicable, so data can be collected in a large sample of economies. Because standard assumptions are used in the data collection, comparisons and benchmarks are valid across economies. Finally, the data not only highlight the extent of specific regulatory obstacles to business but also identify their source and point to what might be reformed. Doing Business 2018 has no major methodological change at the indicators level.





| TABLE 8.1 Topics and economies covered by each <i>Doing Business</i> report |         |         |         |         |         |         |         |         |         |         |         |         |         |         |         |
|---|---------|---------|---------|---------|---------|---------|---------|---------|---------|---------|---------|---------|---------|---------|---------|
| Торіс   | DB 2004 | DB 2005 | DB 2006 | DB 2007 | DB 2008 | DB 2009 | DB 2010 | DB 2011 | DB 2012 | DB 2013 | DB 2014 | DB 2015 | DB 2016 | DB 2017 | DB 2018 |
| Getting<br>electricity  |         |         |         |         |         |         |         |         |         |         |         |         |         |         |         |
| Dealing with construction permits   |         |         |         |         |         |         |         |         |         |         |         |         |         |         |         |
| Trading across<br>borders   |         |         |         |         |         |         |         |         |         |         |         |         |         |         |         |
| Paying<br>taxes   |         |         |         |         |         |         |         |         |         |         |         |         |         |         |         |
| Protecting minority investors   |         |         |         |         |         |         |         |         |         |         |         |         |         |         |         |
| Registering property  |         |         |         |         |         |         |         |         |         |         |         |         |         |         |         |
| Getting<br>credit   |         |         |         |         |         |         |         |         |         |         |         |         |         |         |         |
| Resolving insolvency  |         |         |         |         |         |         |         |         |         |         |         |         |         |         |         |
| Enforcing contracts   |         |         |         |         |         |         |         |         |         |         |         |         |         |         |         |
| Labor market regulation   |         |         |         |         |         |         |         |         |         |         |         |         |         |         |         |
| Starting<br>a business  |         |         |         |         |         |         |         |         |         |         |         |         |         |         |         |
| Number of economies   | 133     | 145     | 155     | 175     | 178     | 181     | 183     | 183     | 183     | 185     | 189     | 189     | 189     | 190     | 190     |

Note: Data for the economies added to the sample each year are back-calculated to the previous year. The exceptions are Kosovo and Montenegro, which were added to the sample after they became members of the World Bank Group. Eleven cities (though no additional economies) were added to the sample starting in *Doing Business 2015*. The data for all sets of indicators in *Doing Business 2018* are for June 2017.<sup>1</sup>

#### LIMITS TO WHAT IS MEASURED

The *Doing Business* methodology has five limitations that should be considered

when interpreting the data. First, for most economies the collected data refer to businesses in the largest business city (which in some economies differs from the capital) and may not be representative of regulation in other parts

| TABLE 8.2         How many experts does Doing Business consult? |             |   |     |    |  |  |  |
|---|-------------|---|-----|----|--|--|--|
|   |             | Economies with given number<br>of respondents (%) |     |    |  |  |  |
| Indicator set   | Respondents | 1–2   | 3–5 | 6+ |  |  |  |
| Starting a business   | 2,235       | 10  | 22  | 68 |  |  |  |
| Dealing with construction permits                               | 1,316       | 14 41   |     | 45 |  |  |  |
| Getting electricity   | 1,121       | 17  | 42  | 41 |  |  |  |
| Registering property  | 1,282       | 20  | 35  | 45 |  |  |  |
| Getting credit  | 1,764       | 7   | 26  | 67 |  |  |  |
| Protecting minority investors                                   | 1,450       | 16  | 36  | 48 |  |  |  |
| Paying taxes  | 1,685       | 8   | 29  | 63 |  |  |  |
| Enforcing contracts   | 1,412       | 14  | 41  | 45 |  |  |  |
| Trading across borders  | 1,259       | 18  | 41  | 41 |  |  |  |
| Resolving insolvency  | 1,325       | 19  | 35  | 46 |  |  |  |
| Labor market regulation   | 1,230       | 17  | 37  | 46 |  |  |  |
| Total   | 16,079      | 15  | 35  | 50 |  |  |  |

of the economy. (The exceptions are 11 economies which had a population of more than 100 million in 2013, where Doing Business now also collects data for the second largest business city.)<sup>2</sup> To address this limitation, subnational Doing Business indicators were created (box 8.1). Second, the data often focus on a specific business form-generally a limited liability company (or its legal equivalent) of a specified size—and may not be representative of the regulation on other businesses (for example, sole proprietorships). Third, transactions described in a standardized case scenario refer to a specific set of issues and may not represent the full set of issues that a business encounters. Fourth, the measures of time involve an element of judgment by the expert respondents. When sources indicate different estimates, the time indicators reported in Doing Business represent the median values of several responses given under the assumptions of the standardized case.

### BOX 8.1 Benchmarking regulation and learning from good practices at the local level: the relevance of subnational *Doing Business* studies

Policy makers are increasingly interested in how the business environment differs between locations within the same economy. Substantial differences between locations that share the same legal and regulatory framework can be revealing: local officials find it hard to explain why doing business is more difficult in their jurisdiction than in a neighboring one. By expanding the *Doing Business* analysis beyond an economy's largest business city, subnational *Doing Business* studies (which are undertaken at the request of governments) capture these differences at the local level, allowing policy makers to effectively target bottlenecks and improve the business environment across their economy.

Subnational studies show that there can be substantial variation in regulations or in the implementation of national laws across locations within an economy (as in Kazakhstan, for example). Similarly, there can be variations within locations across economies (as in Bulgaria, Hungary and Romania). Some economies experience more variation than others. A study completed in 2017 benchmarking five different provinces in Afghanistan, for example, showed that dealing with construction permits takes as few as 96 days in Kandahar but almost four times as long in Kabul. Similarly, registering a property transfer takes 75 days in Kandahar, but more than three times as long in Kabul.

What is the main lesson? Afghan policy makers do not have to look very far to improve business processes in Kabul. Reforming legislation is not always necessary. In some cases, the answer may be a staffing increase or a reduction in the paperwork required. Looking at how processes work in other locations—in this case, Kandahar—can assist policy makers in replicating these good practices.

Furthermore, because the data produced by subnational *Doing Business* studies are comparable across locations within an economy and internationally, policy makers can benchmark their results both locally and globally. This allows them to see how their overall performance in *Doing Business* would improve if the largest business city were to adopt all of the good practices documented within their borders. Six economies completed subnational studies in 2017: Afghanistan (five locations), Colombia (32 locations), three EU member states (22 cities in Bulgaria, Hungary and Romania) and Kazakhstan (eight locations). These studies show that if the latter four economies were to adopt local good practices across the getting electricity indicators, for example, their overall performance on the indicators would improve.

Subnational studies cover all regions of the world and economies of varying income levels, including fragile and conflict-affected states such as Afghanistan, which completed a subnational *Doing Business* study in 2017 (see map). Ongoing studies include those in Nigeria (36 states and the Federal Capital Territory of Abuja) and four EU member states (Croatia, the Czech Republic, Portugal and the Slovak Republic). Since 2005 subnational reports have covered 485 locations in 71 economies. Seventeen economies—including the Arab Republic of Egypt, Mexico, Nigeria, the Philippines and the Russian Federation—have undertaken two or more rounds of subnational data collection to measure progress over time.

 Big circles
 A circles on Condition

 Big circles
 A circles on Condition

 Big circles
 B circles

 Big circles
 B circles

 Big circles
 <t

#### Subnational studies cover a large number of cities across all regions of the world

Note: Subnational reports are available on the Doing Business website at http://www.doingbusiness.org/subnational.

Source: Subnational Doing Business database.

#### Economy characteristics

#### Gross national income per capita

Doing Business 2018 reports 2016 income per capita as published in the World Bank's World Development Indicators 2017. Income is calculated using the Atlas method (in current U.S. dollars). For cost indicators expressed as a percentage of income per capita, 2016 gross national income (GNI) per capita in current U.S. dollars is used as the denominator. GNI data based on the Atlas method were not available for Bahrain; Brunei Darussalam; Djibouti; Eritrea; the Islamic Republic of Iran; Kuwait; Libya; Myanmar; Oman; Papua New Guinea; Puerto Rico (territory of the United States); Qatar; San Marino; Somalia; South Sudan; the Syrian Arab Republic; Taiwan, China; Timor-Leste; Vanuatu; and República Bolivariana de Venezuela. In these cases, GDP or GNP per capita data and growth rates from other sources, such as the International Monetary Fund's World Economic Outlook database and the Economist Intelligence Unit, were used.

#### Region and income group

Doing Business uses the World Bank regional and income group classifications, available at https://datahelpdesk.worldbank .org/knowledgebase/articles/906519. Regional averages presented in figures and tables in the Doing Business report include economies from all income groups (low, lower middle, upper middle and high income), though high-income OECD economies are assigned the "regional" classification OECD high income.

#### Population

Doing Business 2018 reports midyear 2016 population statistics as published in the World Bank's World Development Indicators 2017.

Finally, the methodology assumes that a business has full information on what is required and does not waste time when completing procedures. In practice, completing a procedure may take longer if the business lacks information or is unable to follow up promptly. Alternatively, the business may choose to disregard some burdensome procedures. For both reasons the time delays reported in *Doing Business 2018* would differ from the recollection of entrepreneurs reported in the World Bank Enterprise Surveys or other firm-level surveys.

#### DATA CHALLENGES AND REVISIONS

Most laws and regulations underlying the *Doing Business* data are available on the *Doing Business* website at http:// www.doingbusiness.org. All the sample questionnaires and the details underlying the indicators are also published on the website. Questions on the methodology and challenges to data can be submitted through email at rru@worldbank.org.

*Doing Business* publishes 24,120 indicators (120 indicators per economy) each year. To create these indicators, the team measures

more than 118,000 data points, each of which is made available on the *Doing Business* website. Historical data for each indicator and economy are available on the website, beginning with the first year the indicator or economy was included in the report. To provide a comparable time series for research, the data set is back-calculated to adjust for changes in methodology and any revisions in data due to corrections. The website also makes available all original data sets used for background papers. The correction rate between *Doing Business 2017* and *Doing Business 2018* is 8.8%.<sup>3</sup>

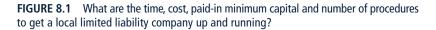
Governments submit queries on the data and provide new information to *Doing Business*. During the *Doing Business 2018* production cycle the team received 181 such queries from governments. In addition, the team held multiple video conferences with government representatives in 65 economies and in-person meetings with government representatives from 44 economies.

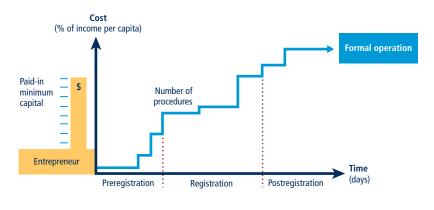
#### **STARTING A BUSINESS**

*Doing Business* records all procedures officially required, or commonly done in practice, for an entrepreneur to start up and

formally operate an industrial or commercial business, as well as the time and cost to complete these procedures and the paid-in minimum capital requirement (figure 8.1). These procedures include the processes entrepreneurs undergo when obtaining all necessary approvals, licenses, permits and completing any required notifications, verifications or inscriptions for the company and employees with relevant authorities. The ranking of economies on the ease of starting a business is determined by sorting their distance to frontier scores for starting a business. These scores are the simple average of the distance to frontier scores for each of the component indicators (figure 8.2). The distance to frontier score shows the distance of an economy to the "frontier," which is derived from the most efficient practice or highest score achieved on each indicator.

Two types of local limited liability companies are considered under the starting a business methodology. They are identical in all aspects, except that one company is owned by five married women and other by five married men. The distance to frontier score for each indicator is the average of the scores obtained for each of the component indicators for both of these standardized companies.

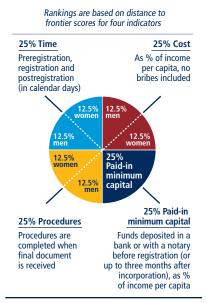




After a study of laws, regulations and publicly available information on business entry, a detailed list of procedures is developed, along with the time and cost to comply with each procedure under normal circumstances and the paid-in minimum capital requirement. Subsequently, local incorporation lawyers, notaries and government officials review and verify the data.

Information is also collected on the sequence in which procedures are to

#### FIGURE 8.2 Starting a business: getting a local limited liability company up and running



be completed and whether procedures may be carried out simultaneously. It is assumed that any required information is readily available and that the entrepreneur will pay no bribes. If answers by local experts differ, inquiries continue until the data are reconciled.

To make the data comparable across economies, several assumptions about the businesses and the procedures are used.

#### Assumptions about the business The business:

- Is a limited liability company (or its legal equivalent). If there is more than one type of limited liability company in the economy, the limited liability form most common among domestic firms is chosen. Information on the most common form is obtained from incorporation lawyers or the statistical office.
- Operates in the economy's largest business city. For 11 economies the data are also collected for the second largest business city (table 8A.1 at the end of the data notes).
- Is 100% domestically owned and has five owners, none of whom is a legal entity.
- Has start-up capital of 10 times income per capita.
- Performs general industrial or commercial activities, such as the

production or sale to the public of goods or services. The business does not perform foreign trade activities and does not handle products subject to a special tax regime, for example, liquor or tobacco. It is not using heavily polluting production processes.

- Leases the commercial plant or offices and is not a proprietor of real estate.
- The amount of the annual lease for the office space is equivalent to one income per capita.
- The size of the entire office space is approximately 929 square meters (10,000 square feet).
- Does not qualify for investment incentives or any special benefits.
- Has at least 10 and up to 50 employees one month after the commencement of operations, all of them domestic nationals.
- Has a turnover of at least 100 times income per capita.
- Has a company deed that is 10 pages long.

#### The owners:

- Have reached the legal age of majority and are capable of making decisions as an adult. If there is no legal age of majority, they are assumed to be 30 years old.
- Are sane, competent, in good health and have no criminal record.
- Are married, the marriage is monogamous and registered with the authorities.
- Where the answer differs according to the legal system applicable to the woman or man in question (as may be the case in economies where there is legal plurality), the answer used will be the one that applies to the majority of the population.

#### **Procedures**

A procedure is defined as any interaction of the company founders with external parties (for example, government agencies, lawyers, auditors or notaries) or spouses (if legally required). Interactions between company founders or company officers and employees are not counted as procedures. Procedures that must be completed in the same building but in different offices or at different counters are counted as separate procedures. If founders have to visit the same office several times for different sequential procedures, each is counted separately. The founders are assumed to complete all procedures themselves, without middlemen, facilitators, accountants or lawyers, unless the use of such a third party is mandated by law or solicited by the majority of entrepreneurs. If the services of professionals are required, procedures conducted by such professionals on behalf of the company are counted as separate procedures. Each electronic procedure is counted as a separate procedure. Approvals from spouses to own a business or leave the home are considered procedures if required by law or if by failing to obtain such approval the spouse will suffer consequences under the law, such as the loss of right to financial maintenance. Obtaining permissions only required by one gender for company registration and operation, or getting additional documents only required by one gender for a national identification card are considered additional procedures. In that case, only procedures required for one spouse but not the other are counted. Both pre- and postincorporation procedures that are officially required or commonly done in practice for an entrepreneur to formally operate a business are recorded (table 8.3).

Procedures required for official correspondence or transactions with public agencies are also included. For example, if a company seal or stamp is required on official documents, such as tax declarations, obtaining the seal or stamp is counted. Similarly, if a company must open a bank account in order to complete any subsequent procedure -such as registering for value added tax or showing proof of minimum capital deposit-this transaction is included as a procedure. Shortcuts are counted only if they fulfill four criteria: they are legal, they are available to the general public, they are used by the majority of companies, and avoiding them causes delays.

Only procedures required for all businesses are included. Industry-specific procedures are excluded. For example, procedures to comply with environmental regulations are included only when they apply to all businesses conducting general commercial or industrial activities. Procedures that the company undergoes to connect to electricity, water, gas and waste disposal services are not included in the starting a business indicators.

#### Time

Time is recorded in calendar days. The measure captures the median duration that incorporation lawyers or notaries indicate is necessary in practice to complete a procedure with minimum follow-up with government agencies and no unofficial payments. It is assumed that the minimum time required for each procedure is one day, except for procedures that can be fully completed online, for which the minimum time required is recorded as half a day. Although procedures may take place simultaneously, they cannot start on the same day (that is, simultaneous procedures start on consecutive days). A registration process is considered completed once the company has received the final incorporation document or can officially commence business operations. If a procedure can be accelerated legally for an additional cost, the fastest procedure is chosen if that option is more beneficial to the economy's distance to frontier score. When obtaining a spouse's approval, it is assumed that permission is granted at no additional cost unless the permission needs to be notarized. It is assumed that the entrepreneur does not waste time and commits to completing each remaining procedure without delay. The time that the entrepreneur spends on gathering information is not measured. It is assumed that the entrepreneur is aware of all entry requirements and their sequence from the beginning but has had no prior contact with any of the officials involved.

#### Cost

Cost is recorded as a percentage of the economy's income per capita. It includes

### TABLE 8.3 What do the starting a business indicators measure?

### Procedures to legally start and formally operate a company (number)

Preregistration (for example, name verification or reservation, notarization)

Registration in the economy's largest business city<sup>a</sup>

Postregistration (for example, social security registration, company seal)

Obtaining approval from spouse to start a business or to leave the home to register the company

Obtaining any gender specific document for company registration and operation or national identification card

Time required to complete each procedure (calendar days)

Does not include time spent gathering information

Each procedure starts on a separate day (two procedures cannot start on the same day) though procedures that can be fully completed online are an exception to this rule

Registration process considered completed once final incorporation document is received or company can officially start operating

No prior contact with officials takes place

Cost required to complete each procedure (% of income per capita)

Official costs only, no bribes

No professional fees unless services required by law or commonly used in practice

### Paid-in minimum capital (% of income per capita)

Funds deposited in a bank or with a third party (for example a notary) before registration or up to three months after incorporation

 a. For 11 economies the data are also collected for the second largest business city

all official fees and fees for legal or professional services if such services are required by law or commonly used in practice. Fees for purchasing and legalizing company books are included if these transactions are required by law. Although value added tax registration can be counted as a separate procedure, value added tax is not part of the incorporation cost. The company law, the commercial code and specific regulations and fee schedules are used as sources for calculating costs. In the absence of fee schedules, a government officer's estimate is taken as an official source. In the absence of a government officer's

estimate, estimates by incorporation experts are used. If several incorporation experts provide different estimates, the median reported value is applied. In all cases the cost excludes bribes.

#### Paid-in minimum capital

The paid-in minimum capital requirement reflects the amount that the entrepreneur needs to deposit in a bank or with a third-party (for example, a notary) before registration or up to three months after incorporation. It is recorded as a percentage of the economy's income per capita. The amount is typically specified in the commercial code or the company law. The legal provision needs to be adopted, enforced and fully implemented. Any legal limitation of the company's operations or decisions related to the payment of the minimum capital requirement is recorded. In case the legal minimum capital is provided per share, it is multiplied by the number of shareholders owning the company. Many economies require minimum capital but allow businesses to pay only a part of it before registration, with the rest to be paid after the first year of operation. In Turkey in June 2017, for example, the minimum capital requirement was 10,000 Turkish liras, of which one-fourth needed to be paid before registration. The paid-in minimum capital recorded for Turkey is therefore 2,500 Turkish liras, or 7.8% of income per capita.

#### REFORMS

The starting a business indicator set tracks changes related to the ease of incorporating and operating a limited liability company every year. Depending on the impact on the data, certain changes are classified as reforms and listed in the summaries of *Doing Business* reforms in 2016/2017 section of the report in order to acknowledge the implementation of significant changes. Reforms are divided into two types: those that make it easier to do business and those changes that make it more difficult to do business. The starting a business indicator set uses one criterion to recognize a reform.

The aggregate gap on the overall distance to frontier of the indicator set is used to assess the impact of data changes. Any data update that leads to a change of 2% or more on the distance to frontier gap is classified as a reform (for more details, see the chapter on the distance to frontier and ease of doing business ranking). For example, if the implementation of a new one-stop shop for company registration reduces time and procedures in a way that the overall gap decreases by 2% or more, the change is classified as a reform. On the contrary, minor fee updates or other small changes in the indicators that have an aggregate impact of less than 2% on the gap are not classified as a reform, but the data is updated accordingly.

The data details on starting a business can be found for each economy at http://www .doingbusiness.org. This methodology was developed by Djankov and others (2002) and is adopted here with minor changes.

#### DEALING WITH CONSTRUCTION PERMITS

Doing Business records all procedures required for a business in the construction industry to build a warehouse, along with the time and cost to complete each procedure. In addition, Doing Business measures the building quality control index, evaluating the quality of building regulations, the strength of quality control and safety mechanisms, liability and insurance regimes, and professional certification requirements. Information is collected through a questionnaire administered to experts in construction licensing, including architects, civil engineers, construction lawyers, construction firms, utility service providers, and public officials who deal with building regulations, including approvals, permit issuance, and inspections.

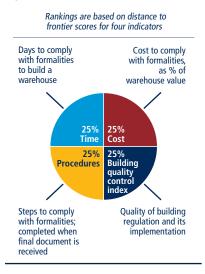
The ranking of economies on the ease of dealing with construction permits is determined by sorting their distance to frontier scores for dealing with construction permits. These scores are the simple average of the distance to frontier scores for each of the component indicators (figure 8.3).

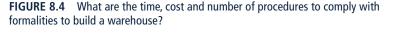
#### EFFICIENCY OF CONSTRUCTION PERMITTING

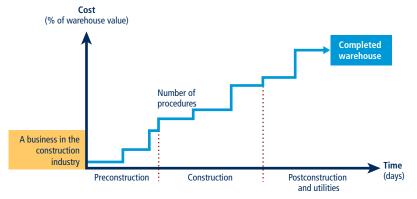
Doing Business divides the process of building a warehouse into distinct procedures in the questionnaire and solicits data for calculating the time and cost to complete each procedure (figure 8.4). These procedures include, but are not limited to:

- Obtaining all plans and surveys required by the architect and the engineer to start the design of the building plans (for example, topographical surveys, location maps or soil tests).
- Obtaining and submitting all relevant project-specific documents (for example, building plans, site maps and certificates of urbanism) to the authorities.
- Hiring external third-party supervisors, consultants, engineers or inspectors (if necessary).
- Obtaining all necessary clearances, licenses, permits and certificates.

# **FIGURE 8.3** Dealing with construction permits: efficiency and quality of building regulation







- Submitting all required notifications for the start and end of construction and for inspections.
- Requesting and receiving all necessary inspections (unless completed by a hired private, third-party inspector).

Doing Business also records procedures for obtaining connections for water and sewerage. Procedures necessary to register the warehouse so that it can be used as collateral or transferred to another entity are also counted.

To make the data comparable across economies, several assumptions about the construction company, the warehouse project and the utility connections are used.

## Assumptions about the construction company

The construction company (BuildCo):

- Is a limited liability company (or its legal equivalent).
- Operates in the economy's largest business city. For 11 economies the data are also collected for the second largest business city (table 8A.1).
- Is 100% domestically and privately owned.
- Has five owners, none of whom is legal entity.
- Is fully licensed and insured to carry out construction projects, such as building warehouses.

- Has 60 builders and other employees, all of them nationals with the technical expertise and professional experience necessary to obtain construction permits and approvals.
- Has a licensed architect and a licensed engineer, both registered with the local association of architects or engineers, where applicable. BuildCo is not assumed to have any other employees who are technical or licensed specialists, such as geological or topographical experts.
- Has paid all taxes and taken out all necessary insurance applicable to its general business activity (for example, accidental insurance for construction workers and third-person liability).
- Owns the land on which the warehouse will be built and will sell the warehouse upon its completion.

## Assumptions about the warehouse

The warehouse:

- Will be used for general storage activities, such as storage of books or stationery. The warehouse will not be used for any goods requiring special conditions, such as food, chemicals, or pharmaceuticals.
- Will have two stories, both above ground, with a total constructed area of approximately 1,300.6 square meters (14,000 square feet). Each floor will be 3 meters (9 feet, 10 inches) high.

- Will have road access and be located in the periurban area of the economy's largest business city (that is, on the fringes of the city but still within its official limits). For 11 economies the data are also collected for the second largest business city.
- Will not be located in a special economic or industrial zone.
- Will be located on a land plot of approximately 929 square meters (10,000 square feet) that is 100% owned by BuildCo and is accurately registered in the cadastre and land registry where freehold titles exist. However, when the land is owned by the government and leased by BuildCo., it is assumed that BuildCo. will register the land in the cadastre or land registry or both, whichever is applicable, at the completion of the warehouse.
- Is valued at 50 times income per capita.
- Will be a new construction (with no previous construction on the land), with no trees, natural water sources, natural reserves, or historical monuments of any kind on the plot.
- Will have complete architectural and technical plans prepared by a licensed architect and a licensed engineer. If preparation of the plans requires such steps as obtaining further documentation or getting prior approvals from external agencies, these are counted as procedures.
- Will include all technical equipment required to be fully operational.
- Will take 30 weeks to construct (excluding all delays due to administrative and regulatory requirements).

## Assumptions about the utility connections

The water and sewerage connections:

Will be 150 meters (492 feet) from the existing water source and sewer tap. If there is no water delivery infrastructure in the economy, a borehole will be dug. If there is no sewerage infrastructure, a septic tank in the smallest size available will be installed or built.

- Will not require water for fire protection reasons; a fire extinguishing system (dry system) will be used instead. If a wet fire protection system is required by law, it is assumed that the water demand specified below also covers the water needed for fire protection.
- Will have an average water use of 662 liters (175 gallons) a day and an average wastewater flow of 568 liters (150 gallons) a day. Will have a peak water use of 1,325 liters (350 gallons) a day and a peak wastewater flow of 1,136 liters (300 gallons) a day.
- Will have a constant level of water demand and wastewater flow throughout the year.
- Connection pipes will be 1 inch in diameter for water and 4 inches in diameter for sewerage.

#### **Procedures**

A procedure is any interaction of the building company's employees, managers, or any party acting on behalf of the company with external parties, including government agencies, notaries, the land registry, the cadastre, utility companies, and public inspectors-and the hiring of external private inspectors and technical experts where needed. Interactions between company employees, such as development of the warehouse plans and inspections by the in-house engineer, are not counted as procedures. However, interactions with external parties that are required for the architect to prepare the plans and drawings (such as obtaining topographic or geological surveys), or to have such documents approved or stamped by external parties, are counted as procedures. Procedures that the company undergoes to connect the warehouse to water and sewerage are included. All procedures that are legally required and that are done in practice by the majority of companies to build a warehouse are counted, even if they may be avoided in exceptional cases. This includes obtaining technical conditions for electricity or clearance of the electrical plans only if they are required to obtain a building permit (table 8.4).

#### Time

Time is recorded in calendar days. The measure captures the median duration that local experts indicate is necessary to complete a procedure in practice. It is assumed that the minimum time required for each procedure is one day, except for procedures that can be fully completed online, for which the time required is recorded as half a day. Although procedures may take place simultaneously, they cannot start on the same day (that is, simultaneous procedures start on consecutive days), again with the exception of procedures that can be fully completed online. If a procedure can be accelerated legally for an additional cost, the fastest procedure is chosen if that option is more beneficial to the economy's distance to frontier score. It is assumed that BuildCo does not waste time and commits to completing each remaining procedure without delay. The time that BuildCo spends on gathering information is not taken into account. It is assumed that BuildCo follows all building requirements and their sequence as required.

#### Cost

Cost is recorded as a percentage of the warehouse value (assumed to be 50 times income per capita). Only official costs are recorded. All fees associated with completing the procedures to legally build a warehouse are recorded, including those associated with obtaining land use approvals and preconstruction design clearances; receiving inspections before, during and after construction; obtaining utility connections; and registering the warehouse at the property registry. Nonrecurring taxes required for the completion of the warehouse project are also recorded. Sales taxes (such as value added tax) or capital gains taxes are not recorded. Nor are deposits that must be paid up front and are later refunded. The building code, information from local experts, and specific regulations and fee schedules are used as sources for costs. If several local partners provide different estimates, the median reported value is used.

TABLE 8.4 What do the indicators on the efficiency of construction permitting measure?

### Procedures to legally build a warehouse (number)

Submitting all relevant documents and obtaining all necessary clearances, licenses, permits and certificates

Submitting all required notifications and receiving all necessary inspections

Obtaining utility connections for water and sewerage

Registering the warehouse after its completion (if required for use as collateral or for transfer of the warehouse)

Time required to complete each procedure (calendar days)

Does not include time spent gathering information

Each procedure starts on a separate day though procedures that can be fully completed online are an exception to this rule

Procedure is considered completed once final document is received

No prior contact with officials

Cost required to complete each procedure (% of warehouse value)

Official costs only, no bribes

#### **BUILDING QUALITY CONTROL**

The building quality control index is based on six indices—the quality of building regulations, quality control before, during and after construction, liability and insurance regimes, and professional certifications indices (table 8.5). The indicator is based on the same case study assumptions as the measures of efficiency.

### Quality of building regulations index

The quality of building regulations index has two components:

Whether building regulations are easily accessible. A score of 1 is assigned if building regulations (including the building code) or regulations dealing with construction permits are available on a website that is updated as new regulations are passed; 0.5 if the building regulations are available free of charge (or for a nominal fee) at the relevant permit-issuing authority; 0 if

### TABLE 8.5 What do the indicators on building quality control measure?

#### Quality of building regulations index (0–2)

Accessibility of building regulations (0–1)

Clarity of requirements for obtaining a building permit (0-1)

### Quality control before construction index (0-1)

Whether licensed or technical experts approve building plans (0–1)

Quality control during construction index (0-3)

Types of inspections legally mandated during construction (0–2)  $\,$ 

Implementation of legally mandated inspections in practice (0-1)

Quality control after construction index (0–3)

Final inspection legally mandated after construction (0-2)

Implementation of legally mandated final inspection in practice (0-1)

#### Liability and insurance regimes index (0-2)

Parties held legally liable for structural flaws after building occupancy (0-1)

Parties legally mandated to obtain insurance to cover structural flaws after building occupancy or insurance is commonly obtained in practice (0-1)

#### Professional certifications index (0-4)

Qualification requirements for individual who approves building plans (0–2)

Qualification requirements for individual who supervises construction or conducts inspections (0–2)

#### Building quality control index (0-15)

Sum of the quality of building regulations, quality control before construction, quality control during construction, quality control after construction, liability and insurance regimes, and professional certifications indices

the building regulations must be purchased or if they are not made easily accessible anywhere.

Whether the requirements for obtaining a building permit are clearly specified. A score of 1 is assigned if the building regulations (including the building code) or any accessible website, brochure, or pamphlet clearly specifies the list of required documents to submit, the fees to be paid, and all required preapprovals of the drawings (example: electrical, water and sewerage, environmental) or plans by the relevant agencies; 0 if none of these sources specify any of these requirements or if these sources specify fewer than the three requirements mentioned above.

The index ranges from 0 to 2, with higher values indicating clearer and more transparent building regulations. In New Zealand, for example, all relevant legislation can be found on an official government website (a score of 1). The legislation specifies the list of required documents to submit, the fees to be paid, and all required preapprovals of the drawings or plans by the relevant agencies (a score of 1). Adding these numbers gives New Zealand a score of 2 on the quality of building regulations index.

#### Quality control before construction index

The quality control before construction index has one component:

 Whether by law, a licensed architect or licensed engineer is part of the committee or team that reviews and approves building permit applications and whether that person has the authority to refuse an application if the plans are not in conformity with regulations. A score of 1 is assigned if the national association of architects or engineers (or its equivalent) must review the building plans, if an independent firm or expert who is a licensed architect or engineer must review the plans, if the architect or engineer who prepared the plans must submit an attestation to the permit-issuing authority stating that the plans are in compliance with the building regulations or if a licensed architect or engineer is part of the committee or team that approves the plans at the relevant permit-issuing authority; 0 if no licensed architect or engineer is involved in the review of the plans to ensure their compliance with building regulations.

The index ranges from 0 to 1, with higher values indicating better quality control in the review of the building plans. In

Rwanda, for example, the city hall in Kigali must review the building permit application, including the plans and drawings, and both a licensed architect and a licensed engineer are part of the team that reviews the plans and drawings. Rwanda therefore receives a score of 1 on the quality control before construction index.

### Quality control during construction index

The quality control during construction index has two components:

- Whether inspections are mandated by law during the construction process. A score of 2 is assigned if (i) a government agency is legally mandated to conduct technical inspections at different stages during the construction or an in-house engineer (that is, an employee of the building company), an external supervising engineer or firm is legally mandated to conduct technical inspections at different stages during the construction of the building and is required to submit a detailed inspections report at the completion of the construction; and (ii) it is legally mandated to conduct risk-based inspections. A score of 1 is assigned if a government agency is legally mandated to conduct only technical inspections at different stages during the construction or if an in-house engineer (that is, an employee of the building company). an external supervising engineer or an external inspections firm is legally mandated to conduct technical inspections at different stages during the construction of the building and is required to submit a detailed inspections report at the completion of the construction. A score of 0 is assigned if a government agency is legally mandated to conduct unscheduled inspections, or if no technical inspections are mandated by law.
- Whether inspections during construction are implemented in practice.
   A score of 1 is assigned if the legally mandated inspections during construction always occur in practice; 0

if the legally mandated inspections do not occur in practice, if the inspections occur most of the time but not always, if inspections are not mandated by law regardless of whether they commonly occur in practice.

The index ranges from 0 to 3, with higher values indicating better quality control during the construction process. In Antigua and Barbuda, for example, the Development Control Authority is legally mandated to conduct phased inspections under the Physical Planning Act of 2003 (a score of 1). However, the Development Control Authority rarely conducts these inspections in practice (a score of 0). Adding these numbers gives Antigua and Barbuda a score of 1 on the quality control during construction index.

### Quality control after construction index

The quality control after construction index has two components:

- Whether a final inspection is mandated by law in order to verify that the building was built in compliance with the approved plans and existing building regulations. A score of 2 is assigned if an in-house supervising engineer (that is, an employee of the building company), an external supervising engineer or an external inspections firm is legally mandated to verify that the building has been built in accordance with the approved plans and existing building regulations, or if a government agency is legally mandated to conduct a final inspection upon completion of the building; 0 if no final inspection is mandated by law after construction and no third party is required to verify that the building has been built in accordance with the approved plans and existing building regulations.
- Whether the final inspection is implemented in practice. A score of 1 is assigned if the legally mandated final inspection after construction always occurs in practice or if a supervising engineer or firm attests that the building has been built in accordance

with the approved plans and existing building regulations; O if the legally mandated final inspection does not occur in practice, if the legally mandated final inspection occurs most of the time but not always, or if a final inspection is not mandated by law regardless of whether or not it commonly occurs in practice.

The index ranges from 0 to 3, with higher values indicating better quality control after the construction process. In Haiti, for example, the Municipality of Port-au-Prince is legally mandated to conduct a final inspection under the National Building Code of 2012 (a score of 2). However, the final inspection does not occur in practice (a score of 0). Adding these numbers gives Haiti a score of 2 on the quality control after construction index.

## Liability and insurance regimes index

The liability and insurance regimes index has two components:

- Whether any parties involved in the construction process are held legally liable for latent defects such as structural flaws or problems in the building once it is in use. A score of 1 is assigned if at least two of the following parties are held legally liable for structural flaws or problems in the building once it is in use: the architect or engineer who designed the plans for the building, the professional or agency that conducted technical inspections, or the construction company; 0.5 if only one of the parties is held legally liable for structural flaws or problems in the building once it is in use; 0 if no party is held legally liable for structural flaws or problems in the building once it is in use, if the project owner or investor is the only party held liable, if liability is determined in court, or if liability is stipulated in a contract.
- Whether any parties involved in the construction process is legally required to obtain a latent defect liability—or decennial (10 years)

liability-insurance policy to cover possible structural flaws or problems in the building once it is in use. A score of 1 is assigned if the architect or engineer who designed the plans for the building, the professional or agency that conducted the technical inspections, the construction company, or the project owner or investor is required by law to obtain either a decennial liability insurance policy or a latent defect liability insurance to cover possible structural flaws or problems in the building once it is in use or if a decennial liability insurance policy or a latent defect liability insurance is commonly obtained in practice by the majority of any of these parties even if not required by law. A score of 0 is assigned if no party is required by law to obtain either a decennial liability insurance or a latent defect liability insurance and such insurance is not commonly obtained in practice by any party, if the requirement to obtain an insurance policy is stipulated in a contract, if any party must obtain a professional insurance or an all risk insurance to cover the safety of workers or any other defects during construction but not a decennial liability insurance or a latent defect liability insurance that would cover defects after the building is in use, or if any party is required to pay for any damages caused on their own without having to obtain an insurance policy.

The index ranges from 0 to 2, with higher values indicating more stringent latent defect liability and insurance regimes. In Madagascar, for example, under article 1792 of the Civil Code both the architect who designed the plans and the construction company are legally held liable for latent defects for a period of 10 years after the completion of the building (a score of 1). However, there is no legal requirement for any party to obtain a decennial liability insurance policy to cover structural defects, nor do most parties obtain such insurance in practice (a score of 0). Adding these numbers gives

Madagascar a score of 1 on the liability and insurance regimes index.

#### **Professional certifications index**

The professional certifications index has two components:

- The qualification requirements of the professional responsible for verifying that the architectural plans or drawings are in compliance with the building regulations. A score of 2 is assigned if national or state regulations mandate that the professional must have a minimum number of vears of practical experience, must have a university degree (a minimum of a bachelor's) in architecture or engineering, and must also either be a registered member of the national order (association) of architects or engineers or pass a qualification exam. A score of 1 is assigned if national or state regulations mandate that the professional must have a university degree (a minimum of a bachelor's) in architecture or engineering and must also either have a minimum number of years of practical experience or be a registered member of the national order (association) of architects or engineers or pass a qualification exam. A score of 0 is assigned if national or state regulations mandate that the professional must meet only one of the above requirements, if they mandate that the professional must meet two of the requirements but neither of the two is to have a university degree, or if no national or state regulation determines the professional's qualification requirements.
- The qualification requirements of the professional who conducts the technical inspections during construction. A score of 2 is assigned if national or state regulations mandate that the professional must have a minimum number of years of practical experience, must have a university degree (a minimum of a bachelor's) in engineering, and must also either be a registered member of the national

order of engineers or pass a qualification exam. A score of 1 is assigned if national or state regulations mandate that the professional must have a university degree (a minimum of a bachelor's) in engineering and must also either have a minimum number of years of practical experience or be a registered member of the national order (association) of engineers or pass a qualification exam. A score of 0 is assigned if national or state regulations mandate that the professional must meet only one of the requirements, if they mandate that the professional must meet two of the requirements but neither of the two is to have a university degree, or if no national or state regulation determines the professional's qualification requirements.

The index ranges from 0 to 4, with higher values indicating greater professional certification requirements. In Albania, for example, the professional conducting technical inspections during construction must have a minimum number of years of experience, a relevant university degree and must be a registered architect or engineer (a score of 2). However, the professional responsible for verifying that the architectural plans or drawings are in compliance with building regulations must only have a minimum number of vears of experience and a university degree in architecture or engineering (a score of 1). Adding these numbers gives Albania a score of 3 on the professional certifications index.

#### **Building quality control index**

The building quality control index is the sum of the scores on the quality of building regulations, quality control before construction, quality control during construction, quality control after construction, liability and insurance regimes, and professional certifications indices. The index ranges from 0 to 15, with higher values indicating better quality control and safety mechanisms in the construction regulatory system. If an economy issued no building permits between June 2016 and June 2017 or if the applicable building legislation in the economy is not being implemented, the economy receives a "no practice" mark on the procedures, time and cost indicators. In addition, a "no practice" economy receives a score of 0 on the building quality control index even if its legal framework includes provisions related to building quality control and safety mechanisms.

#### REFORMS

The dealing with construction permits indicator set tracks changes related to the efficiency and quality of construction permitting systems every year. Depending on the impact on the data certain changes are classified as reforms and listed in the summaries of Doing Business reforms in 2016/2017 section of the report in order to acknowledge the implementation of significant changes. Reforms are divided into two types: those that make it easier to do business and those changes that make it more difficult to do business. The dealing with construction permits indicator set uses only one criterion to recognize a reform.

The aggregate gap on the overall distance to frontier of the indicator set is used to assess the impact of data changes. Any data update that leads to a change of 2% or more on the distance to frontier gap is classified as a reform (for more details, see the chapter on the distance to frontier and ease of doing business ranking). For example, if the implementation of a new electronic permitting system reduces time in a way that the overall gap decreases by 2% or more, such a change is classified as a reform. On the contrary, minor fee updates or other smaller changes in the indicators that have an aggregate impact of less than 2% on the gap are not classified as a reform, but their impact is still reflected on the most updated indicators for this indicator set.

The data details on dealing with construction permits can be found for each economy at http://www.doingbusiness.org.

#### **GETTING ELECTRICITY**

Doing Business records all procedures required for a business to obtain a permanent electricity connection and supply for a standardized warehouse (figure 8.5). These procedures include applications and contracts with electricity utilities, all necessary inspections and clearances from the distribution utility and other agencies, and the external and final connection works. The questionnaire divides the process of getting an electricity connection into distinct procedures and solicits data for calculating the time and cost to complete each procedure.

In addition, Doing Business measures the reliability of supply and transparency of tariffs index (included in the aggregate distance to frontier score and ranking on the ease of doing business) and the price of electricity (omitted from these aggregate measures). The reliability of supply and transparency of tariffs index encompasses quantitative data on the duration and frequency of power outages as well as qualitative information on the mechanisms put in place by the utility for monitoring power outages and restoring power supply, the reporting relationship between the utility and the regulator for power outages, the transparency and accessibility of tariffs and whether the utility faces a financial deterrent aimed at

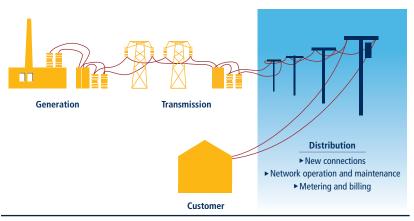
limiting outages (such as a requirement to compensate customers or pay fines when outages exceed a certain cap).

The ranking of economies on the ease of getting electricity is determined by sorting their distance to frontier scores for getting electricity. These scores are the simple average of the distance to frontier scores for all the component indicators except the price of electricity (figure 8.6).

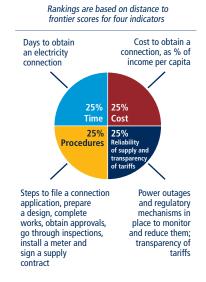
Data on the reliability of supply are collected from the electricity distribution utilities or regulators, depending upon the specific technical nature of the data. The rest of the information, including data on transparency of tariffs and procedures for obtaining electricity connection, are collected from all market players-the electricity distribution utility, electricity regulatory agencies and independent professionals such as electrical engineers. electrical contractors and construction companies. The distribution utility consulted is the one serving the area (or areas) where warehouses are most commonly located. If there is a choice of distribution utilities, the one serving the largest number of customers is selected.

To make the data comparable across economies, several assumptions about the warehouse, the electricity connection and the monthly consumption are used.

**FIGURE 8.5** *Doing Business* measures the connection process at the level of distribution utilities



### **FIGURE 8.6** Getting electricity: efficiency, reliability and transparency



*Note:* The price of electricity is measured but does not count for the rankings.

## Assumptions about the warehouse

The warehouse:

- Is owned by a local entrepreneur.
- Is located in the economy's largest business city. For 11 economies the data are also collected for the second largest business city (table 8A.1).
- Is located in an area where similar warehouses are typically located. In this area a new electricity connection is not eligible for a special investment promotion regime (offering special subsidization or faster service, for example).
- Is located in an area with no physical constraints. For example, the property is not near a railway.
- Is a new construction and is being connected to electricity for the first time.
- Has two stories, both above ground, with a total surface area of approximately 1,300.6 square meters (14,000 square feet). The plot of land on which it is built is 929 square meters (10,000 square feet).
- Is used for storage of goods.

## Assumptions about the electricity connection

The electricity connection:

- Is a permanent one.
- Is a three-phase, four-wire Y connection with a subscribed capacity of 140-kilo-volt-ampere (kVA) with a power factor of 1, when 1 kVA = 1 kilowatt (kW).
- Has a length of 150 meters. The connection is to either the low- or medium-voltage distribution network and is either overhead or underground, whichever is more common in the area where the warehouse is located.
- Requires works that involve the crossing of a 10-meter wide road (by excavation, overhead lines) but are all carried out on public land. There is no crossing of other owners' private property because the warehouse has access to a road.
- Includes only negligible length in the customer's private domain.
- Does not require work to install the internal wiring of the warehouse. This has already been completed up to and including the customer's service panel or switchboard and the meter base.

## Assumptions about the monthly consumption for March

- It is assumed that the warehouse operates 30 days a month from 9:00 a.m. to 5:00 p.m. (8 hours a day), with equipment utilized at 80% of capacity on average and that there are no electricity cuts (assumed for simplicity reasons).
- The monthly energy consumption is 26,880 kilowatt-hours (kWh); hourly consumption is 112 kWh.
- If multiple electricity suppliers exist, the warehouse is served by the cheapest supplier.
- Tariffs effective in March of the current year are used for calculation of the price of electricity for the warehouse. Although March has 31 days, for calculation purposes only 30 days are used.

#### Procedures

A procedure is defined as any interaction of the company's employees or its main electrician or electrical engineer (that is, the one who may have done the internal wiring) with external parties, such as the electricity distribution utility, electricity supply utilities, government agencies, electrical contractors and electrical firms. Interactions between company employees and steps related to the internal electrical wiring, such as the design and execution of the internal electrical installation plans, are not counted as procedures. Procedures that must be completed with the same utility but with different departments are counted as separate procedures (table 8.6).

The company's employees are assumed to complete all procedures themselves unless the use of a third party is mandated (for example, if an electrician registered with the utility is the only party allowed to submit an application). If the company can, but is not required to request the services of professionals (such as a private firm), procedures will be counted for each interaction commonly done in practice.

#### Time

Time is recorded in calendar days. The measure captures the median duration that the electricity utility and experts indicate is necessary in practice, rather than required by law, to complete a procedure with minimum follow-up and no extra payments. It is assumed that the minimum time required for each procedure is one day. Although procedures may take place simultaneously, they cannot start on the same day (that is, simultaneous procedures start on consecutive days). It is assumed that the company does not waste time and commits to completing each remaining procedure without delay. The time that the company spends on gathering information is not taken into account. It is assumed that the company is aware of all electricity connection requirements and their sequence from the beginning.

### TABLE 8.6 What do the getting electricity indicators measure?

Procedures to obtain an electricity connection (number)

Submitting all relevant documents and obtaining all necessary clearances and permits

Completing all required notifications and receiving all necessary inspections

Obtaining external installation works and possibly purchasing material for these works

Concluding any necessary supply contract and obtaining final supply

Time required to complete each procedure (calendar days)

Is at least one calendar day

Each procedure starts on a separate day

Does not include time spent gathering information

Reflects the time spent in practice, with little follow-up and no prior contact with officials

Cost required to complete each procedure (% of income per capita)

Official costs only, no bribes

Value added tax excluded

Reliability of supply and transparency of tariffs index (0–8)

Duration and frequency of power outages (0–3)

Tools to monitor power outages (0-1)

Tools to restore power supply (0-1)

Regulatory monitoring of utilities' performance (0-1)

Financial deterrents aimed at limiting outages (0-1)

Transparency and accessibility of tariffs (0-1)

Price of electricity (cents per kilowatt-hour)

Price based on monthly bill for commercial warehouse in case study

Note: While Doing Business measures the price of electricity, it does not include these data when calculating the distance to frontier score for getting electricity or the ranking on the ease of getting electricity.

#### Cost

Cost is recorded as a percentage of the economy's income per capita and is exclusive of value added tax. All the fees and costs associated with completing the procedures to connect a warehouse to electricity are recorded, including those related to obtaining clearances from government agencies, applying for the connection, receiving inspections of both the site and the internal wiring, purchasing material, getting the actual connection works and paying a security deposit. Information from local experts and specific regulations and fee schedules are used as sources. If several local partners provide different estimates, the median reported value is used. In all cases the cost excludes bribes.

#### Security deposit

Utilities may require security deposits as a guarantee against the possible failure of customers to pay their consumption bills. For this reason, the security deposit for a new customer is most often calculated as a function of the customer's estimated consumption.

Doing Business does not record the full amount of the security deposit. If the deposit is based on the customer's actual consumption, this basis is the one assumed in the case study. Rather than the full amount of the security deposit, Doing Business records the present value of the losses in interest earnings experienced by the customer because the utility holds the security deposit over a prolonged period, in most cases until the end of the contract (assumed to be after five years). In cases where the security deposit is used to cover the first monthly consumption bills, it is not recorded. To calculate the present value of the lost interest earnings, the end-2016 lending rates from the International Monetary Fund's International Financial Statistics are used. In cases where the security deposit is returned with interest, the difference between the lending rate and the interest paid by the utility is used to calculate the present value.

In some economies, the security deposit can be put up in the form of a bond: the company can obtain from a bank or an insurance company a guarantee issued on the assets it holds with that financial institution. In contrast to the scenario in which the customer pays the deposit in cash to the utility, in this case the company does not lose ownership control over the full amount and can continue using it. In return, the company will pay the bank a commission for obtaining the bond. The commission charged may vary depending on the credit standing of the company. The best possible credit standing and thus the lowest possible commission are assumed. Where a bond can be put up, the value recorded for the deposit is the annual commission times the five years assumed to be the length of the contract. If both options exist, the cheaper alternative is recorded.

In Hong Kong SAR, China, a customer requesting a 140-kVA electricity connection in March 2017 would have had to put up a security deposit of 63,600 Hong Kong dollars (~\$7,850) in cash or check, and the deposit would have been returned only at the end of the contract. The customer could instead have invested this money at the prevailing lending rate of 5.0%. Over the five years of the contract, this would imply a present value of lost interest earnings of 13,760 Hong Kong dollars (\$1,700). In contrast, if the customer chose to settle the deposit with a bank guarantee at an annual rate of 1.5%, the amount lost over the five years would be just 4,770 Hong Kong dollars (\$590).

### Reliability of supply and transparency of tariffs index

Doing Business uses the system average interruption duration index (SAIDI) and the system average interruption frequency index (SAIFI) to measure the duration and frequency of power outages in the largest business city of each economy (for 11 economies the data are also collected for the second largest business city; table 8A.1). SAIDI is the average total duration of outages over the course of a year for each customer served, while SAIFI is the average number of service interruptions experienced by a customer in a year. Annual data (covering the calendar year) are collected from distribution utility companies and national regulators on SAIDI and SAIFI. Both SAIDI and SAIFI estimates should include planned and unplanned outages, as well as load shedding.

An economy is eligible to obtain a score on the reliability of supply and

transparency of tariffs index if it satisfies two conditions. First, the utility must collect data on all types of outages (measuring the average total duration of outages per customer and the average number of outages per customer). Second, the SAIDI value must be below a threshold of 100 hours and the SAIFI value must be under 100 outages.

An economy is not eligible to obtain a score if outages are too frequent or long-lasting for the electricity supply to be considered reliable—that is, if the SAIDI or the SAIFI values exceed the determined thresholds. An economy is also not eligible to obtain a score on the index if data on power outages are not collected or collected partially (for example, planned outages or load shedding are not included in the calculation of the SAIDI and SAIFI indices), and if the minimum outage time considered for calculation of the SAIDI and SAIFI indices is over 5 minutes.

For all economies that meet the criteria as determined by *Doing Business*, a score on the reliability of supply and transparency of tariffs index is calculated on the basis of the following six components:

- What the SAIDI and SAIFI values are. If SAIDI and SAIFI are 12 (equivalent to an outage of one hour each month) or below, a score of 1 is assigned. If SAIDI and SAIFI are 4 (equivalent to an outage of one hour each quarter) or below, 1 additional point is assigned. Finally, if SAIDI and SAIFI are 1 (equivalent to an outage of one hour per year) or below, 1 more point is assigned.
- What tools are used by the distribution utility to monitor power outages. A score of 1 is assigned if the utility uses automated tools, such as an Outage/Incident Management System (OMS/IMS) or Supervisory Control and Data Acquisition (SCADA) system; 0 if it relies solely on calls from customers, and records and monitors outages manually.

- What tools are used by the distribution utility to restore power supply. A score of 1 is assigned if the utility uses automated tools, such as an OMS/ IMS or SCADA system; 0 if it relies solely on manual resources for service restoration, such as field crews or maintenance personnel.
- Whether a regulator—that is, an entity separate from the utility—monitors the utility's performance on reliability of supply. A score of 1 is assigned if the regulator performs periodic or real-time reviews; 0 if it does not monitor power outages and does not require the utility to report on reliability of supply.
- Whether financial deterrents exist to limit outages. A score of 1 is assigned if the utility compensates customers when outages exceed a certain cap, if the utility is fined by the regulator when outages exceed a certain cap or if both these conditions are met; 0 if no deterrent mechanism of any kind is available.
- Whether electricity tariffs are transparent and easily available. A score of 1 is assigned if effective tariffs are available online and customers are notified of a change in tariff a full billing cycle (that is, one month) ahead of time; 0 if not.

The index ranges from 0 to 8, with higher values indicating greater reliability of electricity supply and greater transparency of tariffs. In the United Kingdom, for example, the distribution utility company UK Power Networks uses SAIDI and SAIFI metrics to monitor and collect data on power outages. In 2016, the average total duration of power outages in London was 0.326 hours per customer and the average number of outages experienced by a customer was 0.166. Both SAIDI and SAIFI are below the threshold and indicate that there was less than one outage a year per customer, for a total duration of less than one hour. So the economy not only meets the eligibility criteria for obtaining a score on the index, it also receives a score of 3 on the first component of the index. The utility uses the automatic GE PowerOn Control System to identify faults in the network (a score of 1) and restore

electricity service (a score of 1). The Office of Gas and Electricity Markets, an independent national regulatory authority, actively reviews the utility's performance in providing reliable electricity service (a score of 1) and requires the utility to compensate customers if outages last longer than a maximum period defined by the regulator (a score of 1). Customers are notified of a change in tariffs ahead of the next billing cycle and can easily check effective tariffs online (a score of 1). Adding these numbers gives the United Kingdom a total score of 8 on the reliability of supply and transparency of tariffs index.

On the other hand, several economies receive a score of 0 on the reliability of supply and transparency of tariffs index. The reason may be that outages occur more than once a month and none of the mechanisms and tools measured by the index are in place. An economy may also receive a score of 0 if either the SAIDI or SAIFI value (or both) exceeds the threshold of 100, or not all outages were considered when calculating the indices. In Suriname, for example, the utility does not include load shedding in the calculation of SAIDI and SAIFI indices. Thus, based on the criteria established, Suriname cannot receive a score on the index even though the utility uses automated systems for monitoring outages and restoration of power supply and there is a transparency of electricity tariffs.

If an economy issued no new electricity connections to an electrical grid between June 2016 and June 2017, or if electricity is not provided during that period, the economy receives a "no practice" mark on the procedures, time and cost indicators. In addition, a "no practice" economy receives a score of 0 on the reliability of supply and transparency of tariff index even if, for example, there is regulatory oversight of utilities on power interruptions, among others.

#### Price of electricity

*Doing Business* measures the price of electricity but does not include these data

when calculating the distance to frontier score for getting electricity or the ranking on the ease of getting electricity. The data are available on the *Doing Business* website (http://www.doingbusiness.org) and are based on standardized assumptions to ensure comparability across economies.

The price of electricity is measured in U.S. cents per kilowatt-hour. A monthly electricity consumption is assumed, for which a monthly bill is then computed for a warehouse based in the largest business city of the economy for the month of March (for 11 economies the data are also collected for the second largest business city; table 8A.1). As noted, the warehouse uses electricity 30 days a month, from 9:00 a.m. to 5:00 p.m., so different tariff schedules may apply if a time-of-use tariff is available.

#### REFORMS

The getting electricity indicator set tracks changes related to the efficiency of the connection process, as well as the reliability of power supply and transparency of tariffs. Depending on the impact on the data, certain changes are classified as reforms and listed in the summaries of Doing Business reforms in 2016/2017 section of the report in order to acknowledge the implementation of significant changes. Reforms are divided into two types: those that make it easier to do business and those changes that make it more difficult to do business. The getting electricity indicator set uses two criteria to recognize a reform.

First, the aggregate gap on the overall distance to frontier of the indicator set is used to assess the impact of data changes. Any data update that leads to a change of 2% or more on the distance to frontier gap is classified as a reform (for more details, see the chapter on the distance to frontier and ease of doing business ranking). For example, if the implementation of a new single window at the utility reduces the time to process new connection requests in a way that the overall gap decreases by 2% or more, such a change is classified as a reform. On the other hand, minor

fee updates from the utility or other small changes that have an aggregate impact of less than 2% on the gap are not classified as a reform, but their impact is still reflected in the most updated indicators for this topic.

Second, to be considered a reform, changes in the data must be tied to an initiative led by the utility or by the government-and not an exogenous event. For example, if outages increase considerably from one year to the next due to inclement weather, this cannot be considered a reform that makes doing business harder. Similarly, if the cost of electricity-related materials (such as cabling or transformers) decreases due to a currency appreciation, this cannot be considered a reform that makes doing business easier. However, if a utility establishes a one-stop shop to streamline the connection process or if it installs an automated system to improve monitoring of power outages and restoration of electricity services, these actions would be considered reforms that made doing business easier.

The data details on getting electricity can be found for each economy at http:// www.doingbusiness.org. The initial methodology was developed by Geginat and Ramalho (2015) and is adopted here with minor changes.

#### **REGISTERING PROPERTY**

Doing Business records the full sequence of procedures necessary for a business (the buyer) to purchase a property from another business (the seller) and to transfer the property title to the buyer's name so that the buyer can use the property for expanding its business, use the property as collateral in taking new loans or, if necessary, sell the property to another business. It also measures the time and cost to complete each of these procedures. Doing Business also measures the quality of the land administration system in each economy. The quality of land administration index has five dimensions: reliability of infrastructure, transparency of information, geographic coverage, land dispute resolution and equal access to property rights.

The ranking of economies on the ease of registering property is determined by sorting their distance to frontier scores for registering property. These scores are the simple average of the distance to frontier scores for each of the component indicators (figure 8.7).

#### EFFICIENCY OF TRANSFERRING PROPERTY

As recorded by Doing Business, the process of transferring property starts with obtaining the necessary documents, such as a copy of the seller's title if necessary, and conducting due diligence if required. The transaction is considered complete when it is opposable to third parties and when the buyer can use the property, use it as collateral for a bank loan or resell it (figure 8.8). Every procedure required by law or necessary in practice is included, whether it is the responsibility of the seller or the buyer or must be completed by a third party on their behalf. Local property lawyers, notaries and property registries provide information on procedures as well as the time and cost to complete each of them.

To make the data comparable across economies, several assumptions about the parties to the transaction, the property and the procedures are used.

#### Assumptions about the parties

The parties (buyer and seller):

- Are limited liability companies (or the legal equivalent).
- Are located in the periurban area of the economy's largest business city.
   For 11 economies the data are also collected for the second largest business city (table 8A.1).
- Are 100% domestically and privately owned.
- Have 50 employees each, all of whom are nationals.
- Perform general commercial activities.

# **FIGURE 8.7** Registering property: efficiency and quality of land administration system

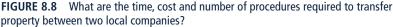


#### Assumptions about the property

The property:

- Has a value of 50 times income per capita, which equals the sale price.
- Is fully owned by the seller.
- Has no mortgages attached and has been under the same ownership for the past 10 years.
- Is registered in the land registry or cadastre, or both, and is free of title disputes.
- Is located in a periurban commercial zone, and no rezoning is required.
- Consists of land and a building. The land area is 557.4 square meters (6,000 square feet). A two-story warehouse of 929 square meters (10,000 square feet) is located on the land. The warehouse is 10 years old, is in good condition, has no heating system and complies with all safety standards, building codes and other legal requirements. The property, consisting of land and building, will be transferred in its entirety.
- Will not be subject to renovations or additional construction following the purchase.
- Has no trees, natural water sources, natural reserves or historical monuments of any kind.





- Will not be used for special purposes, and no special permits, such as for residential use, industrial plants, waste storage or certain types of agricultural activities, are required.
- Has no occupants, and no other party holds a legal interest in it.

#### **Procedures**

A procedure is defined as any interaction of the buyer or the seller, their agents (if an agent is legally or in practice required) with external parties, including government agencies, inspectors, notaries and lawyers. Interactions between company officers and employees are not considered. All procedures that are legally or in practice required for registering property are recorded, even if they may be avoided in exceptional cases (table 8.7). If a procedure can be accelerated legally for an additional cost, the fastest procedure is chosen if that option is more beneficial to the economy's distance to frontier score and if it is used by the majority of property owners. Although the buyer may use lawyers or other professionals where necessary in the registration process, it is assumed that the buyer does not employ an outside facilitator in the registration process unless legally or in practice required to do so.

#### Time

Time is recorded in calendar days. The measure captures the median duration that property lawyers, notaries or registry officials indicate is necessary

to complete a procedure. It is assumed that the minimum time required for each procedure is one day, except for procedures that can be fully completed online, for which the time required is recorded as half a day. Although procedures may take place simultaneously, they cannot start on the same day, again with the exception of procedures that can be fully completed online. It is assumed that the buyer does not waste time and commits to completing each remaining procedure without delay. If a procedure can be accelerated for an additional cost, the fastest legal procedure available and used by the majority of property owners is chosen. If procedures can be undertaken simultaneously, it is assumed that they are. It is assumed that the parties involved are aware of all requirements and their sequence from the beginning. Time spent on gathering information is not considered. If time estimates differ among sources, the median reported value is used.

#### Cost

Cost is recorded as a percentage of the property value, assumed to be equivalent to 50 times income per capita. Only official costs required by law are recorded, including fees, transfer taxes, stamp duties and any other payment to the property registry, notaries, public agencies or lawyers. Other taxes, such as capital gains tax or value added tax, are excluded from the cost measure. Both costs borne by the buyer and the

#### TABLE 8.7 What do the indicators on the efficiency of transferring property measure?

Procedures to legally transfer title on immovable property (number)

Preregistration procedures (for example, checking for liens, notarizing sales agreement, paying property transfer taxes)

Registration procedures in the economy's largest business city

Postregistration procedures (for example, filling title with municipality)

#### Time required to complete each procedure

Does not include time spent gathering information

Each procedure starts on a separate daythough procedures that can be fully completed online are an exception to this rule

Procedure is considered completed once final document is received

No prior contact with officials

#### Cost required to complete each procedure (% of property value)

Official costs only (such as administrative fees, duties and taxes)

Value Added Tax, Capital Gains Tax and illicit payments are excluded

a. For 11 economies the data are also collected for the second largest business city.

seller are included. If cost estimates differ among sources, the median reported value is used.

#### **QUALITY OF LAND ADMINISTRATION**

The quality of land administration index is composed of five other indices: the reliability of infrastructure, transparency of information, geographic coverage, land dispute resolution and equal access to property rights (table 8.8). Data are collected for each economy's largest business city. For 11 economies the data are also collected for the second largest business city.

#### **Reliability of infrastructure** index

The reliability of infrastructure index has six components:

 How land titles are kept at the registry of the largest business city of the economy. A score of 2 is assigned if the majority of land titles are fully digital;

| TABLE 8.8         What do the indicators on the quality of land administration measure?           |  |  |  |  |  |  |  |
|---|--|--|--|--|--|--|--|
| Reliability of infrastructure index (0–8)   |  |  |  |  |  |  |  |
| Type of system for archiving information on land ownership  |  |  |  |  |  |  |  |
| Availability of electronic database to check for encumbrances                                     |  |  |  |  |  |  |  |
| Type of system for archiving maps   |  |  |  |  |  |  |  |
| Availability of geographic information system   |  |  |  |  |  |  |  |
| Link between property ownership registry and mapping system                                       |  |  |  |  |  |  |  |
| Transparency of information index (0–6)   |  |  |  |  |  |  |  |
| Accessibility of information on land ownership  |  |  |  |  |  |  |  |
| Accessibility of maps of land plots   |  |  |  |  |  |  |  |
| Publication of fee schedules, lists of registration documents, service standards                  |  |  |  |  |  |  |  |
| Availability of a specific and separate mechanism for complaints                                  |  |  |  |  |  |  |  |
| Publication of statistics about the number of property transactions                               |  |  |  |  |  |  |  |
| Geographic coverage index (0-8)   |  |  |  |  |  |  |  |
| Coverage of land registry at the level of the largest business city and the economy <sup>a</sup>  |  |  |  |  |  |  |  |
| Coverage of mapping agency at the level of the largest business city and the economy <sup>a</sup> |  |  |  |  |  |  |  |
| Land dispute resolution index (0–8)   |  |  |  |  |  |  |  |
| Legal framework for immovable property registration   |  |  |  |  |  |  |  |
| Mechanisms to prevent and resolve land disputes   |  |  |  |  |  |  |  |
| Equal access to property rights (-2–0)  |  |  |  |  |  |  |  |
| Unequal ownership rights to property between unmarried men and women                              |  |  |  |  |  |  |  |
| Unequal ownership rights to property between married men and women                                |  |  |  |  |  |  |  |

#### Quality of land administration index (0–30)

Sum of the reliability of infrastructure, transparency of information, geographic coverage, land dispute resolution indices and equal access to property rights

a. For 11 economies the data are also collected for the second largest business city.

1 if the majority are scanned; 0 if the majority are kept in paper format.

- Whether there is an electronic database for checking for encumbrances. A score of 1 is assigned if yes; 0 if no.
- How maps of land plots are kept at the mapping agency of the largest business city of the economy. A score of 2 is assigned if the majority of maps are fully digital; 1 if the majority are scanned; 0 if the majority are kept in paper format.
- Whether there is a geographic information system—an electronic database for recording boundaries, checking plans and providing cadastral information. A score of 1 is assigned if yes; 0 if no.
- How the land ownership registry and mapping agency are linked. A score of 1 is assigned if information about land ownership and maps are

kept in a single database or in linked databases; 0 if there is no connection between the different databases.

 How immovable property is identified.
 A score of 1 is assigned if there is a unique number to identify properties for the majority of land plots; 0 if there are multiple identifiers.

The index ranges from 0 to 8, with higher values indicating a higher quality of infrastructure for ensuring the reliability of information on property titles and boundaries. In Turkey, for example, the land registry offices in Istanbul maintain titles in a fully digital format (a score of 2) and have a fully electronic database to check for encumbrances (a score of 1). The Cadastral Directorate offices in Istanbul have digital maps (a score of 2), and the Geographical Information Directorate has a public portal allowing users to check the plans and cadastral information on parcels along with satellite images (a score of 1). Databases about land ownership and maps are linked to each other through the TAKBIS system, an integrated information system for the land registry offices and cadastral offices (a score of 1). Finally, there is a unique identifying number for properties (a score of 1). Adding these numbers gives Turkey a score of 8 on the reliability of infrastructure index.

## Transparency of information index

The transparency of information index has 10 components:

- Whether information on land ownership is made publicly available. A score of 1 is assigned if information on land ownership is accessible by anyone; 0 if access is restricted.
- Whether the list of documents required for completing the registration of property transactions is made publicly available. A score of 0.5 is assigned if the list of documents is accessible online or on a public board; 0 if it is not made available to the public or if it can be obtained only in person.
- Whether the fee schedule for completing the registration of property transactions is made publicly available. A score of 0.5 is assigned if the fee schedule is accessible online or on a public board or is free of charge; 0 if it is not made available to the public or if it can be obtained only in person.
- Whether the agency in charge of immovable property registration commits to delivering a legally binding document that proves property ownership within a specific time frame. A score of 0.5 is assigned if the service standard is accessible online or on a public board; 0 if it is not made available to the public or if it can be obtained only in person.
- Whether there is a specific and separate mechanism for filing complaints about a problem that occurred at the agency in charge of immovable property registration. A score of 1

is assigned if there is a specific and separate mechanism for filing a complaint; 0 if there is only a general mechanism or no mechanism.

- Whether there are publicly available official statistics tracking the number of transactions at the immovable property registration agency. A score of 0.5 is assigned if statistics are published about property transfers in the largest business city in the past calendar year at the latest on June 1st of the following year; 0 if no such statistics are made publicly available.
- Whether maps of land plots are made publicly available. A score of 0.5 is assigned if maps are accessible by anyone; 0 if access is restricted.
- Whether the fee schedule for accessing maps is made publicly available. A score of 0.5 is assigned if the fee schedule is accessible online or on a public board or free of charge; 0 if it is not made available to the public or if it can be obtained only in person.
- Whether the mapping agency commits to delivering an updated map within a specific time frame. A score of 0.5 is assigned if the service standard is accessible online or on a public board; 0 if it is not made available to the public or if it can be obtained only in person.
- Whether there is a specific and separate mechanism for filing complaints about a problem that occurred at the mapping agency. A score of 0.5 is assigned if there is a specific and separate mechanism for filing a complaint; 0 if there is only a general mechanism or no mechanism.

The index ranges from 0 to 6, with higher values indicating greater transparency in the land administration system. In the Netherlands, for example, anyone who pays a fee can consult the land ownership database (a score of 1). Information can be obtained at the office, by mail or online using the Kadaster website (http://www.kadaster.nl). Anyone can also get information online about the list of documents to submit for property registration (a score of 0.5), the fee schedule for registration (a

score of 0.5) and the service standards (a score of 0.5). And anyone facing a problem at the land registry can file a complaint or report an error by filling out a specific form online (a score of 1). In addition, the Kadaster makes statistics about land transactions available to the public, reporting a total of 214,793 property transfers in Amsterdam in 2016 (a score of 0.5). Moreover, anyone who pays a fee can consult online cadastral maps (a score of 0.5). It is also possible to get public access to the fee schedule for map consultation (a score of 0.5), the service standards for delivery of an updated plan (a score of 0.5) and a specific mechanism for filing a complaint about a map (a score of 0.5). Adding these numbers gives the Netherlands a score of 6 on the transparency of information index.

#### **Geographic coverage index**

The geographic coverage index has four components:

- How complete the coverage of the land registry is at the level of the largest business city. A score of 2 is assigned if all privately held land plots in the city are formally registered at the land registry; 0 if not.
- How complete the coverage of the land registry is at the level of the economy. A score of 2 is assigned if all privately held land plots in the economy are formally registered at the land registry; 0 if not.
- How complete the coverage of the mapping agency is at the level of the largest business city. A score of 2 is assigned if all privately held land plots in the city are mapped; 0 if not.
- How complete the coverage of the mapping agency is at the level of the economy. A score of 2 is assigned if all privately held land plots in the economy are mapped; 0 if not.

The index ranges from 0 to 8, with higher values indicating greater geographic coverage in land ownership registration and cadastral mapping. In the Republic of Korea, for example, all privately held land plots are formally registered at the land registry in Seoul (a score of 2) and in the economy as a whole (a score of 2). In addition, all privately held land plots are mapped in Seoul (a score of 2) and in the economy as a whole (a score of 2). Adding these numbers gives Korea a score of 8 on the geographic coverage index.

#### Land dispute resolution index

The land dispute resolution index assesses the legal framework for immovable property registration and the accessibility of dispute resolution mechanisms. The index has eight components:

- Whether the law requires that all property sale transactions be registered at the immovable property registry to make them opposable to third parties. A score of 1.5 is assigned if yes; 0 if no.
- Whether the formal system of immovable property registration is subject to a guarantee. A score of 0.5 is assigned if either a state or private guarantee over immovable property registration is required by law; 0 if no such guarantee is required.
- Whether there is a specific compensation mechanism to cover for losses incurred by parties who engaged in good faith in a property transaction based on erroneous information certified by the immovable property registry. A score of 0.5 is assigned if yes; 0 if no.
- Whether the legal system requires verification of the legal validity of the documents necessary for a property transaction. A score of 0.5 is assigned if there is a review of legal validity, either by the registrar or by a professional (such as a notary or a lawyer); 0 if there is no review.
- Whether the legal system requires verification of the identity of the parties to a property transaction. A score of 0.5 is assigned if there is verification of identity, either by the registrar or by a professional (such as a notary or a lawyer); 0 if there is no verification.
- Whether there is a national database to verify the accuracy of identity

documents. A score of 1 is assigned if such a national database is available; 0 if not.

- How much time it takes to obtain a decision from a court of first instance (without an appeal) in a standard land dispute between two local businesses over tenure rights worth 50 times income per capita and located in the largest business city. A score of 3 is assigned if it takes less than one year; 2 if it takes between one and two years; 1 if it takes between two and three years; 0 if it takes more than three years.
- Whether there are publicly available statistics on the number of land disputes in the first instance. A score of 0.5 is assigned if statistics are published about land disputes in the economy in the past calendar year; 0 if no such statistics are made publicly available.

The index ranges from 0 to 8, with higher values indicating greater protection against land disputes. In Lithuania, for example, according to the Civil Code and the Law on the Real Property Register, property transactions must be registered at the land registry to make them opposable to third parties (a score of 1.5). The property transfer system is guaranteed by the state (a score of 0.5) and has a compensation mechanism to cover losses incurred by parties who engaged in good faith in a property transaction based on an error by the registry (a score of 0.5). A notary verifies the legal validity of the documents in a property transaction (a score of 0.5) and the identity of the parties (a score of 0.5), in accordance with the Law on the Notary Office (Law I-2882). Lithuania has a national database to verify the accuracy of identity documents (a score of 1). In a land dispute between two Lithuanian companies over the tenure rights of a property worth \$770,000, the Vilnius District Court gives a decision in less than one year (a score of 3). Finally, statistics about land disputes are collected and published; there were a total of 549 land disputes in the country in 2016

(a score of 0.5). Adding these numbers gives Lithuania a score of 8 on the land dispute resolution index.

## Equal access to property rights index

The equal access to property rights index has two components:

- Whether unmarried men and unmarried women have equal ownership rights to property. A score of -1 is assigned if there are unequal ownership rights to property; 0 if there is equality.
- Whether married men and married women have equal ownership rights to property. A score of -1 is assigned if there are unequal ownership rights to property; 0 if there is equality.

Ownership rights cover the ability to manage, control, administer, access, encumber, receive, dispose of and transfer property. Each restriction is considered if there is a differential treatment for men and women in the law considering the default marital property regime. For customary land systems, equality is assumed unless there is a general legal provision stating a differential treatment.

The index ranges from -2 to 0, with higher values indicating greater inclusiveness of property rights. In Mali, for example, unmarried men and unmarried women have equal ownership rights to property (a score of 0). The same applies to married men and women who can use their property in the same way (a score of 0). Adding these numbers gives Mali a score of 0 on the equal access to property rights index-which indicates equal property rights between men and women. On the contrary in Tonga, unmarried men and unmarried women do not have equal ownership rights to property according to the Land Act [Cap 132], Sections 7, 45 and 82 (a score of -1). The same applies to married men and women who are not permitted to use their property in the same way according to the Land Act [Cap 132], Sections 7, 45 and 82 (a score of -1). Adding these numbers gives Tonga a score of -2 on the equal access to property rights index—which indicates unequal property rights between men and women.

## Quality of land administration index

The quality of land administration index is the sum of the scores on the reliability of infrastructure, transparency of information, geographic coverage, land dispute resolution and equal access to property indices. The index ranges from 0 to 30 with higher values indicating better quality of the land administration system.

If private sector entities were unable to register property transfers in an economy between June 2016 and June 2017, the economy receives a "no practice" mark on the procedures, time and cost indicators. A "no practice" economy receives a score of 0 on the quality of land administration index even if its legal framework includes provisions related to land administration.

#### REFORMS

The registering property indicator set tracks changes related to the efficiency and quality of land administration systems every year. Depending on the impact on the data, certain changes are classified as reforms and listed in the summaries of *Doing Business* reforms in 2016/2017 section of the report in order to acknowledge the implementation of significant changes. Reforms are divided into two types: those that make it easier to do business and those changes that make it more difficult to do business. The registering property indicator set uses two criteria to recognize a reform.

First, the aggregate gap on the overall distance to frontier of the indicator set is used to assess the impact of data changes. Any data update that leads to a change of 2% or more in the distance to frontier gap is classified as a reform (for more details, see the chapter on the distance to frontier and ease of doing business ranking). For example, if the implementation of a new electronic property registration

system reduces time in a way that the overall gap decreases by 2% or more, such change is classified as a reform. On the contrary, minor fee updates or other smaller changes in the indicators that have an aggregate impact of less than 2% on the gap are not classified as a reform, but their impact is still reflected in the most updated indicators for this indicator set.

Second, the overall score on the quality of land administration is also considered as a criterion. Any change of 1 point or more on the overall quality score is acknowledged as a reform. For instance, the completion of the geographic coverage of the land registry of the business city (2 points) is considered as a reform.

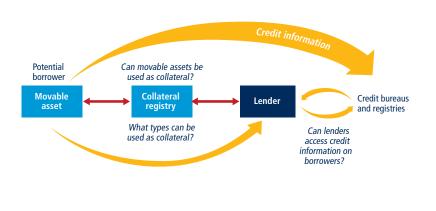
The data details on registering property can be found for each economy at http:// www.doingbusiness.org.

#### **GETTING CREDIT**

Doing Business measures the legal rights of borrowers and lenders with respect to secured transactions through one set of indicators and the reporting of credit information through another. The first set of indicators measures whether certain features that facilitate lending exist within the applicable collateral and bankruptcy laws. The second set measures the coverage, scope and accessibility of credit information available through credit reporting service providers such as credit bureaus or credit registries (figure 8.9). The ranking of economies on the ease of getting credit is determined by sorting their distance to frontier scores for getting credit. These scores are the distance to frontier score for the sum of the strength of legal rights index and the depth of credit information index (figure 8.10).

#### LEGAL RIGHTS OF BORROWERS AND LENDERS

The data on the legal rights of borrowers and lenders are gathered through a questionnaire administered to financial **FIGURE 8.9** Do lenders have credit information on entrepreneurs seeking credit? Is the law favorable to borrowers and lenders using movable assets as collateral?



lawyers and verified through analysis of laws and regulations as well as public sources of information on collateral and bankruptcy laws. Questionnaire responses are verified through several rounds of follow-up communication with respondents as well as by contacting third parties and consulting public sources. The questionnaire data are confirmed through teleconference calls or on-site visits in all economies.

#### Strength of legal rights index

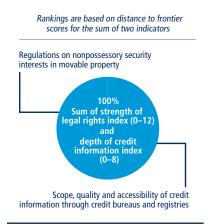
The strength of legal rights index measures the degree to which collateral and bankruptcy laws protect the rights of borrowers and lenders and thus facilitate lending (table 8.9). For each economy it is first determined whether a unitary secured transactions system exists. Then two case scenarios, case A and case B, are used to determine how a nonpossessory security interest is created, publicized and enforced according to the law. Special emphasis is given to how the collateral registry operates (if registration of security interests is possible). The case scenarios involve a secured borrower, company ABC, and a secured lender, BizBank.

In some economies the legal framework for secured transactions will allow only case A or case B (not both) to apply. Both cases examine the same set of legal provisions relating to the use of movable collateral.

Several assumptions about the secured borrower (ABC) and lender (BizBank) are used:

- ABC is a domestic limited liability company (or its legal equivalent).
- ABC has up to 50 employees.
- ABC has its headquarters and only base of operations in the economy's largest business city. For 11 economies the data are also collected for the

### **FIGURE 8.10** Getting credit: collateral rules and credit information



*Note:* Credit bureau coverage and credit registry coverage are measured but do not count for the rankings.

second largest business city (table 8A.1).

 Both ABC and BizBank are 100% domestically owned.

The case scenarios also involve assumptions. In case A, as collateral for the loan, ABC grants BizBank a nonpossessory security interest in one category of movable assets, for example, its machinery or its inventory. ABC wants to keep both possession and ownership of the collateral. In economies where the law does not allow nonpossessory security interests in movable property, ABC and BizBank use a fiduciary transfer-of-title arrangement (or a similar substitute for nonpossessory security interests).

In case B, ABC grants BizBank a business charge, enterprise charge, floating charge or any charge that gives BizBank a security interest over ABC's combined movable assets (or as much of ABC's movable assets as possible). ABC keeps ownership and possession of the assets.

The strength of legal rights index covers functional equivalents to security interests in movable assets (such as financial leases and sales with retention of title) only in its first component, to assess how integrated or unified the economy's legal framework for secured transactions is.

### TABLE 8.9 What do the getting credit indicators measure?

#### Strength of legal rights index (0-12)

Protection of rights of borrowers and lenders through collateral laws (0–10)

Protection of secured creditors' rights through bankruptcy laws (0–2)

#### Depth of credit information index (0-8)

Scope and accessibility of credit information distributed by credit bureaus and credit registries (0–8)

#### Credit bureau coverage (% of adults)

Number of individuals and firms listed in the largest credit bureau as percentage of adult population

#### Credit registry coverage (% of adults)

Number of individuals and firms listed in a credit registry as percentage of adult population

The strength of legal rights index includes 10 aspects related to legal rights in collateral law and 2 aspects in bankruptcy law. A score of 1 is assigned for each of the following features of the laws:

- The economy has an integrated or unified legal framework for secured transactions that extends to the creation, publicity and enforcement of four functional equivalents to security interests in movable assets: fiduciary transfers of title; financial leases; assignments or transfers of receivables; and sales with retention of title.
- The law allows a business to grant a nonpossessory security right in a single category of movable assets (such as machinery or inventory), without requiring a specific description of the collateral.
- The law allows a business to grant a nonpossessory security right in substantially all its movable assets, without requiring a specific description of the collateral.
- A security right can be given over future or after-acquired assets and extends automatically to the products, proceeds or replacements of the original assets.
- A general description of debts and obligations is permitted in the collateral agreement and in registration documents, all types of debts and obligations can be secured between the parties, and the collateral agreement can include a maximum amount for which the assets are encumbered.
- A collateral registry or registration institution for security interests granted over movable property by incorporated and nonincorporated entities is in operation, unified geographically and with an electronic database indexed by debtors' names.
- The collateral registry is a noticebased registry—a registry that files only a notice of the existence of a security interest (not the underlying documents) and does not perform a legal review of the transaction. The registry also publicizes functional equivalents to security interests.

- The collateral registry has modern features such as those that allow secured creditors (or their representatives) to register, search, amend or cancel security interests online.
- Secured creditors are paid first (for example, before tax claims and employee claims) when a debtor defaults outside an insolvency procedure.
- Secured creditors are paid first (for example, before tax claims and employee claims) when a business is liquidated.
- Secured creditors are subject to an automatic stay on enforcement procedures when a debtor enters a courtsupervised reorganization procedure, but the law protects secured creditors' rights by providing clear grounds for relief from the automatic stay (for example, if the movable property is in danger) and setting a time limit for it.
- The law allows parties to agree in the collateral agreement that the lender may enforce its security right out of court; the law allows public and private auctions and also permits the secured creditor to take the asset in satisfaction of the debt.

The index ranges from 0 to 12, with higher scores indicating that collateral and bankruptcy laws are better designed to expand access to credit.

#### REFORMS

The strength of legal rights index tracks changes related to secured transactions and insolvency every year. Depending on the impact on the data, certain changes are classified as reforms and listed in the summaries of *Doing Business* reforms in 2016/2017 section of the report in order to acknowledge the implementation of significant changes. Reforms are divided in two types: those that make it easier to do business and those changes that make it more difficult to do business. The strength of legal rights index uses the following criteria to recognize a reform.

All changes in laws and regulations that have any impact on the economy's score

on the existence of a secured transaction legal framework which regulates the creation, publicity and enforcement of nonpossessory security interests and their functional equivalents. Each year, new laws and amendments are evaluated to see if they facilitate obtaining credit by small and medium enterprises, allowing for maximum flexibility in the choice of assets which can be used as collateral. Guidelines, model rules, principles, recommendations and case law are excluded.

Reforms impacting the strength of legal rights index include amendments to or the introduction of a secured transactions act, insolvency code, or civil code as well as the establishment or modernization of any of the features of a collateral registry as measured by the indicators. For example, introducing a law which provides for a collateral registry and actually establishing that collateral registry-which is geographically centralized, unified for all types of movable assets and for both incorporated and non-incorporated entities searchable by debtor's namewould represent a reform with a 1 point increase and would therefore be acknowledged in the report.

#### **CREDIT INFORMATION**

The data on the reporting of credit information are built in two stages. First, banking supervision authorities and public information sources are surveyed to confirm the presence of a credit reporting service provider, such as a credit bureau or credit registry. Second, when applicable, a detailed questionnaire on the credit bureau's or credit registry's structure, laws and associated rules is administered to the entity itself. Questionnaire responses are verified through several rounds of follow-up communication with respondents as well as by contacting third parties and consulting public sources. The questionnaire data are confirmed through teleconference calls or on-site visits in all economies.

### Depth of credit information index

The depth of credit information index measures rules and practices affecting the coverage, scope and accessibility of credit information available through either a credit bureau or a credit registry.

A score of 1 is assigned for each of the following eight features of the credit bureau or credit registry (or both):

- Data on firms and individuals are distributed.
- Both positive credit information (for example, original loan amounts, outstanding loan amounts and a pattern of on-time repayments) and negative information (for example, late payments and the number and amount of defaults) are distributed.
- Data from retailers or utility companies are distributed in addition to data from financial institutions.
- At least two years of historical data are distributed. Credit bureaus and registries that erase data on defaults as soon as they are repaid or distribute negative information more than 10 years after defaults are repaid receive a score of 0 for this component.
- Data on loan amounts below 1% of income per capita are distributed.
- By law, borrowers have the right to access their data in the largest credit bureau or registry in the economy. Credit bureaus and registries that charge more than 1% of income per capita for borrowers to inspect their data receive a score of 0 for this component.
- Banks and other financial institutions have online access to the credit information (for example, through a web interface, a system-to-system connection or both).
- Bureau or registry credit scores are offered as a value-added service to help banks and other financial institutions assess the creditworthiness of borrowers.

The index ranges from 0 to 8, with higher values indicating the availability of more

credit information, from either a credit bureau or a credit registry, to facilitate lending decisions. If the credit bureau or registry is not operational or covers less than 5% of the adult population, the score on the depth of credit information index is 0.

In Lithuania, for example, both a credit bureau and a credit registry operate. Both distribute data on firms and individuals (a score of 1). Although the credit registry does not distribute data on on-time repayments, the credit bureau distributes full positive and negative credit information (a score of 1). While the credit registry does not distribute data from retailers or utilities, the credit bureau does (a score of 1). Both distribute at least two years of historical data (a score of 1). Although the credit registry has a threshold of €290, the credit bureau distributes data on loans of any value (a score of 1). Borrowers have the right to access their data in both the credit bureau and the credit registry free of charge once a year (a score of 1). Both entities provide data users access to databases through a web interface (a score of 1). Although the credit registry does not provide credit scores, the credit bureau does (a score of 1). Adding these numbers gives Lithuania a score of 8 on the depth of credit information index.

#### **Credit bureau coverage**

Credit bureau coverage reports the number of individuals and firms listed in a credit bureau's database as of January 1, 2017, with information on their borrowing history within the past five years, plus the number of individuals and firms that have had no borrowing history in the past five years but for which a lender requested a credit report from the bureau in the period between January 2, 2016, and January 1, 2017. The number is expressed as a percentage of the adult population (the population age 15 and above in 2016 according to the World Bank's World Development Indicators). A credit bureau is defined as a private firm or nonprofit organization that maintains a database

on the creditworthiness of borrowers (individuals or firms) in the financial system and facilitates the exchange of credit information among creditors. (Many credit bureaus support banking and overall financial supervision activities in practice, though this is not their primary objective.) Credit investigative bureaus that do not directly facilitate information exchange among banks and other financial institutions are not considered. If no credit bureau operates, the coverage value is 0.0%.

#### **Credit registry coverage**

Credit registry coverage reports the number of individuals and firms listed in a credit registry's database as of January 1, 2017, with information on their borrowing history within the past five years, plus the number of individuals and firms that have had no borrowing history in the past five years but for which a lender requested a credit report from the registry in the period between January 2, 2016, and January 1, 2017. The number is expressed as a percentage of the adult population (the population age 15 and above in 2016 according to the World Bank's World Development Indicators). A credit registry is defined as a database managed by the public sector, usually by the central bank or the superintendent of banks, that collects information on the creditworthiness of borrowers (individuals or firms) in the financial system and facilitates the exchange of credit information among banks and other regulated financial institutions (while their primary objective is to assist banking supervision). If no credit registry operates, the coverage value is 0.0%.

#### REFORMS

The depth of credit information index tracks changes related to the coverage, scope and accessibility of credit information available through either a credit bureau or a credit registry every year. Depending on the impact on the data, certain changes are classified as reforms and listed in the summaries of *Doing Business* reforms in 2016/2017 section of the report in order

to acknowledge the implementation of significant changes. Reforms are divided into two types: those that make it easier to do business and those changes that make it more difficult to do business. The credit information index uses three criteria to recognize a reform.

First, all changes in laws, regulations and practices that have any impact on the economy's score on the credit information index are classified as reforms. Examples of reforms impacting the index include measures to distribute positive credit data in addition to negative data, the distribution of credit data from utilities or retailers or the introduction of credit scores as a value-added service. Any change that improves the score of a given economy in any of the eight features of the index is considered a reform. Some reforms can have an impact in more than one feature. For example, the introduction of a new credit bureau covering more than 5% of the adult population that distributes information on firms and individuals, as well as positive and negative data and provides online access to data users, represents a 3 point increase in the index. In contrast, the introduction of legislation that guarantees borrowers' rights to access their data in the largest credit bureau or registry in the economy represents a reform with a 1 point increase in the index.

Second, changes that increase the coverage of the largest credit bureau or registry in an economy above 5% of the adult population may also be classified as reforms. According to the getting credit methodology, if the credit bureau or registry is not operational or covers less than 5% of the adult population, the score on the depth of credit information index is 0. The impact of the reform will depend on the characteristics of the economy's credit reporting system as it relates to the eight features of the index. Expanded coverage that does not reach 5% of the adult population is not classified as a reform but the impact is still reflected on the most updated statistics.

Third, occasionally the credit information index will acknowledge legislative changes with no current impact on the data as reforms. This option is typically reserved to legislative changes of exceptional magnitude, such as the introduction of laws allowing the operation of credit bureaus or laws on personal data protection.

The data details on getting credit can be found for each economy at http:// www.doingbusiness.org. The initial methodology was developed by Djankov, McLiesh and Shleifer (2007) and is adopted here with minor changes.

#### PROTECTING MINORITY INVESTORS

Doing Business measures the protection of minority investors from conflicts of interest through one set of indicators and shareholders' rights in corporate governance through another (table 8.10). The data come from a questionnaire administered to corporate and securities lawyers and are based on securities regulations, company laws, civil procedure codes and court rules of evidence. The ranking of economies on the strength of minority investor protections is determined by sorting their distance to frontier scores for protecting minority investors. These scores are the simple average of the distance to frontier scores for the extent of conflict of interest regulation index and the extent of shareholder governance index (figure 8.11).

#### PROTECTION OF SHAREHOLDERS FROM CONFLICTS OF INTEREST

The extent of conflict of interest regulation index measures the protection of shareholders against directors' misuse of corporate assets for personal gain by distinguishing three dimensions of regulation that address conflicts of interest: transparency of related-party transactions (extent of disclosure index), shareholders' ability to sue and hold directors liable for self-dealing (extent of director liability index) and access to

| TABLE 8.10 What do the protecting minority investors indicators measure?   |  |  |  |  |  |  |
|--|--|--|--|--|--|--|
| Extent of disclosure index (0–10)  | Extent of shareholder rights index (0–10)  |  |  |  |  |  |
| Review and approval requirements for related-party transactions  | Shareholders' rights and role in major corporate decisions   |  |  |  |  |  |
| Internal, immediate and periodic disclosure requirements for related-party transactions                                      |  |  |  |  |  |  |
| Extent of director liability index (0-10)  | Extent of ownership and control index (0–10)   |  |  |  |  |  |
| Minority shareholders' ability to sue and hold<br>interested directors liable for prejudicial related-<br>party transactions | Governance safeguards protecting shareholders from undue board control and entrenchment  |  |  |  |  |  |
| Available legal remedies (damages, disgorgement<br>of profits, disqualification, rescission of<br>transactions)              |  |  |  |  |  |  |
| Ease of shareholder suits index (0–10)   | Extent of corporate transparency index (0–10)  |  |  |  |  |  |
| Access to internal corporate documents   | Corporate transparency on significant owners,<br>executive compensation, annual meetings and<br>audits                                 |  |  |  |  |  |
| Evidence obtainable during trial   |  |  |  |  |  |  |
| Allocation of legal expenses   |  |  |  |  |  |  |
| Extent of conflict of interest regulation index (0–10)   | Extent of shareholder governance index (0–10)  |  |  |  |  |  |
| Simple average of the extent of disclosure, extent<br>of director liability and ease of shareholder suits<br>indices         | Simple average of the extent of shareholder rights,<br>extent of ownership and control and extent of<br>corporate transparency indices |  |  |  |  |  |
| Strength of minority investor protection index (0–10)  |  |  |  |  |  |  |
| Simple average of the extent of conflict of interest regulation and extent of shareholder governance indices                 |  |  |  |  |  |  |

evidence and allocation of legal expenses in shareholder litigation (ease of shareholder suits index). To make the data comparable across economies, several assumptions about the business and the transaction are used (figure 8.12).

#### Assumptions about the business

The business (Buyer):

 Is a publicly traded corporation listed on the economy's most important stock exchange. If the number of publicly traded companies listed on that exchange is less than 10, or if there is no stock exchange in the economy, it is assumed that Buyer is a large private company with multiple shareholders.

- Has a board of directors and a chief executive officer (CEO) who may legally act on behalf of Buyer where permitted, even if this is not specifically required by law.
- Has a supervisory board (applicable to economies with a two-tier board

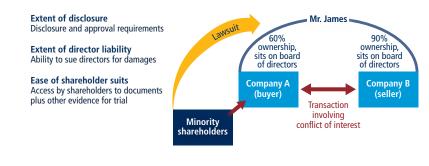
system) on which 60% of the shareholder-elected members have been appointed by Mr. James, who is Buyer's controlling shareholder and a member of Buyer's board of directors.

- Has not adopted any bylaws or articles of association that go beyond the minimum requirements. Does not follow codes, principles, recommendations or guidelines that are not mandatory.
- Is a manufacturing company with its own distribution network.

### Assumptions about the transaction

- Mr. James owns 60% of Buyer and elected two directors to Buyer's fivemember board.
- Mr. James also owns 90% of Seller, a company that operates a chain of retail hardware stores. Seller recently closed a large number of its stores.
- Mr. James proposes that Buyer purchase Seller's unused fleet of trucks to expand Buyer's distribution of its food products, a proposal to which Buyer agrees. The price is equal to 10% of Buyer's assets and is higher than the market value.
- The proposed transaction is part of the company's ordinary course of business and is not outside the authority of the company.
- Buyer enters into the transaction. All required approvals are obtained, and all required disclosures made (that is, the transaction is not fraudulent).

FIGURE 8.12 How well are minority shareholders protected from conflicts of interest?



**FIGURE 8.11** Protecting minority investors: shareholders' rights in conflicts of interest and corporate governance

Rankings are based on distance to frontier scores for two indicators 50% Extent of conflict of interest regulation index  The transaction causes damages to Buyer. Shareholders sue Mr. James and the other parties that approved the transaction.

#### **Extent of disclosure index**

The extent of disclosure index has five components:

- Which corporate body can provide legally sufficient approval for the transaction. A score of 0 is assigned if it is the CEO or the managing director alone; 1 if the board of directors, the supervisory board or shareholders must vote and Mr. James is permitted to vote; 2 if the board of directors or the supervisory board must vote and Mr. James is not permitted to vote; 3 if shareholders must vote and Mr. James is not permitted to vote.
- Whether it is required that an external body, for example, an external auditor, review the transaction before it takes place. A score of 0 is assigned if no; 1 if yes.
- Whether disclosure by Mr. James to the board of directors or the supervisory board is required. A score of 0 is assigned if no disclosure is required; 1 if a general disclosure of the existence of a conflict of interest is required without any specifics; 2 if full disclosure of all material facts relating to Mr. James's interest in the Buyer-Seller transaction is required.
- Whether immediate disclosure of the transaction to the public, the regulator or the shareholders is required.<sup>4</sup> A score of 0 is assigned if no disclosure is required; 1 if disclosure on the terms of the transaction is required but not on Mr. James's conflict of interest; 2 if disclosure on both the terms and Mr. James's conflict of interest is required.
- Whether disclosure in the annual report is required. A score of 0 is assigned if no disclosure on the transaction is required; 1 if disclosure on the terms of the transaction is required but not on Mr. James's conflict of interest; 2 if disclosure on both the terms and Mr. James's conflict of interest is required.

The index ranges from 0 to 10, with higher values indicating greater disclosure. In Poland, for example, the board of directors must approve the transaction and Mr. James is not allowed to vote (a score of 2). Poland does not require an external body to review the transaction (a score of 0). Before the transaction Mr. James must disclose his conflict of interest to the other directors, but he is not required to provide specific information about it (a score of 1). Buyer is required to disclose immediately all information affecting the stock price, including the conflict of interest (a score of 2). In its annual report Buyer must also disclose the terms of the transaction and Mr. James's ownership in Buyer and Seller (a score of 2). Adding these numbers gives Poland a score of 7 on the extent of disclosure index.

#### **Extent of director liability index**

The extent of director liability index has seven components:<sup>5</sup>

- Whether shareholder plaintiffs are able to sue directly or derivatively for the damage the transaction causes to the company. A score of 0 is assigned if suits are unavailable or are available only for shareholders holding more than 10% of the company's share capital; 1 if direct or derivative suits are available for shareholders holding 10% of share capital.
- Whether a shareholder plaintiff is able to hold Mr. James liable for the damage the Buyer-Seller transaction causes to the company. A score of 0 is assigned if Mr. James cannot be held liable or can be held liable only for fraud, bad faith or gross negligence; 1 if Mr. James can be held liable only if he influenced the approval of the transaction or was negligent; 2 if Mr. James can be held liable when the transaction is unfair or prejudicial to the other shareholders.
- Whether a shareholder plaintiff is able to hold the approving body (the CEO, members of the board of directors or members of the supervisory board) liable for the damage the transaction causes to the company. A score of

O is assigned if the approving body cannot be held liable or can be held liable only for fraud, bad faith or gross negligence; 1 if the approving body can be held liable for negligence; 2 if the approving body can be held liable when the transaction is unfair or prejudicial to the other shareholders.

- Whether Mr. James pays damages for the harm caused to the company upon a successful claim by the shareholder plaintiff. A score of 0 is assigned if no; 1 if yes.
- Whether Mr. James repays profits made from the transaction upon a successful claim by the shareholder plaintiff. A score of 0 is assigned if no; 1 if yes.
- Whether Mr. James is disqualified upon a successful claim by the shareholder plaintiff. A score of 0 is assigned if no; 1 if he is disqualified that is, disallowed from representing or holding a managerial position in any company for a year or more.
- Whether a court can void the transaction upon a successful claim by a shareholder plaintiff. A score of 0 is assigned if rescission is unavailable or is available only in case of fraud, bad faith or gross negligence; 1 if rescission is available when the transaction is oppressive or prejudicial to the other shareholders; 2 if rescission is available when the transaction is unfair or entails a conflict of interest.

The index ranges from 0 to 10, with higher values indicating greater liability of directors. In Austria, for example, derivative suits are available for shareholders holding 10% of share capital (a score of 1). Assuming that the prejudicial transaction was duly approved and disclosed, in order to hold Mr. James liable a plaintiff must prove that Mr. James influenced the approving body or acted negligently (a score of 1). To hold the other directors liable, a plaintiff must prove that they acted negligently (a score of 1). If Mr. James is found liable, he must pay damages (a score of 1) and is required to disgorge his profits (a score of 1). Mr. James

can be neither fined and imprisoned nor disqualified (a score of 0). The prejudicial transaction cannot be voided (a score of 0). Adding these numbers gives Austria a score of 5 on the extent of director liability index.

#### Ease of shareholder suits index

The ease of shareholder suits index has six components:

- Whether shareholders owning 10% of the company's share capital have the right to inspect the transaction documents before filing suit or request that a government inspector investigate the Buyer-Seller transaction without filing suit. A score of 0 is assigned if no; 1 if yes.
- What range of documents is available to the shareholder plaintiff from the defendant and witnesses during trial. A score of 1 is assigned for each of the following types of documents available: information that the defendant has indicated he intends to rely on for his defense; information that directly proves specific facts in the plaintiff's claim; and any information relevant to the subject matter of the claim.
- Whether the plaintiff can obtain categories of relevant documents from the defendant without identifying each document specifically. A score of 0 is assigned if no; 1 if yes.
- Whether the plaintiff can directly examine the defendant and witnesses during trial. A score of 0 is assigned if no; 1 if yes, with prior approval of the questions by the judge; 2 if yes, without prior approval.
- Whether the standard of proof for civil suits is lower than that for a criminal case. A score of 0 is assigned if no; 1 if yes.
- Whether shareholder plaintiffs can recover their legal expenses from the company. A score of 0 is assigned if no; 1 if plaintiffs can recover their legal expenses from the company only upon a successful outcome of their legal action or if payment of their attorney fees is contingent on a successful outcome; 2 if plaintiffs can

recover their legal expenses from the company regardless of the outcome of their legal action.

The index ranges from 0 to 10, with higher values indicating greater powers of shareholders to challenge the transaction. In Croatia, for example, a shareholder holding 10% of Buyer's shares can request that a government inspector review suspected mismanagement by Mr. James and the CEO without filing suit in court (a score of 1). The plaintiff can access documents that the defendant intends to rely on for his defense (a score of 1). The plaintiff must specifically identify the documents being sought (for example, the Buyer-Seller purchase agreement of July 15, 2015) and cannot simply request categories (for example, all documents related to the transaction) (a score of 0). The plaintiff can examine the defendant and witnesses during trial, without prior approval of the questions by the court (a score of 2). The standard of proof for civil suits is preponderance of the evidence, while the standard for a criminal case is beyond a reasonable doubt (a score of 1). The plaintiff can recover legal expenses from the company only upon a successful outcome of the legal action (a score of 1). Adding these numbers gives Croatia a score of 6 on the ease of shareholder suits index.

## Extent of conflict of interest regulation index

The extent of conflict of interest regulation index is the average of the extent of disclosure index, the extent of director liability index and the ease of shareholder suits index. The index ranges from 0 to 10, with higher values indicating stronger regulation of conflicts of interest.

## SHAREHOLDERS' RIGHTS IN CORPORATE GOVERNANCE

The extent of shareholder governance index measures shareholders' rights in corporate governance by distinguishing three dimensions of good governance: shareholders' rights and role in major corporate decisions (extent of shareholder rights index), governance safeguards protecting shareholders from undue board control and entrenchment (extent of ownership and control index) and corporate transparency on ownership stakes, compensation, audits and financial prospects (extent of corporate transparency index). The index also measures whether a subset of relevant rights and safeguards are available in limited companies.

#### Assumptions about the business

- The business (Buyer) is a publicly traded corporation listed on the economy's most important stock exchange. If there is no stock exchange in the economy, it is assumed that Buyer is a large private company with multiple shareholders. Examples of company forms that can be listed and have a large number of shareholders include: the Joint Stock Company (JSC), the Public Limited Company (PLC), the C Corporation, the Societas Europaea (SE), the Aktiengesellschaft (AG) and the Société Anonyme/Sociedad Anónima (SA).
- In 10 of the questions, the assessment is made "assuming that Buyer is a limited company." Buyer is instead a limited liability company or its functional equivalent: a distinct and simpler company form that cannot offer shares to the public. Examples include the Private Limited Company (Ltd), the Limited Liability Company (LLC), the Sociedad de Responsabilidad Limitada (SRL), the Gesellschaft mit beschränkter Haftung (GmbH) and the Société à Responsabilité Limitée (SARL).

## Extent of shareholder rights index

For each component of the extent of shareholder rights index, a score of 0 is assigned if the answer is no; 1 if yes. The index has 10 components:

 Whether the sale of 51% of Buyer's assets requires shareholder approval.

- Whether shareholders representing 10% of Buyer's share capital have the right to call for an extraordinary meeting of shareholders.
- Whether Buyer must obtain its shareholders' approval every time it issues new shares.
- Whether shareholders automatically receive preemption or subscription rights every time Buyer issues new shares.
- Whether the election and dismissal of the external auditor must be approved by the shareholders.
- Whether changes to rights associated with a class of shares are only possible if the holders of the affected shares approve those changes.
- Assuming that Buyer is a limited company, whether the sale of 51% of Buyer's assets requires member approval.
- Assuming that Buyer is a limited company, whether members representing 10% have the right to call for a meeting of members.
- Assuming that Buyer is a limited company, whether all members must consent to add a new member.
- Assuming that Buyer is a limited company, whether members must first offer their interest to the existing members before they can sell to non-members.

## Extent of ownership and control index

For each component of the extent of ownership and control index, a score of 0 is assigned if the answer is no; 1 if yes. The index has 10 components:

- Whether the same individual cannot be appointed CEO and chair of the board of directors.
- Whether the board of directors must include independent and nonexecutive board members.
- Whether shareholder can remove members of the board of directors without cause before the end of their term.
- Whether the board of directors must include a separate audit committee.

- Whether a potential acquirer must make a tender offer to all shareholders upon acquiring 50% of Buyer.
- Whether Buyer must pay declared dividends within a maximum period set by law.
- Whether a subsidiary cannot acquire shares issued by its parent company.
- Assuming that Buyer is a limited company, whether it must have a mechanism to resolve disagreements among members.
- Assuming that Buyer is a limited company, whether a potential acquirer must make a tender offer to all members upon acquiring 50% of Buyer.
- Assuming that Buyer is a limited company, whether Buyer must distribute profits within a maximum period set by law.

### Extent of corporate transparency index

For each component of the extent of corporate transparency index, a score of 0 is assigned if the answer is no; 1 if yes. The index has 10 components:

- Whether Buyer must disclose direct and indirect beneficial ownership stakes representing 5%.
- Whether Buyer must disclose information about board members' primary employment and directorships in other companies.
- Whether Buyer must disclose the compensation of individual managers.
- Whether a detailed notice of general meeting must be sent 21 calendar days before the meeting.
- Whether shareholders representing 5% of Buyer's share capital can put items on the general meeting agenda.
- Whether Buyer's annual financial statements must be audited by an external auditor.
- Whether Buyer must disclose its audit reports to the public.
- Assuming that Buyer is a limited company, whether members must meet at least once a year.
- Assuming that Buyer is a limited company, whether members

representing 5% can put items on the meeting agenda.

 Assuming that Buyer is a limited company larger than a threshold set by law, whether its annual financial statements must be audited by an external auditor.

## Extent of shareholder governance index

The extent of shareholder governance index is the average of the extent of shareholder rights index, the extent of ownership and control index and the extent of corporate transparency index. The index ranges from 0 to 10, with higher values indicating stronger rights of shareholders in corporate governance.

#### REFORMS

The protecting minority investors indicator set captures changes related to the regulation of related-party transactions as well as corporate governance every year. Depending on the impact on the data, certain changes are listed in the summaries of *Doing Business* reforms in 2016/2017 section of the report in order to acknowledge the implementation of significant changes. They are divided into two types: reforms that make it easier to do business and changes that make it more difficult to do business. The protecting minority investors indicator set uses the following criteria to recognize a reform.

All legislative and regulatory changes that impact the score assigned to a given economy on any of the 48 questions comprising the six indicators on minority investor protection are classified as a reform. The change must be mandatory, meaning that failure to comply allows shareholders to sue in court or for sanctions to be leveled by a regulatory body such as the company registrar, the capital market authority or the securities and exchange commission. Guidelines, model rules, principles, recommendations and duties to explain in case of non-compliance are excluded. When a change exclusively affects companies that are listed on the stock exchange, it will be captured only if the stock exchange has 10 or more equity listings. If the economy has no stock exchange or a stock exchange with less than 10 equity listings, the change is taken into account only if it affects companies irrespective of whether their shares are listed or not.

Reforms impacting the protecting minority investors indicator set include amendments to or the introduction of a new companies act, commercial code, securities regulation, code of civil procedure, court rules, law, decree, order, supreme court decision, or stock exchange listing rule. The changes must affect the rights and duties of issuers, company managers, directors and shareholders in connection with related-party transactions or. more generally, the aspects of corporate governance measured by the indicators. For example, in a given economy, relatedparty transactions have to be approved by the board of directors including board members who have a personal financial interest in seeing the transaction succeed. This economy introduces a law requiring that related-party transactions be approved instead by a general meeting of shareholders and that excludes shareholders with conflicting interests from participating in the vote. This law would result in a 2-point increase on the corresponding question in the extent of disclosure index and would therefore be acknowledged in the report.

The data details on protecting minority investors can be found for each economy at http://www.doingbusiness.org. The initial methodology was developed by Djankov, La Porta and others (2008).

#### **PAYING TAXES**

Doing Business records the taxes and mandatory contributions that a mediumsize company must pay in a given year as well as measures of the administrative burden of paying taxes and contributions and complying with postfiling procedures (figure 8.13). The project was developed and implemented in cooperation with PwC.<sup>6</sup> Taxes and contributions measured include the profit or corporate income tax. social contributions and labor taxes paid by the employer, property taxes, property transfer taxes, dividend tax, capital gains tax, financial transactions tax, waste collection taxes, vehicle and road taxes, and any other small taxes or fees.

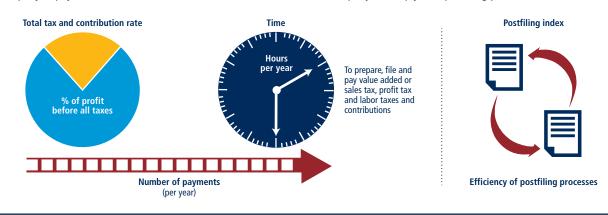
The ranking of economies on the ease of paying taxes is determined by sorting their distance to frontier scores for paying taxes. These scores are the simple average of the distance to frontier scores for each of the component indicators (figure 8.14), with a threshold and a nonlinear transformation applied to one of the component indicators, the total tax and contribution rate.<sup>7</sup> The threshold is defined

as the total tax and contribution rate at the 15th percentile of the overall distribution for all years included in the analysis up to and including *Doing Business 2015*, which is 26.1%. All economies with a total tax and contribution rate below this threshold receive the same score as the economy at the threshold.

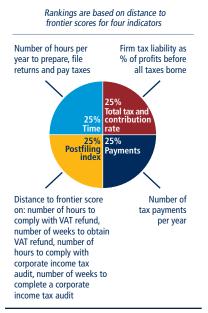
The threshold is not based on any economic theory of an "optimal tax rate" that minimizes distortions or maximizes efficiency in an economy's overall tax system. Instead, it is mainly empirical in nature, set at the lower end of the distribution of tax rates levied on medium-size enterprises in the manufacturing sector as observed through the paying taxes indicators. This reduces the bias in the total tax and contribution rate indicator toward economies that do not need to levy significant taxes on companies like the Doing Business standardized case study company because they raise public revenue in other ways-for example, through taxes on foreign companies, through taxes on sectors other than manufacturing or from natural resources (all of which are outside the scope of the methodology).

Doing Business measures all taxes and contributions that are government mandated (at any level—federal, state or local) and that apply to the standardized business and have an impact in its financial

**FIGURE 8.13** What are the time, total tax and contribution rate and number of payments necessary for a local medium-size company to pay all taxes and how efficient is it for a local medium-size company to comply with postfiling processes?



### **FIGURE 8.14** Paying taxes: tax compliance for a local manufacturing company



Note: All economies below the threshold receive the same score in the total tax and contribution rate component as the economies at the threshold. If both VAT and corporate income tax apply, the postfiling index is the simple average of the distance to frontier scores for each of the four components: time to comply with VAT refund, time to obtain VAT refund, time to complete a corporate income tax audit and time to complete a corporate income tax audit. If only VAT or corporate income tax applies, the postfiling index is the simple average of the scores for only the two components pertaining to the applicable tax. If neither VAT nor corporate income tax applies, the postfiling index is not included in the ranking of the ease of paying taxes.

statements. In doing so, Doing Business goes beyond the traditional definition of a tax. As defined for the purposes of government national accounts, taxes include only compulsory, unrequited payments to general government. Doing Business departs from this definition because it measures imposed charges that affect business accounts, not government accounts. One main difference relates to labor contributions. The Doing Business measure includes government-mandated contributions paid by the employer to a requited private pension fund or workers' insurance fund. It includes, for example, Australia's compulsory superannuation guarantee and workers' compensation insurance. For the purpose of calculating the total tax and contribution rate (defined below), only taxes borne are included. For example, value added taxes (VAT) are generally excluded (provided that they are not irrecoverable) because they do not affect the accounting profits of the business—that is, they are not reflected in the income statement. They are, however, included for the purpose of the compliance measures (time and payments), as they add to the burden of complying with the tax system.

Doing Business uses a case scenario to measure the taxes and contributions paid by a standardized business and the complexity of an economy's tax compliance system. This case scenario uses a set of financial statements and assumptions about transactions made over the course of the year. In each economy tax experts from a number of different firms (in many economies these include PwC) compute the taxes and mandatory contributions due in their jurisdiction based on the standardized case study facts. Information is also compiled on the frequency of filing and payments, the time taken to comply with tax laws in an economy, the time taken to request and process a VAT refund claim and the time taken to comply with and complete a corporate income tax audit. To make the data comparable across economies, several assumptions about the business and the taxes and contributions are used.

#### Assumptions about the business The business:

- Is a limited liability, taxable company. If there is more than one type of limited liability company in the economy, the limited liability form most common among domestic firms is chosen. The most common form is reported by incorporation lawyers or the statistical office.
- Started operations on January 1, 2015. At that time the company purchased all the assets shown in its balance sheet and hired all its workers.
- Operates in the economy's largest business city. For 11 economies the data are also collected for the second largest business city (table 8A.1).

- Is 100% domestically owned and has five owners, all of whom are natural persons.
- At the end of 2015, has a start-up capital of 102 times income per capita.
- Performs general industrial or commercial activities. Specifically, it produces ceramic flowerpots and sells them at retail. It does not participate in foreign trade (no import or export) and does not handle products subject to a special tax regime, for example, liquor or tobacco.
- At the beginning of 2016, owns two plots of land, one building, machinery, office equipment, computers and one truck and leases one truck.
- Does not qualify for investment incentives or any benefits apart from those related to the age or size of the company.
- Has 60 employees—4 managers, 8 assistants and 48 workers. All are nationals, and one manager is also an owner. The company pays for additional medical insurance for employees (not mandated by any law) as an additional benefit. In addition, in some economies reimbursable business travel and client entertainment expenses are considered fringe benefits. When applicable, it is assumed that the company pays the fringe benefit tax on this expense or that the benefit becomes taxable income for the employee. The case study assumes no additional salary additions for meals, transportation, education or others. Therefore, even when such benefits are frequent, they are not added to or removed from the taxable gross salaries to arrive at the labor tax or contribution calculation.
- Has a turnover of 1,050 times income per capita.
- Makes a loss in the first year of operation.
- Has a gross margin (pretax) of 20% (that is, sales are 120% of the cost of goods sold).
- Distributes 50% of its net profits as dividends to the owners at the end of the second year.

- Sells one of its plots of land at a profit at the beginning of the second year.
- Is subject to a series of detailed assumptions on expenses and transactions to further standardize the case. For example, the owner who is also a manager spends 10% of income per capita on traveling for the company (20% of this owner's expenses are purely private, 20% are for entertaining customers, and 60% are for business travel). All financial statement variables are proportional to 2012 income per capita (this is an update from Doing Business 2013 and previous years' reports. where the variables were proportional to 2005 income per capita). For some economies a multiple of two or three times income per capita has been used to estimate the financial statement variables.8 The 2012 income per capita was not sufficient to bring the salaries of all the case study employees up to the minimum wage thresholds that exist in these economies.

## Assumptions about the taxes and contributions

- All the taxes and contributions recorded are those paid in the second year of operation (calendar year 2016). A tax or contribution is considered distinct if it has a different name or is collected by a different agency. Taxes and contributions with the same name and agency, but charged at different rates depending on the business, are counted as the same tax or contribution.
- The number of times the company pays taxes and contributions in a year is the number of different taxes or contributions multiplied by the frequency of payment (or withholding) for each tax. The frequency of payment includes advance payments (or withholding) as well as regular payments (or withholding).

#### **Tax payments**

The tax payments indicator reflects the total number of taxes and contributions paid, the method of payment, the frequency of payment, the frequency of filing and the number of agencies involved for the standardized case study company during the second year of operation (table 8.11). It includes taxes withheld by the company, such as sales tax, VAT and employee-borne labor taxes. These taxes are traditionally collected by the company from the consumer or employee on behalf of the tax agencies. Although they do not affect the income statements of the company, they add to the administrative burden of complying with the tax system and so are included in the tax payments measure.

The number of payments takes into account electronic filing. Where full electronic filing and payment is allowed and it is used by the majority of medium-size businesses, the tax is counted as paid once a year even if filings and payments are more frequent. For payments made through third parties, such as tax on interest paid by a financial institution or fuel tax paid by a fuel distributor, only one payment is included even if payments are more frequent.

Where two or more taxes or contributions are filed for and paid jointly using the same form, each of these joint payments is counted once. For example, if mandatory health insurance contributions and mandatory pension contributions are filed for and paid together, only one of these contributions would be included in the number of payments.

#### Time

Time is recorded in hours per year. The indicator measures the time taken to prepare, file and pay three major types of taxes and contributions: the corporate income tax, value added or sales tax, and labor taxes, including payroll taxes and social contributions. Preparation time includes the time to collect all information necessary to compute the tax payable and to calculate the amount payable. If separate accounting books must be kept for tax purposes—or separate calculations made—the time associated with these processes is included. This

### TABLE 8.11 What do the paying taxes indicators measure?

Tax payments for a manufacturing company in 2016 (number per year adjusted for electronic and joint filing and payment)

Total number of taxes and contributions paid, including consumption taxes (value added tax, sales tax or goods and service tax)

Method and frequency of filing and payment

Time required to comply with three major taxes (hours per year)

Collecting information and computing the tax payable

Completing tax return forms, filing with proper agencies

Arranging payment or withholding

Preparing separate mandatory tax accounting books, if required

### Total tax and contribution rate (% of profit before all taxes)

Profit or corporate income tax

Social contributions and labor taxes paid by the employer

Property and property transfer taxes

Dividend, capital gains and financial transactions taxes

Waste collection, vehicle, road and other taxes

#### Postfiling index

Compliance time of a VAT refund process

Time to receive a VAT refund

Compliance time of correcting an error in the corporate income tax return including compliance with an audit process if applicable

Time to complete a corporate income tax audit

extra time is included only if the regular accounting work is not enough to fulfill the tax accounting requirements. Filing time includes the time to complete all necessary tax return forms and file the relevant returns at the tax authority. Payment time considers the hours needed to make the payment online or in person. Where taxes and contributions are paid in person, the time includes delays while waiting.

#### **Total tax and contribution rate**

The total tax and contribution rate measures the amount of taxes and mandatory contributions borne by the business in the second year of operation, expressed as a share of commercial profit. *Doing Business 2018* reports

the total tax and contribution rate for calendar year 2016. The total amount of taxes and contributions borne is the sum of all the different taxes and contributions payable after accounting for allowable deductions and exemptions. The taxes withheld (such as personal income tax) or collected by the company and remitted to the tax authorities (such as VAT, sales tax or goods and service tax) but not borne by the company are excluded. The taxes included can be divided into five categories: profit or corporate income tax, social contributions and labor taxes paid by the employer (for which all mandatory contributions are included, even if paid to a private entity such as a requited pension fund), property taxes, turnover taxes and other taxes (such as municipal fees and vehicle taxes). Fuel taxes are no longer included in the total tax and contribution rate because of the difficulty of computing these taxes in a consistent way for all economies covered. The fuel tax amounts are in most cases very small, and measuring these amounts is often complicated because they depend on fuel consumption. Fuel taxes continue to be counted in the number of payments.

The total tax and contribution rate is designed to provide a comprehensive measure of the cost of all the taxes a business bears. It differs from the statutory tax rate, which merely provides the

factor to be applied to the tax base. In computing the total tax and contribution rate, the actual tax or contribution payable is divided by commercial profit. Data for Iraq are provided as an example (table 8.12).

Commercial profit is essentially net profit before all taxes and contributions borne. It differs from the conventional profit before tax, reported in financial statements. In computing profit before tax, many of the taxes borne by a firm are deductible. In computing commercial profit, these taxes are not deductible. Commercial profit therefore presents a clear picture of the actual profit of a business before any of the taxes it bears in the course of the fiscal year.

Commercial profit is computed as sales minus cost of goods sold, minus gross salaries, minus administrative expenses, minus other expenses, minus provisions, plus capital gains (from the property sale) minus interest expense, plus interest income and minus commercial depreciation. To compute the commercial depreciation, a straight-line depreciation method is applied, with the following rates: 0% for the land, 5% for the building, 10% for the machinery, 33% for the computers, 20% for the office equipment, 20% for the truck and 10% for business development expenses. Commercial profit amounts to 59.4 times income per capita.

The methodology for calculating the total tax and contribution rate is broadly consistent with the Total Tax Contribution framework developed by PwC and the calculation within this framework for taxes borne. But while the work undertaken by PwC is usually based on data received from the largest companies in the economy, Doing Business focuses on a case study for a standardized mediumsize company.

#### **Postfiling index**

The postfiling index is based on four components-time to comply with VAT refund, time to obtain VAT refund, time to comply with corporate income tax audit and time to complete a corporate income tax audit. If both VAT and corporate income tax apply, the postfiling index is the simple average of the distance to frontier scores for each of the four components. If only VAT or corporate income tax applies, the postfiling index is the simple average of the scores for only the two components pertaining to the applicable tax. If neither VAT nor corporate income tax applies, the postfiling index is not included in the ranking of the ease of paying taxes.

The definition of a tax audit includes any interaction between the taxpayer and the tax authority post filing of the tax return and payment of the tax liability due. Tax audit will include a correspondence between the taxpayer and the

| TABLE 8.12         Computing the total tax and contribution rate for Iraq |                |                               |   |                           |                                 |  |  |  |
|---|----------------|-------------------------------|---|---------------------------|---------------------------------|--|--|--|
|   | Statutory rate | Taxable base <i>b</i><br>(ID) | Actual tax payable<br>a = r x b<br>(ID) | Commercial profit<br>(ID) | Total tax and contribution rate |  |  |  |
| Corporate income tax (taxable income)                                     | 15             | 452,461,855                   | 67,869,278                              | 453,188,210               | 14.98%                          |  |  |  |
| Employer paid—Social security contributions (taxable wages)               | 12             | 511,191,307                   | 61,342,957                              | 453,188,210               | 13.54%                          |  |  |  |
| Employee paid—Social security contributions (taxable wages)               | 5.00%          | 511,191,307                   |   |                           | Not included                    |  |  |  |
| Stamp duty on contracts   | Fixed fee      | Varies                        | Small amount                            |                           | Small amount                    |  |  |  |
| Real Estate Ownership Transfer tax  | 0%—6%          | Value of property             | 10,480,197                              | 453,188,210               | 2.31%                           |  |  |  |
| Total   |                |                               | 139,692,432                             |                           | 30.82%                          |  |  |  |

Source: Doing Business database.

Note: Commercial profit is assumed to be 59.4 times income per capita. ID is Iraqi dinar.

\* Profit before all taxes borne.

tax authority examining the taxpayers records and dealings to verify whether such taxpayers have correctly assessed and reported their tax liability and fulfilled other obligations.

The indicators are based on expanded case study assumptions.

## Assumptions about the VAT refund process

- In June 2016, TaxpayerCo. makes a large capital purchase: one additional machine for manufacturing pots.
- The value of the machine is 65 times income per capita of the economy.
- Sales are equally spread per month (that is, 1,050 times income per capita divided by 12).
- Cost of goods sold are equally expensed per month (that is, 875 times income per capita divided by 12).
- The seller of the machinery is registered for VAT.
- Excess input VAT incurred in June will be fully recovered after four consecutive months if the VAT rate is the same for inputs, sales and the machine and the tax reporting period is every month.
- Input VAT will exceed output VAT in June 2016 (table 8.13).

#### Assumptions about the corporate income tax audit process

- An error in the calculation of the income tax liability (for example, use of incorrect tax depreciation rates, or incorrectly treating an expense as tax deductible) leads to an incorrect income tax return and consequently an underpayment of corporate income tax.
- TaxpayerCo. discovered the error and voluntarily notified the tax authority of the error in the corporate income tax return.
- The value of the underpaid income tax liability is 5% of the corporate income tax liability due.
- TaxpayerCo. submits the corrected information after the deadline for

| TABLE 8.13 Computing the value of the VAT input tax credit for Albania |                      |                         |                              |  |  |  |  |  |
|--|----------------------|-------------------------|------------------------------|--|--|--|--|--|
|  | VAT rate<br><i>R</i> | Output VAT<br>R x Sales | Input VAT<br>(R x A + R x B) |  |  |  |  |  |
| <b>Sales =</b><br>ALL 37,398,864.84                                    | 20%                  | ALL 7,479,772.97        |                              |  |  |  |  |  |
|  |                      |                         |                              |  |  |  |  |  |
| Capital purchase (A) = ALL 27,782,013.88                               | 20%                  |                         | ALL 5,556,402.78             |  |  |  |  |  |
| Raw material expenses (B) = ALL 31,165,720.70                          | 20%                  |                         | ALL 6,233,144.14             |  |  |  |  |  |
|  |                      |                         |                              |  |  |  |  |  |
| VAT refund<br>(R x A + R x B) – (R x Sales)                            |                      |                         | ALL 4,309,773.95             |  |  |  |  |  |

Source: Doing Business database.

Note: ALL is Albanian lek.

submitting the annual tax return, but within the tax assessment period.

#### Time to comply with VAT refund

Time is recorded in hours. The indicator has two parts:

- The process of claiming a VAT refund. Time includes: time spent by TaxpayerCo. on gathering VAT information from internal sources, including time spent on any additional analysis of accounting information and calculating the VAT refund amount; time spent by TaxpayerCo. on preparing the VAT refund claim; time spent by TaxpayerCo. preparing any additional documents that are needed to substantiate the claim for the VAT refund; time spent submitting the VAT refund claim and additional documents if that submission is done separately from the submission of the standard VAT return; time spent making representation at the tax office if required; and time spent by TaxpayerCo. completing any other mandatory activities or tasks associated with the VAT refund (table 8.13). As a continuation of the methodology change in Doing Business 2017, the time spent submitting the VAT refund and additional documents-if that submission is done separately from the submission of the standard VAT return—is added starting from Doing Business 2018.
- The process of a VAT audit. This is captured if a request for a VAT cash

refund due to a capital purchase triggers an audit in 50% or more of cases. Time includes: time spent by TaxpayerCo. on gathering information and preparing any documentation (information such as receipts, financial statements, pay stubs) as required by the tax auditor; time spent by TaxpayerCo. on submitting the documents requested by the auditor.

A total estimate of zero hours is recorded if the process of claiming a VAT refund is done automatically within the standard VAT return without the need to complete any additional section or part of the return, no additional documents or tasks are required as a result of the input tax credit and in 50% or more of similar cases the company will not be subjected to an audit.

An estimate of half an hour is recorded for submission of documents if the submission is done electronically and is a matter of minutes. An estimate of zero hours is recorded in the case of a field audit if documents are submitted in person and at the taxpayer's premises.

In Kosovo, for example, taxpayers spend 35.5 hours complying with the process of claiming a VAT refund. Taxpayers must submit a special form for a VAT refund request in addition to the standard VAT return. Taxpayers spend two hours gathering information from internal sources and accounting records and 1 hour to prepare the form. Taxpayers must also prepare and have available for review all purchase and sales invoices for the past three months, a business explanation of VAT overpayment for large purchases or investments, bank statements, any missing tax declaration and a copy of fiscal and VAT certificates. Taxpayers spend four hours preparing these additional documents and five hours and thirty minutes submitting these documents in person at the tax authority office. Taxpayers must also appear in person at the tax office to explain the VAT refund claim and the reasons for the excess input VAT in the month of June. This takes three hours. Additionally, the claim for a VAT refund would trigger a full audit at the taxpayer's premises. Taxpayers spend 20 hours preparing the documents requested by the auditor including purchase and sales invoices, bills, bank transactions, records on accounting software, tax returns and contracts. Taxpayers submit the documents to the auditor in person at their premises (zero hours for submission).

#### **Time to obtain VAT refund**

Time is recorded in weeks. Time measures the total waiting time to receive a VAT refund from the moment the request has been submitted. If a request for a VAT cash refund due to a capital purchase will trigger an audit in 50% or more of cases time includes time to start the audit from the moment of claiming the VAT refund, time spent by TaxpayerCo. interacting with the auditor from the moment an audit begins until there are no further interactions between TaxpayerCo. and the auditor (including the various rounds of interactions between TaxpayerCo. and the auditor), the time spent waiting for the tax auditor to issue the final audit decision from the moment TaxpaverCo. has submitted all relevant information and documents and there are no further interactions between TaxpayerCo. and the auditor and the time spent waiting for the release of the VAT refund payment from the moment the final audit decision has been issued by the auditor. As a continuation of the methodology change in Doing Business 2017, two new time components are added starting from Doing Business 2018. These include: time to start the tax audit and time waiting for the release of the VAT refund payment.

Time also includes an average waiting time to submit the refund claim. The average waiting time to submit the refund claim is half a month if the VAT refund claim is filed monthly. The average waiting time to submit the refund claim is one month if the VAT refund claim is filed bimonthly. The average waiting time to submit the refund claim is one and a half months if the VAT refund claim is filed quarterly. The average waiting time to submit the refund claim is three months if the VAT refund claim is filed semi-annually. The average waiting time to submit the refund claim is six months if the VAT refund claim is filed annually.

Time includes the mandatory carry forward time before a VAT refund in cash can be paid. The carry forward time is zero if there is no mandatory carry forward period.

In Albania, for example, it takes 37.0 weeks to receive a VAT refund. The request for a VAT refund triggers an audit by the tax authorities. It takes four weeks for the tax authority to start the audit. Taxpayers spend 8.6 weeks interacting with the auditor and wait four weeks until the final assessment is issued. Taxpayers only receive the VAT refund after the audit is completed. Taxpavers wait five weeks for the release of the VAT refund payment. In Albania the taxpayers must carry forward the VAT refund for three consecutive VAT accounting periods (three months in the case of Albania) before a refund in cash is requested. The three months (13 weeks) carry forward period is included in the total time to receive a VAT refund. The VAT return is filed monthly and thus 0.5 month (2.1 weeks) is included in the total time to receive a VAT refund.

If an economy does not have a VAT, the economy will not be scored on the two indicators for a VAT refund process—time to comply with VAT refund and time to obtain VAT refund. This is the case in Bahrain. If an economy has a VAT and the purchase of a machine is not subject to VAT, the economy will not be scored on time to comply with VAT refund and time to obtain VAT refund. This is the case in Sierra Leone. If an economy has a VAT that was introduced in calendar year 2016 and there is not sufficient data to assess the refund process, the economy will not be scored on time to comply with VAT refund and time to obtain VAT refund.

If an economy has a VAT but the ability to claim a refund is restricted to specific categories of taxpayers that do not include the case study company, the economy is assigned a score of 0 on the distance to frontier score for time to comply with VAT refund and time to obtain VAT refund. In Bolivia, for example, only exporters are eligible to request a VAT refund. As a result, Bolivia receives a score of 0 on the distance to frontier score for time to comply with VAT refund and time to obtain VAT refund. If an economy has a VAT and the case study company is eligible to claim a refund but cash refunds do not occur in practice, the economy is assigned a score of 0 on the distance to frontier score for time to comply with VAT refund and time to obtain VAT refund. This is the case in Central African Republic. If an economy has a VAT but there is no refund mechanism in place, the economy is assigned a score of 0 on the distance to frontier score for time to comply with VAT refund and time to obtain VAT refund. This is the case in Sudan. If an economy has a VAT but input tax on a capital purchase is a cost on the business, the economy is scored 0 on the distance to frontier score for time to comply with VAT refund and time to obtain VAT refund. This is the case in Myanmar. As a continuation of the methodology change in Doing Business 2017, the methodology for the cases of mandatory carry forward of four months or more has been refined. All economies who mandate taxpayers to carry forward the excess input VAT for four months or more before a cash refund can be requested are coded, starting from Doing Business 2018, on the time to comply with VAT refund and time to obtain VAT

refund assuming that there is still some VAT credit remaining after the mandatory carry forward has passed.

### Time to comply with corporate income tax audit

Time is recorded in hours. The indicator has two parts:

- The process of notifying the tax authorities of the error, amending the return and making additional payment. Time includes: time spent by TaxpayerCo. gathering information and preparing the documents required to notify the tax authorities; time spent by TaxpayerCo. in submitting the documents; and time spent by TaxpayerCo. in making the additional tax payment if the payment is done separately from the submission of the amended corporate income tax return. As a continuation of the methodology change in Doing Business 2017, the time spent in making the additional tax payment was added starting from Doing Business 2018 only if the payment is not done separately from the submission of the amended return.
- The process of complying with a corporate income tax audit. This is captured if self-reporting an error in the corporate income tax return resulting in an underpayment of the corporate income tax due liability triggers an audit in 25% or more of cases. The threshold used for assessing the corporate income tax audit is lower than the threshold used in the case of the VAT cash refund. This is because the case study scenario of self-reporting an error in the corporate income tax return and resulting in an underpayment of the tax liability should only be an issue among a small sample of companies selected for a tax audit. On the contrary to the VAT cash refund, it is common that a onetime request for a VAT cash refund be exposed to a tax audit. Time includes: time spent by TaxpayerCo. on gathering information and preparing any documentation (information such as receipts, financial statements, pay

stubs) as required by the tax auditor; and time spent by TaxpayerCo. in submitting the documents requested by the auditor.

An estimate of half an hour is recorded for submission of documents or payment of the income tax liability due if the submission or payment is done electronically in several minutes. An estimate of zero hours is recorded in the case of a field audit if documents are submitted in person and at the taxpayer's premises.

In the Slovak Republic, for example, taxpayers would submit an amended corporate income tax return electronically. It takes taxpayers one hour to correct the error in the return, half an hour to submit the amended return online and half an hour to make the additional payment online. Amending a corporate income tax return per the case study scenario in the Slovak Republic would not trigger an audit. This brings the total compliance time to two hours.

### Time to complete a corporate income tax audit

Time is recorded in weeks. Time includes the time to start an audit from the moment the tax authority has been notified of the error in the corporate income tax return, time spent by TaxpayerCo. interacting with the auditor from the moment an audit begins until there are no further interactions between TaxpayerCo. and the auditor (including the various rounds of interactions between TaxpayerCo. and the auditor), and time spent waiting for the tax auditor to issue the final tax assessment from the moment TaxpayerCo. has submitted all relevant information and documents and there are no further interactions between TaxpayerCo. and the auditor. As a continuation of the methodology change in Doing Business 2017, the time to start the tax audit is now taken into account.

Time to complete a corporate income tax audit is recorded as zero if in less than 25% of similar cases the case study company will not go through an audit.

In Switzerland, for example, taxpayers are subject to a single-issue audit conducted at the taxpayer's premises as a result of amending a corporate income tax return per the case study scenario. Taxpayers wait 30 days (4.28 weeks) until the tax authority starts the audit and interact for a total of four days (0.57 weeks) with the auditor and wait for four weeks until the final assessment is issued by the auditor, resulting in a total of 8.86 weeks to complete a corporate income tax audit.

If an economy does not levy corporate income tax, the economy will not be scored on the two indicators: time to comply with corporate income tax audit and time to complete a corporate income tax audit. This is the case in Vanuatu.

An economy receives a "no practice" mark on the payments, time, total tax and contribution rate and postfiling index indicators if the economy does not levy any taxes or mandatory contributions.

#### REFORMS

The paying taxes indicator set tracks changes related to the different taxes and mandatory contributions that a mediumsize company must pay in a given year, the administrative burden of paying taxes and contributions and the administrative burden of complying with two postfiling processes (VAT refund, and tax audit) per calendar year. Depending on the impact on the data, certain changes are classified as reforms and listed in the summaries of Doing Business reforms in 2016/2017 section of the report in order to acknowledge the implementation of significant changes. Reforms are divided into two types: those that make it easier to do business and those changes that make it more difficult to do business. The paying taxes indicator set uses one criterion to recognize a reform.

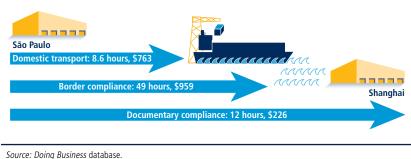
The aggregate gap on the overall distance to frontier of the indicator set is used to assess the impact of data changes. Any data update that leads to a change of 2% or more on the distance to frontier gap is classified as a reform (for more details. see the chapter on the distance to frontier and ease of doing business ranking). For example, if the implementation of a new electronic system for filing or paying one of the three major taxes (corporate income tax, VAT, labor taxes and mandatory contributions) reduces the time or the number of payments in a way that the overall gap decreases by 2% or more, such change is classified as a reform. Alternatively, minor updates to tax rates or fixed charges or other smaller changes in the indicators that have an aggregate impact less than 2% on the gap are not classified as a reform, but their impact is still reflected on the most updated indicators for this indicator set.

The data details on paying taxes can be found for each economy at http://www .doingbusiness.org. This methodology was developed by Djankov and others (2010).

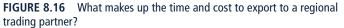
#### **TRADING ACROSS BORDERS**

Doing Business records the time and cost associated with the logistical process of exporting and importing goods. Doing Business measures the time and cost (excluding tariffs) associated with three sets of procedures-documentary compliance, border compliance and domestic transport—within the overall process of exporting or importing a shipment of goods. Figure 8.15, using the example of Brazil (as exporter) and China (as importer), shows the process of exporting a shipment from a warehouse in the origin economy to a warehouse in an overseas trading partner through a port. Figure 8.16, using the example of Kenya (as exporter) and Uganda (as importer), shows the process of exporting a shipment from a warehouse in the origin economy to a warehouse in a regional trading partner through a land border. The ranking of economies on the ease of trading across borders is determined by sorting their distance to frontier scores for trading across borders. These scores are the simple average of the distance to frontier scores for

**FIGURE 8.15** What makes up the time and cost to export to an overseas trading partner?









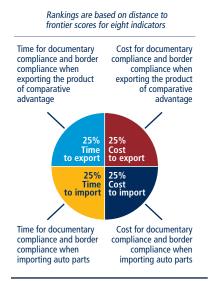
Source: Doing Business database.

the time and cost for documentary compliance and border compliance to export and import (figure 8.17).

Although Doing Business collects and publishes data on the time and cost for domestic transport, it does not use these data in calculating the distance to frontier score for trading across borders or the ranking on the ease of trading across borders. The main reason for this is that the time and cost for domestic transport are affected by many external factorssuch as the geography and topography of the transit territory, road capacity and general infrastructure, proximity to the nearest port or border, and the location of warehouses where the traded goods are stored—and so are not directly influenced by an economy's trade policies and reforms.

The data on trading across borders are gathered through a questionnaire administered to local freight forwarders, customs brokers, port authorities and traders. If an economy has no formal, large-scale, private sector cross-border trade taking place as a result of government restrictions, armed conflict or a natural disaster,

### **FIGURE 8.17** Trading across borders: time and cost to export and import



*Note:* The time and cost for domestic transport and the number of documents to export and import are measured but do not count for the rankings.

it is considered a "no practice" economy. A "no practice" economy receives a distance to frontier score of 0 for all the trading across borders indicators.

#### Assumptions of the case study

To make the data comparable across economies, several assumptions are made about the traded goods and the transactions:

- For each of the 190 economies covered by *Doing Business*, it is assumed that a shipment is located in a warehouse in the largest business city of the exporting economy and travels to a warehouse in the largest business city of the importing economy. For 11 economies the data are also collected, under the same case study assumptions, for the second largest business city (table 8A.1).
- The import and export case studies assume different traded products. It is assumed that each economy imports a standardized shipment of 15 metric tons of containerized auto parts (HS 8708) from its natural import partner-the economy from which it imports the largest value (price times quantity) of auto parts. It is assumed that each economy exports the product of its comparative advantage (defined by the largest export value) to its natural export partner-the economy that is the largest purchaser of this product. Precious metal and gems, mineral fuels, oil products, live animals, residues and waste of foods and products as well as pharmaceuticals are excluded from the list of possible export products, however, and in these cases the second largest product category is considered as needed.
- A shipment is a unit of trade. Export shipments do not necessarily need to be containerized, while import shipments of auto parts are assumed to be containerized.
- If government fees are determined by the value of the shipment, the value is assumed to be \$50,000.
- The product is new, not secondhand or used merchandise.

- The exporting/importing firm hires and pays for a freight forwarder or customs broker (or both) and pays for all costs related to domestic transport, clearance and mandatory inspections by customs and other agencies, port or border handling, documentary compliance fees and the like.
- The mode of transport is the one most widely used for the chosen export or import product and the trading partner, as is the seaport or land border crossing.
- All electronic submissions of information requested by any government agency in connection with the shipment are considered to be documents obtained, prepared and submitted during the export or import process.
- A port or border is defined as a place (seaport or land border crossing) where merchandise can enter or leave an economy.
- Government agencies considered relevant are agencies such as customs, port authorities, road police, border guards, standardization agencies, ministries or departments of agriculture or industry, national security agencies, central banks and any other government authorities.

#### Time

Time is measured in hours, and 1 day is 24 hours (for example, 22 days are recorded as  $22 \times 24 = 528$  hours). If customs clearance takes 7.5 hours, the data are recorded as is. Alternatively, suppose that documents are submitted to a customs agency at 8:00 a.m., are processed overnight and can be picked up at 8:00 a.m. the next day. In this case the time for customs clearance would be recorded as 24 hours because the actual procedure took 24 hours.

#### Cost

Insurance cost and informal payments for which no receipt is issued are excluded from the costs recorded. Costs are reported in U.S. dollars. Contributors are asked to convert local currency into U.S. dollars based on the exchange rate prevailing on the day they answer the questionnaire. Contributors are private sector experts in international trade logistics and are informed about exchange rates and their movements.

#### **Documentary compliance**

Documentary compliance captures the time and cost associated with compliance with the documentary requirements of all government agencies of the origin economy, the destination economy and any transit economies (table 8.14). The aim is to measure the total burden of preparing the bundle of documents that will enable completion of the international trade for the product and partner pair assumed in the case study. As a shipment moves from Mumbai to New York City, for example, the freight forwarder must prepare and submit documents to the customs agency in India, to the port authorities in Mumbai and to the customs agency in New York City.

The time and cost for documentary compliance include the time and cost for obtaining documents (such as time spent to get the document issued and stamped); preparing documents (such as time spent gathering information to complete the customs declaration or certificate of origin); processing documents (such as time spent waiting for the relevant authority to issue a phytosanitary certificate); presenting documents (such as time spent showing a port terminal receipt to port authorities); and submitting documents (such as time spent submitting a customs declaration to the customs agency in person or electronically).

All electronic or paper submissions of information requested by any government agency in connection with the shipment are considered to be documents obtained, prepared and submitted during the export or import process. All documents prepared by the freight forwarder or customs broker for the product and partner pair assumed in the case study are included regardless of whether they are required by law or in practice. Any documents prepared and submitted so as to get access

#### TABLE 8.14 What do the indicators on the time and cost to export and import cover?

#### Documentary compliance

Obtaining, preparing and submitting documents during transport, clearance, inspections and port or border handling in origin economy

Obtaining, preparing and submitting documents required by destination economy and any transit economies

Covers all documents required by law and in practice, including electronic submissions of information as well as non-shipment-specific documents necessary to complete the trade

#### Border compliance

Customs clearance and inspections by customs

Inspections by other agencies (if applied to more than 20% of shipments)

Port or border handling at most widely used port or border of economy

Domestic transport

Loading and unloading of shipment at warehouse, dry port or border

Transport by most widely used mode between warehouse and terminal or dry port

Transport by most widely used mode between terminal or dry port and most widely used border or port

Traffic delays and road police checks while shipment is en route

to preferential treatment—for example, a certificate of origin—are included in the calculation of the time and cost for documentary compliance. Any documents prepared and submitted because of a perception that they ease the passage of the shipment are also included (for example, freight forwarders may prepare a packing list because in their experience this reduces the probability of physical or other intrusive inspections).

In addition, any documents that are mandatory for exporting or importing are included in the calculation of time and cost. Documents that need to be obtained only once are not counted, however. And *Doing Business* does not include documents needed to produce and sell in the domestic market—such as certificates of third-party safety standards testing that may be required to sell toys domestically—unless a government agency needs to see these documents during the export process.

#### **Border compliance**

Border compliance captures the time and cost associated with compliance with the economy's customs regulations and with regulations relating to other inspections that are mandatory in order for the shipment to cross the economy's border, as well as the time and cost for handling that takes place at its port or border. The time and cost for this segment include time and cost for customs clearance and inspection procedures conducted by other agencies. For example, the time and cost for conducting a phytosanitary inspection would be included here.

The computation of border compliance time and cost depends on where the border compliance procedures take place, who requires and conducts the procedures and what is the probability that inspections will be conducted. If all customs clearance and other inspections take place at the port or border at the same time, the time estimate for border compliance takes this simultaneity into account. It is entirely possible that the border compliance time and cost could be negligible or zero, as in the case of trade between members of the European Union or other customs unions.

If some or all customs or other inspections take place at other locations, the time and cost for these procedures are added to the time and cost for those that take place at the port or border. In Kazakhstan, for example, all customs clearance and inspections take place at a customs post in Almaty that is not at the land border between Kazakhstan and China. In this case border compliance time is the sum of the time spent at the terminal in Almaty and the handling time at the border.

Doing Business asks contributors to estimate the time and cost for clearance and inspections by customs agenciesdefined as documentary and physical inspections for the purpose of calculating duties by verifying product classification, confirming quantity, determining origin and checking the veracity of other information on the customs declaration. (This category includes all inspections aimed at preventing smuggling.) These are clearance and inspection procedures that take place in the majority of cases and thus are considered the "standard" case. The time and cost estimates capture the efficiency of the customs agency of the economy.

Doing Business also asks contributors to estimate the total time and cost for clearance and inspections by customs and all other agencies for the specified product. These estimates account for inspections related to health, safety, phytosanitary standards, conformity and the like, and thus capture the efficiency of agencies that require and conduct these additional inspections.

If inspections by agencies other than customs are conducted in 20% or fewer cases, the border compliance time and cost measures take into account only clearance and inspections by customs (the standard case). If inspections by other agencies take place in more than 20% of cases, the time and cost measures account for clearance and inspections by all agencies. Different types of inspections may take place with different probabilities—for example, scanning may take place in 100% of cases while physical inspection occurs in 5% of cases. In situations like this, Doing Business would count the time only for scanning because it happens in more than 20% of cases while physical inspection does not. The border compliance time and cost for an economy do not include the time and cost for compliance with the regulations of any other economy.

#### **Domestic transport**

Domestic transport captures the time and cost associated with transporting the shipment from a warehouse in the largest business city of the economy to the most widely used seaport or land border of the economy. For 11 economies the data are also collected for the second largest business city (table 8A.1). This set of procedures captures the time for (and cost of) the actual transport; any traffic delays and road police checks: as well as time spent on loading or unloading at the warehouse or border. For a coastal economy with an overseas trading partner, domestic transport captures the time and cost from the loading of the shipment at the warehouse until the shipment reaches the economy's port (figure 8.15). For an economy trading through a land border, domestic transport captures the time and cost from the loading of the shipment at the warehouse until the shipment reaches the economy's land border (figure 8.16).

The time and cost estimates are based on the most widely used mode of transport (truck, train, riverboat) and the most widely used route (road, border posts) as reported by contributors. The time and cost estimates are based on the mode and route chosen by the majority of contributors. For the 11 economies for which data are collected for both the largest and the second largest business city, Doing Business allows the most widely used route and the most widely used mode of transport to be different for the two cities. For example, shipments from Delhi are transported by train to Mundra port for export, while shipments from Mumbai travel by truck to Nhava Sheva port to be exported.

In the export case study, as noted, *Doing Business* does not assume a containerized shipment, and time and cost estimates may be based on the transport of 15 tons of noncontainerized products. In the import case study auto parts are assumed to be containerized. In the cases where cargo is containerized, the time and cost for transport and other procedures are based on a shipment consisting of homogeneous cargo belonging to a single Harmonized System (HS) classification code. This assumption is particularly important for inspections, because shipments of homogeneous products are often subject to fewer and shorter inspections than shipments of products belonging to various HS codes.

In some cases the shipment travels from the warehouse to a customs post or terminal for clearance or inspections and then travels onward to the port or border. In these cases the domestic transport time is the sum of the time for both transport segments. The time and cost for clearance or inspections are included in the measures for border compliance, however, not in those for domestic transport.

#### REFORMS

The trading across borders indicator set records the time and cost associated with the logistical process of exporting and importing goods every year. Depending on the impact on the data, certain changes are classified as reforms and listed in the summaries of Doing Business reforms in 2016/17 section of the report in order to acknowledge the implementation of significant changes. Reforms are divided into two types: those that make it easier to do business and those changes that make it more difficult to do business. The trading across borders indicator set uses a standard criterion to recognize a reform.

The aggregate gap on the overall distance to frontier of the indicator set is used to assess the impact of data changes. Any data update that leads to a change of 2% or more on the distance to frontier gap is classified as a reform (for more details, see the chapter on the distance to frontier and ease of doing business ranking). For example, if the implementation of a single window system reduces time or cost in a way that the overall gap decreases by 2% or more, such change is classified as a reform. Minor shipping fee updates or other small changes on the indicators that have an aggregate impact of less than 2% on the gap are not classified as a reform, yet, but their impact is still reflected on the most updated indicators for this indicator set.

The data details on trading across borders can be found for each economy at http:// www.doingbusiness.org. This methodology was initially developed by Djankov and others (2008) and was revised in 2015.

#### **ENFORCING CONTRACTS**

Doing Business measures the time and cost for resolving a commercial dispute through a local first-instance court (table 8.15) and the quality of judicial processes index, evaluating whether each economy has adopted a series of good practices that promote quality and efficiency in the court system. The data are collected through study of the codes of civil procedure and other court regulations as well as questionnaires completed by local litigation lawyers and judges. The ranking of economies on the ease of enforcing contracts is determined by sorting their distance to frontier scores for enforcing contracts. These scores are the simple average of the distance to frontier scores for each of the component indicators (figure 8.18).

# TABLE 8.15 What do the indicators on the efficiency of resolving a commercial dispute measure?

Time required to enforce a contract through the courts (calendar days)

Time to file and serve the case

Time for trial and to obtain the judgment

Time to enforce the judgment

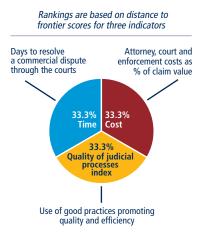
Cost required to enforce a contract through the courts (% of claim value)

Average attorney fees

Court costs

Enforcement costs

# **FIGURE 8.18** Enforcing contracts: efficiency and quality of commercial dispute resolution



### EFFICIENCY OF RESOLVING A COMMERCIAL DISPUTE

The data on time and cost are built by following the step-by-step evolution of a commercial sale dispute (figure 8.19). The data are collected for a specific court for each city covered, under the assumptions about the case described below. The "competent court" is the one with jurisdiction over disputes worth 200% of income per capita or \$5,000, whichever is greater. Whenever more than one court has original jurisdiction over a case comparable to the standardized case study, the data are collected based on the court that would be used by litigants in the majority of cases. The name of the relevant court in each economy is published on the Doing Business website at http://www.doingbusiness.org/data /exploretopics/enforcing-contracts. For the 11 economies for which the data are also collected for the second largest business city, the name of the relevant court in that city is given as well.

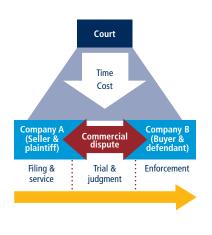
#### Assumptions about the case

- The value of the claim is equal to 200% of the economy's income per capita or \$5,000, whichever is greater.
- The dispute concerns a lawful transaction between two businesses (Seller and Buyer), both located in the

economy's largest business city. For 11 economies the data are also collected for the second largest business city (table 8A.1). Pursuant to a contract between the businesses, Seller sells some custom-made furniture to Buyer worth 200% of the economy's income per capita or \$5,000, whichever is greater. After Seller delivers the goods to Buyer, Buyer refuses to pay the contract price, alleging that the goods are not of adequate quality. Because they were custom-made, Seller is unable to sell them to anyone else.

- Seller (the plaintiff) sues Buyer (the defendant) to recover the amount under the sales agreement. The dispute is brought before the court located in the economy's largest business city with jurisdiction over commercial cases worth 200% of income per capita or \$5,000, whichever is greater. As noted, for 11 economies the data are also collected for the second largest business city.
- At the outset of the dispute, Seller decides to attach Buyer's movable assets (for example, office equipment and vehicles) because Seller fears that Buyer may hide its assets or otherwise become insolvent.
- The claim is disputed on the merits because of Buyer's allegation that the quality of the goods was not adequate. Because the court cannot decide the case on the basis of documentary evidence or legal title alone, an expert opinion is given on the quality of the goods. If it is standard practice in the economy for each party to call its own expert witness, the parties each call one expert witness. If it is standard practice for the judge to appoint an independent expert, the judge does so. In this case the judge does not allow opposing expert testimony.
- Following the expert opinion, the judge decides that the goods delivered by Seller were of adequate quality and that Buyer must pay the contract price. The judge thus renders a final judgment that is 100% in favor of Seller.

# **FIGURE 8.19** What are the time and cost to resolve a commercial dispute through a local first-instance court?



- Buyer does not appeal the judgment. Seller decides to start enforcing the judgment as soon as the time allocated by law for appeal lapses.
- Seller takes all required steps for prompt enforcement of the judgment. The money is successfully collected through a public sale of Buyer's movable assets (for example, office equipment and vehicles). It is assumed that Buyer does not have any money in his bank account, making it impossible for the judgment to be enforced through a seizure of the Buyer's accounts.

#### Time

Time is recorded in calendar days, counted from the moment Seller decides to file the lawsuit in court until payment. This includes both the days when actions take place and the waiting periods in between. The average duration of the following three different stages of dispute resolution is recorded: (i) filing and service; (ii) trial and judgment; and (iii) enforcement. Time is recorded considering the case study assumptions detailed above and only as applicable to the competent court. Time is recorded in practice, regardless of time limits set by law if such time limits are not respected in the majority of cases. The filing and service phase includes:

- The time for Seller to try and obtain payment out of court through a nonlitigious demand letter, including the time to prepare the letter and the deadline that would be provided to Buyer to comply.
- The time necessary for a local lawyer to write the initial complaint and gather all supporting documents needed for filing, including authenticating or notarizing them, if required.
- The time necessary to file the complaint at the court.
- The time necessary for Buyer to be served, including the processing time at the court and the waiting periods between unsuccessful attempts, if more than one attempt is usually required.

The trial and judgment phase includes:

- The time between the moment the case is served on Buyer and the moment a pre-trial conference is held, if such pre-trial conference is part of the case management techniques used by the competent court.
- The time between the pre-trial conference and the first hearing, if a pre-trial conference is part of the case management techniques used by the competent court. If not, the time between the moment the case is served on Buyer and the moment the first hearing is held.
- The time to conduct all trial activities, including exchanges of briefs and evidence, multiple hearings, waiting times in between hearings and obtaining an expert opinion.
- The time necessary for the judge to issue a written final judgment once the evidence period has closed.
- The time limit for appeal.

The enforcement phase includes:

- The time it takes to obtain an enforceable copy of the judgment and contact the relevant enforcement office.
- The time it takes to locate, identify, seize and transport the losing party's movable assets (including the time

necessary to obtain an order from the court to attach and seize the assets, if applicable).

- The time it takes to advertise, organize and hold the auction. If more than one auction would usually be required to fully recover the value of claim in a case comparable to the standardized case study, then the time between multiple auction attempts is recorded.
- The time it takes for the winning party to fully recover the value of the claim once the auction is successfully completed.

#### Cost

Cost is recorded as a percentage of the claim value, assumed to be equivalent to 200% of income per capita or \$5,000, whichever is greater. Three types of costs are recorded: average attorney fees, court costs and enforcement costs.

Average attorney fees are the fees that Seller (plaintiff) must advance to a local attorney to represent Seller in the standardized case, regardless of final reimbursement. Court costs include all costs that Seller (plaintiff) must advance to the court, regardless of the final cost borne by Seller. Court costs include the fees that the parties must pay to obtain an expert opinion, regardless of whether they are paid to the court or to the expert directly. Enforcement costs are all costs that Seller (plaintiff) must advance to enforce the judgment through a public sale of Buyer's movable assets, regardless of the final cost borne by Seller. Bribes are not taken into account.

#### **QUALITY OF JUDICIAL PROCESSES**

The quality of judicial processes index measures whether each economy has adopted a series of good practices in its court system in four areas: court structure and proceedings, case management, court automation and alternative dispute resolution (table 8.16).

### TABLE 8.16What does the quality ofjudicial processes index measure?

Court structure and proceedings index (0–5)

Availability of specialized commercial court, division or section (0-1.5)

Availability of small claims court and/or simplified procedure for small claims (0–1.5)  $\,$ 

Availability of pretrial attachment (0–1)

Criteria used to assign cases to judges (0–1)

Evidentiary weight of woman's testimony (-1-0)

#### Case management index (0-6)

Regulations setting time standards for key court events  $(0\!-\!1)$ 

Regulations on adjournments and continuances (0-1)

Availability of performance measurement reports (0-1)

Availability of pretrial conference (0-1)

Availability of electronic case management system for judges (0-1)

Availability of electronic case management system for lawyers (0–1)

#### Court automation index (0-4)

Ability to file initial complaint electronically (0–1) Ability to serve initial complaint electronically

(0–1)

Ability to pay court fees electronically (0–1)

Publication of judgments (0-1)

Alternative dispute resolution index (0-3)

Arbitration (0–1.5)

Voluntary mediation and/or conciliation (0–1.5)

Quality of judicial processes index (0-18)

Sum of the court structure and proceedings, case management, court automation and alternative dispute resolution indices

### Court structure and proceedings index

The court structure and proceedings index has five components:

- Whether a specialized commercial court, section or division dedicated solely to hearing commercial cases is in place. A score of 1.5 is assigned if yes; 0 if no.
- Whether a small claims court and/ or a fast-track procedure for small claims is in place. A score of 1 is assigned if such a court or procedure is in place, it is applicable to all civil cases and the law sets a cap on the value of cases that can be handled

through this court or procedure. If small claims are handled by a standalone court, the point is assigned only if this court applies a simplified procedure. An additional score of 0.5 is assigned if parties can represent themselves before this court or during this procedure. If no small claims court or simplified procedure is in place, a score of 0 is assigned.

- Whether plaintiffs can obtain pretrial attachment of the defendant's movable assets if they fear the assets may be moved out of the jurisdiction or otherwise dissipated. A score of 1 is assigned if yes; 0 if no.
- Whether cases are assigned randomly and automatically to judges throughout the competent court. A score of 1 is assigned if the assignment of cases is random and automated; 0.5 if it is random but not automated; 0 if it is neither random nor automated.
- Whether a woman's testimony carries the same evidentiary weight in court as a man's. A score of -1 is assigned if the law differentiates between the evidentiary value of a woman's testimony and that of a man in any type of civil case, including family cases; 0 if it does not.

The index ranges from 0 to 5, with higher values indicating a more sophisticated and streamlined court structure. In Bosnia and Herzegovina, for example, a specialized commercial court is in place (a score of 1.5), and small claims can be resolved through a dedicated division in which self-representation is allowed (a score of 1.5). Plaintiffs can obtain pretrial attachment of the defendant's movable assets if they fear dissipation during trial (a score of 1). Cases are assigned randomly through an electronic case management system (a score of 1). A woman's testimony carries the same evidentiary weight in court as a man's (a score of 0). Adding these numbers gives Bosnia and Herzegovina a score of 5 on the court structure and proceedings index.

#### **Case management index**

The case management index has six components:

- Whether any of the applicable laws or regulations on civil procedure contain time standards for at least three of the following key court events: (i) service of process; (ii) first hearing; (iii) filing of the statement of defense; (iv) completion of the evidence period; (v) filing of testimony by expert; and (vi) submission of the final judgment. A score of 1 is assigned if such time standards are available and respected in more than 50% of cases: 0.5 if they are available but not respected in more than 50% of cases; 0 if there are time standards for less than three of these key court events or for none.
- Whether there are any laws regulating the maximum number of adjournments or continuances that can be granted, whether adjournments are limited by law to unforeseen and exceptional circumstances and whether these rules are respected in more than 50% of cases. A score of 1 is assigned if all three conditions are met; 0.5 if only two of the three conditions are met; 0 if only one of the conditions is met or if none are.
- Whether there are any performance measurement reports that can be generated about the competent court to monitor the court's performance, to track the progress of cases through the court and to ensure compliance with established time standards. A score of 1 is assigned if at least two of the following four reports are made publicly available: (i) time to disposition report (measuring the time the court takes to dispose/adjudicate its cases); (ii) clearance rate report (measuring the number of cases resolved versus the number of incoming cases); (iii) age of pending cases report (providing a snapshot of all pending cases according to case type, case age, last action held and next action scheduled); and (iv) single case progress report (providing a snapshot of the status of one single case). A score of 0 is assigned

if only one of these reports is available or if none are.

- Whether a pretrial conference is among the case management techniques used in practice before the competent court and at least three of the following issues are discussed during the pretrial conference: (i) scheduling (including the time frame for filing motions and other documents with the court); (ii) case complexity and projected length of trial; (iii) possibility of settlement or alternative dispute resolution; (iv) exchange of witness lists: (v) evidence; (vi) jurisdiction and other procedural issues; and (vii) narrowing down of contentious issues. A score of 1 is assigned if a pretrial conference in which at least three of these events are discussed is held within the competent court; 0 if not.
- Whether judges within the competent court can use an electronic case management system for at least four of the following purposes: (i) to access laws, regulations and case law; (ii) to automatically generate a hearing schedule for all cases on their docket; (iii) to send notifications (for example, e-mails) to lawyers; (iv) to track the status of a case on their docket; (v) to view and manage case documents (briefs, motions); (vi) to assist in writing judgments; (vii) to semiautomatically generate court orders; and (viii) to view court orders and judgments in a particular case. A score of 1 is assigned if an electronic case management system that judges can use for at least four of these purposes is available; 0 if not.
- Whether lawyers can use an electronic case management system for at least four of the following purposes: (i) to access laws, regulations and case law; (ii) to access forms to be submitted to the court; (iii) to receive notifications (for example, e-mails); (iv) to track the status of a case; (v) to view and manage case documents (briefs, motions); (vi) to file briefs and documents with the court; and (vii) to view court orders

and decisions in a particular case. A score of 1 is assigned if an electronic case management system that lawyers can use for at least four of these purposes is available; 0 if not.

The index ranges from 0 to 6, with higher values indicating a more qualitative and efficient case management system. In Australia, for example, time standards for at least three key court events are established in applicable civil procedure instruments and are respected in more than 50% of cases (a score of 1). The law stipulates that adjournments can be granted only for unforeseen and exceptional circumstances and this rule is respected in more than 50% of cases (a score of 0.5). A time to disposition report, a clearance rate report and an age of pending cases report can be generated about the competent court (a score of 1). A pretrial conference is among the case management techniques used before the District Court of New South Wales (a score of 1). An electronic case management system satisfying the criteria outlined above is available to judges (a score of 1) and to lawyers (a score of 1). Adding these numbers gives Australia a score of 5.5 on the case management index, the highest score attained by any economy on this index.

#### **Court automation index**

The court automation index has four components:

- Whether the initial complaint can be filed electronically through a dedicated platform (not e-mail or fax) within the competent court. A score of 1 is assigned if such a platform is available and litigants are not required to follow up with a hard copy of the complaint; O if not. Electronic filing is acknowledged regardless of the percentage of users, as long as no additional in-person interactions are required, and local experts have used it enough to be able to confirm that it is fully functional.
- Whether the initial complaint can be served on the defendant electronically, through a dedicated system or by e-mail,

fax or SMS (short message service), for cases filed before the competent court. A score of 1 is assigned if electronic service is available and no further service of process is required; O if not. Electronic service is acknowledged regardless of the percentage of users, as long as no additional in-person interactions are required, and local experts have used it enough to be able to confirm that it is fully functional.

- Whether court fees can be paid electronically for cases filed before the competent court, either through a dedicated platform or through online banking. A score of 1 is assigned if fees can be paid electronically and litigants are not required to follow-up with a hard copy of the receipt or produce a stamped copy of the receipt; 0 if not. Electronic payment is acknowledged regardless of the percentage of users, as long as no additional in-person interactions are required, and local experts have used it enough to be able to confirm that it is fully functional.
- Whether judgments rendered by local courts are made available to the general public through publication in official gazettes, in newspapers or on the internet. A score of 1 is assigned if judgments rendered in commercial cases at all levels are made available to the general public; 0.5 if only judgments rendered at the appeal and supreme court level are made available to the general public; O in all other instances. No points are awarded if judgments need to be individually requested from the court, or if the case number or parties' details are required in order to obtain a copy of a judgment.

The index ranges from 0 to 4, with higher values indicating a more automated, efficient and transparent court system. In Estonia, for example, the initial summons can be filed online (a score of 1), it can be served on the defendant electronically (a score of 1), and court fees can be paid electronically as well (a score of 1). In addition, judgments in commercial cases at all levels are made publicly available

through the internet (a score of 1). Adding these numbers gives Estonia a score of 4 on the court automation index.

### Alternative dispute resolution index

The alternative dispute resolution index has six components:

- Whether domestic commercial arbitration is governed by a consolidated law or consolidated chapter or section of the applicable code of civil procedure encompassing substantially all its aspects. A score of 0.5 is assigned if yes; 0 if no.
- Whether commercial disputes of all kinds—aside from those dealing with public order, public policy, bankruptcy, consumer rights, employment issues or intellectual property—can be submitted to arbitration. A score of 0.5 is assigned if yes; 0 if no.
- Whether valid arbitration clauses or agreements are enforced by local courts in more than 50% of cases. A score of 0.5 is assigned if yes; 0 if no.
- Whether voluntary mediation, conciliation or both are a recognized way of resolving commercial disputes. A score of 0.5 is assigned if yes; 0 if no.
- Whether voluntary mediation, conciliation or both are governed by a consolidated law or consolidated chapter or section of the applicable code of civil procedure encompassing substantially all their aspects. A score of 0.5 is assigned if yes; 0 if no.
- Whether there are any financial incentives for parties to attempt mediation or conciliation (for example, if mediation or conciliation is successful, a refund of court filing fees, an income tax credit or the like). A score of 0.5 is assigned if yes; 0 if no.

The index ranges from 0 to 3, with higher values associated with greater availability of alternative dispute resolution mechanisms. In Israel, for example, arbitration is regulated through a dedicated statute (a score of 0.5), all relevant commercial disputes can be submitted to arbitration (a score of 0.5), and valid arbitration

clauses are usually enforced by the courts (a score of 0.5). Voluntary mediation is a recognized way of resolving commercial disputes (a score of 0.5), it is regulated through a dedicated statute (a score of 0.5), and part of the filing fees is reimbursed if the process is successful (a score of 0.5). Adding these numbers gives Israel a score of 3 on the alternative dispute resolution index.

### Quality of judicial processes index

The quality of judicial processes index is the sum of the scores on the court structure and proceedings, case management, court automation and alternative dispute resolution indices. The index ranges from 0 to 18, with higher values indicating better and more efficient judicial processes.

#### REFORMS

The enforcing contracts indicator set tracks changes related to the efficiency and quality of commercial dispute resolution systems every year. Depending on the impact on the data, certain changes are classified as reforms and listed in the summaries of *Doing Business* reforms in 2016/2017 section of the report. Reforms are divided into two types: those that make it easier to do business and those changes that make it more difficult to do business. The enforcing contracts indicator set uses three criteria to recognize a reform.

First, changes in laws and regulations that have any impact on the economy's score on the quality of judicial processes index are classified as reforms. Examples of reforms impacting the quality of judicial processes index include measures to introduce electronic filing of the initial complaint, the creation of a commercial court or division, or the introduction of dedicated systems to resolve small claims. Changes affecting the quality of judicial processes index can be different in magnitude and scope and still be considered a reform. For example, implementing a new electronic case management system for the use of judges and lawyers represents a reform

with a 2-point increase in the index, while introducing incentives for the parties to use mediation represents a reform with a 0.5-point increase in the index.

Second, changes that have an impact on the time and cost to resolve a dispute may also be classified as reforms depending on the magnitude of the changes. According to the enforcing contracts methodology, any updates in legislation leading to a change of 2% or more on the distance to frontier gap (for more details, see the chapter on the distance to frontier and ease of doing business ranking) of the time and cost indicators is classified as a reform. Changes with lower impact are not classified as reforms but they are still reflected on the most updated indicators data.

Third, legislative changes of exceptional magnitude such as sizeable revisions of the applicable civil procedure, or enforcement laws, that are anticipated to have a significant impact on time and cost in the future.

The data details on enforcing contracts can be found for each economy at http://www .doingbusiness.org. This methodology was initially developed by Djankov and others (2003) and is adopted here with several changes. The quality of judicial processes index was introduced in Doing Business 2016. The good practices tested in this index were developed on the basis of internationally recognized good practices promoting judicial efficiency.

#### **RESOLVING INSOLVENCY**

Doing Business studies the time, cost and outcome of insolvency proceedings involving domestic entities as well as the strength of the legal framework applicable to judicial liquidation and reorganization proceedings. The data for the resolving insolvency indicators are derived from questionnaire responses by local insolvency practitioners and verified through a study of laws and regulations as well as public information on insolvency systems. The ranking of economies on the ease of resolving insolvency is determined by sorting their distance to frontier scores for resolving insolvency. These scores are the simple average of the distance to frontier scores for the recovery rate and the strength of insolvency framework index (figure 8.20).

### RECOVERY OF DEBT IN INSOLVENCY

The recovery rate is calculated based on the time, cost and outcome of insolvency proceedings in each economy. To make the data on the time, cost and outcome of insolvency proceedings comparable across economies, several assumptions about the business and the case are used.

#### Assumptions about the business

The business:

- Is a limited liability company.
- Operates in the economy's largest business city. For 11 economies the data are also collected for the second largest business city (table 8A.1).
- Is 100% domestically owned, with the founder, who is also chairman of the supervisory board, owning 51% (no other shareholder holds more than 5% of shares).
- Has downtown real estate, where it runs a hotel, as its major asset.
- Has a professional general manager.
- Has 201 employees and 50 suppliers, each of which is owed money for the last delivery.

# FIGURE 8.20 Resolving insolvency: recovery rate and strength of insolvency framework



- Has a 10-year loan agreement with a domestic bank secured by a mortgage over the hotel's real estate property. A universal business charge (an enterprise charge) is also assumed in economies where such collateral is recognized. If the laws of the economy do not specifically provide for an enterprise charge but contracts commonly use some other provision to that effect, this provision is specified in the loan agreement.
- Has observed the payment schedule and all other conditions of the loan up to now.
- Has a market value, operating as a going concern, of 100 times income per capita or \$200,000, whichever is greater. The market value of the company's assets, if sold piecemeal, is 70% of the market value of the business.

#### Assumptions about the case

The business is experiencing liquidity problems. The company's loss in 2016 reduced its net worth to a negative figure. It is January 1, 2017. There is no cash to pay the bank interest or principal in full, due the next day, January 2. The business will therefore default on its loan. Management believes that losses will be incurred in 2017 and 2018 as well. But it expects 2017 cash flow to cover all operating expenses, including supplier payments, salaries, maintenance costs and taxes, though not principal or interest payments to the bank.

The amount outstanding under the loan agreement is exactly equal to the market value of the hotel business and represents 74% of the company's total debt. The other 26% of its debt is held by unsecured creditors (suppliers, employees, tax authorities).

The company has too many creditors to negotiate an informal out-of-court workout. The following options are available: a judicial procedure aimed at the rehabilitation or reorganization of the company to permit its continued operation; a judicial procedure aimed at the liquidation or winding-up of the company; or a judicial debt enforcement procedure (foreclosure or receivership) against the company.

#### Assumptions about the parties

The bank wants to recover as much as possible of its loan, as quickly and cheaply as possible. The unsecured creditors will do everything permitted under the applicable laws to avoid a piecemeal sale of the assets. The majority shareholder wants to keep the company operating and under his control. Management wants to keep the company operating and preserve its employees' jobs. All the parties are local entities or citizens; no foreign parties are involved.

#### Time

Time for creditors to recover their credit is recorded in calendar years (table 8.17). The period of time measured by *Doing Business* is from the company's default until the payment of some or all of the money owed to the bank. Potential delay tactics by the parties, such as the filing of dilatory appeals or requests for extension, are taken into consideration.

#### Cost

The cost of the proceedings is recorded as a percentage of the value of the debtor's estate. The cost is calculated on the basis of questionnaire responses and includes court fees and government levies; fees of insolvency administrators, auctioneers, assessors and lawyers; and all other fees and costs.

#### Outcome

Recovery by creditors depends on whether the hotel business emerges from the proceedings as a going concern or the company's assets are sold piecemeal. If the business continues operating, 100% of the hotel value is preserved. If the assets are sold piecemeal, the maximum amount that can be recovered is 70% of the value of the hotel.

#### **Recovery rate**

The recovery rate is recorded as cents on the dollar recovered by secured creditors through judicial reorganization, liquidation

### TABLE 8.17What do the indicators on<br/>debt recovery in insolvency measure?

#### Time required to recover debt (years)

Measured in calendar years

Appeals and requests for extension are included

Cost required to recover debt (% of debtor's estate)

Measured as percentage of estate value

Court fees

Fees of insolvency administrators

Lawyers' fees

Assessors' and auctioneers' fees

Other related fees

#### Outcome

Whether the business continues operating as a going concern or whether its assets are sold piecemeal

Recovery rate for secured creditors (cents on the dollar)

Measures the cents on the dollar recovered by secured creditors

Present value of debt recovered

Official costs of the insolvency proceedings are deducted

Depreciation of furniture is taken into account

Outcome for the business (survival or not) affects the maximum value that can be recovered

or debt enforcement (foreclosure or receivership) proceedings (figure 8.21). The calculation takes into account the outcome: whether the business emerges from the proceedings as a going concern or the assets are sold piecemeal. Then the costs of the proceedings are deducted (1 cent for each percentage point of the value of the debtor's estate). Finally, the value lost as a result of the time the money remains tied up in insolvency proceedings is taken into account, including the loss of value due to depreciation of the hotel furniture. Consistent with international accounting practice, the annual depreciation rate for furniture is taken to be 20%. The furniture is assumed to account for a guarter of the total value of assets. The recovery rate is the present value of the remaining proceeds, based on end-2016 lending rates from the International Monetary Fund's International Financial Statistics, supplemented with data from central banks and the Economist Intelligence Unit.

### **FIGURE 8.21** Recovery rate is a function of the time, cost and outcome of insolvency proceedings against a local company



If an economy had zero completed cases a year over the past five years involving a judicial reorganization, judicial liquidation or debt enforcement procedure (foreclosure or receivership), the economy receives a "no practice" mark on the time, cost and outcome indicators. This means that creditors are unlikely to recover their money through a formal legal process. The recovery rate for "no practice" economies is zero. In addition, a "no practice" economy receives a score of O on the strength of insolvency framework index even if its legal framework includes provisions related to insolvency proceedings (liquidation or reorganization).

#### STRENGTH OF INSOLVENCY FRAMEWORK

The strength of insolvency framework index is based on four other indices: commencement of proceedings index, management of debtor's assets index, reorganization proceedings index and creditor participation index (figure 8.22; table 8.18).

### Commencement of proceedings index

The commencement of proceedings index has three components:

- Whether debtors can initiate both liquidation and reorganization proceedings. A score of 1 is assigned if debtors can initiate both types of proceedings; 0.5 if they can initiate only one of these types (either liquidation or reorganization); 0 if they cannot initiate insolvency proceedings.
- Whether creditors can initiate both liquidation and reorganization proceedings. A score of 1 is assigned if creditors can initiate both types of

proceedings; 0.5 if they can initiate only one of these types (either liquidation or reorganization); 0 if they cannot initiate insolvency proceedings.

What standard is used for commencement of insolvency proceedings. A score of 1 is assigned if a liquidity test (the debtor is generally unable to pay its debts as they mature) is used; 0.5 if the balance sheet test (the liabilities of the debtor exceed its assets) is used; 1 if both the liquidity and balance sheet tests are available but only one is required to initiate insolvency proceedings; 0.5 if both tests are required; 0 if a different test is used.

The index ranges from 0 to 3, with higher values indicating greater access to insolvency proceedings. In Bulgaria, for example, debtors can initiate both liquidation and reorganization proceedings (a score of 1), but creditors can initiate only liquidation proceedings (a score of 0.5). Either the liquidity test or the balance sheet test can be used to commence insolvency proceedings (a score of 1). Adding these numbers gives Bulgaria a score of 2.5 on the commencement of proceedings index.

### Management of debtor's assets index

The management of debtor's assets index has six components:

Whether the debtor (or an insolvency representative on its behalf) can continue performing contracts essential to the debtor's survival. A score of 1 is assigned if yes; 0 if continuation of contracts is not possible or if the law contains no provisions on this subject.

# **FIGURE 8.22** Strength of insolvency framework index measures the quality of insolvency laws that govern relations between debtors, creditors and the court



- Whether the debtor (or an insolvency representative on its behalf) can reject overly burdensome contracts. A score of 1 is assigned if yes; 0 if rejection of contracts is not possible or if the law contains no provisions on this subject.
- Whether transactions entered into before commencement of insolvency proceedings that give preference to one or several creditors can be avoided after proceedings are initiated. A score of 1 is assigned if yes;

# TABLE 8.18 What do the indicators on the strength of the insolvency framework measure?

Commencement of proceedings index (0–3)

Availability of liquidation and reorganization to debtors and creditors (0–2)

Standards for commencement of insolvency proceedings (0-1)

Management of debtor's assets index (0–6)

Continuation and rejection of contracts during insolvency (0–2)

Avoidance of preferential and undervalued transactions (0-2)

Post-commencement finance (0-2)

Reorganization proceedings index (0-3)

Approval and content of reorganization plan (0–3)

Creditor participation index (0-4)

Creditors' participation in and rights during liquidation and reorganization proceedings (0–4)

Strength of insolvency framework index (0–16)

Sum of the commencement of proceedings, management of debtor's assets, reorganization proceedings and creditor participation indices 0 if avoidance of such transactions is not possible or if the law contains no provisions on this subject.

- Whether undervalued transactions entered into before commencement of insolvency proceedings can be avoided after proceedings are initiated. A score of 1 is assigned if yes; O if avoidance of such transactions is not possible or if the law contains no provisions on this subject.
- Whether the insolvency framework includes specific provisions that allow the debtor (or an insolvency representative on its behalf), after commencement of insolvency proceedings, to obtain financing necessary to function during the proceedings. A score of 1 is assigned if yes; 0 if obtaining post-commencement finance is not possible or if the law contains no provisions on this subject.
- Whether post-commencement finance receives priority over ordinary unsecured creditors during distribution of assets. A score of 1 is assigned if yes; 0.5 if post-commencement finance is granted superpriority over all creditors, secured and unsecured; 0 if no priority is granted to postcommencement finance or if the law contains no provisions on this subject.

The index ranges from 0 to 6, with higher values indicating more advantageous treatment of the debtor's assets from the perspective of the company's stakeholders. In Mozambigue, for example, debtors can continue essential contracts (a score of 1) and reject burdensome ones (a score of 1) during insolvency proceedings. The insolvency framework allows avoidance of preferential transactions (a score of 1) and undervalued ones (a score of 1). But the insolvency framework contains no provisions allowing postcommencement finance (a score of 0) or granting priority to such finance (a score of 0). Adding these numbers gives Mozambique a score of 4 on the management of debtor's assets index.

### Reorganization proceedings index

The reorganization proceedings index has three components:

- Whether the reorganization plan is voted on only by the creditors whose rights are modified or affected by the plan. A score of 1 is assigned if yes; 0.5 if all creditors vote on the plan, regardless of its impact on their interests; 0 if creditors do not vote on the plan or if reorganization is not available.
- Whether creditors entitled to vote on the plan are divided into classes, each class votes separately and the creditors within each class are treated equally. A score of 1 is assigned if the voting procedure has these three features; 0 if the voting procedure does not have these three features or if reorganization is not available.
- Whether the insolvency framework requires that dissenting creditors receive as much under the reorganization plan as they would have received in liquidation. A score of 1 is assigned if yes; 0 if no such provisions exist or if reorganization is not available.

The index ranges from 0 to 3, with higher values indicating greater compliance with internationally accepted practices. Nicaragua, for example, has no judicial reorganization proceedings and therefore receives a score of 0 on the reorganization proceedings index. In Estonia, another example, only creditors whose rights are affected by the reorganization plan are allowed to vote (a score of 1). The reorganization plan divides creditors into classes, each class votes separately and creditors within the same class are treated equally (a score of 1). But there are no provisions requiring that the return to dissenting creditors be equal to what they would have received in liquidation (a score of 0). Adding these numbers gives Estonia a score of 2 on the reorganization proceedings index.

#### **Creditor participation index**

The creditor participation index has four components:

- Whether creditors appoint the insolvency representative or approve, ratify or reject the appointment of the insolvency representative. A score of 1 is assigned if yes; 0 if no.
- Whether creditors are required to approve the sale of substantial assets of the debtor in the course of insolvency proceedings. A score of 1 is assigned if yes; 0 if no.
- Whether an individual creditor has the right to access financial information about the debtor during insolvency proceedings. A score of 1 is assigned if yes; 0 if no.
- Whether an individual creditor can object to a decision of the court or of the insolvency representative to approve or reject claims against the debtor brought by the creditor itself and by other creditors. A score of 1 is assigned if yes; 0 if no.

The index ranges from 0 to 4, with higher values indicating greater participation of creditors. In Iceland, for example, the court appoints the insolvency representative, without creditors' approval (a score of 0). The insolvency representative decides unilaterally on the sale of the debtor's assets (a score of 0). Any creditor can inspect the records kept by the insolvency representative (a score of 1). And any creditor is allowed to challenge a decision of the insolvency representative to approve all claims if this decision affects the creditor's rights (a score of 1). Adding these numbers gives Iceland a score of 2 on the creditor participation index.

#### Strength of insolvency framework index

The strength of insolvency framework index is the sum of the scores on the commencement of proceedings index, management of debtor's assets index, reorganization proceedings index and creditor participation index. The index ranges from 0 to 16, with higher values indicating insolvency legislation that is better designed for rehabilitating viable firms and liquidating nonviable ones.

#### REFORMS

The resolving insolvency indicator set tracks changes related to the efficiency and quality of insolvency framework every year. Depending on the impact on the data, certain changes are classified as reforms and listed in the summaries of Doing Business reforms in 2016/2017 section of the report in order to acknowledge the implementation of significant changes. Reforms are divided into two types: those that make it easier to do business and those changes that make it more difficult to do business. The resolving insolvency indicator set uses three criteria to recognize a reform.

First, all changes to laws and regulations that have any impact on the economy's score on the strength of insolvency framework index are classified as reforms. Examples of reforms impacting the strength of insolvency framework index include changes in the commencement standard for insolvency proceedings, the introduction of reorganization procedures for the first time and measures to regulate post-commencement credit and its priority. Changes affecting the strength of insolvency framework index can be different in magnitude and scope and still be considered a reform. For example, implementing a post-commencement credit provision and designating it with certain priorities represents a reform with a potential 2-point increase in the index, while changing the commencement standard from the balance sheet test to the liquidity test represents a reform with a 0.5-point increase in the index.

Second, changes that have an impact on the time, cost or outcome of insolvency proceedings may also be classified as reforms depending on the magnitude of the changes. According to the resolving insolvency methodology any update in legislation leading to a change of 2% or more on the distance to frontier gap (for more details, see the chapter on the distance to frontier and ease of doing business ranking) of the recovery rate indicator is classified as a reform. Changes with lower impact are not classified as reforms but their impact is still reflected on the most updated indicators.

Third, occasionally the resolving insolvency indicator set will acknowledge legislative changes with no current impact on the data as reforms. This option is typically reserved to legislative changes of exceptional magnitude such as sizeable revisions of corporate insolvency laws.

This methodology was developed by Djankov, Hart and others (2008) and is adopted here with several changes. The strength of insolvency framework index was introduced in Doing Business 2015. The good practices tested in this index were developed on the basis of the World Bank's Principles for Effective Insolvency and Creditor/Debtor Regimes (World Bank 2011b) and the United Nations Commission on International Trade Law's Legislative Guide on Insolvency Law (UNCITRAL 2004a).

#### LABOR MARKET REGULATION

Doing Business studies the flexibility of regulation of employment, specifically as it relates to the areas of hiring, working hours and redundancy. Doing Business also measures several aspects of job quality such as the availability of maternity leave, paid sick leave and the equal treatment of men and women at the workplace (figure 8.23).

Doing Business 2018 presents the data for the labor market regulation indicators in an annex. The report does not present rankings of economies on these indicators or include this indicator set in the aggregate distance to frontier score or ranking on the ease of doing business. Detailed data collected on labor market regulation are available on the *Doing Business* website (http://www.doing business.org). The data on labor market regulation are based on a detailed questionnaire on employment regulations that is completed by local lawyers and public officials. Employment laws and regulations as well as secondary sources are reviewed to ensure accuracy.

To make the data comparable across economies, several assumptions about the worker and the business are used.

#### Assumptions about the worker

The worker:

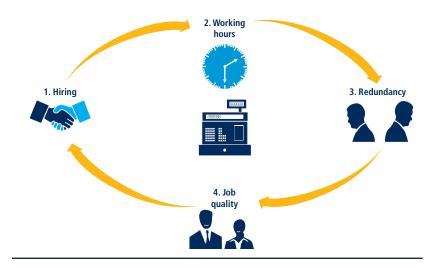
- Is a cashier in a supermarket or grocery store, age 19, with one year of work experience.<sup>10</sup>
- Is a full-time employee.
- Is not a member of the labor union, unless membership is mandatory.

#### Assumptions about the business

The business:

- Is a limited liability company (or the equivalent in the economy).
- Operates a supermarket or grocery store in the economy's largest business city. For 11 economies the data are also collected for the second largest business city (table 8A.1).
- Has 60 employees.
- Is subject to collective bargaining agreements if such agreements cover more than 50% of the food retail sector and apply even to firms that are not party to them.
- Abides by every law and regulation but does not grant workers more benefits than those mandated by law, regulation or (if applicable) collective bargaining agreements.





#### **Employment**

Data on employment cover three areas: hiring, working hours and redundancy (table 8.19).

Data on hiring cover five questions: (i) whether fixed-term contracts are prohibited for permanent tasks; (ii) the maximum cumulative duration of fixed-term contracts; (iii) the length of the maximum probationary period (in months) for permanent employees; (iv) the minimum wage for a cashier, age 19, with one year of work experience; and (v) the ratio of the minimum wage to the average value added per worker.<sup>11</sup>

Data on working hours cover eight questions: (i) the maximum number of working days allowed per week; (ii) the premium for night work (as a percentage of hourly pay); (iii) the premium for work on a weekly rest day (as a percentage of hourly pay); (iv) the premium for overtime work (as a percentage of hourly pay); (v) whether there are restrictions on night work; (vi) whether nonpregnant and non-nursing women can work the same night hours as men; (vii) whether there are restrictions on weekly holiday work; (viii) whether there are restrictions on overtime work; and (ix) the average paid annual leave for workers with 1 year of tenure, 5 years of tenure and 10 years of tenure.

Data on redundancy cover eight questions: (i) whether redundancy is allowed as a basis for terminating workers; (ii) whether the employer needs to notify a thirdparty(suchasagovernmentagency) to terminate one redundant worker; (iii) whether the employer needs to notify a third party to terminate a group of nine redundant workers; (iv) whether the employer needs approval from a third party to terminate one redundant worker; (v) whether the employer needs approval from a third party to terminate a group of nine redundant workers; (vi) whether the law requires the employer to reassign or retrain a worker before making the worker redundant: (vii) whether priority rules apply for redundancies; and (viii) whether priority rules apply for reemployment.

#### **Redundancy cost**

Redundancy cost measures the cost of advance notice requirements and severance payments due when terminating a redundant worker, expressed in weeks of salary. The average value of notice requirements and severance payments applicable to a worker with 1 year of tenure, a worker with 5 years and a worker with 10 years is considered. One month is recorded as 4 and 1/3 weeks.

#### Job quality

Doing Business introduced new data on job quality in 2015. Doing Business 2018 covers the following eight questions on job quality: (i) whether the law mandates equal remuneration for work of equal value; (ii) whether the law mandates nondiscrimination based on gender in hiring; (iii) whether the law mandates paid or unpaid maternity leave;<sup>12</sup> (iv) the minimum length of paid maternity leave (in calendar days);<sup>13</sup> (v) whether employees on maternity leave receive 100% of wages;<sup>14</sup> (vi) the availability of five fully paid days of sick leave a year; (vii) whether a worker is eligible for an unemployment protection scheme after one year of service; and (viii) the minimum duration of the contribution period (in months) required for unemployment protection.

#### REFORMS

The labor market regulation indicator set tracks changes in labor rules every year. Depending on the impact on the data, certain changes are classified as reforms and listed in the summaries of Doing Business reforms in 2016/2017 section of the report in order to acknowledge the implementation of significant changes. Examples include a change in the maximum duration of fixedterm contracts, regulation of weekly holiday work, redundancy rules, notice requirements and severance payments for redundant workers, introduction of unemployment insurance and laws that mandate gender nondiscrimination in hiring and equal remuneration for work of equal value in line with ILO standards. The introduction of a minimum wage in the private sector is recognized as a major reform and acknowledged in the reform summary. Changes in minimum wages are reflected in the Doing Business data but not acknowledged in the reform summary. The introduction of maternity leave or an increase in the duration of maternity leave would be acknowledged in the reform summary. Occasionally the labor market regulation indicator set will acknowledge legislative changes in areas not directly

#### TABLE 8.19 What do the labor market regulation indicators measure?

#### Employment

#### Hiring

Whether fixed-term contracts are prohibited for permanent tasks

Maximum duration of fixed-term contracts (in months), including renewals

Maximum probationary period (in months) for permanent employees

Minimum wage for a cashier, age 19, with one year of work experience (US\$/month)

Ratio of minimum wage to value added per worker

#### Working hours

Maximum number of working days per week

Premium for night work, work on weekly rest day and overtime work (% of hourly pay)

Whether there are restrictions on night work, weekly holiday work and overtime work

Whether nonpregnant and nonnursing women can work the same night hours as men

Paid annual vacation days for workers with 1 year of tenure, 5 years of tenure and 10 years of tenure.

#### Redundancy

Length of maximum probationary period (in months) for permanent employees

Whether redundancy is allowed as grounds for termination

Whether third-party notification is required for termination of a redundant worker or group of workers

Whether third-party approval is required for termination of a redundant worker or group of workers

Whether employer is obligated to reassign or retrain workers prior to making them redundant and to follow priority rules for redundancy and reemployment

#### Redundancy cost (weeks of salary)

Notice requirements and severance payments due when terminating a redundant worker, expressed in weeks of salary

#### Job quality

Whether the law mandates equal remuneration for work of equal value

Whether the law mandates nondiscrimination based on gender in hiring

Whether the law mandates paid or unpaid maternity leave

Minimum length of paid maternity leave (calendar days)

Whether employees on maternity leave receive 100% of wages

Availability of five fully paid days of sick leave a year

Whether unemployment protection is available after one year of employment

Minimum duration of contribution period (in months) required for unemployment protection

measured by the indicators. This option is reserved for legislative changes of exceptional magnitude, such as the introduction of a new labor code.

The data details on labor market regulation can be found for each economy at http:// www.doingbusiness.org. The Doing Business website also provides historical data sets. The methodology was developed by Botero and others (2004). Doing Business 2018 does not present rankings of economies on the labor market regulation indicators.

#### NOTES

- 1. The data for paying taxes refer to January-December 2016.
- These are Bangladesh, Brazil, China, India, Indonesia, Japan, Mexico, Nigeria, Pakistan, the Russian Federation and the United States.
- 3. This correction rate reflects changes that exceed 5% up or down.
- This matter is usually regulated by stock exchange or securities laws. Points are awarded only to economies with more than 10 listed firms in their most important stock exchange.
- When evaluating the regime of liability for company directors for a prejudicial relatedparty transaction, *Doing Business* assumes

that the transaction was duly disclosed and approved. *Doing Business* does not measure director liability in the event of fraud.

- PwC refers to the network of member firms of PricewaterhouseCoopers International Limited (PwCIL) or, as the context requires, individual member firms of the PwC network. Each member firm is a separate legal entity and does not act as agent of PwCIL or any other member firm. PwCIL does not provide any services to clients. PwCIL is not responsible or liable for the acts or omissions of any of its member firms nor can it control the exercise of their professional judgment or bind them in any way. No member firm is responsible or liable for the acts or omissions of any other member firm nor can it control the exercise of another member firm's professional judgment or bind another member firm or PwCIL in any way.
- The nonlinear distance to frontier score for the total tax and contribution rate is equal to the distance to frontier score for the total tax and contribution rate to the power of 0.8.
- 8. The economies for which a multiple of three times income per capita has been used are Honduras, Mozambique, West Bank and Gaza, and Zimbabwe. Those for which a multiple of two times income per capita has been used are Belize, Benin, Bosnia and Herzegovina, Burkina Faso, the Central African Republic, Chad, Fiji, Guatemala, Haiti, Kenya, Lesotho, Madagascar, the Federated States of Micronesia, Morocco, Nepal, Nicaragua, Niger, Nigeria, the Philippines, the Solomon Islands, South Africa, South Sudan, Tanzania, Togo, Vanuatu and Zambia.
- 9. To identify the trading partners and export product for each economy, *Doing Business* collected data on trade flows for the most recent four-year period from international databases such as the United Nations Commodity Trade Statistics Database (UN Comtrade). For economies for which trade flow data were not available, data from ancillary government sources (various ministries and departments) and World Bank Group country offices were used to identify the export product and natural trading partners.
- 10. The case study assumption that the worker is 19 years old with one year of work experience is considered only for the calculation of the minimum wage. For all other questions where the tenure of the worker is relevant, *Doing Business* collects data for workers with 1, 5 and 10 years of tenure.
- The average value added per worker is the ratio of an economy's GNI per capita to the working-age population as a percentage of the total population.
- If no maternity leave is mandated by law, parental leave is measured if applicable.
- The minimum number of days that legally have to be paid by the government, the employer or both. If no maternity leave is mandated by law, parental leave is measured if applicable.
- If no maternity leave is mandated by law, parental leave is measured if applicable.

| TABLE 8A.1                     | Cities cove                  | red in each ec          | onomy by the      | Doing Busine             | ss report                 |                               |                           |                                      |                               |
|--------------------------------|------------------------------|-------------------------|-------------------|--------------------------|---------------------------|-------------------------------|---------------------------|--------------------------------------|-------------------------------|
| Economy                        | City or cities               | Economy                 | City or cities    | Economy                  | City or cities            | Economy                       | City or cities            | Economy                              | City or cities                |
| Afghanistan                    | Kabul                        | Congo, Rep.             | Brazzaville       | Iran, Islamic<br>Rep.    | Tehran                    | Morocco                       | Casablanca                | Somalia                              | Mogadishu                     |
| Albania                        | Tirana                       | Costa Rica              | San José          | Iraq                     | Baghdad                   | Mozambique                    | Maputo                    | South Africa                         | Johannesburg                  |
| Algeria                        | Algiers                      | Côte d'Ivoire           | Abidjan           | Ireland                  | Dublin                    | Myanmar                       | Yangon                    | South<br>Sudan                       | Juba                          |
| Angola                         | Luanda                       | Croatia                 | Zagreb            | Israel                   | Tel Aviv                  | Namibia                       | Windhoek                  | Spain                                | Madrid                        |
| Antigua and                    | St. John's                   | Cyprus                  | Nicosia           | Italy                    | Rome                      | Nepal                         | Kathmandu                 | Sri Lanka                            | Colombo                       |
| Barbuda<br>Argentina           | Buenos Aires                 | Czech                   | Prague            | Jamaica                  | Kingston                  | Netherlands                   | Amsterdam                 | St. Kitts and                        | Basseterre                    |
| / i gentina                    | Duchosvares                  | Republic                | ridgue            | Juniarea                 | langston                  | litetitetitailas              | , insterdam               | Nevis                                | bussetene                     |
| Armenia                        | Yerevan                      | Denmark                 | Copenhagen        | Japan                    | Tokyo, Osaka              | New Zealand                   | Auckland                  | St. Lucia                            | Castries                      |
| Australia                      | Sydney                       | Djibouti                | Djibouti Ville    | Jordan                   | Amman                     | Nicaragua                     | Managua                   | St. Vincent<br>and the<br>Grenadines | Kingstown                     |
| Austria                        | Vienna                       | Dominica                | Roseau            | Kazakhstan               | Almaty                    | Niger                         | Niamey                    | Sudan                                | Khartoum                      |
| Azerbaijan                     | Baku                         | Dominican<br>Republic   | Santo<br>Domingo  | Kenya                    | Nairobi                   | Nigeria                       | Lagos, Kano               | Suriname                             | Paramaribo                    |
| Bahamas,<br>The                | Nassau                       | Ecuador                 | Quito             | Kiribati                 | Tarawa                    | Norway                        | Oslo                      | Swaziland                            | Mbabane                       |
| Bahrain                        | Manama                       | Egypt, Arab<br>Rep.     | Cairo             | Korea, Rep.              | Seoul                     | Oman                          | Muscat                    | Sweden                               | Stockholm                     |
| Bangladesh                     | Dhaka,<br>Chittagong         | El Salvador             | San Salvador      | Kosovo                   | Pristina                  | Pakistan                      | Karachi,<br>Lahore        | Switzerland                          | Zurich                        |
| Barbados                       | Bridgetown                   | Equatorial<br>Guinea    | Malabo            | Kuwait                   | Kuwait City               | Palau                         | Koror                     | Syrian Arab<br>Republic              | Damascus                      |
| Belarus                        | Minsk                        | Eritrea                 | Asmara            | Kyrgyz<br>Republic       | Bishkek                   | Panama                        | Panama City               | Taiwan,<br>China                     | Taipei                        |
| Belgium                        | Brussels                     | Estonia                 | Tallinn           | Lao PDR                  | Vientiane                 | Papua New<br>Guinea           | Port Moresby              | Tajikistan                           | Dushanbe                      |
| Belize                         | Belize City                  | Ethiopia                | Addis Ababa       | Latvia                   | Riga                      | Paraguay                      | Asunción                  | Tanzania                             | Dar es Salaam                 |
| Benin                          | Cotonou                      | Fiji                    | Suva              | Lebanon                  | Beirut                    | Peru                          | Lima                      | Thailand                             | Bangkok                       |
| Bhutan                         | Thimphu                      | Finland                 | Helsinki          | Lesotho                  | Maseru                    | Philippines                   | Quezon City               | Timor-Leste                          | Dili                          |
| Bolivia                        | La Paz                       | France                  | Paris             | Liberia                  | Monrovia                  | Poland                        | Warsaw                    | Togo                                 | Lomé                          |
| Bosnia and<br>Herzegovina      | Sarajevo                     | Gabon                   | Libreville        | Libya                    | Tripoli                   | Portugal                      | Lisbon                    | Tonga                                | Nuku'alofa                    |
| Botswana                       | Gaborone                     | Gambia, The             | Banjul            | Lithuania                | Vilnius                   | Puerto Rico<br>(U.S.)         | San Juan                  | Trinidad<br>and Tobago               | Port of Spain                 |
| Brazil                         | São Paulo,<br>Rio de Janeiro | Georgia                 | Tbilisi           | Luxembourg               | Luxembourg                | Qatar                         | Doha                      | Tunisia                              | Tunis                         |
| Brunei<br>Darussalam           | Bandar Seri<br>Begawan       | Germany                 | Berlin            | Macedonia,<br>FYR        | Skopje                    | Romania                       | Bucharest                 | Turkey                               | Istanbul                      |
| Bulgaria                       | Sofia                        | Ghana                   | Accra             | Madagascar               | Antananarivo              | Russian<br>Federation         | Moscow,<br>St. Petersburg | Uganda                               | Kampala                       |
| Burkina<br>Faso                | Ouagadougou                  | Greece                  | Athens            | Malawi                   | Blantyre                  | Rwanda                        | Kigali                    | Ukraine                              | Kiev                          |
| Burundi                        | Bujumbura                    | Grenada                 | St. George's      | Malaysia                 | Kuala Lumpur              | Samoa                         | Apia                      | United Arab<br>Emirates              | Dubai                         |
| Cabo Verde                     | Praia                        | Guatemala               | Guatemala<br>City | Maldives                 | Malé                      | San Marino                    | San Marino                | United<br>Kingdom                    | London                        |
| Cambodia                       | Phnom Penh                   | Guinea                  | Conakry           | Mali                     | Bamako                    | São Tomé<br>and Prín-<br>cipe | São Tomé                  | United<br>States                     | New York City,<br>Los Angeles |
| Cameroon                       | Douala                       | Guinea-<br>Bissau       | Bissau            | Malta                    | Valletta                  | Saudi<br>Arabia               | Riyadh                    | Uruguay                              | Montevideo                    |
| Canada                         | Toronto                      | Guyana                  | Georgetown        | Marshall<br>Islands      | Majuro                    | Senegal                       | Dakar                     | Uzbekistan                           | Tashkent                      |
| Central<br>African<br>Republic | Bangui                       | Haiti                   | Port-au-Prince    | Mauritania               | Nouakchott                | Serbia                        | Belgrade                  | Vanuatu                              | Port-Vila                     |
| Chad                           | N'Djamena                    | Honduras                | Tegucigalpa       | Mauritius                | Port Louis                | Seychelles                    | Victoria                  | Venezuela,<br>RB                     | Caracas                       |
| Chile                          | Santiago                     | Hong Kong<br>SAR, China | Hong Kong<br>SAR  | Mexico                   | Mexico City,<br>Monterrey | Sierra<br>Leone               | Freetown                  | Vietnam                              | Ho Chi Minh<br>City           |
| China                          | Shanghai,<br>Beijing         | Hungary                 | Budapest          | Micronesia,<br>Fed. Sts. | Island of<br>Pohnpei      | Singapore                     | Singapore                 | West Bank<br>and Gaza                | Ramallah                      |
| Colombia                       | Bogotá                       | Iceland                 | Reykjavik         | Moldova                  | Chişinău                  | Slovak<br>Republic            | Bratislava                | Yemen, Rep.                          | Sana'a                        |
| Comoros                        | Moroni                       | India                   | Mumbai, Delhi     | Mongolia                 | Ulaanbaatar               | Slovenia                      | Ljubljana                 | Zambia                               | Lusaka                        |
| Congo, Dem.                    | Kinshasa                     | Indonesia               | Jakarta,          | Montenegro               | Podgorica                 | Solomon                       | Honiara                   | Zimbabwe                             | Harare                        |
| Rep.                           |                              |                         | Surabaya          |                          |                           | Islands                       |                           |                                      |                               |

#### Doing Business 2018

# Distance to Frontier and Ease of Doing Business Ranking

Doing Business presents results for two aggregate measures: the distance to frontier score and the ease of doing business ranking, which is based on the distance to frontier score. The ease of doing business ranking compares economies with one another; the distance to frontier score benchmarks economies with respect to regulatory best practice, showing the absolute distance to the best performance on each *Doing Business* indicator. When compared across years, the distance to frontier score shows how much the regulatory environment for local entrepreneurs in an economy has changed over time in absolute terms, while the ease of doing business ranking can show only how much the regulatory environment has changed relative to that in other economies.

#### **DISTANCE TO FRONTIER**

The distance to frontier score captures the gap between an economy's performance and a measure of best practice across the entire sample of 41 indicators for 10 *Doing Business* topics (the labor market regulation indicators are excluded). For starting a business, for example, New Zealand has the smallest number of procedures required (1) and the shortest time to fulfill them (0.5 days). Slovenia has the lowest cost (0.0), and Australia, Colombia and 112 other economies have no paid-in minimum capital requirement (table 9.1).

#### Calculation of the distance to frontier score

Calculating the distance to frontier score for each economy involves two main steps. In the first step individual component indicators are normalized to a common unit where each of the 41 component indicators y (except for the total tax and contribution rate) is rescaled using the linear transformation (worst - y)/(worst - frontier). In this

formulation the frontier represents the best performance on the indicator across all economies since 2005 or the third year in which data for the indicator were collected. Both the best performance and the worst performance are established every five years based on the *Doing Business* data for the year in which they are established, and remain at that level for the five years regardless of any changes in data in interim years. Thus an economy may set the frontier for an indicator even though it is no longer at the frontier in a subsequent year.

For scores such as those on the strength of legal rights index or the quality of land administration index, the frontier is set at the highest possible value. For the total tax and contribution rate, consistent with the use of a threshold in calculating the rankings on this indicator, the frontier is defined as the total tax and contribution rate at the 15th percentile of the overall distribution for all years included in the analysis up to and including *Doing Business* 2015. For the time to pay taxes, the frontier is defined as the lowest time recorded



| Topic and indicator   | Who set the frontier  | Frontier          | Worst performance    |
|---|---|-------------------|----------------------|
| Starting a business   | 1   |                   | 1                    |
| Procedures (number)   | New Zealand   | 1                 | 18ª                  |
| Time (days)   | New Zealand   | 0.5               | 100 <sup>b</sup>     |
| Cost (% of income per capita)                                 | Slovenia  | 0.0               | 200.0 <sup>b</sup>   |
| Minimum capital (% of income per capita)                      | Australia; Colombia <sup>c</sup>                                | 0.0               | 400.0 <sup>b</sup>   |
| Dealing with construction permits                             |   |                   | 1                    |
| Procedures (number)   | No economy was at the frontier as of June 1, 2017.              | 5                 | 30ª                  |
| Time (days)   | No economy was at the frontier as of June 1, 2017.              | 26                | 373 <sup>b</sup>     |
| Cost (% of warehouse value)                                   | No economy was at the frontier as of June 1, 2017.              | 0.0               | 20.0 <sup>b</sup>    |
| Building quality control index (0–15)                         | Luxembourg; New Zealand; United Arab Emirates                   | 15                | Oď                   |
| Getting electricity   |   |                   |                      |
| Procedures (number)   | Germany; Republic of Korea <sup>e</sup>                         | 3                 | 9ª                   |
| Time (days)   | Republic of Korea; St. Kitts and Nevis; United Arab Emirates    | 18                | 248 <sup>b</sup>     |
| Cost (% of income per capita)                                 | Japan   | 0.0               | 8,100.0 <sup>b</sup> |
| Reliability of supply and transparency of tariffs index (0-8) | Belgium; Ireland; Malaysia <sup>f</sup>                         | 8                 | Oď                   |
| Registering property  |   |                   | 1                    |
| Procedures (number)   | Georgia; Norway; Portugal; Sweden                               | 1                 | 13ª                  |
| līme (days)   | Georgia; New Zealand; Portugal                                  | 1                 | 210 <sup>b</sup>     |
| Cost (% of property value)                                    | Saudi Arabia  | 0.0               | 15.0 <sup>b</sup>    |
| Quality of land administration index (0–30)                   | No economy has attained the frontier yet.                       | 30                | Od                   |
| Getting credit  |   |                   | `<br>                |
| Strength of legal rights index (0–12)                         | Brunei Darussalam; Colombia; Montenegro; New Zealand            | 12                | 0 <sup>d</sup>       |
| Depth of credit information index (0–8)                       | Ecuador; United Kingdom <sup>g</sup>                            | 8                 | Od                   |
| Protecting minority investors                                 | ·   |                   |                      |
| Extent of disclosure index (0–10)                             | China; Malaysia <sup>h</sup>                                    | 10                | 0 <sup>d</sup>       |
| Extent of director liability index (0–10)                     | Cambodia  | 10                | O <sup>d</sup>       |
| Ease of shareholder suits index (0–10)                        | No economy has attained the frontier yet.                       | 10                | Od                   |
| Extent of shareholder rights index (0–10)                     | India; Kazakhstan   | 10                | 0 <sup>d</sup>       |
| Extent of ownership and control index (0–10)                  | No economy has attained the frontier yet.                       | 10                | 0 <sup>d</sup>       |
| Extent of corporate transparency index (0–10)                 | France; Norway; Taiwan, China                                   | 10                | 0 <sup>d</sup>       |
| Paying taxes  |   |                   |                      |
| Payments (number per year)                                    | Hong Kong SAR, China; Saudi Arabia                              | 3                 | 63 <sup>b</sup>      |
| īme (hours per year)  | Singapore   | 49 <sup>i</sup>   | 696 <sup>b</sup>     |
| Total tax and contribution rate (% of profit)                 | Canada; Singapore <sup>i</sup>                                  | 26.1 <sup>k</sup> | 84.0 <sup>b</sup>    |
| Postfiling index (0–100)                                      | No economy with both CIT and VAT has attained the frontier yet. | 100               | 0                    |
| Time to comply with VAT refund (hours)                        | Croatia; Netherlands <sup>i</sup>                               | 0                 | 50 <sup>b</sup>      |
| Time to obtain VAT refund (weeks)                             | Austria; The Bahamas; Estonia                                   | 3.2               | 55 <sup>b</sup>      |
| Time to comply with corporate income tax audit (hours)        | Lithuania; Portugal <sup>™</sup>                                | 1.5               | 56 <sup>b</sup>      |
| Time to complete a corporate income tax audit (weeks)         | Sweden; United States <sup>n</sup>                              | 0                 | 32 <sup>b</sup>      |

(continued)

| TABLE 9.1         What is the frontier in regulatory practice? (continued) |   |                |                    |  |  |  |  |
|--|---|----------------|--------------------|--|--|--|--|
| Topic and indicator  | Who set the frontier                                | Frontier       | Worst performance  |  |  |  |  |
| Trading across borders   |   |                |                    |  |  |  |  |
| Time to export   |   |                |                    |  |  |  |  |
| Documentary compliance (hours)   | Canada; Poland; Spain°                              | 1 <sup>p</sup> | 170 <sup>b</sup>   |  |  |  |  |
| Border compliance (hours)  | Austria; Belgium; Denmark <sup>q</sup>              | 1 <sup>p</sup> | 160 <sup>b</sup>   |  |  |  |  |
| Cost to export   |   |                |                    |  |  |  |  |
| Documentary compliance (US\$)  | Hungary; Luxembourg; Norway                         | 0              | 400 <sup>b</sup>   |  |  |  |  |
| Border compliance (US\$)   | France; Netherlands; Portugals                      | 0              | 1,060 <sup>b</sup> |  |  |  |  |
| Time to import   |   |                |                    |  |  |  |  |
| Documentary compliance (hours)   | Republic of Korea; Latvia; New Zealand <sup>t</sup> | 1 <sup>p</sup> | 240 <sup>b</sup>   |  |  |  |  |
| Border compliance (hours)  | Estonia; France; Germany <sup>u</sup>               | 1 <sup>p</sup> | 280 <sup>b</sup>   |  |  |  |  |
| Cost to import   |   |                |                    |  |  |  |  |
| Documentary compliance (US\$)  | Iceland; Latvia; United Kingdom <sup>v</sup>        | 0              | 700 <sup>b</sup>   |  |  |  |  |
| Border compliance (US\$)   | Belgium; Denmark; Estonia <sup>w</sup>              | 0              | 1,200 <sup>b</sup> |  |  |  |  |
| Enforcing contracts  |   |                |                    |  |  |  |  |
| Time (days)  | Singapore   | 120            | 1,340 <sup>b</sup> |  |  |  |  |
| Cost (% of claim)  | Bhutan  | 0.1            | 89.0 <sup>b</sup>  |  |  |  |  |
| Quality of judicial processes index (0-18)                                 | No economy has attained the frontier yet.           | 18             | 0 <sup>d</sup>     |  |  |  |  |
| Resolving insolvency   |   |                |                    |  |  |  |  |
| Recovery rate (cents on the dollar)  | Norway  | 92.9           | 0 <sup>d</sup>     |  |  |  |  |
| Strength of insolvency framework index (0–16)                              | No economy has attained the frontier yet.           | 16             | 0 <sup>d</sup>     |  |  |  |  |

Source: Doing Business database.

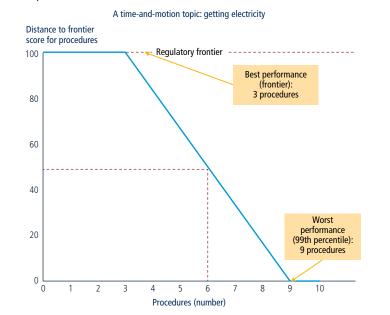
- a. Worst performance is defined as the 99th percentile among all economies in the Doing Business sample.
- b. Worst performance is defined as the 95th percentile among all economies in the Doing Business sample.
- c. Another 112 economies also have a paid-in minimum capital requirement of 0.
- d. Worst performance is the worst value recorded.
- e. In 17 other economies it also takes no more than 3 procedures to get an electricity connection.
- f. Another 25 economies also have a score of 8 on the reliability of supply and transparency of tariffs index.
- g. Another 32 economies also have a score of 8 on the depth of credit information index.
- h. Another 10 economies also have a score of 10 on the extent of disclosure index.
- i. Defined as the lowest time recorded among all economies in the *Doing Business* sample that levy the three major taxes: profit tax, labor taxes and mandatory contributions, and VAT or sales tax.
- j. Another 30 economies also have a total tax contribution rate equal to or lower than 26.1% of profit.
- k. Defined as the highest total tax and contribution rate among the 15% of economies with the lowest total tax and contribution rate in the *Doing Business* sample for all years included in the analysis up to and including *Doing Business 2015*.
- I. Another 8 economies also have a compliance time for VAT refund of 0 hours.
- m. Another 10 economies also have a compliance time for corporate income tax audit of no more than 1.5 hours.
- n. Another 92 economies also have a completion time for corporate income tax audit of 0 weeks.
- o. Another 22 economies also have a documentary compliance time to export of no more than 1 hour.
- p. Defined as 1 hour even though in many economies the time is less than that.
- q. Another 15 economies also have a border compliance time to export of no more than 1 hour.
- r. Another 16 economies also have a documentary compliance cost to export of 0.0.
- s. Another 16 economies also have a border compliance cost to export of 0.0.
- t. Another 26 economies also have a documentary compliance time to import of no more than 1 hour.
- u. Another 22 economies also have a border compliance time to import of no more than 1 hour.
- v. Another 27 economies also have a documentary compliance cost to import of 0.0.
- w. Another 24 economies also have a border compliance cost to import of 0.0.

among all economies that levy the three major taxes: profit tax, labor taxes and mandatory contributions, and value added tax (VAT) or sales tax. For the different times to trade across borders, the frontier is defined as 1 hour even though in many economies the time is less than that.

In the same formulation, to mitigate the effects of extreme outliers in the

distributions of the rescaled data for most component indicators (very few economies need 700 days to complete the procedures to start a business, but many need 9 days), the worst performance is calculated after the removal of outliers. The definition of outliers is based on the distribution for each component indicator. To simplify the process two rules were defined: the 95th percentile is used for the indicators with the most dispersed distributions (including minimum capital, number of payments to pay taxes, and the time and cost indicators), and the 99th percentile is used for number of procedures. No outlier is removed for component indicators bound by definition or construction, including legal index scores (such as the depth of credit information index, extent of disclosure index and strength of insolvency framework index) and the recovery rate (figure 9.1).

**FIGURE 9.1** How are distance to frontier scores calculated for indicators? Two examples



A legal topic: protecting minority investors Distance to frontier score for extent of disclosure index Regulatory frontier 100 80 60 Best performance (frontier): 10 points 40 20 Worst performance: 0 points 7 0 1 2 3 4 5 6 8 9 10 Extent of disclosure index (0-10)

Source: Doing Business database.

In the second step for calculating the distance to frontier score, the scores obtained for individual indicators for each economy are aggregated through simple averaging into one distance to frontier score, first for each topic and then across all 10 topics: starting a business, dealing with construction permits, getting electricity, registering property, getting credit, protecting minority investors, paying taxes, trading across borders, enforcing contracts and resolving insolvency. More complex aggregation methods-such as principal components and unobserved componentsyield a ranking nearly identical to the simple average used by Doing Business.<sup>1</sup> Thus Doing Business uses the simplest method: weighting all topics equally and, within each topic, giving equal weight to each of the topic components.<sup>2</sup>

An economy's distance to frontier score is indicated on a scale from 0 to 100, where 0 represents the worst performance and 100 the frontier. All distance to frontier calculations are based on a maximum of five decimals. However, topic ranking calculations and the ease of doing business ranking calculations are based on two decimals.

The difference between an economy's distance to frontier score in any previous year and its score in 2017 illustrates the extent to which the economy has closed the gap to the regulatory frontier over time. And in any given year the score measures how far an economy is from the best performance at that time.

### Treatment of the total tax and contribution rate

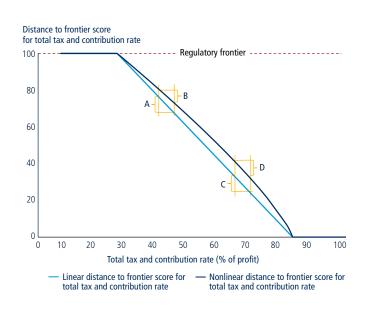
The total tax and contribution rate component of the paying taxes topic enters the distance to frontier calculation in a different way than any other indicator. The distance to frontier score obtained for the total tax and contribution rate is transformed in a nonlinear fashion before it enters the distance to frontier score for paying taxes. As a result of the nonlinear transformation, an increase in the total tax and contribution rate has a smaller impact on the distance to frontier score for the total tax and contribution rate—and therefore on the distance to frontier score for paying taxes-for economies with a below-average total tax and contribution rate than it would have had before this approach was adopted in Doing Business 2015 (line B is smaller than line A in figure 9.2). And for economies with an extreme total tax and contribution rate (a rate that is very high relative to the average), an increase has a greater impact on both these distance to frontier scores than it would have had before (line D is bigger than line C in figure 9.2).

The nonlinear transformation is not based on any economic theory of an "optimal tax rate" that minimizes distortions or maximizes efficiency in an economy's overall tax system. Instead, it is mainly empirical in nature. The nonlinear transformation along with the threshold reduces the bias in the indicator toward economies that do not need to levy significant taxes on companies like the *Doing Business* standardized case study company because they raise public revenue in other ways—for example, through taxes on foreign companies, through taxes on sectors other than manufacturing or from natural resources (all of which are outside the scope of the methodology). In addition, it acknowledges the need of economies to collect taxes from firms.

### Calculation of scores for economies with two cities covered

For each of the 11 economies in which *Doing Business* collects data for the second largest business city as well as the largest one, the distance to frontier score is calculated as the population-weighted average of the distance to frontier scores for these two cities (table 9.2). This is done for the aggregate score, the scores for each topic and the scores for all the component indicators for each topic.

**FIGURE 9.2** How the nonlinear transformation affects the distance to frontier score for the total tax and contribution rate



Source: Doing Business database.

*Note:* The nonlinear distance to frontier score for the total tax and contribution rate is equal to the distance to frontier score for the total tax and contribution rate to the power of 0.8.

#### TABLE 9.2 Weights used in calculating the distance to frontier scores for economies with two cities covered

| economies w           |                | Jvereu     |
|-----------------------|----------------|------------|
| Economy               | City           | Weight (%) |
| Bangladesh            | Dhaka          | 78         |
|                       | Chittagong     | 22         |
| Brazil                | São Paulo      | 61         |
|                       | Rio de Janeiro | 39         |
| China                 | Shanghai       | 55         |
|                       | Beijing        | 45         |
| India                 | Mumbai         | 47         |
|                       | Delhi          | 53         |
| Indonesia             | Jakarta        | 78         |
|                       | Surabaya       | 22         |
| Japan                 | Tokyo          | 65         |
|                       | Osaka          | 35         |
| Mexico                | Mexico City    | 83         |
|                       | Monterrey      | 17         |
| Nigeria               | Lagos          | 77         |
|                       | Kano           | 23         |
| Pakistan              | Karachi        | 65         |
|                       | Lahore         | 35         |
| Russian<br>Federation | Moscow         | 70         |
| TEURIALIUIT           | St. Petersburg | 30         |
| United States         | New York City  | 60         |
|                       | Los Angeles    | 40         |

Source: United Nations, Department of Economic and Social Affairs, Population Division, World Urbanization Prospects, 2014 Revision, "File 12: Population of Urban Agglomerations with 300,000 Inhabitants or More in 2014, by Country, 1950–2030 (thousands)," http://esa.un.org/unpd/wup/CD-ROM/Default.aspx.

### Variability of economies' scores across topics

Each Doing Business topic measures a different aspect of the business regulatory environment. The distance to frontier scores and associated rankings of an economy can vary, sometimes significantly, across topics. The average correlation coefficient between the 10 topics included in the aggregate distance to frontier score is 0.49, and the coefficients between 2 topics range from 0.34 (between getting credit and paying taxes) to 0.63 (between getting electricity and trading across borders). These correlations suggest that economies rarely score universally well or universally badly on Doing Business topics (table 9.3).

| TABLE 9.3         Correlations between economy distance to frontier scores for <i>Doing Business</i> topics |   |                        |                         |                   |                                     |                 |                              |                     |                         |
|---|---|------------------------|-------------------------|-------------------|-------------------------------------|-----------------|------------------------------|---------------------|-------------------------|
|   | Dealing with<br>construction<br>permits | Getting<br>electricity | Registering<br>property | Getting<br>credit | Protecting<br>minority<br>investors | Paying<br>taxes | Trading<br>across<br>borders | Enforcing contracts | Resolving<br>insolvency |
| Starting a business   | 0.51                                    | 0.51                   | 0.45                    | 0.39              | 0.54                                | 0.57            | 0.44                         | 0.42                | 0.49                    |
| Dealing with<br>construction permits  |   | 0.60                   | 0.48                    | 0.39              | 0.45                                | 0.45            | 0.50                         | 0.37                | 0.40                    |
| Getting electricity   |   |                        | 0.51                    | 0.44              | 0.51                                | 0.55            | 0.63                         | 0.52                | 0.55                    |
| Registering property  |   |                        |                         | 0.46              | 0.54                                | 0.51            | 0.50                         | 0.60                | 0.53                    |
| Getting credit  |   |                        |                         |                   | 0.56                                | 0.34            | 0.42                         | 0.36                | 0.52                    |
| Protecting minority investors   |   |                        |                         |                   |                                     | 0.50            | 0.44                         | 0.48                | 0.61                    |
| Paying taxes  |   |                        |                         |                   |                                     |                 | 0.54                         | 0.47                | 0.45                    |
| Trading across<br>borders   |   |                        |                         |                   |                                     |                 |                              | 0.47                | 0.57                    |
| Enforcing contracts   |   |                        |                         |                   |                                     |                 |                              |                     | 0.45                    |

Source: Doing Business database.

Consider the example of Portugal. Its aggregate distance to frontier score is 76.84. Its score is 91.26 for starting a business and 100.00 for trading across borders. But its score is only 60.00 for protecting minority investors and 45.00 for getting credit.

Figure 2.1 in the chapter "About Doing Business" illustrates the degree of variability for each economy's performance across the different areas of business regulation covered by Doing Business. The figure draws attention to economies with a particularly uneven performance by showing, for each economy, the distance between the average of its highest three distance to frontier scores and the average of its lowest three across the 10 topics included in this year's aggregate distance to frontier score. While a relatively small distance between these two averages suggests a broadly consistent approach across the areas of business regulation measured by Doing Business, a relatively large distance suggests a more uneven approach, with greater room for improvement in some areas than in others.

Variation in performance across topics is not at all unusual. It reflects differences in the degree of priority that government authorities give to particular areas of business regulation reform and in the ability of different government agencies to deliver tangible results in their area of responsibility.

### Change in the distance to frontier gap

Many topics use the magnitude of the change in their distance to frontier gap to classify changes as reforms. The change in the distance to frontier gap is defined as (dtfprior year - dtfcurrent year)/(100 - dtfprior year), where *dtf* is the aggregate distance to frontier score for the specific topic. For example, in 2016/17 Cameroon reduced the paid-in minimum capital requirement, resulting in an improvement in Cameroon's aggregate distance to frontier score for starting a business from 75.27 to 82.39. This reduced the distance to frontier gap for Cameroon by (75.27 - 82.39)/(100 - 75.27) or 28.79% on starting a business in Doing Business 2018. For a complete discussion of the methodology for classifying changes as reforms, see the data notes.

#### Economies improving the most across three or more *Doing Business* topics in 2016/17

*Doing Business 2018* uses a simple method to calculate which economies

improved the ease of doing business the most. First, it selects the economies that in 2016/17 implemented regulatory reforms making it easier to do business in three or more of the 10 topics included in this year's aggregate distance to frontier score.<sup>3</sup> Thirty-four economies meet this criterion: Angola; Azerbaijan; Benin; Bhutan; Brunei Darussalam; Cabo Verde; Djibouti; El Salvador; Georgia; India; Indonesia; Jamaica; Kazakhstan; Kenya; Kosovo; Lithuania; Malawi; Malaysia; Mauritania; Mauritius; Niger; Nigeria; Pakistan; Russian Federation; Rwanda; Saudi Arabia; Senegal; Serbia; Thailand; Ukraine; United Arab Emirates; Uzbekistan; Vietnam and Zambia. Second, Doing Business sorts these economies on the increase in their distance to frontier score from the previous year using comparable data.

Selecting the economies that implemented regulatory reforms in at least three topics and had the biggest improvements in their distance to frontier scores is intended to highlight economies with ongoing, broad-based reform programs. The improvement in the distance to frontier score is used to identify the top improvers because this allows a focus on the absolute improvement—in contrast with the relative improvement shown by a change in rankings—that economies have made in their regulatory environment for business.

#### EASE OF DOING BUSINESS RANKING

The ease of doing business ranking ranges from 1 to 190. The ranking of economies is determined by sorting the aggregate distance to frontier scores, rounded to two decimals.

#### NOTES

- See Djankov and others 2005. Principal components and unobserved components methods yield a ranking nearly identical to that from the simple average method because both these methods assign roughly equal weights to the topics, since the pairwise correlations among topics do not differ much. An alternative to the simple average method is to give different weights to the topics, depending on which are considered of more or less importance in the context of a specific economy.
- For getting credit, indicators are weighted proportionally, according to their contribution to the total score, with a weight of 60% assigned to the strength of legal rights index and 40% to the depth of credit information index. Indicators for all other topics are assigned equal weights.
- Changes making it more difficult to do business are subtracted from the total number of those making it easier to do business.

#### Doing Business 2018



# Summaries of Doing Business Reforms in 2016/17

*Doing Business* reforms affecting all sets of indicators included in this year's report, implemented from June 2016 to June 2017.

- ✓ Reform making it easier to do business
- \* Change making it more difficult to do business

#### Afghanistan

#### × Starting a business

Afghanistan made starting a business more costly by requiring that entrepreneurs pay the business license fee for three years at the time of incorporation.

#### Albania

#### ✓ Getting credit

Albania strengthened access to credit by introducing amendments to the Civil Code and the Law on Securing Charges and by adopting a new insolvency law. A security interest can now be granted over any type of movable property—including tangible and intangible assets—and secured creditors are given absolute priority within insolvency proceedings.

#### Labor market regulation

Albania amended legislation to reduce the maximum number of hours (including overtime) allowed in a workweek and to mandate that women and men be given equal remuneration for work of equal value.

#### Angola

Dealing with construction permits

Angola made dealing with construction permits easier and less timeconsuming by improving its system for building permit applications.

#### ✓ Getting electricity

Angola made getting electricity easier by upgrading Luanda's electrical grid, thereby reducing the time it takes for the utility to complete feasibility studies for new connections.

#### ✓ Trading across borders

Angola made trading across borders easier by improving infrastructure at the Port of Luanda.

#### **Antigua and Barbuda**

#### ✓ Registering property

Antigua and Barbuda made property registration faster by eliminating an application backlog caused by a fire at the land registry.

#### Argentina

#### x Dealing with construction permits Argentina made obtaining a building permit more costly by adopting a new tax law for the city of Buenos Aires.

### Reforms affecting the labor market regulation indicators are included here but do not affect the ranking on the ease of doing business.

#### Armenia

#### ✓ Getting electricity

Armenia made getting electricity easier by imposing new deadlines for connection procedures and introducing a new geographic information system at the utility.

#### Registering property

Armenia made registering property easier by improving the land administration system's dispute resolution mechanisms.

#### Azerbaijan

#### Getting credit

Azerbaijan improved access to credit information by adopting a law allowing the establishment of credit bureaus.

#### Protecting minority investors

Azerbaijan strengthened minority investor protections by increasing shareholder rights and role in major corporate decisions, clarifying ownership and control structures and requiring greater corporate transparency.

#### ✓ Enforcing contracts

Azerbaijan made enforcing contracts easier by introducing a system that allows users to pay court fees electronically.

#### Resolving insolvency

Azerbaijan made resolving insolvency easier by making insolvency proceedings more accessible for creditors and granting them greater participation in the proceedings, improving provisions on the treatment of contracts during insolvency and introducing the possibility to obtain post-commencement financing.

#### **Bahamas**, The

#### Starting a business

The Bahamas made starting a business easier by merging the processes of registering for a business license and registering for value added tax.

#### Paying taxes

The Bahamas made paying taxes less costly by decreasing the stamp duty on the sale of land.

#### Labor market regulation

The Bahamas amended its legislation to introduce priority rules that apply to reemployment.

#### **Bahrain**

#### × Paying taxes

Bahrain made paying taxes more complicated by introducing a new health care contribution borne by the employer.

#### **Bangladesh**

#### Starting a business

Bangladesh made starting a business more expensive by increasing the cost of business registration at the Registrar of Joint Stock Companies and Firms. This reform applies to both Chittagong and Dhaka.

#### **Barbados**

#### x Paying taxes

Barbados made paying taxes more difficult by introducing a new national social responsibility levy of 2% on the value of products before VAT.

#### **Belarus**

#### ✓ Getting credit

Belarus strengthened access to credit by adopting two new decrees that establish a unified collateral registry.

#### Belgium

#### ✓ Paying taxes

Belgium made paying taxes less costly by reducing the social security contribution rate paid by employers.

#### Benin

#### ✓ Dealing with construction permits

Benin increased the transparency of dealing with construction permits by publishing regulations related to construction online free of charge.

#### ✓ Registering property

Benin made registering a property less costly by eliminating the registration

tax and making the schedule of fees and list of documents required for property registration available publicly.

#### ✓ Getting credit

Benin improved its credit reporting system by introducing regulations that govern the licensing and functioning of credit bureaus in the member states of the West African Economic and Monetary Union (UEMOA).

#### Bhutan

#### ✓ Starting a business

Bhutan made starting a business easier by reducing the time for obtaining a Security Clearance Certificate, registering at the Office of the Registrar and registering for taxes.

#### ✓ Getting credit

Bhutan improved access to credit information by beginning to distribute payment data from two utility companies.

#### ✓ Protecting minority investors

Bhutan strengthened minority investor protections by clarifying ownership and control structures but weakened minority investor protections by reducing shareholder rights.

#### ✓ Enforcing contracts

Bhutan made enforcing contracts easier by creating a dedicated bench to resolve commercial cases.

#### Bolivia

#### ✓ Trading across borders

Bolivia made exporting and importing easier by implementing the *Sistema Único de Modernización Aduanera* (SUMA), an automated customs data management system.

#### **Bosnia and Herzegovina**

#### Labor market regulation

Bosnia and Herzegovina adopted legislation that decreased wage premiums for overtime, weekly holiday and night work.

#### Botswana

#### x Registering property

Botswana made registering property more difficult by reducing the efficiency of its Registrar of Deeds as it implements the computerization of manual records.

#### Paying taxes

Botswana made paying taxes easier by establishing an online system for filing and paying taxes.

#### ✓ Trading across borders

Botswana made trading across borders easier by implementing a new automated customs data management system.

#### Brazil

#### ✓ Trading across borders

Brazil reduced the time for documentary compliance for both exporting and importing by enhancing its electronic data interchange system. This reform applies to both Rio de Janeiro and São Paulo.

#### **Brunei Darussalam**

#### ✓ Starting a business

Brunei Darussalam made starting a business faster by removing postincorporation procedures.

#### ✓ Dealing with construction permits

Brunei Darussalam made dealing with construction permits less cumbersome by streamlining the process of obtaining a building permit.

#### × Getting electricity

Brunei Darussalam made getting electricity more difficult by increasing the number of procedures needed to obtain a new connection. At the same time, a new compensation scheme was introduced to incentivize the utility to improve reliability.

#### Registering property

Brunei Darussalam made registering property easier by increasing the transparency of its land administration system and by improving the land administration system's dispute resolution mechanisms.

#### ✓ Getting credit

Brunei Darussalam strengthened access to credit by adopting a new law on secured transactions that establishes a unified legal framework for movable assets and creates a modern, notice-based collateral registry. The law also establishes priority rules for secured creditors inside and outside of insolvency proceedings and allows for out-of-court enforcement.

#### ✓ Protecting minority investors

Brunei Darussalam strengthened minority investor protections by increasing shareholder rights and role in major corporate decisions, clarifying ownership and control structures and requiring greater corporate transparency.

#### ✓ Paying taxes

Brunei Darussalam made paying taxes easier by introducing an online system for filing and paying labor contributions.

#### ✓ Trading across borders

Brunei Darussalam made exporting and importing easier by enhancing the Brunei Darussalam National Single Window and the customs clearance process.

#### ✓ Enforcing contracts

Brunei Darussalam made enforcing contracts easier by introducing an electronic case management system for the use of judges and lawyers.

#### **Burkina Faso**

#### ✓ Getting credit

Burkina Faso improved access to credit information by launching a new credit bureau.

#### **Burundi**

#### × Starting a business

Burundi made starting a business more expensive by increasing the cost of registering a business.

#### **Cabo Verde**

#### ✓ Dealing with construction permits

Cabo Verde made dealing with construction permits easier by publishing all regulations related to construction online free of charge.

#### ✓ Trading across borders

Cabo Verde made exporting and importing easier by implementing an automated customs data management system, ASYCUDA World.

#### ✓ Resolving insolvency

Cabo Verde made resolving insolvency easier by adopting a law that introduces a reorganization procedure and facilitates continuation of the debtor's business during insolvency proceedings. The law also allows creditors greater participation in important decisions during insolvency proceedings.

#### Cameroon

#### ✓ Starting a business

Cameroon made starting a business easier by reducing the minimum capital requirement.

#### ✓ Getting credit

Cameroon improved access to credit information by launching a new credit registry.

#### Canada

#### **x** Dealing with construction permits

Canada made dealing with construction permits more expensive by increasing fees for site plan approval and building permits.

#### China

#### Starting a business

China made starting a business easier by streamlining registration procedures. This reform applies to both Beijing and Shanghai.

#### ✓ Paying taxes

China made paying taxes easier by introducing several measures to ease compliance. This reform applies to both Beijing and Shanghai.

#### Colombia

#### Labor market regulation

Colombia increased the mandatory length of paid maternity leave.

#### Comoros

#### Trading across borders

The Comoros made trading across borders easier by implementing an automated customs data management system, SYDONIA++, which reduced the time for the preparation and submission of documents for both exports and imports.

#### Congo, Dem. Rep.

#### Starting a business

The Democratic Republic of Congo made starting a business easier by eliminating the requirement that a woman obtain her husband's permission to start a business and by combining multiple business registration procedures.

#### **x** Dealing with construction permits

The Democratic Republic of Congo made dealing with construction permits more expensive by revising the formula to assess building permit fees. At the same time, the Democratic Republic of Congo made dealing with construction permits more transparent by publishing all regulations related to construction online free of charge.

#### Labor market regulation

The Democratic Republic of Congo introduced regulation pertaining to working hours.

#### Congo, Rep.

#### Starting a business

The Republic of Congo made starting a business easier by reducing the minimum capital requirement for business incorporation and by replacing the requirement for the managers' criminal records with a sworn declaration at the time of the company's registration.

#### **Costa Rica**

#### ✓ Registering property

Costa Rica decreased the time needed to transfer a property through several measures, including the introduction of effective time limits.

#### ✓ Protecting minority investors

Costa Rica strengthened minority investor protections by allowing greater access to corporate information before and during trial and enhancing disclosure requirements, but weakened shareholder rights in certain major transactions.

#### Côte d'Ivoire

#### ✓ Dealing with construction permits

Côte d'Ivoire made dealing with construction permits easier by streamlining processes at its one-stop shop.

#### Croatia

#### x Dealing with construction permits

Croatia made dealing with construction permits more costly by increasing the administrative fees for building and occupancy permits.

#### ✓ Registering property

Croatia made it less costly to transfer property by lowering the real estate transfer tax.

#### Cyprus

#### **x** Paying taxes

Cyprus made paying taxes more difficult by increasing the frequency and number of VAT audits, including in cases of VAT cash refund requests. At the same time, paying taxes was made less costly following the introduction of notional interest tax-deductible expenses and an increase in the discount rate on immovable property.

#### **Czech Republic**

#### ✓ Starting a business

The Czech Republic made starting a business less expensive by introducing lower fees for simple limited liability companies.

#### x Paying taxes

The Czech Republic made paying taxes more complicated by introducing new requirements for filing VAT control statements.

#### Denmark

#### x Dealing with construction permits

Denmark made dealing with construction permits more expensive by raising the cost of building permits and the cost of obtaining a water and sewage connection.

#### Djibouti

#### ✓ Starting a business

Djibouti made starting a business less costly by exempting new companies from professional license fees and reducing fees to register a business and publish the notice of commencement.

#### Dealing with construction permits

Djibouti made obtaining a construction permit easier by reducing the cost of concrete inspections and by implementing decennial liability for all professionals involved in construction projects.

#### ✓ Registering property

Djibouti made registering property easier by increasing the transparency of the land administration system.

#### ✓ Getting credit

Djibouti improved access to credit information by adopting a law that creates a new credit information system.

#### Protecting minority investors

Djibouti strengthened minority investor protections by requiring greater disclosure of transactions with interested parties, strengthening remedies against interested directors, extending access to corporate information before trial, increasing shareholder rights and role in major corporate decisions, clarifying ownership and control structures and requiring greater corporate transparency.

#### **Dominican Republic**

#### Starting a business

The Dominican Republic reduced the time needed to register a company by streamlining processes at the chamber of commerce.

#### ✓ Getting electricity

The Dominican Republic improved the reliability of electricity by investing in grid expansion, redesigning network zoning and setting up a power restoration squad to respond to outages.

#### x Paying taxes

The Dominican Republic made paying taxes costlier by decreasing the inflation rate.

#### Resolving insolvency

The Dominican Republic made resolving insolvency easier by adopting a law that introduces a reorganization procedure and facilitates continuation of the debtor's business during insolvency proceedings. The new law allows creditors greater participation in important decisions during insolvency proceedings.

#### Labor market regulation

The Dominican Republic increased the mandatory length of paid maternity leave.

#### Ecuador

#### x Registering property

Ecuador made registering property more burdensome by requiring a valuation certificate to register a property transfer.

#### x Paying taxes

Ecuador made paying taxes more costly by introducing a "solidarity tax" paid by employers and employees through withheld salary contributions.

#### Egypt, Arab Rep.

#### x Registering property

The Arab Republic of Egypt made it more difficult to register property by raising the cost to verify and ratify a sales contract.

#### ✓ Protecting minority investors

Egypt strengthened minority investor protections by increasing shareholder rights and role in major corporate decisions.

#### **El Salvador**

#### Dealing with construction permits

The municipal authorities in San Salvador introduced legislation requiring phased inspections during construction as well as experience requirements for professionals in charge of inspections. Furthermore, an online system was implemented for the payment of preliminary construction fees.

#### ✓ Getting electricity

El Salvador improved the reliability of electricity by introducing new software programs allowing better outage management and maintenance planning.

#### ✓ Paying taxes

El Salvador made paying taxes easier by implementing an online platform for filing and paying taxes and by moving to a risk-based audit assessment selection system focusing on larger companies.

#### ✓ Trading across borders

El Salvador made exporting and importing easier by increasing the number of customs officers at the Anguiatú land border.

#### **Equatorial Guinea**

#### ✓ Starting a business

Equatorial Guinea made starting a business easier by eliminating the need to obtain an authorization of establishment from the Office of the Prime Minister to start a business.

#### Ethiopia

#### ✓ Starting a business

Ethiopia made starting a business easier by eliminating the requirement to open a bank account prior to company registration.

#### ✓ Trading across borders

Ethiopia made trading across borders easier through a series of initiatives including the implementation of a riskbased inspection system, the streamlining of documents for importers and the strengthening of the customs authority.

#### Finland

#### Labor market regulation

Finland increased the length of the maximum probationary period for permanent employees.

#### France

#### ✓ Protecting minority investors

France strengthened minority investor protections by increasing corporate transparency.

#### ✓ Paying taxes

France made paying taxes less costly by lowering rates for social security and training contributions.

#### Gabon

#### ✓ Starting a business

Gabon made starting a business easier by reducing the minimum capital requirement and by making the notarization of incorporation documents optional.

#### ✓ Dealing with construction permits

Gabon made dealing with construction permits faster by streamlining the process and increased transparency by publishing regulations related to construction online free of charge.

#### Georgia

#### ✓ Getting electricity

Georgia made getting electricity more affordable by reducing connection costs for new customers.

#### ✓ Protecting minority investors

Georgia strengthened minority investor protections by making it easier to sue directors in cases of prejudicial transactions between interested parties, by increasing shareholder rights and role in major corporate decisions and clarifying ownership and control structures.

#### Resolving insolvency

Georgia made resolving insolvency easier by making insolvency proceedings more accessible for debtors and creditors, improving provisions on treatment of contracts during insolvency and granting creditors greater participation in important decisions during the proceedings.

#### Ghana

#### Dealing with construction permits

Ghana increased the transparency of dealing with construction permits by publishing regulations related to construction online free of charge.

#### Greece

#### Starting a business

Greece made starting a business easier by creating a unified social security institution.

#### Grenada

#### x Paying taxes

Grenada made paying taxes more costly by increasing stamp tax rates.

#### Resolving insolvency

Grenada made resolving insolvency easier by introducing a reorganization procedure for corporate entities. Grenada also introduced provisions facilitating the continuation of the debtor's business during insolvency proceedings and allowing creditors greater participation in important decisions during the proceedings. Grenada also established a public office responsible for the general administration of insolvency cases.

#### Guatemala

#### Dealing with construction permits

Guatemala made dealing with construction permits more complicated and expensive by expanding the classification of projects requiring an environmental impact assessment.

#### Guinea

#### × Dealing with construction permits

Guinea made dealing with construction permits more expensive by increasing the cost of building permits. At the same time, Guinea increased transparency by publishing laws and regulations on a regularly updated website.

#### **Guinea-Bissau**

#### ✓ Getting credit

Guinea-Bissau improved its credit reporting system by introducing regulations that govern the licensing and functioning of credit bureaus in the member states of the West African Economic and Monetary Union (UEMOA) and by launching a new credit bureau.

#### Guyana

#### ✓ Registering property

Guyana decreased the time to transfer property by allocating higher resources to infrastructure and personnel.

#### ✓ Enforcing contracts

Guyana made enforcing contracts easier by adopting a new code of civil procedure regulating time standards for key court events.

#### Haiti

#### x Paying taxes

Haiti made paying taxes more costly by increasing the rate for the business license tax.

#### **Honduras**

#### **x** Registering property

Honduras made property registration more difficult by reducing the number of employees at the land registry.

#### Hong Kong SAR, China

#### × Starting a business

Hong Kong SAR, China, made starting a business more expensive by reintroducing the business registration fee.

#### ✓ Registering property

Hong Kong SAR, China, improved the quality of its land administration system by enhancing its reliability and establishing a complaints mechanism.

#### Hungary

#### ✓ Enforcing contracts

Hungary made enforcing contracts easier by introducing a system that allows users to pay court fees electronically.

#### India

#### ✓ Starting a business

India made starting a business faster by merging the applications for the Permanent Account Number (PAN) and the Tax Account Number (TAN) and by improving the online application system. This reform applies to both Delhi and Mumbai. Mumbai also made starting a business faster by merging the applications for value added tax and the Profession Tax (PT).

#### ✓ Dealing with construction permits

India reduced the number of procedures and time required to obtain a building permit by implementing an online system that has streamlined the process at the Municipality of New Delhi and Municipality of Greater Mumbai.

#### ✓ Getting credit

India strengthened access to credit by amending the rules on priority of secured creditors outside reorganization proceedings and by adopting a new law on insolvency that provides a time limit and clear grounds for relief to the automatic stay for secured creditors during reorganization proceedings. This reform applies to both Delhi and Mumbai.

#### ✓ Protecting minority investors

India strengthened minority investor protections by increasing the remedies available in cases of prejudicial transactions between interested parties. This reform applies to both Delhi and Mumbai.

#### ✓ Paying taxes

India made paying taxes easier by requiring that payments be made electronically to the Employees Provident Fund and introducing a set of administrative measures easing compliance with corporate income tax. This reform applies to both Delhi and Mumbai.

#### Trading across borders

India reduced import border compliance time in Mumbai by improving infrastructure at the Nhava Sheva Port. Export and import border compliance costs were also reduced in both Delhi and Mumbai by eliminating merchant overtime fees and through the increased use of electronic and mobile platforms.

#### ✓ Enforcing contracts

India made enforcing contracts easier by introducing the National Judicial Data Grid, which makes it possible to generate case management reports on local courts. This reform applies to both Delhi and Mumbai.

#### Resolving insolvency

India made resolving insolvency easier by adopting a new insolvency and bankruptcy code that introduced a reorganization procedure for corporate debtors and facilitated continuation of the debtor's business during insolvency proceedings. This reform applies to both Delhi and Mumbai.

#### Labor market regulation

India increased the mandatory length of paid maternity leave. This reform applies to both Delhi and Mumbai.

#### Indonesia

#### Starting a business

Indonesia made starting a business less costly by reducing start-up fees for limited liability companies. This reform applies to both Jakarta and Surabaya.

#### Getting electricity

Indonesia made getting electricity less costly by reducing connection and internal wiring certification fees. In Jakarta, getting electricity was also made easier after the utility streamlined the processing of new connection applications.

#### ✓ Registering property

Indonesia made registering property easier by reducing the transfer tax. This reform applies to both Jakarta and Surabaya.

#### ✓ Getting credit

Indonesia improved access to credit information by launching a new credit bureau. This reform applies to both Jakarta and Surabaya.

#### ✓ Protecting minority investors

Indonesia strengthened minority investor protections by increasing shareholder rights and role in major corporate decisions and requiring greater corporate transparency. This reform applies to both Jakarta and Surabaya.

#### ✓ Paying taxes

Indonesia made paying taxes easier by promoting the online filing of taxes and by lowering the rate for capital gains tax. These reforms apply to both Jakarta and Surabaya.

#### ✓ Trading across borders

Indonesia made importing faster by introducing an electronic single billing system. This reform applies to both Jakarta and Surabaya.

#### Iran, Islamic Rep.

#### ✓ Getting credit

The Islamic Republic of Iran improved access to credit information by reporting data on credit payments from an automobile retailer.

#### Iraq

#### ✓ Starting a business

Iraq made starting a business easier by combining multiple registration procedures and reducing the time to register a company.

#### ✓ Getting credit

Iraq improved access to credit information by launching a new credit registry.

#### Italy

#### ✓ Getting electricity

Italy made getting electricity easier by streamlining the application process and reducing the time for the external works and meter installation.

#### ✓ Paying taxes

Italy made paying taxes less costly by temporarily exempting employers from social security contributions. Italy also made paying taxes easier by abolishing the *Comunicazione dati IVA* (value added tax communication form).

#### Jamaica

#### ✓ Starting a business

Jamaica made starting a business faster by reinstating next-day service for company incorporation.

#### ✓ Getting electricity

Jamaica improved the reliability of the electricity supply in Kingston by investing in the distribution network through several initiatives, including the installation of smart meters and distribution automation switches.

#### ✓ Trading across borders

Jamaica reduced the time for documentary compliance for importing by implementing a web-based customs data management platform, ASYCUDA World.

#### Japan

#### ✓ Paying taxes

Japan made paying taxes less costly by reducing the statutory rate for corporate income tax and rates for other taxes including mandatory labor contributions. This reform applies to both Osaka and Tokyo.

#### Jordan

#### ✓ Getting credit

Jordan improved access to credit information by establishing a new credit bureau.

#### Kazakhstan

#### Registering property

Kazakhstan made it easier to transfer a property by improving transparency and the land administration system's dispute resolution mechanisms.

#### Protecting minority investors

Kazakhstan strengthened minority investor protections by increasing shareholder rights and role in major corporate decisions, clarifying ownership and control structures, requiring greater corporate transparency and allowing greater access to corporate information during trial.

#### ✓ Enforcing contracts

Kazakhstan made enforcing contracts easier by introducing additional time standards for key court events that are respected in the majority of cases.

#### Kenya

#### Starting a business

Kenya made starting a business easier by merging the procedures required to operate formally.

#### ✓ Dealing with construction permits

Kenya made dealing with construction permits less expensive by eliminating fees for clearances from the National Environment Management Authority (NEMA) and the National Construction Authority.

#### ✓ Getting electricity

Kenya improved the reliability of electricity by investing in its distribution lines and transformers and by setting up a specialized squad to restore power when outages occur.

#### ✓ Getting credit

Kenya improved access to credit information by starting to distribute data from two utility companies.

#### Paying taxes

Kenya made paying taxes easier by implementing an online platform, iTax, for filing and paying corporate income tax and the standards levy.

#### ✓ Trading across borders

Kenya reduced the time for import documentary compliance by implementing its single window system, which allows for electronic submission of customs entries.

#### **Kiribati**

#### Labor market regulation

Kiribati introduced a mandatory minimum wage, provided specific rules on working hours, introduced annual paid leave and streamlined redundancy rules.

#### Kosovo

#### ✓ Starting a business

Kosovo made starting a business easier by simplifying the process of registering employees.

#### ✓ Getting credit

Kosovo strengthened access to credit by adopting a new law that establishes clear priority rules inside bankruptcy for secured creditors and clear grounds for relief from a stay for secured creditors in reorganization procedures.

#### ✓ Resolving insolvency

Kosovo made resolving insolvency easier by introducing a legal framework for corporate insolvency, making liquidation and reorganization procedures available to debtors and creditors.

#### **Kuwait**

#### ✓ Starting a business

Kuwait made starting a business easier by establishing a one-stop shop and improving online registration.

#### ✓ Registering property

Kuwait made registering property easier by reducing the number of days needed to register property and by improving the transparency of the land administration system.

#### **Kyrgyz Republic**

#### x Registering property

The Kyrgyz Republic made property registration less transparent by no longer making official statistics

on property transfers available to the public.

#### ✓ Getting credit

The Kyrgyz Republic strengthened access to credit by adopting two new decrees that establish a unified and modern collateral registry. The Kyrgyz Republic also improved its credit reporting system by adopting a new law on exchanging credit information.

#### Latvia

#### Labor market regulation

Latvia amended its legislation to extend the duration of the contribution period that is required before an employee can become eligible for unemployment protection.

#### Liberia

#### ✓ Resolving insolvency

Liberia made resolving insolvency easier by introducing a legal framework for corporate insolvency, making liquidation and reorganization procedures available to debtors and creditors.

#### Lithuania

#### ✓ Dealing with construction permits

Lithuania made dealing with construction permits easier by reducing the time needed to obtain technical conditions and the building permit.

#### ✓ Getting electricity

Lithuania made getting electricity easier by streamlining procedures and imposing deadlines for issuing internal wiring inspection certificates.

#### ✓ Protecting minority investors

Lithuania strengthened minority investor protections by increasing corporate transparency.

#### ✓ Paying taxes

Lithuania made paying taxes easier by introducing an electronic system for filing and paying value added tax, corporate income tax and social security contributions. On the other hand, the environmental tax was increased.

#### Luxembourg

#### Protecting minority investors

Luxembourg strengthened minority investor protections by making it easier to sue directors in case of prejudicial related-party transactions and increasing access to corporate information.

#### Madagascar

#### ✓ Starting a business

Madagascar made starting a business easier by publishing the notice of company incorporation online free of charge and by allowing the payment of registration fees directly at the one-stop shop.

#### ✓ Getting credit

Madagascar improved access to credit information by increasing the coverage of the credit registry.

#### Malawi

#### Starting a business

Malawi made starting a business more expensive by increasing the cost of registering a business with the Registrar General.

#### Dealing with construction permits

Malawi made dealing with construction permits cheaper by halving the fees charged by the city council to process building plan approvals.

#### Getting credit

Malawi improved access to credit information by establishing a new credit bureau. Malawi also strengthened access to credit by adopting a new law that establishes clear priority rules inside and outside bankruptcy procedures.

#### Trading across borders

Malawi made exporting and importing easier by upgrading to a web-based customs data management platform, ASYCUDA World.

#### Resolving insolvency

Malawi made resolving insolvency easier by introducing a reorganization procedure, facilitating continuation of the debtor's business during insolvency proceedings and introducing regulations for insolvency practitioners.

#### Malaysia

#### ✓ Getting credit

Malaysia strengthened access to credit by adopting a new law that establishes a modern collateral registry.

#### ✓ Protecting minority investors

Malaysia strengthened minority investor protections by requiring greater corporate transparency.

#### ✓ Trading across borders

Malaysia made importing and exporting easier by improving the infrastructure, equipment and facilities at Port Klang.

#### Maldives

#### ✓ Paying taxes

Maldives made paying taxes easier by introducing an online system for filing and paying taxes.

#### Malta

#### ✓ Starting a business

Malta made starting a business easier by removing the requirement for a trading license for general commercial activities.

#### Mauritania

#### ✓ Starting a business

Mauritania made starting a business easier by combining multiple registration procedures.

#### ✓ Registering property

Mauritania made registering property easier by increasing the transparency of the land registry.

#### ✓ Paying taxes

Mauritania made paying taxes easier by allowing for quarterly filing and payment of social security contributions.

#### ✓ Trading across borders

Mauritania made trading across borders easier through a series of initiatives at the Port of Nouakchott, such as eliminating the requirement to weigh all import containers, investing in infrastructure, streamlining the movement of cargo and consolidating the payment of fees.

#### ✓ Enforcing contracts

Mauritania made enforcing contracts easier by making judgments rendered at all levels in commercial cases available to the general public on the courts' websites.

#### **Mauritius**

#### ✓ Starting a business

Mauritius made starting a business easier by exempting trade fees for licenses below MUR 5,000 and introducing the electronic certificate of incorporation.

#### ✓ Dealing with construction permits

Mauritius made dealing with construction permits faster by outsourcing the design and construction of sewerage connection works.

#### ✓ Registering property

Mauritius made it easier to transfer property by eliminating the transfer tax and registration duty, implementing a complaint mechanism and publishing service standards.

#### ✓ Trading across borders

Mauritius made trading across borders easier by improving the Cargo Community System, introducing advanced electronic document submission and updating the risk-based inspection system.

#### Mexico

#### **x** Dealing with construction permits

Mexico made dealing with construction permits more costly by raising several fees. This reform applies to both Mexico City and Monterrey.

#### Getting electricity

Mexico (Mexico City) improved the reliability of electricity supply by installing smart meters, extending the medium-voltage network and implementing a new system to remotely restore power service.

#### x Registering property

Mexico (Monterrey) made registering property more expensive by raising the municipal property transfer tax.

#### Moldova

#### ✓ Starting a business

Moldova made starting a business easier by removing the requirement to register with the Social Security Fund.

#### Mongolia

#### ✓ Getting credit

Mongolia strengthened access to credit by introducing a new Law on Movable and Intangible Property Pledges and by setting up a new collateral registry. The new law implemented a functional secured transactions system. The collateral registry is operational, unified geographically, searchable by a debtor's unique identifier, modern and notice-based.

#### x Paying taxes

Mongolia made paying taxes more burdensome by not allowing input VAT incurred on a business capital expenditure to be deducted as input credit.

#### Labor market regulation

Mongolia amended its legislation to reduce the maximum length of the employee probationary period.

#### Montenegro

#### ✓ Getting electricity

Montenegro improved the reliability of electricity supply by implementing the Supervisory Control and Data Acquisition (SCADA) automatic energy management system and by beginning to record data for the annual system average interruption duration index (SAIDI) and system average interruption frequency index (SAIFI).

#### Morocco

#### Starting a business

Morocco made starting a business easier by combining the stamp duty payment with the application for business incorporation.

#### **x** Registering property

Morocco made registering property more expensive by increasing registration fees.

#### Paying taxes

Morocco made paying taxes easier by improving the online system for filing and paying taxes.

#### **Mozambique**

#### Getting electricity

Mozambique reduced the time to get an electricity connection by streamlining procedures through the utility instead of different agencies. It also reduced costs by eliminating the security deposit for large commercial clients.

#### ✓ Trading across borders

Mozambique made exporting easier by improving infrastructure at the Maputo-Matola port complex.

#### Myanmar

#### ✓ Registering property

Myanmar made registering property less costly by reducing the stamp duty.

#### ✓ Getting credit

Myanmar improved access to credit information by adopting a regulation allowing the establishment of credit bureaus.

#### Namibia

#### ✓ Enforcing contracts

Namibia made enforcing contracts easier by introducing an electronic filing system and an electronic case management system for the use of judges and lawyers.

#### Nepal

#### ✓ Getting credit

Nepal strengthened access to credit by operationalizing the existing law on secured transactions that implements a functional secured transactions system

and establishes a centralized, noticebased, modern collateral registry.

#### ✓ Protecting minority investors

Nepal strengthened minority investor protections by requiring greater corporate transparency.

#### Netherlands

#### ✓ Getting credit

The Netherlands improved access to credit information by lowering the minimum loan amount to be included in the credit bureau's database.

#### New Zealand

#### ✓ Paying taxes

New Zealand made paying taxes easier by improving the online portal for filing and paying general sales tax.

#### **x** Enforcing contracts

New Zealand temporarily made enforcing contracts more difficult by suspending the filing of new commercial cases before the Commercial List of the High Court of New Zealand during the establishment of a new Commercial Panel.

#### Nicaragua

#### ✓ Enforcing contracts

Nicaragua made enforcing contracts easier by adopting a new code of civil procedure that introduces stricter case management rules.

#### Niger

#### ✓ Starting a business

Niger made starting a business easier by reducing the minimum capital requirement for business incorporation, by reducing the time needed to register a company and by publishing the notice of company incorporation online free of charge.

#### ✓ Dealing with construction permits

Niger increased the transparency of dealing with construction permits by publishing regulations related to construction online free of charge. Niger

also reduced the time and cost to obtain a building permit and the time to obtain a water connection.

#### ✓ Getting electricity

Niger reduced the time to get an electricity connection by implementing a single window.

#### Registering property

Niger made registering property easier by lowering the cost of transferring property.

#### Nigeria

#### Starting a business

Nigeria made starting a business faster by allowing electronic stamping of registration documents. This reform applies to both Kano and Lagos.

#### ✓ Dealing with construction permits

Nigeria (Kano) increased transparency by publishing all relevant regulations, fee schedules and pre-application requirements online. Nigeria (Lagos) made it easier to obtain construction permits by streamlining the permitting process and increased transparency by publishing all relevant regulations, fee schedules and pre-application requirements online.

#### Registering property

Nigeria (Kano) made transferring property more transparent by publishing the list of documents, fee schedules and service standards for property transactions. Nigeria (Lagos) made transferring property easier and more transparent by removing the sworn affidavit for certified copies of land ownership records, introducing a specific and independent complaint mechanism and by publishing statistics on land transfers.

#### ✓ Getting credit

Nigeria improved access to credit information by guaranteeing borrowers the legal right to inspect their credit data from the credit bureau and by starting to provide credit scores to banks, financial institutions and borrowers. Nigeria also strengthened access to credit by adopting a new law on secured transactions and establishing a modern collateral registry. These changes apply to both Kano and Lagos.

#### ✓ Paying taxes

Nigeria made paying taxes easier by introducing new channels for payment of taxes and mandating taxpayers to file tax returns at the nearest Federal Inland Revenue Service (FIRS) office. This reform applies to both Kano and Lagos.

#### Norway

#### Paying taxes

Norway made paying taxes less costly by reducing the statutory corporate income tax rate.

#### Oman

#### ✓ Trading across borders

Oman made exporting and importing easier by enhancing its online single window system for exports and imports, reducing the time required for documentary compliance.

#### Pakistan

#### ✓ Starting a business

Pakistan made starting a business easier by replacing the need to obtain a digital signature for company incorporation with a less costly personal identification number. This change applies to both Karachi and Lahore.

#### ✓ Registering property

Pakistan (Karachi) improved the transparency of the land registration process by making the fee schedule and list of documents to submit for property registration available online.

#### ✓ Protecting minority investors

Pakistan increased minority investor protections by making it easier to sue directors in case of prejudicial transactions with interested parties. This reform applies to both Karachi and Lahore.

#### ✓ Trading across borders

Pakistan made importing and exporting easier by developing a new container

terminal and enhancing its customs platform for electronic document submission. These changes apply to both Karachi and Lahore.

#### Palau

#### ✓ Paying taxes

Palau made paying taxes easier by introducing editable and populated gross revenue tax forms and a system of barcoded payments.

#### Panama

#### Resolving insolvency

Panama made resolving insolvency easier by adopting a new insolvency law that introduces a reorganization procedure and facilitates continuation of the debtor's business during insolvency proceedings. The new law also allows creditors greater participation in important decisions during insolvency proceedings and regulates insolvency practitioners.

#### Paraguay

#### Labor market regulation

Paraguay increased the mandatory length of paid maternity leave.

#### **Philippines**

#### ✓ Getting electricity

The Philippines reduced the time to get an electricity connection by implementing a new asset management system and by creating a new scheduling and planning office.

#### Paying taxes

The Philippines made paying taxes easier by introducing a new electronic system for payment and collection of housing development fund contributions.

#### **Puerto Rico (U.S.)**

#### Labor market regulation

Puerto Rico (U.S.) increased the length of the maximum probationary period for permanent employees, decreased the wage premium for overtime and weekly holiday work, decreased the

mandatory paid annual leave and established severance payments for all employees wrongfully made redundant.

#### Qatar

#### ✓ Getting credit

Qatar improved access to credit information by starting to provide consumer credit scores to banks, financial institutions and borrowers.

#### ✓ Trading across borders

Qatar made exporting and importing easier by inaugurating the new Hamad Port.

#### Romania

#### Registering property

Romania improved the quality of land administration by digitizing ownership and land records.

#### **Russian Federation**

#### Registering property

The Russian Federation made it easier to transfer property by reducing the time needed to apply for state registration of title transfer. This reform applies to both Moscow and St. Petersburg.

#### ✓ Getting credit

Russia improved access to credit by adopting a new law that establishes a modern collateral registry. This reform applies to both Moscow and St. Petersburg.

#### ✓ Trading across borders

Russia made exporting and importing easier by opening a new deep water port on the coast of the Gulf of Finland, increasing competition and reducing the cost of border compliance at the Port of St. Petersburg. This reform applies to both Moscow and St. Petersburg.

#### Rwanda

#### ✓ Dealing with construction permits

Rwanda increased quality control during construction by introducing risk-based inspections.

#### ✓ Registering property

Rwanda made registering property easier by implementing online services to facilitate the registration of property transfers.

#### ✓ Protecting minority investors

Rwanda strengthened minority investor protections by making it easier to sue directors, clarifying ownership and control structures and requiring greater corporate transparency.

#### ✓ Paying taxes

Rwanda made paying taxes easier by establishing an online system for filing and paying taxes.

#### Enforcing contracts

Rwanda made enforcing contracts easier by making judgments rendered at all levels in commercial cases available to the general public on the judiciary's website.

#### Samoa

#### ✓ Getting credit

Samoa strengthened access to credit with the implementation of the Personal Property Securities Act and by establishing a modern, noticebased collateral registry to register all types of charges and functional equivalents.

#### São Tomé and Príncipe

#### ✓ Trading across borders

São Tomé and Príncipe made exporting and importing easier by implementing a one-stop shop.

#### Saudi Arabia

#### ✓ Starting a business

Saudi Arabia made starting a business easier through the use of an online system that merges name reservation and the submission of the articles of association into one procedure. Saudi Arabia also improved the online payment system, removing the need to pay fees in person.

#### ✓ Registering property

Saudi Arabia improved the efficiency of its land administration system by implementing an online platform to check for ownership and encumbrances and by streamlining the property registration process. Additionally, Saudi Arabia made registering property easier by improving the land administration system's dispute resolution mechanisms.

#### ✓ Protecting minority investors

Saudi Arabia strengthened minority investor protections by increasing shareholder rights and role in major decisions, clarifying ownership and control structures, requiring greater corporate transparency and regulating the disclosure of transactions with interested parties.

#### Paying taxes

Saudi Arabia made paying taxes easier by improving its online platform for filing and paying taxes.

#### ✓ Trading across borders

Saudi Arabia reduced the time for documentary compliance for exports and imports by reducing the number of documents required for customs clearance.

#### ✓ Enforcing contracts

Saudi Arabia made enforcing contracts easier by introducing an electronic case management system for the use of judges and lawyers.

#### Senegal

#### Starting a business

Senegal made starting a business more affordable by reducing the notary fees for company incorporation.

#### ✓ Getting electricity

Senegal improved the monitoring and regulation of power outages by beginning to record data for the annual system average interruption duration index (SAIDI) and system average interruption frequency index (SAIFI).

# Registering property

Senegal made registering property easier by lowering the costs of transferring property and by reducing the time to transfer and register property.

## Paying taxes

Senegal made paying taxes easier by introducing time limits to the General Tax Code for processing value added tax cash refunds and applying these time limits in practice.

#### Enforcing contracts

Senegal made enforcing contracts easier by introducing stricter pre-trial hearing rules that led to a reduction of the time necessary to resolve a commercial dispute.

#### Serbia

## ✓ Starting a business

Serbia made starting a business easier by reducing the signature certification fee and increasing the efficiency of the registry, reducing the time for business registration.

# ✓ Registering property

Serbia improved the reliability of its land administration system by implementing a geographic information system.

### ✓ Enforcing contracts

Serbia made enforcing contracts easier by adopting a new enforcement law that broadens and clarifies the responsibilities of enforcement agents as well as the powers of the courts during the enforcement process.

#### Seychelles

Dealing with construction permits

The Seychelles increased the transparency of dealing with construction permits by publishing construction industry regulations online free of charge.

#### ✓ Registering property

The Seychelles improved the quality of its land administration system by digitizing its maps and introducing a complaint mechanism.

#### Sierra Leone

#### ✓ Starting a business

Sierra Leone made starting a business easier by combining multiple registration procedures.

#### ✓ Trading across borders

Sierra Leone made trading across borders easier through a series of initiatives, including the elimination of export permits and the implementation of pre-arrival processing.

## Singapore

#### ✓ Trading across borders

Singapore made exporting and importing easier by improving infrastructure and electronic equipment at the port.

#### ✓ Resolving insolvency

Singapore made resolving insolvency easier by establishing a new scheme of arrangement procedure with features of the debtor-in-possession reorganization regime and introducing provisions applicable to prepackaged restructurings.

## Labor market regulation

Singapore adopted legislation that requires employers with more than 10 employees to notify the Ministry of Manpower if five or more employees are retrenched within any sixmonth period.

# **Slovak Republic**

# ✓ Enforcing contracts

The Slovak Republic made enforcing contracts easier by adopting a new code of civil procedure that introduces pre-trial conference as part of the case management techniques used in court.

# Slovenia

## ✓ Getting credit

Slovenia improved access to credit information by reporting both positive and negative data on consumers and commercial borrowers.

#### South Sudan

# × Starting a business

South Sudan made starting a business more expensive by increasing business registration fees.

#### Spain

#### Enforcing contracts

Spain made enforcing contracts easier by reducing court fees for filing a claim.

#### Sri Lanka

## ✓ Trading across borders

Sri Lanka made exporting and importing easier by developing a customs single window.

# **St. Kitts and Nevis**

# ✓ Trading across borders

St. Kitts and Nevis made trading across borders easier by updating its website and implementing ASYCUDA, an automated customs data management system, reducing documentary compliance time for exports and imports.

## Suriname

## ✓ Registering property

Suriname made transferring property more transparent by publishing the fee schedule and list of documents for property registration online.

## Swaziland

#### Dealing with construction permits

Swaziland made dealing with construction permits more difficult by introducing a requirement that all new construction projects be registered with the Construction Industry Council and that a levy payment be made.

# ✓ Getting credit

Swaziland improved access to credit information by adopting a law that guarantees borrowers' right to access their own data.

## ✓ Trading across borders

Swaziland made exporting and importing easier by implementing a webbased customs data management platform, ASYCUDA World.

#### Switzerland

# ✓ Enforcing contracts

Switzerland made enforcing contracts easier by introducing an electronic filing system.

## Taiwan, China

#### ✓ Trading across borders

Taiwan, China, made exporting easier by allowing different organizations to electronically issue certificates of origin.

## ✓ Enforcing contracts

Taiwan, China, made enforcing contracts easier by introducing an electronic filing system.

#### Labor market regulation

Taiwan, China, adopted legislation that increased the number of mandatory paid annual leave days and the number of weekly rest days.

#### Tajikistan

#### ✓ Starting a business

Tajikistan made starting a business easier by raising the revenue threshold for mandatory value added tax registration.

## Registering property

Tajikistan made it easier and less costly to register property by eliminating the need to register the sale-purchase agreement at the municipal office. Tajikistan also made transferring property more costly by increasing fees.

#### Labor market regulation

Tajikistan adopted legislation that changes the rules of severance payments. It also abolished restrictions on night work by non-pregnant women and non-nursing mothers.

#### Tanzania

## ✓ Dealing with construction permits

Tanzania made dealing with construction permits easier by implementing a one-stop shop and streamlining the building permit process.

#### × Registering property

Tanzania made registering property more expensive by increasing the land and property registration fee.

## Thailand

# ✓ Starting a business

Thailand made starting a business easier by abolishing the requirement to obtain a company's seal and eliminating the need for approval from the Labor Department of company work regulations.

#### ✓ Getting electricity

Thailand made getting electricity easier by streamlining procedures through the implementation of a geographic information system, eliminating the external site inspection.

## ✓ Registering property

Thailand improved the reliability of its land administration system by implementing a geographic information system and by scanning maps for most of Bangkok.

#### ✓ Getting credit

Thailand strengthened access to credit by adopting new legislation that broadens the scope of assets that can be used as collateral. Thailand now allows a general description of assets granted as collateral and allows the security interest to automatically attach to the proceeds of the original asset. It also establishes clear grounds for relief from a stay for secured creditors during reorganization procedures and allows out-of-court enforcement of collateral.

#### ✓ Protecting minority investors

Thailand strengthened minority investor protections by making it easier to sue directors in case of prejudicial related-party transactions, increasing shareholder rights and role in major corporate decisions and clarifying ownership and control structures.

#### Paying taxes

Thailand made paying taxes easier by introducing an automatic risk-based system for selecting companies for a tax audit. It also made paying taxes less costly by reducing the property transfer tax rate.

## ✓ Enforcing contracts

Thailand made enforcing contracts easier by introducing a system that allows users to pay court fees electronically. Thailand also reduced enforcement times by increasing the automation and efficiency of enforcement processes.

## Resolving insolvency

Thailand made resolving insolvency easier by changing the voting procedures for reorganization plans.

## Togo

#### ✓ Getting credit

Togo improved access to credit information by launching a new credit bureau.

## **Trinidad and Tobago**

# × Paying taxes

Trinidad and Tobago made paying taxes more costly by increasing the rates for the environmental tax and social security contributions paid by employers.

#### Tunisia

# x Paying taxes

Tunisia made paying taxes more costly by introducing a new exceptional corporate income tax contribution.

# Turkey

# ✓ Registering property

Turkey made registering property easier by lowering the costs of transferring property.

## ✓ Getting credit

Turkey strengthened access to credit by adopting a new law on secured transactions that establishes a unified collateral registry and allows out-of-court enforcement of collateral. Turkey also improved its credit reporting system by adopting a new law on personal data protection.

## x Resolving insolvency

Turkey made resolving insolvency more difficult by suspending applications for postponement of bankruptcy procedures introduced both before and during the state of emergency.

## Uganda

## ✓ Trading across borders

Uganda reduced the time for export documentary compliance and border compliance by allowing for electronic document submission and processing of certificates of origin and by further developing the Malaba One-Stop Border Post.

## Ukraine

- Dealing with construction permits
   Ukraine made dealing with construction permits easier by reducing fees.
- Protecting minority investors
   Ukraine strengthened minority investors protections by requiring detailed immediate public disclosure of related-party transactions.
- Paying taxes

Ukraine made paying taxes easier by reducing the rate for the unified social contribution tax.

# **United Arab Emirates**

## Dealing with construction permits

The United Arab Emirates strengthened construction quality control by imposing stricter qualification requirements for professionals reviewing drawings. It also reduced the time and cost to obtain a building permit by eliminating a procedure.

## ✓ Getting electricity

The United Arab Emirates made getting electricity easier by streamlining the connection process and eliminating interactions between the customer and the utility to obtain external works. Getting electricity was also made less costly by the elimination of the security deposit for connections under 150 kVA.

## ✓ Getting credit

The United Arab Emirates improved access to credit information by starting to provide consumer credit scores to banks and financial institutions.

#### ✓ Resolving insolvency

The United Arab Emirates made resolving insolvency easier by adopting an insolvency law that introduces a reorganization procedure and facilitates continuation of the debtor's business during insolvency proceedings.

## **United States**

## Labor market regulation

The United States (Los Angeles) increased the maximum days of paid sick leave per year.

## Uruguay

## **x** Starting a business

Uruguay made starting a business more costly by increasing the value of the official fiscal unit used for the payment of government fees and by increasing business incorporation fees. The cost increased in nominal terms but not in real terms.

Paying taxes

Uruguay made paying taxes easier by enhancing the online portal used for filing and paying taxes and making electronic payments compulsory.

## Uzbekistan

# ✓ Starting a business

Uzbekistan made starting a business easier by rolling out a new platform for business registration, starting with name verification as the first step.

#### ✓ Dealing with construction permits

Uzbekistan made dealing with construction permits easier by streamlining the process of obtaining approvals of land plot allocations from various agencies.

#### Getting electricity

Uzbekistan streamlined the process of obtaining an electricity connection by introducing a turnkey service at the utility that fulfills all connection-related services, including the design and completion of the external connection.

#### Protecting minority investors

Uzbekistan strengthened minority investor protections by increasing corporate transparency requirements.

## ✓ Paying taxes

Uzbekistan made paying taxes easier and less costly by introducing an electronic system for filing and paying value added tax, land tax, unified social payments, corporate income tax, infrastructure development tax, environmental tax, personal pension fund contributions and cumulative pension contributions. However, increases in land tax rates made paying taxes more costly.

## Venezuela, RB

## × Starting a business

República Bolivariana de Venezuela made starting a business more expensive by raising several fees charged during the business registration process. Lawyer fees and publication costs were also increased.

## Vietnam

## ✓ Getting electricity

Vietnam increased the reliability of power supply by rolling out a Supervisory Control and Data Acquisition (SCADA) automatic energy management system for the monitoring of outages and the restoration of service.

## ✓ Getting credit

Vietnam strengthened access to credit by adopting a new civil code that

broadens the scope of assets that can be used as collateral.

## ✓ Paying taxes

Vietnam made paying taxes easier by abolishing the 12-month mandatory carry forward period for VAT credit and by introducing an online platform for filing social security contributions.

## Trading across borders

Vietnam made exporting and importing easier by upgrading the automated cargo clearance system and extending the operating hours of the customs department.

# ✓ Enforcing contracts

Vietnam made enforcing contracts easier by adopting a new code of civil procedure and by introducing a consolidated law on voluntary mediation.

## West Bank and Gaza

## ✓ Getting credit

West Bank and Gaza strengthened access to credit by introducing a new secured transactions law and by setting up a new collateral registry. The new law implemented a functional secured transactions system. It allowed general description of single categories of assets and allowed a general description of debts and obligations. The collateral registry is operational, unified geographically, searchable by a debtor's unique identifier, modern and notice-based. The new law gave priority to secured creditors outside insolvency procedures and allowed out-of-court enforcement.

## Zambia

# ✓ Getting credit

Zambia strengthened access to credit by adopting a new Movable Property Act and by setting up a new collateral registry. The new law implemented a functional secured transactions system. The collateral registry is operational, unified geographically, searchable by a debtor's unique identifier, modern and notice-based.

## ✓ Paying taxes

Zambia made paying taxes easier by introducing an online platform for filing and paying taxes. Paying taxes was also made less costly through a reduction of the property transfer tax rate.

#### ✓ Trading across borders

Zambia made exporting and importing easier by implementing a web-based customs data management platform, ASYCUDA World.

## Zimbabwe

# ✓ Starting a business

Zimbabwe made starting a business easier by eliminating the requirement to advertise applications for a business license.

## × Getting credit

Zimbabwe improved access to credit information by launching a new credit registry. However, credit scoring was discontinued, reducing access to credit information.

# Country Tables

Reform making it easier to do business  $\pmb{\mathsf{X}}$  Change making it more difficult to do business

| Ease of divide basiness rank (1-190)         113         Overlat base for the first base of the f  | AFGHANISTAN  |  | South Asia   |  | GNI per capita (US\$)   | 580  |
|--|--|--|--|--|---|--|
| DIP Socie for starting a basines (0-100)         84.28         DIF Socie for starting access bodes (0-100)         84.00           DIP Socie for starting a basines (0-100)         84.28         DIF Socie for starting access bodes (0-100)         20.8           Time (kgy)         7.5         Depth of credit information index (0-3)         0         Dif Socie for starting access bodes (0-100)         20.8           Miniman capale (% of income per capita)         0.3         Credit spicing overage (% of adult)         1.0         Dif Socie for for adults (0-100)         1.0         Dif Socie for for adults (0-10)         1.0         Dif Socie for presenting (0-10)         1.0         Dif Socie for adults (0-10)   |  | 183  |  | 36.19  |   | 34,656,032   |
| DIP Socie for starting a basines (0-100)         84.28         DIF Socie for starting access bodes (0-100)         84.00           DIP Socie for starting a basines (0-100)         84.28         DIF Socie for starting access bodes (0-100)         20.8           Time (kgy)         7.5         Depth of credit information index (0-3)         0         Dif Socie for starting access bodes (0-100)         20.8           Miniman capale (% of income per capita)         0.3         Credit spicing overage (% of adult)         1.0         Dif Socie for for adults (0-100)         1.0         Dif Socie for for adults (0-10)         1.0         Dif Socie for presenting (0-10)         1.0         Dif Socie for adults (0-10)   | Starting a business (rank)   | 107  | Getting credit (rank)  | 105  | Trading across borders (rank)   | 175  |
| Procedures (number)         3.5         Strength of legal rofts: notes (U-12)         9         Time segur           Cord (% of income per capita)         8.23         Cerefit human scale (% of adults)         0.00         Decomerator compliance (hours)         348           Dasling with construction permits (mith)         195         Proceeding innerity inn   |  |  |  |  |   |  |
| Time (day)         To         Depart of credit information index (0-3)         0         Decommentary compliance (boux)         228           Attinum capital (% of income per capita)         0.0         Credit ansatz         Credit ansatz         Bioder compliance (boux)         48           Dealing with construction permits (ank)         188         Dif score for failents (boux)         108         Documentary compliance (boux)         344           Dif score for failents (boux)         188         Dif score for failents (boux)         108         Documentary compliance (boux)         344           Dif score for failents (boux)         188         Dif score for failents (boux)         108         Documentary compliance (boux)         324           Dif score for failent (boux)         188         Dif score for failent (boux)         108         Documentary compliance (boux)         324           Dif score for failent (boux)         188         Dif score for failent (boux)         188         Dif score for failent (boux)         181           Dif score for failent (boux)         445         Dif score for failent (boux)         181         Dif score for failent (boux)         181           Dif score for failent paperery of tank)         184         Dif score for failent failent (boux)         181         Dif score for failent failent (boux)         181         Dif score for failen  |  |  |  |  |   | 50.05  |
| Cot (t % of income per capita)         82.3         C (crédit burisour coverage (% of aduita)         0.0         Border compliance (hous)         48           Desing with construction permits (cank)         185         Foreit aduitaty coverage (% of aduita)         10         Cost te equart         344           Diff score (for dating with construction permits (cank)         185         Foreit aduitaty coverage (% of aduita)         100         Border compliance (hous)         344           Diff score (for dating with construction permits (cank)         185         East of dating ministry investors ((nik)         100         Border compliance (hous)         342           Diff score (for dating with construction permits (cank)         893         East of dating with (construction halle) with (ch (-10)         10         Border compliance (hous)         393           Diff score (for getting electricity (nik)         163         East of dating with (construct)         900         East of dating with (construct)         900         East of dating with (construct)         900         164         Diff score (for dating numery monpliance (hous)         900         164         Diff score (for dating numery monpliance (hous)         900         164         Diff score (for dating numery monpliance (hous)         900         164         Diff score (for dating numery monpliance (hous)         164         Diff score (for dating numery monpliance (hous)         164 <td></td> <td></td> <td></td> <td></td> <td></td> <td>220</td>  |  |  |  |  |   | 220  |
| Minimum capital (% of income per capita)         0.0         Credit registry coverage (% of adults)         1.0         Cast as export           Dailing with construction permits (m,h)         185         Protecting minor (wastor) (mestor) (m  |  |  |  |  |   |  |
| Dealing with construction permits (ank)         155         Decame frag entry compliance (USS)         344           Diff score for dealing with construction permits (ank)         155         Procedures (minotity investors (ank)         100 </td <td></td> <td></td> <td></td> <td></td> <td></td> <td>48</td>  |  |  |  |  |   | 48   |
| Dealing with construction permits (ank)         185         Protecting minority investors (ank)         185         Border compliance (US)         433           Dif score of dealing with construction permits (b-100)         13         Extent of disclosure index (0-10)         18         Border compliance (bords)         324           Three daya         334         Extent of disclosure index (0-10)         18         Border compliance (bords)         364           Cast (B of vacehous value)         898         Extent of disclosure index (0-10)         0         Documentary compliance (bords)         500           Getting electricity (ank)         168         Cast (B of vacehous value)         500         Border compliance (bords)         500           Store of dealing path construction per (and bord vacehous value)         168         Dif score of dealing value vacehous (b-100)         116           Dif score of redispering property (ank)         140         Dif score for equipting vaces (b-100)         117           Three daya         2,425         Payments (number per yea)         191         Cast (B of prophity dividial process index (b-10)         100           Dif score for registering property (ank)         186         Porticity (ank)         161         Dif score for registering property (ank)         161           Dif score for registering property (ank)         50 <td< td=""><td>Minimum capital (% of income per capita)</td><td>0.0</td><td>Credit registry coverage (% of adults)</td><td>1.0</td><td></td><td>244</td></td<>  | Minimum capital (% of income per capita)   | 0.0  | Credit registry coverage (% of adults)   | 1.0  |   | 244  |
| Dif score for dealing with construction permits (0-100)         22.54         Dif score for potenting monitory investors (0-100)         10         Time to import           Time (days)         354         Extent of dictorur index (0-10)         1         Booter compliance (hours)         364           Cott (% of various value)         834         Extent of dictorur index (0-10)         10         Booter compliance (hours)         364           Cott (% of various value)         834         Extent of director liability index (0-10)         10         Booter compliance (hours)         364           Cott (% of various value)         834         Extent of director liability index (0-10)         10         Booter compliance (hours)         350           Cott (% of income per capita)         24.67         Prometing complianter (hours)         176         Time (days)         176           Cott (% of income per capita)         24.67         Prometing complianter (hours)         181         Time (days)         176         181           Cott (% of income per capita)         24.7         Prometing complianter (hours)         144         197         Cott (% of ordinal)         24.0           Time (days)         104         Extent of nonport (hours)         144         176         176         176         176         164         164         164  | Dealing with construction permits (rank)   | 185  | Protecting minority investors (rank)   | 189  |   |  |
| Procedures (number)         13         Extent of disclosure index (0-10)         1         Bockmentary compliance (hours)         324           Cost (% of varehouse value)         89.8         Estent of disclosure index (0-10)         1         Border compliance (hours)         900           Getting electricity (rank)         168         Estent of index (0-10)         0         Documentary compliance (hours)         900           Getting electricity (rank)         168         Estent of index (0-10)         0         Border compliance (hours)         900           Getting electricity (rank)         168         Estent of index (0-10)         116         Endore compliance (hours)         314           Dif Score for registring property (ank)         168         Paying taxes (inch)         116         Cost (% of claim)         314           Dif Score for registring property (ank)         2,425         Payments (number per yeak)         2,50         Cost (% of costal)         2,50           Registring property (ank)         2,50         Porcedures (number)         2,50         Cost (% of costal)         2,50           Cost (% of operty value)         5,0         Porcedures (number)         2,50         Cost (% of costal)         2,52           Escer of dividg business cank) (1-190)         65         Overall distance to fontiti (DTF) score (0-100) <td></td> <td></td> <td></td> <td></td> <td></td> <td></td>  |  |  |  |  |   |  |
| Time (day)         354         Extent of director (inability index (0-10)         Border compliance (hours)         95           Building quality control index (0-15)         2.5         Extent of director (inability index (0-10)         0         Border compliance (USS)         900           Getting electricity (rank)         163         Extent of control index (0-10)         0         Border compliance (USS)         900           Dif score for griticity (rank)         163         Extent of control index (0-10)         176         For control (rank (USS)         900           Dif score for griticity electricity (rank)         163         Extent of control index (0-10)         178         For control (rank (USS)         900           Dif score for griticity electricity (rank)         163         Dif score for griticity electricity (CSS)         201   |  |  |  |  |   | 32/  |
| Cact (% of varehouse value)         89.8         Ease of shareholder subin fixes (0-10)         3         Cost (% of varehouse value)         99.8           Getting electricity (rank)         16         Estent of ownership and control index (0-10)         0         Documentary compliance (USS)         9000           Getting electricity (rank)         16         Estent of ownership and control index (0-10)         0         Documentary compliance (USS)         9000           Diff score for getting electricity (rank)         16         Estent of company index (0-10)         17         Enforcing contracts (rank)         181           Procedures (number)         6         Diff score for getting index (0-10)         17         For contracts (rank)         181           Procedures (number)         17         Cost (% of claim)         200         Cost (% of claim)         200           Registering property (rank)         186         Procedures (number)         71         Resolving insolvency (rank)         161           Diff score for getting endet (0-10)         200         Cost (% of claim)         200         Cost (% of claim)         200           Cost (% of destate)         250         Cost (% of claim)         260         Cost (% of claim)         260         Cost (% of claim)         260           Diff score for getting reddi (0-10)   |  |  |  |  |   |  |
| Building quality control index (0–15)         2.5         Extent of abareholder injtis index (0–10)         0         Boarder compliance (USS)         9000           Getting electricity (rank)         163         Extent of convorsing and control index (0–10)         1         Information (1,1,1,1,1,1,1,1,1,1,1,1,1,1,1,1,1,1,1,   |  |  |  |  |   | 90   |
| Certing electricity (ank)Extent of ownership and control index (0-10)Bode compliance (USS)755DT score for gating electricity (ank)116The control index (0-10)116DT score for gating electricity (0-100)44.58116117Procedures (number)24.27Paying taxes (-0.0)41.97Time (days)164DT score for gating appearing of particity (ank)24.7Paying taxes (-0.0)117116Registering property (ank)186DT score for gating appearing of paying taxes (0-10)71.410720.0Time (days)250Time (days)250Time (days)20.0116Score for gating appearing taxes (0-100)26.2Procedures (number)950Cost (% of paperty value)5020.010726.5Starting a business (ank) (1-100)50Overall distance to fasile (0-100)60.060.70Population2.876.100Starting a business (ank) (1-100)91.4950Overall distance to fasile (0-100)70.070.071.4DT score for starting a business (ank) (1-100)51.9Overall distance to fasile (0-100)70.0070.070.070.0DT score for starting a business (ank) (1-100)91.4950Overall distance to fasile (0-100)70.0070.0  |  |  |  |  |   |  |
| Getting electricity (ank)         163         Extent of corporate transparency index (0-10)         1           Procedures (number)         6           Procedures (number)         6           Procedures (number)         6           Registering property (ank)         24.26.7           Registering property (ank)         186           DTF score for endicing contracts (ank)         164           DTF score for endicing contracts (ank)         176           DTF score for endicing contracts (ank)         186           Procedures (number)         7.14           Procedures (number)         9           Time (daya)         2.00           Cost (% of property value)         5.0           Quality of juicidant administration index (0-30)         3.0           Starting abusiness (ank)         4.5           DTF score for registrating abusiness (on-10)         9.1.4           DTF score for registrating abusiness (on-10)         9.1.4           DTF score for registrating abusiness (on-10)         9.1.4           DTF score for registrating abusiness (on-100)   | Building quality control index (0–15)  | 2.5  |  |  |   |  |
| DTF score for getting electricity (0-100)     44.58       DTF score for getting electricity (0-100)     44.58       Cott (% of forcemp er capita)     2.42.7       Periodures (number)     0       Reliability of supply and transparency of tariffs index (0-8)     0       Time (days)     0       Time (days)     116       DF score for getting property (ank)     186       DF score for getting index (0-100)     27.50       Procedures (number)     230       Cott (% of property value)     5.0       Cott (% of   |  | 100  |  |  | Border compliance (US\$)  | 750  |
| Procedures (number)         6         Paying taxes (nak)         176         D1F score for reging mass (0-100)         4.197         D1F score for reging mass (0-100)         4.197           Cost (% of income per capita)         2.446.7         Payments (number per year)         19         Cost (% of claim)         220.0           Reliability of supply and transparency of tailfs index (0-3)         0         Time (hours) per year)         275.0         Quality of judicial processes index (0-18)         5.0           Procedures (number)         9         Postfiling index (0-100)         27.50         Resolving insolvency (ank)         161           DTF score for registring property (ank)         250         Cost (% of state)         2.0         Time (hyars)         2.0           Quality of land administration index (0-30)         3.0         Resolving insolvency (ank)         161         25.5         Cost (% of orgettry value)         2.0         Time (hyars)         2.0         Time (hyars)         2.0         Cost (% of state)         2.0         Cost (% of orgettry calue)         3.0         Cost (% of orgettry calue)         2.5         Cost (% of orgettry calue)         2.6         Cost (% of org  |  |  | Extent of corporate transparency index (U-TU)  | I  |   | 101  |
| Time (days)         114         Dff score for paying taxes (0-10)         41.97         Time (days)         (1642)           Cost (% of income per capita)         2,42.67         Payments (number per year)         19         Cost (% of diam)         200           Registering property (ank)         186         Time (days) error (0-100)         27.50         Quality of judicial processes index (0-18)         5.0           Procedures (number)         250         Time (days)         114         Postfiling index (0-100)         23.63           Dif score for registering property (ank)         186         Dif score for registering property (ank)         161           Dif score for registering property (ank)         250         Cost (% of strabal         26.0           Cost (% of property value)         5.0         Strating a business rank (1-190)         65         Overall distance to frontier (DTF) score (0-100)         68.70         Population         2.876,101           Starting a business (ank)         47         Certify cost of startania cost borders (10-10)         50.0         Starting register (10-100)         70.00         Dif score for startany compliance (burus)         66         Cost (% of income per capita)         2.425         Population         2.876,101         76         Cost (% of income per capita)         2.425         Strating a business (1-100)         70.00 <td></td> <td></td> <td></td> <td></td> <td></td> <td></td>  |  |  |  |  |   |  |
| Cost (% of income per capita)         2,426.7         Payments (number per year)         19         Cost (% of daim)         290.           Reliability of supply and transparency of tariffs index (0=8)         0         Time flours per year)         275         Quality of indicidal processes index (0=18)         5.0           Residering property (cank)         186         Postfling index (0=100)         27.50         Resolving insolvency (ank)         161           DTF score for registering property (cank)         9         Cost (% of daim)         2.0         Time (bars)         2.0           Unity of land administration index (0=30)         3.0         Europe 8 Central Asia         Cost (% of estate)         2.0           ALE SANIA         Europe 8 Central Asia         Coll per capita (USS)         4.250           Starting a business (nank)         45         V         Setting credit (rank)         42         Trading across borders (nank)         2.876,101           DTF score for starting a business (nank)         45         V         Setting credit information index (0=-8)         6         Documentary compliance (hours)         6           Cost (% of income per capita)         12.0         Credit information index (0=-8)         6         Documentary compliance (hours)         9         9         9         9         Credit information index (0=-8)  |  |  |  |  |   |  |
| Reliability of supply and transparency of tariffs index (0-18)       0       Time (horus per year)       275       Quality of judical processes index (0-18)       5.0         Registering property (ank)       186       Postfiling index (0-100)       27.6       Postfiling index (0-100)       27.6         Procedures (number)       9       250       Cost (% of property value)       2.0       Cost (% of property value)       2.0         Quality of land administration index (0-30)       3.0       Europe & Central Asia       GNI per capita (USS)       42.50         Cost (% of property value)       5.0       Overall distance to frontier (DTF) score (0-100)       68.70       Population       2.07.67,100         Starting a business (rank)       45       ✓       Getting credit (rank)       42       Trading across borders (rank)       2.47.57,100         Starting a business (rank)       45       ✓       Getting credit (rank)       42       Trading across borders (rank)       2.475,100         Starting a business (rank)       5       Depth of credit information index (0-6)       6       Documentary compliance (hours)       6         Time (days)       5       Depth of credit information index (0-6)       6       Documentary compliance (hours)       9         Minimum capital (% of income per capita)       12.0       Credit buse acrow   | Time (days)  | 114  | DTF score for paying taxes (0–100)   | 41.97  | Time (days)   | 1,642  |
| Reliability of supply and transparency of tariffs index (0-18)       0       Time (horus per year)       275       Quality of judical processes index (0-18)       5.0         Registering property (ank)       186       Postfiling index (0-100)       0.00       Resolving insolvency (ank)       161         DTF score for registering property (ank)       250       Cast (% of profit)       7.1       Resolving insolvency (ank)       161         DTF score for registering property (ank)       250       Cast (% of profit)       2.0       2.0         Cast (% of property value)       250       Cast (% of festate)       2.0         Quality of land administration index (0-30)       3.0       Cast (% of festate)       2.0         ALBANIA       Europe & Central Asia       GNI per capita (USS)       4250         Ease of doing business (ank)       45       ✓       Getting credit (rank)       42         DTF score for starting a business (ank)       5       Cast (% of festate)       2.00       7.00         Procedures (number)       5       Strength of lang administration index (0-8)       6       Documentary compliance (hours)       9         Minimum capital (% of income per capita)       1.0       Credit breacu coreage (% of adults)       0.10       Border compliance (hours)       50         Desling with construc  | Cost (% of income per capita)  | 2,426.7  | Payments (number per year)   | 19   | Cost (% of claim)   | 29.0   |
| Total tax and contribution rate (% of profit)     71.4       Registering property (ank)     186       DIF score for registering property (ank)     186       DIF score for registering property (ank)     9       Time (days)     250       Cost (% of property value)     5.0       Quality of land administration index (0–30)     3.0       ALEANIA     Europe & Central Asia     Cost (% of state)       ALEANIA     Europe & Central Asia     GNI per capita (USS)     4250       Cost (% of property value)     0.00     Becovery rate (cents on the dollar)     2.875,101       Starting a business rank (1-190)     Cost (% of state)     2.20       Starting a business (ank)     45     Verail distance to fronting across borders (nak)     242       DIF score for registrating a business (ank)     5     Depth of credit information index (0–8)     6       Cost (% of income per capita)     12.0     Credit registry coverage (% of adults)     0.0     Border compliance (hours)     6       Dif score for registry coverage (% of adults)     0.0     Border compliance (hours)     6       Dif score for registry coverage (% of adults)     0.0     Border compliance (hours)     10       Dif score for registry coverage (% of adults)     0.0     Border compliance (hours)     10       Dif score for registry coverage (% of adults) <t< td=""><td></td><td></td><td></td><td></td><td></td><td></td></t<>   |  |  |  |  |   |  |
| Registering property (nak)186<br>DIF score for registeing property (0-100)27.50<br>27.50Postilling index (0-100)0.00<br>DIF score for resolving insolvency (nak)161<br>DIF score for resolving insolvency (0-100)23.62<br>27.50Time (dys)250Cost (% of property value)2.00<br>Cost (% of number)2.00<br>Cost (% of   | reliability of supply and transparency of arms mack (or of   | Ū  |  |  | Quality of Judicial processes mack (or 10)  | 5.0  |
| DTF score for registering property (0-100)       27.50       DTF score for registering property (0-100)       23.62         Procedures (number)       9  | Registering property (rank)  | 186  |  |  | Resolving insolvency (rank)   | 161  |
| Procedures (number)92.0Cott (% of property value)5.0Cost (% of estate)2.50Quality of land administration index (0–30)3.0Recovery rate (certs on the dollar)26.5Quality of land administration index (0–30)3.0Strength of insolvency framework index (0–16)3.0ALBANI/AEurope & Central AsiaGNI per capita (USS)4/250Ease of doing business rank (1–190)65Overall distance to frontier (DTF) score (0–100)68.70Population2.876,101Starting a business (rank)45✓Getting credit (rank)42Trading across borders (nank)24DTF score for stating a business (rank)5Strength of legal rights index (0–12)8Time to exportStarting a business (rank)10Credit burgan coverage (% of adults)0.0Border compliance (hours)6Cost (% of income per capita)0.0Credit information index (0–8)6Documentary compliance (hours)9Dealing with construction permits (rank)106Protecting minority investors (rank)20Border compliance (hours)8DTF score for dealing with construction permits (rank)10Extent of disclosure index (0–10)7Border compliance (hours)8DTF score for dealing with construction permits (rank)10Extent of disclosure index (0–10)7Border compliance (hours)8DTF score for getting exerciticity (rank)13Extent of disclosure index (0–10)7Border compliance (hours)8DTF score for getting exerc  |  |  | 1 Ostilling Index (0 100)  | 0.00   |   |  |
| Time (days)Z50Cost (% of estate)Z50Cost (% of property value)5.0Recovery rate (cents on the dollar)25.0Quality of land administration index (0-30)3.0Recovery rate (cents on the dollar)26.5ALESANIAEurope & Central AsiaGNI per capita (USS)4.250Ease of doing business (ank)45Getting credit (ank)42Dif score for starting a business (ank)45Getting credit (ank)42Dif score for starting a business (ank)5Strength of legal rights index (0-12)8Time (days)5Depth of credit information index (0-8)6Cost (% of income per capita)12.0Credit lights index (0-12)8Dealing with construction permits (ank)106Protecting minority investors (ank)20Dif score for getting credit (oncome ber capita)106Protecting minority investors (ank)20Dif score for dealing with construction permits (ank)106Protecting minority investors (ank)20Dif score for dealing with construction permits (ank)106Protecting minority investors (ank)20Dif score for dealing with construction permits (ank)106Protecting minority investors (ank)20Dif score for dealing with construction permits (ank)106Protecting minority investors (ank)20Dif score for dealing with construction permits (ank)107Cost (b inportBorder compliance (hours)108Dif score for getting gettricity (b-100)43.31Protecting minority investors (ank)20 <td< td=""><td></td><td></td><td></td><td></td><td></td><td></td></td<>   |  |  |  |  |   |  |
| Cost (% of property value)       5.0       Recovery rate (cents on the dollar)       26.5         Quality of land administration index (0–30)       3.0       Strength of insolvency framework index (0–16)       3.0         ALE SAN UA       Europe & Central Asia       GNI per capita (USS)       4,250         Ease of doing business (rank)       45       ✓ Getting credit (rank)       42       Trading accross borders (rank)       2,476,101         Starting a business (nank)       45       ✓ Getting credit (rank)       42       Trading accross borders (rank)       2,476,101         Diff score for stating a business (0–100)       9149       Diff score for getting credit (0–100)       70.00       Diff score for getting recent (nontable)       66       Documentary compliance (hours)       69         Cost (% of income per capita)       12.0       Credit information index (0–8)       6       Documentary compliance (hours)       60         Dealing with construction permits (rank)       106       Protecting minority investors (rank)       20       Border compliance (hours)       100         Diff score for dealing with construction permits (rank)       106       Protecting minority investors (rank)       20       Border compliance (hours)       100         Diff score for dealing with construction permits (rank)       106       Extent of disclosure index (n-10)       71.67   | Procedures (number)  |  |  |  | Time (years)  | 2.0  |
| Quality of land administration index (0-30)       3.0       Strength of insolvency framework index (0-16)       3.0         ALEA,NIA       Europe & Central Asia       GNI per capita (USS)       4,250         Ease of doing business rank (1-190)       65       Overall distance to frontier (DTF) score (0-100)       68.70       Production       2,876,010         Starting a business (rank)       415       ✓       Getting credit (rank)       42       Trading across borders (rank)       24         DTF score for starting a business (0-100)       91.49       DTF score for capita (USS)       DTF score for capita (USS)       0       DTF score for capita (USS)       0       0       0.62.9         Time (days)       5       Deepth of capit (norming vinexetors (rank)       0.0       DTF score for dating across borders (0-100)       90.62.9         Minimum capital (% of income per capita)       12.0       Credit information index (0-8)       6       Documentary compliance (hours)       6         Posedulary with construction permits (n-100)       66.27       DTF score for dating minority investors (rank)       00       Border compliance (USS)       10         Desting directricity (rank)       16       DTF score for protecting minority investors (no-10)       7       Cost to export       Documentary compliance (hours)       8         Dif score for protecting mino  | Time (days)  | 250  |  |  | Cost (% of estate)  | 25.0   |
| Quality of land administration index (0-30)       3.0       Strength of insolvency framework index (0-16)       3.0         ALBANIA       Europe & Central Asia       GNI per capita (USS)       4,250         Ease of doing business rank (1-190)       65       Overall distance to frontier (DTF) score (0-100)       68.70       Population       2,876,101         Starting a business (rank)       45       ✓       Getting credit (rank)       42       Trading across borders (rank)       9         Procedures (number)       5       Strength of legal rights index (0-12)       8       Time to export       Time to export         Time (days)       5       Dept of credit information index (0-8)       6       Documentary compliance (hours)       6         Yencedures (number)       5       Strength of legal rights index (0-12)       8       Time to export       Documentary compliance (hours)       6         Procedures (number)       0.0       Credit bigmation index (0-8)       5       Documentary compliance (USS)       10         Dealing with construction permits (ank)       106       Protecting minority investors (ank)       20       Border compliance (USS)       10         Dealing with construction permits (ank)       106       Documentary compliance (Iours)       8       5         Dif score for protecting minority investors (   | Cost (% of property value)   | 5.0  |  |  | Recovery rate (cents on the dollar)   | 26.5   |
| ALBANIA         Europe & Central Asia         GNI per capita (USS)         4,250           Ease of doing business rank (1–190)         65         Overall distance to frontier (DTF) score (0–100)         68.70         Population         2,876,101           Starting a business (rank)         91.49         DTF score for getting credit (ank)         42         DTF score for trading across borders (rank)         04           DTF score for getting credit (ank)         5         Depth of credit information index (0–12)         8         Time to export           Time (days)         5         Depth of credit information index (0–8)         6         Documentary compliance (hours)         6           Cost (% of income per capita)         12.0         Credit tregistry coverage (% of adults)         0.0         Border compliance (lours)         9           Delating with construction permits (ank)         106         Protecting minority investors (rank)         20         Border compliance (lours)         55           Decore for dealing with construction permits (0–100)         66.27         DTF score for protecting minority investors (rank)         20         Border compliance (hours)         10           DTF score for getting electricity (rank)         120         Extent of disclosure index (0–10)         7         Border compliance (hours)         10           DTF score for getting electricity (ran  |  | 3.0  |  |  |   | 3.0  |
| Ease of doing business rank (1–190)65Overall distance to frontier (DTF) score (0–100)68.70Population2,876,101Starting a business (rank)45✓Getting credit (rank)42Trading across borders (rank)24DTF score for starting a business (0–100)91.49DTF score for getting credit (0–100)70.00DTF score for trading across borders (0–100)96.29Procedures (number)5Strength of legal rights index (0–12)8Time to export6Cost (% of income per capita)12.0Credit bureau coverage (% of adults)0.0Border compliance (hours)9Dealing with construction permits (rank)106Protecting minority investors (rank)20Extent of disclosure index (0–10)9Documentary compliance (hours)10Dresce for dealing with construction permits (cank)20Extent of disclosure index (0–10)71.67Time to exportDocumentary compliance (hours)10Procedures (number)17Extent of disclosure index (0–10)9Documentary compliance (hours)10Cost (% of warehouse value)3.5Ease of shareholder suits index (0–10)7Border compliance (hours)10Diff score for getting electricity (rank)157Cost (% of contary compliance (USS)10Diff score for getting electricity (rank)157Ease of shareholder suits index (0–10)6Border compliance (hours)10Diff score for getting electricity (rank)157Ease of shareholder suits index (0–10)6Border compliance (hours)10 </td <td>ALBANIA</td> <td></td> <td>Europe &amp; Central Asia</td> <td></td> <td>GNI per capita (US\$)</td> <td>4 250</td>   | ALBANIA  |  | Europe & Central Asia  |  | GNI per capita (US\$)   | 4 250  |
| DTF score for starting a business (0-100)91.49DTF score for getting cedit (0-100)70.00DTF score for trading across borders (0-100)96.29Procedures (number)5Strength of legal rights index (0-2)8Time to exportTime to exportTime (days)5Depth of credit information index (0-8)6Documentary compliance (hours)6Cost (% of income per capita)100Credit bureau coverage (% of adults)0.0Border compliance (hours)10Dealing with construction permits (rank)106Protecting minority investors (rank)20Border compliance (US\$)10DTF score for protecting minority investors (rank)20Border compliance (burs)105Decumentary compliance (US\$)10Time (days)10Border compliance (burs)10Cost (% of warehouse value)3.5Ease of shareholder suits index (0-10)7Border compliance (hours)8Building quality control index (0-15)13.0Extent of director liability index (0-10)7Border compliance (US\$)10Cost (% of origetting electricity (ank)157Extent of shareholder rights index (0-10)6Border compliance (US\$)10DTF score for paying taxes (rank)125DTF score for paying taxes (on-10)6Border compliance (US\$)10Decumentary compliance (US\$)10Extent of shareholder rights index (0-10)6Border compliance (US\$)10DTF score for paying taxes (rank)125DTF score for paying taxes (on-10)63.4Time (days) </th <th></th> <th>65</th> <th></th> <th>68.70</th> <th></th> <th>2,876,101</th>  |  | 65   |  | 68.70  |   | 2,876,101  |
| DTF score for starting a business (0-100)91.49DTF score for getting cedit (0-100)70.00DTF score for trading across borders (0-100)96.29Procedures (number)5Strength of legal rights index (0-2)8Time to exportTime to exportTime (days)5Depth of credit information index (0-8)6Documentary compliance (hours)6Cost (% of income per capita)100Credit bureau coverage (% of adults)0.0Border compliance (hours)10Dealing with construction permits (rank)106Protecting minority investors (rank)20Border compliance (US\$)10DTF score for protecting minority investors (rank)20Border compliance (burs)105Decumentary compliance (US\$)10Time (days)10Border compliance (burs)10Cost (% of warehouse value)3.5Ease of shareholder suits index (0-10)7Border compliance (hours)8Building quality control index (0-15)13.0Extent of director liability index (0-10)7Border compliance (US\$)10Cost (% of origetting electricity (ank)157Extent of shareholder rights index (0-10)6Border compliance (US\$)10DTF score for paying taxes (rank)125DTF score for paying taxes (on-10)6Border compliance (US\$)10Decumentary compliance (US\$)10Extent of shareholder rights index (0-10)6Border compliance (US\$)10DTF score for paying taxes (rank)125DTF score for paying taxes (on-10)63.4Time (days) </td <td></td> <td></td> <td></td> <td></td> <td></td> <td></td>  |  |  |  |  |   |  |
| Procedures (number)5Strength of legal rights index (0-12)8Time to exportTime (days)5Depth of credit information index (0-8)6Documentary compliance (hours)9Minimum capital (% of income per capita)0.0Credit bureau coverage (% of adults)0.0Border compliance (IOSS)10Dealing with construction permits (rank)106Protecting minority investors (rank)20Border compliance (USS)105DTF score for dealing with construction permits (0-100)66.27DTF score for protecting minority investors (0-100)71.67Time to importTime (days)200Extent of disclosure index (0-10)9Documentary compliance (USS)10Cost (% of warehouse value)3.5Ease of shareholder rights index (0-10)7Cost to importBuilding quality control index (0-15)13.0Extent of disclosure index (0-10)6Documentary compliance (USS)10DTF score for poting electricity (rank)157Extent of shareholder rights index (0-10)6Documentary compliance (USS)10DTF score for paying taxes (nank)125DTF score for paying taxes (nank)120Fored compliance (USS)10DTF score for paying taxes (nank)13Payments (number per year)35Cost (% of diam)525Cost (% of ficting property (rank)13Payments (number per year)35Cost (% of diam)34.9DTF score for registering property (rank)103Payments (number per year)35Cost (% of diam)34.9DTF   |  |  |  |  |   |  |
| Time (days)5Depth of credit information index (0-8)6Documentary compliance (hours)6Cost (% of income per capita)12.0Credit useriau coverage (% of adults)0.0Border compliance (hours)9Minimum capital (% of income per capita)0.0Credit registry coverage (% of adults)51.6Cost to exportDealing with construction permits (rank)106Protecting minority investors (rank)20Border compliance (US\$)55DTF score for dealing with construction permits (0-100)66.27DTF score for protecting minority investors (0-100)71.67Time to importProcedures (number)17Extent of disclosure index (0-10)9Documentary compliance (hours)8Time (days)220Extent of disclosure index (0-10)7Border compliance (hours)10Cost (% of warehouse value)3.5Ease of shareholder rights index (0-10)7Cost to importBuilding quality control index (0-15)13.0Extent of shareholder rights index (0-10)6Documentary compliance (US\$)10DTF score for getting electricity (rank)157Extent of corporate transparency index (0-10)6Border compliance (US\$)10DTF score for getting electricity (no-10)48.31Paying taxes (rank)120DTF score for paying taxes (0-100)63.94Time (days)52.6Cost (% of income per capita)51.3DTF score for paying taxes (0-100)63.94Time (days)52.66Residering property (rank)103DTF score for paying taxes (  |  |  |  |  |   | 24   |
| Cost (% of income per capita)12.0Credit bureau coverage (% of adults)0.0Border compliance (hours)9Minimum capital (% of income per capita)0.0Credit registry coverage (% of adults)51.6Cost to exportDocumentary compliance (US\$)10Dealing with construction permits (rank)106Protecting minority investors (rank)20Border compliance (US\$)10Diff score for dealing with construction permits (hours)66.27DTF score for protecting minority investors (no-10)71.67Time to importProcedures (number)17Extent of disclosure index (0-10)9Documentary compliance (hours)8Time (days)220Extent of director liability index (0-10)7Border compliance (hours)8Uiding quality control index (0-15)3.5Ease of shareholder rights index (0-10)6Documentary compliance (US\$)10Building quality control index (0-15)13.0Extent of shareholder rights index (0-10)6Border compliance (US\$)10Extent of shareholder subst index (0-10)6Border compliance (US\$)102020Frocedures (number)6DTF score for paying taxes (rank)120DTF score for enforcing contracts (cank)120DTF score for registering property (rank)103Postering property (rank)123Postering index (0-100)63.34100Cost (% of income per capita)51.3DTF score for paying taxes (0-100)63.34Time (days)20520Cost (% of income per capita)51.3<  | DTF score for starting a business (0–100)  | 91.49  | DTF score for getting credit (0-100)   | 70.00  | DTF score for trading across borders (0-100)  |  |
| Cost (% of income per capita)12.0<br>Minimum capital (% of income per capita)Credit bureau coverage (% of adults)0.0<br>StateBorder compliance (hours)9Dealing with construction permits (rank)106<br>DTF score for dealing with construction permits (nank)106<br>Extent of disclosure index (0-10)71.67<br>Time to importBorder compliance (hours)10<br>Border compliance (US\$)10<br>Documentary compliance (hours)10<br>Border compliance (US\$)10<br>Border compliance (US\$)10<br>Bord  | DTF score for starting a business (0–100)  | 91.49  | DTF score for getting credit (0-100)   | 70.00  | DTF score for trading across borders (0-100)  |  |
| Minimum capital (% of income per capita)       0.0       Credit registry coverage (% of adults)       51.6       Cost to export<br>Documentary compliance (US\$)       10         Dealing with construction permits (rank)       106       Protecting minority investors (rank)       20       Border compliance (US\$)       55         DTF score for dealing with construction permits (0–100)       66.27       DTF score for protecting minority investors (0–100)       71.67       Time to import       71         Procedures (number)       17       Extent of disclosure index (0–10)       9       Documentary compliance (hours)       8         Cost (% of warehouse value)       3.5       Ease of shareholder suits index (0–10)       7       Border compliance (US\$)       10         Cost (% of warehouse value)       3.5       Extent of director liability index (0–10)       7       Border compliance (US\$)       10         Building quality control index (0–15)       13.0       Extent of shareholder rights index (0–10)       6       Border compliance (US\$)       10         Procedures (number)       6       Paying taxes (rank)       125       DTF score for getting electricity (rank)       120         Procedures (number)       6       Paying taxes (rank)       125       DTF score for enforcing contracts (rank)       120         Procedures (number)       6       Payin   | DTF score for starting a business (0–100)<br>Procedures (number)   | 91.49<br>5   | DTF score for getting credit (0–100)<br>Strength of legal rights index (0–12)  | 70.00<br>8   | DTF score for trading across borders (0–100)<br>Time to export  | 96.29  |
| Dealing with construction permits (rank)106Protecting minority investors (rank)20Border compliance (US\$)10DIF score for dealing with construction permits (0–100)66.27DIF score for protecting minority investors (0–100)71.67Time to importProcedures (number)17Extent of disclosure index (0–10)9Documentary compliance (hours)8Time (days)220Extent of director liability index (0–10)7Border compliance (hours)8Qost (% of warehouse value)3.5Ease of shareholder suits index (0–10)7Border compliance (luS\$)10Bilding quality control index (0–15)13.0Extent of shareholder injtis index (0–10)6Documentary compliance (US\$)10Border compliance (US\$)157Extent of shareholder suits index (0–10)6Border compliance (US\$)10DIF score for getting electricity (rank)157Extent of corporate transparency index (0–10)6Border compliance (US\$)10DIF score for getting electricity (nonber)6Paying taxes (rank)125DIF score for paying taxes (0–100)53.66Time (days)134DIF score for paying taxes (0–100)63.94Time (days)52.5552.55Cost (% of income per capita)513.0Payments (number per year)3535.6652.55Resiburg property (rank)103Diff score for paying taxes (0–100)57.61Resolving insolvency (rank)41DIF score for registering property (number)6Payments (0–100)57.61Resolving  | DTF score for starting a business (0–100)<br>Procedures (number)<br>Time (days)  | 91.49<br>5<br>5  | DTF score for getting credit (0–100)<br>Strength of legal rights index (0–12)<br>Depth of credit information index (0–8)   | 70.00<br>8<br>6  | DTF score for trading across borders (0–100)<br><i>Time to export</i><br>Documentary compliance (hours)   | <mark>96.29</mark><br>6  |
| Dealing with construction permits (rank)       106       Protecting minority investors (rank)       20       Border compliance (USS)       55         DIF score for dealing with construction permits (0–100)       66.27       DIF score for protectures (number)       71.67       Time to import       Time to import         Procedures (number)       17       Extent of director liability index (0–10)       7       Border compliance (hours)       8         Building quality control index (0–15)       3.5       Ease of shareholder subs index (0–10)       7       Cost to import       Documentary compliance (USS)       10         Cost (% of warehouse value)       3.5       Ease of shareholder subs index (0–10)       6       Documentary compliance (USS)       10         Building quality control index (0–15)       13.0       Extent of corporate transparency index (0–10)       6       Border compliance (USS)       10         Cost (% of income per capita)       13.0       Paying taxes (rank)       125       DIF score for paying taxes (nank)       125         Time (days)       13.0       Paying taxes (rank)       125       DIF score for paying taxes (0–100)       63.94       Time (days)       525         Cost (% of nome per capita)       513.0       Paying taxes (number) er year)       25       Cost (% of claim)       34.9         Reliability   | DTF score for starting a business (0–100)<br>Procedures (number)<br>Time (days)<br>Cost (% of income per capita)   | 91.49<br>5<br>5<br>12.0  | DTF score for getting credit (0–100)<br>Strength of legal rights index (0–12)<br>Depth of credit information index (0–8)<br>Credit bureau coverage (% of adults)   | 70.00<br>8<br>6<br>0.0   | DTF score for trading across borders (0–100)<br><i>Time to export</i><br>Documentary compliance (hours)<br>Border compliance (hours)  | 96.29  |
| DTF score for dealing with construction permits (0–10)       66.27       DTF score for protecting minority investors (0–10)       71.67       Time to import         Procedures (number)       17       Extent of disclosure index (0–10)       9       Documentary compliance (hours)       8         Cost (% of warehouse value)       3.5       Ease of shareholder suits index (0–10)       7       Border compliance (hours)       10         Cost (% of warehouse value)       3.5       Ease of shareholder suits index (0–10)       6       Documentary compliance (US\$)       10         Getting electricity (rank)       157       Extent of corporate transparency index (0–10)       6       Border compliance (US\$)       77         Procedures (number)       6       Paying taxes (rank)       125       DTF score for enforcing contracts (rank)       120         Procedures (number)       6       Paying taxes (0–100)       63.66       DTF score for paying taxes (0–100)       63.66         Procedures (number)       6       DTF score for paying taxes (0–100)       63.66       DTF score for registering property (rank)       120         Procedures (number)       6       Paying taxes (0–100)       63.66       DTF score for registering property (rank)       121         Registering property (rank)       103       DTF score for registering property (rank)       13  | DTF score for starting a business (0–100)<br>Procedures (number)<br>Time (days)<br>Cost (% of income per capita)   | 91.49<br>5<br>5<br>12.0  | DTF score for getting credit (0–100)<br>Strength of legal rights index (0–12)<br>Depth of credit information index (0–8)<br>Credit bureau coverage (% of adults)   | 70.00<br>8<br>6<br>0.0   | DTF score for trading across borders (0–100)<br>Time to export<br>Documentary compliance (hours)<br>Border compliance (hours)<br>Cost to export   | 96.29<br>6<br>9  |
| Procedures (number)       17       Extent of disclosure index (0-10)       9       Documentary compliance (hours)       8         Time (days)       220       Extent of director liability index (0-10)       7       Border compliance (hours)       10         Cost (% of warehouse value)       3.5       Ease of shareholder suits index (0-10)       7       Border compliance (hours)       10         Building quality control index (0-15)       13.0       Extent of shareholder suits index (0-10)       6       Documentary compliance (US\$)       10         Getting electricity (rank)       157       Extent of corporate transparency index (0-10)       6       Border compliance (US\$)       77         DIF score for getting electricity (0-100)       48.31       Extent of corporate transparency index (0-10)       8         Procedures (number)       6       Paying taxes (rank)       120       DIF score for enforcing contracts (rank)       120         Procedures (number)       6       Paying taxes (rank)       125       DIF score for enforcing contracts (o-100)       53.66         Time (days)       513.0       Payments (number per year)       261       Cost (% of claim)       34.9         Reliability of supply and transparency of tariffs index (0-8)       0       Time (hours per year)       261       Quality of judicial processes index (0-18)   | DTF score for starting a business (0–100)<br>Procedures (number)<br>Time (days)<br>Cost (% of income per capita)<br>Minimum capital (% of income per capita)   | 91.49<br>5<br>5<br>12.0<br>0.0   | DTF score for getting credit (0–100)<br>Strength of legal rights index (0–12)<br>Depth of credit information index (0–8)<br>Credit bureau coverage (% of adults)<br>Credit registry coverage (% of adults)   | 70.00<br>8<br>6<br>0.0<br>51.6   | DTF score for trading across borders (0–100)<br>Time to export<br>Documentary compliance (hours)<br>Border compliance (hours)<br>Cost to export<br>Documentary compliance (US\$)  | 96.29<br>6<br>9<br>10  |
| Time (days)       220       Extent of director liability index (0–10)       7       Border compiliance (hours)       10         Cost (% of warehouse value)       3.5       Ease of shareholder suits index (0–10)       7       Cost to import       10         Building quality control index (0–15)       13.0       Extent of shareholder rights index (0–10)       6       Documentary compliance (US\$)       10         Betting electricity (rank)       157       Extent of corporate transparency index (0–10)       6       Border compiliance (US\$)       77         Betting electricity (rank)       157       Extent of corporate transparency index (0–10)       6       Border compiliance (US\$)       77         Diff score for getting electricity (o-100)       48.31       10       Extent of corporate transparency index (0–10)       63.94       Time (days)       525         Cost (% of income per capita)       513.0       Payments (number per year)       35       Cost (% of claim)       34.9         Reliability of supply and transparency of tariffs index (0–8)       0       Time (days)       261       Quality of judicial processes index (0–18)       6.0         DIF score for registering property (rank)       103       Postiling index (0–100)       57.61       Resolving insolvency (rank)       411         DIF score for registering property (0–100)       59.  | DTF score for starting a business (0–100)<br>Procedures (number)<br>Time (days)<br>Cost (% of income per capita)<br>Minimum capital (% of income per capita)<br>Dealing with construction permits (rank)   | 91.49<br>5<br>5<br>12.0<br>0.0   | DTF score for getting credit (0–100)<br>Strength of legal rights index (0–12)<br>Depth of credit information index (0–8)<br>Credit bureau coverage (% of adults)<br>Credit registry coverage (% of adults)<br>Protecting minority investors (rank)   | 70.00<br>8<br>6<br>0.0<br>51.6<br>20   | DTF score for trading across borders (0–100)<br>Time to export<br>Documentary compliance (hours)<br>Border compliance (hours)<br>Cost to export<br>Documentary compliance (US\$)<br>Border compliance (US\$)  | 96.29<br>6<br>9  |
| Cost (% of warehouse value)       3.5       Ease of shareholder suits index (0-10)       7       Cost to import         Building quality control index (0-15)       13.0       Ease of shareholder suits index (0-10)       6       Documentary compliance (US\$)       10         Getting electricity (rank)       157       Extent of shareholder suits index (0-10)       6       Border compliance (US\$)       77         Getting electricity (rank)       157       Extent of corporate transparency index (0-10)       8       Border compliance (US\$)       77         Time (days)       134       Paying taxes (rank)       125       DIF score for enforcing contracts (nank)       120         Time (days)       513.0       Payments (number per year)       35       Cost (% of claim)       34.9         Registering property (rank)       103       Postfiling index (0-100)       57.21       Quality of judicial processes index (0-18)       6.0         Time (days)       103       Postfiling index (0-100)       57.21       Resolving insolvency (rank)       41         DIF score for registering property (number)       6       Forcedures (number)       77.1       Resolving insolvency (rank)       41         DIF score for registering property (namk)       103       Postfiling index (0-100)       57.61       DIF score for resolving insolvency (rank) <t< td=""><td>DTF score for starting a business (0–100)<br/>Procedures (number)<br/>Time (days)<br/>Cost (% of income per capita)<br/>Minimum capital (% of income per capita)<br/>Dealing with construction permits (rank)<br/>DTF score for dealing with construction permits (0–100)</td><td>91.49<br/>5<br/>5<br/>12.0<br/>0.0<br/>106<br/>66.27</td><td>DTF score for getting credit (0–100)<br/>Strength of legal rights index (0–12)<br/>Depth of credit information index (0–8)<br/>Credit bureau coverage (% of adults)<br/>Credit registry coverage (% of adults)<br/>Protecting minority investors (rank)<br/>DTF score for protecting minority investors (0–100)</td><td>70.00<br/>8<br/>6<br/>0.0<br/>51.6<br/>20<br/>71.67</td><td>DTF score for trading across borders (0–100)<br/>Time to export<br/>Documentary compliance (hours)<br/>Border compliance (hours)<br/>Cost to export<br/>Documentary compliance (US\$)<br/>Border compliance (US\$)<br/>Time to import</td><td>96.29<br/>6<br/>9<br/>10<br/>55</td></t<>  | DTF score for starting a business (0–100)<br>Procedures (number)<br>Time (days)<br>Cost (% of income per capita)<br>Minimum capital (% of income per capita)<br>Dealing with construction permits (rank)<br>DTF score for dealing with construction permits (0–100)  | 91.49<br>5<br>5<br>12.0<br>0.0<br>106<br>66.27   | DTF score for getting credit (0–100)<br>Strength of legal rights index (0–12)<br>Depth of credit information index (0–8)<br>Credit bureau coverage (% of adults)<br>Credit registry coverage (% of adults)<br>Protecting minority investors (rank)<br>DTF score for protecting minority investors (0–100)  | 70.00<br>8<br>6<br>0.0<br>51.6<br>20<br>71.67  | DTF score for trading across borders (0–100)<br>Time to export<br>Documentary compliance (hours)<br>Border compliance (hours)<br>Cost to export<br>Documentary compliance (US\$)<br>Border compliance (US\$)<br>Time to import  | 96.29<br>6<br>9<br>10<br>55  |
| Building quality control index (0–15)       13.0       Extent of shareholder rights index (0–10)       6       Documentary compliance (US\$)       10         Getting electricity (rank)       157       Extent of conversity and control index (0–10)       6       Border compliance (US\$)       77         DTF score for getting electricity (0–100)       48.31       Extent of conversity index (0–10)       8       Enforcing contracts (rank)       120         Procedures (number)       6       Paying taxes (rank)       125       DTF score for enforcing contracts (o–100)       53.66         Time (days)       133       DTF score for paying taxes (0–100)       6.3       Cost (% of lacim)       34.9         Reliability of supply and transparency of tariffs index (0–8)       0       Time (hours per year)       261       Quality of judicial processes index (0–18)       6.0         Procedures (number)       0       Specific tar and contribution rate (% of profit)       37.3       7.51       Resolving insolvency (rank)       41         DTF score for registering property (ank)       103       Specific tar and contribution rate (% of profit)       37.3       7.51       Resolving insolvency (rank)       41         DTF score for registering property (ank)       19       Specific tar and contribution rate (% of profit)       37.3       7.51       Resolving insolvency (rank)   | DTF score for starting a business (0–100)<br>Procedures (number)<br>Time (days)<br>Cost (% of income per capita)<br>Minimum capital (% of income per capita)<br>Dealing with construction permits (rank)<br>DTF score for dealing with construction permits (0–100)<br>Procedures (number)   | 91.49<br>5<br>5<br>12.0<br>0.0<br>106<br>66.27<br>17   | DTF score for getting credit (0–100)         Strength of legal rights index (0–12)         Depth of credit information index (0–8)         Credit bureau coverage (% of adults)         Credit registry coverage (% of adults)         Protecting minority investors (rank)         DTF score for protecting minority investors (0–100)         Extent of disclosure index (0–10)  | 70.00<br>8<br>6<br>0.0<br>51.6<br>20<br>71.67<br>9   | DTF score for trading across borders (0–100)<br>Time to export<br>Documentary compliance (hours)<br>Border compliance (hours)<br>Cost to export<br>Documentary compliance (US\$)<br>Border compliance (US\$)<br>Time to import<br>Documentary compliance (hours)  | 96.29<br>6<br>9<br>10<br>55<br>8   |
| Building quality control index (0–15)       13.0       Extent of shareholder rights index (0–10)       6       Documentary compliance (US\$)       10         Getting electricity (rank)       157       Extent of ownership and control index (0–10)       6       Border compliance (US\$)       77         More than the state of program of the state of program of the state of control index (0–10)       6       Border compliance (US\$)       77         Getting electricity (rank)       157       Extent of control index (0–10)       6       Border compliance (US\$)       77         Procedures (number)       6       Paying taxes (rank)       125       DTF score for enforcing contracts (rank)       120         Cost (% of income per capita)       513.0       Payments (number per year)       35       Cost (% of diam)       34.9         Registering property (rank)       103       Percentures (work of progring index (0–100)       57.61       Resolving insolvency (rank)       41         DTF score for registering property (0–100)       59.28       Forcedures (number)       77.61       Resolving insolvency (rank)       41         DTF score for registering property (0–100)       59.28       Forcedures (number)       6.0       Time (days)       2.0         Cost (% of property value)       9.6       Force or registering property (rank)       41       0.0  | DTF score for starting a business (0–100)<br>Procedures (number)<br>Time (days)<br>Cost (% of income per capita)<br>Minimum capital (% of income per capita)<br>Dealing with construction permits (rank)<br>DTF score for dealing with construction permits (0–100)<br>Procedures (number)   | 91.49<br>5<br>5<br>12.0<br>0.0<br>106<br>66.27<br>17   | DTF score for getting credit (0–100)         Strength of legal rights index (0–12)         Depth of credit information index (0–8)         Credit bureau coverage (% of adults)         Credit registry coverage (% of adults)         Protecting minority investors (rank)         DTF score for protecting minority investors (0–100)         Extent of disclosure index (0–10)  | 70.00<br>8<br>6<br>0.0<br>51.6<br>20<br>71.67<br>9<br>7  | DTF score for trading across borders (0–100)<br>Time to export<br>Documentary compliance (hours)<br>Border compliance (hours)<br>Cost to export<br>Documentary compliance (US\$)<br>Border compliance (US\$)<br>Time to import<br>Documentary compliance (hours)  | 96.29<br>6<br>9<br>10<br>55  |
| Getting electricity (rank)       157       Extent of corporate transparency index (0–10)       6       Border compiliance (US\$)       77         Getting electricity (rank)       157       Extent of corporate transparency index (0–10)       8       The core for getting electricity (0–100)       8       17         DTF score for getting electricity (0–100)       48.31       125       DTF score for corporate transparency index (0–100)       63.94       Time (days)       525         Cost (% of income per capita)       513.0       Payments (number per year)       35       Cost (% of claim)       34.9.9         Reliability of supply and transparency of tariffs index (0–8)       0       Time (hours per year)       261       Quality of judicial processes index (0–18)       6.0         Procedures (number)       103       Postfiling index (0–100)       57.61       Resolving insolvency (rank)       41         DTF score for registering property (0–100)       59.28       Procedures (number)       50.6       Time (days)       2.0         Cost (% of property value)       9.6       0       Time (days)       2.0       Cost (% of claim)       41.0         DTF score for registering property (0–100)       59.28       Postfiling index (0–100)       57.61       Resolving insolvency (rank)       41         DTF score for registering property (0–100) <td>DTF score for starting a business (0–100)<br/>Procedures (number)<br/>Time (days)<br/>Cost (% of income per capita)<br/>Minimum capital (% of income per capita)<br/>Dealing with construction permits (rank)<br/>DTF score for dealing with construction permits (0–100)<br/>Procedures (number)<br/>Time (days)</td> <td>91.49<br/>5<br/>5<br/>12.0<br/>0.0<br/>106<br/>66.27<br/>17<br/>220</td> <td>DTF score for getting credit (0–100)         Strength of legal rights index (0–12)         Depth of credit information index (0–8)         Credit bureau coverage (% of adults)         Credit registry coverage (% of adults)         Protecting minority investors (rank)         DTF score for protecting minority investors (0–100)         Extent of disclosure index (0–10)         Extent of director liability index (0–10)</td> <td>70.00<br/>8<br/>6<br/>0.0<br/>51.6<br/>20<br/>71.67<br/>9<br/>7</td> <td>DTF score for trading across borders (0–100)<br/>Time to export<br/>Documentary compliance (hours)<br/>Border compliance (hours)<br/>Cost to export<br/>Documentary compliance (US\$)<br/>Border compliance (US\$)<br/>Time to import<br/>Documentary compliance (hours)<br/>Border compliance (hours)</td> <td>96.29<br/>6<br/>9<br/>10<br/>55<br/>8</td> | DTF score for starting a business (0–100)<br>Procedures (number)<br>Time (days)<br>Cost (% of income per capita)<br>Minimum capital (% of income per capita)<br>Dealing with construction permits (rank)<br>DTF score for dealing with construction permits (0–100)<br>Procedures (number)<br>Time (days)  | 91.49<br>5<br>5<br>12.0<br>0.0<br>106<br>66.27<br>17<br>220  | DTF score for getting credit (0–100)         Strength of legal rights index (0–12)         Depth of credit information index (0–8)         Credit bureau coverage (% of adults)         Credit registry coverage (% of adults)         Protecting minority investors (rank)         DTF score for protecting minority investors (0–100)         Extent of disclosure index (0–10)         Extent of director liability index (0–10)  | 70.00<br>8<br>6<br>0.0<br>51.6<br>20<br>71.67<br>9<br>7  | DTF score for trading across borders (0–100)<br>Time to export<br>Documentary compliance (hours)<br>Border compliance (hours)<br>Cost to export<br>Documentary compliance (US\$)<br>Border compliance (US\$)<br>Time to import<br>Documentary compliance (hours)<br>Border compliance (hours)   | 96.29<br>6<br>9<br>10<br>55<br>8   |
| Getting electricity (rank)       157       Extent of corporate transparency index (0-10)       8         DTF score for getting electricity (0-100)       48.31       Paying taxes (rank)       120         Procedures (number)       6       Paying taxes (rank)       125       DTF score for enforcing contracts (rank)       120         Time (days)       134       DTF score for paying taxes (0-100)       63.94       Time (days)       525         Cost (% of income per capita)       513.0       Payments (number per year)       261       Quality of judicial processes index (0-18)       6.0         Registering property (rank)       103       Postfiling index (0-100)       57.61       Resolving insolvency (rank)       41         DTF score for registering property (0-100)       59.28       Postfiling index (0-100)       57.61       Resolving insolvency (rank)       41         DTF score for registering property (0-100)       59.28       Postfiling index (0-100)       57.61       Resolving insolvency (rank)       41         DTF score for regolving insolvency (rank)       19       Cost (% of estate)       2.0       Cost (% of estate)       10.0         Cost (% of property value)       9.6       Recovery rate (cents on the dollar)       41.6   | DTF score for starting a business (0–100)<br>Procedures (number)<br>Time (days)<br>Cost (% of income per capita)<br>Minimum capital (% of income per capita)<br>Dealing with construction permits (rank)<br>DTF score for dealing with construction permits (0–100)<br>Procedures (number)<br>Time (days)<br>Cost (% of warehouse value)   | 91.49<br>5<br>5<br>12.0<br>0.0<br>106<br>66.27<br>17<br>220<br>3.5   | DTF score for getting credit (0–100)<br>Strength of legal rights index (0–12)<br>Depth of credit information index (0–8)<br>Credit bureau coverage (% of adults)<br>Credit registry coverage (% of adults)<br>Protecting minority investors (rank)<br>DTF score for protecting minority investors (0–100)<br>Extent of disclosure index (0–10)<br>Extent of director liability index (0–10)<br>Ease of shareholder suits index (0–10)  | 70.00<br>8<br>6<br>0.0<br>51.6<br>20<br>71.67<br>9<br>7<br>7<br>7  | DTF score for trading across borders (0–100)<br>Time to export<br>Documentary compliance (hours)<br>Border compliance (hours)<br>Cost to export<br>Documentary compliance (US\$)<br>Border compliance (US\$)<br>Time to import<br>Documentary compliance (hours)<br>Border compliance (hours)<br>Cost to import   | 96.29<br>6<br>9<br>10<br>55<br>8   |
| DTF score for getting electricity (0–100)       48.31       Enforcing contracts (rank)       120         Procedures (number)       6       Paying taxes (rank)       125       DTF score for enforcing contracts (0–100)       53.66         Time (days)       134       DTF score for paying taxes (0–100)       63.94       Time (days)       525         Cost (% of income per capita)       513.0       Payments (number per year)       35       Cost (% of claim)       34.9         Reliability of supply and transparency of tariffs index (0–8)       0       Time (hours per year)       261       Quality of judicial processes index (0–18)       6.0         Total tax and contribution rate (% of profit)       37.3       Total tax and contribution rate (% of profit)       37.3         Procedures (number)       6       Postfiling index (0–100)       57.61       Resolving insolvency (rank)       41         DTF score for registering property (0–100)       59.28       Postfiling index (0–100)       57.61       DTF score for resolving insolvency (c) (-000)       66.13         Time (days)       19       Cost (% of property value)       9.6       Cost (% of scate)       10.0         Cost (% of property value)       9.6       Recovery rate (cents on the dollar)       41.0   | DTF score for starting a business (0–100)<br>Procedures (number)<br>Time (days)<br>Cost (% of income per capita)<br>Minimum capital (% of income per capita)<br>Dealing with construction permits (rank)<br>DTF score for dealing with construction permits (0–100)<br>Procedures (number)<br>Time (days)<br>Cost (% of warehouse value)   | 91.49<br>5<br>5<br>12.0<br>0.0<br>106<br>66.27<br>17<br>220<br>3.5   | DTF score for getting credit (0–100)         Strength of legal rights index (0–12)         Depth of credit information index (0–8)         Credit bureau coverage (% of adults)         Credit registry coverage (% of adults)         Protecting minority investors (rank)         DTF score for protecting minority investors (0–100)         Extent of disclosure index (0–10)         Extent of director liability index (0–10)         Ease of shareholder suits index (0–10)         Extent of shareholder suits index (0–10)         Extent of shareholder suits index (0–10)   | 70.00<br>8<br>6<br>0.0<br>51.6<br>20<br>71.67<br>9<br>7<br>7<br>7<br>6   | DTF score for trading across borders (0–100)<br>Time to export<br>Documentary compliance (hours)<br>Border compliance (hours)<br>Cost to export<br>Documentary compliance (US\$)<br>Border compliance (US\$)<br>Time to import<br>Documentary compliance (hours)<br>Border compliance (hours)<br>Cost to import<br>Documentary compliance (US\$)  | 96.29<br>6<br>9<br>10<br>55<br>8<br>10<br>10   |
| Procedures (number)     6     Paying taxes (rank)     125     DTF score for enforcing contracts (0–100)     53.66       Time (days)     134     DTF score for paying taxes (0–100)     63.94     Time (days)     525       Cost (% of income per capita)     513.0     Payments (number per year)     35     Cost (% of claim)     34.9       Reliability of supply and transparency of tariffs index (0–8)     0     Time (hours per year)     261     Quality of judicial processes index (0–18)     6.0       Registering property (rank)     103     Postfiling index (0–100)     57.61     Resolving insolvency (rank)     41       DTF score for registering property (0–100)     59.28     Postfiling index (0–100)     57.61     Resolving insolvency (rank)     41       DTF score for registering property (0–100)     59.28     Time (days)     2.0     2.0     2.0       Cost (% of property value)     19     Cost (% of property value)     6.0     Time (days)     2.0       Cost (% of property value)     9.6     Recovery rate (cents on the dollar)     10.0  | DTF score for starting a business (0–100)<br>Procedures (number)<br>Time (days)<br>Cost (% of income per capita)<br>Minimum capital (% of income per capita)<br>Deling with construction permits (rank)<br>DTF score for dealing with construction permits (0–100)<br>Procedures (number)<br>Time (days)<br>Cost (% of warehouse value)<br>Building quality control index (0–15)   | 91.49<br>5<br>5<br>12.0<br>0.0<br>106<br>66.27<br>17<br>220<br>3.5<br>13.0   | DTF score for getting credit (0–100)         Strength of legal rights index (0–12)         Depth of credit information index (0–8)         Credit toureau coverage (% of adults)         Credit registry coverage (% of adults)         Protecting minority investors (rank)         DTF score for protecting minority investors (0–100)         Extent of disclosure index (0–10)         Exate of director liability index (0–10)         Extent of director liability index (0–10)         Extent of someholder suits index (0–10)         Extent of ownership and control index (0–10)   | 70.00<br>8<br>6<br>0.0<br>51.6<br>20<br>71.67<br>9<br>7<br>7<br>6<br>6   | DTF score for trading across borders (0–100)<br>Time to export<br>Documentary compliance (hours)<br>Border compliance (hours)<br>Cost to export<br>Documentary compliance (US\$)<br>Border compliance (US\$)<br>Time to import<br>Documentary compliance (hours)<br>Border compliance (hours)<br>Cost to import<br>Documentary compliance (US\$)  | 96.29<br>6<br>9<br>10<br>55<br>8<br>10   |
| Time (days)       134       DTF score for paying taxes (0–100)       63.94       Time (days)       525         Cost (% of income per capita)       513.0       Payments (number per year)       35       Cost (% of claim)       34.9         Reliability of supply and transparency of tariffs index (0–8)       0       Time (hours per year)       261       Quality of judicial processes index (0–18)       6.0         Registering property (rank)       103       Postfiling index (0–100)       57.61       Resolving insolvency (rank)       41         DTF score for registering property (0–100)       59.28       Postfiling index (0–100)       57.61       Resolving insolvency (rank)       41         DTF score for registering property (0–100)       59.28       Time (days)       2.0       Time (days)       2.0         Tome (days)       19       Cost (% of estate)       10.0       Recovery rate (cents on the dollar)       41.0   | DTF score for starting a business (0–100)<br>Procedures (number)<br>Time (days)<br>Cost (% of income per capita)<br>Minimum capital (% of income per capita)<br>Dealing with construction permits (rank)<br>DTF score for dealing with construction permits (0–100)<br>Procedures (number)<br>Time (days)<br>Cost (% of warehouse value)<br>Building quality control index (0–15)<br>Getting electricity (rank)  | 91.49<br>5<br>5<br>12.0<br>0.0<br>106<br>66.27<br>17<br>220<br>3.5<br>13.0<br>157  | DTF score for getting credit (0–100)         Strength of legal rights index (0–12)         Depth of credit information index (0–8)         Credit toureau coverage (% of adults)         Credit registry coverage (% of adults)         Protecting minority investors (rank)         DTF score for protecting minority investors (0–100)         Extent of disclosure index (0–10)         Exate of director liability index (0–10)         Extent of director liability index (0–10)         Extent of someholder suits index (0–10)         Extent of ownership and control index (0–10)   | 70.00<br>8<br>6<br>0.0<br>51.6<br>20<br>71.67<br>9<br>7<br>7<br>6<br>6   | DTF score for trading across borders (0–100)<br>Time to export<br>Documentary compliance (hours)<br>Border compliance (hours)<br>Cost to export<br>Documentary compliance (US\$)<br>Border compliance (US\$)<br>Time to import<br>Documentary compliance (hours)<br>Border compliance (hours)<br>Cost to import<br>Documentary compliance (US\$)<br>Border compliance (US\$)  | 96.29<br>6<br>9<br>10<br>55<br>8<br>10<br>10<br>77   |
| Cost (% of income per capita)       513.0       Payments (number per year)       35       Cost (% of claim)       34.9         Reliability of supply and transparency of tariffs index (0–8)       0       Time (hours per year)       261       Quality of judicial processes index (0–18)       6.0         Registering property (rank)       103       Postfiling index (0–100)       57.61       Resolving insolvency (rank)       41         DTF score for registering property (0–100)       59.28       Postfiling index (0–100)       57.61       Resolving insolvency (rank)       41         DTF score for registering property (0–100)       59.28       Time (days)       2.0       2.0       2.0         Cost (% of property value)       9.6       6       Time (vears)       2.0         Cost (% of property value)       9.6       Recovery rate (cents on the dollar)       41.0  | DTF score for starting a business (0–100) Procedures (number) Time (days) Cost (% of income per capita) Minimum capital (% of income per capita) Dealing with construction permits (rank) DTF score for dealing with construction permits (0–100) Procedures (number) Time (days) Cost (% of warehouse value) Building quality control index (0–15) Getting electricity (rank) DTF score for getting electricity (0–100)   | 91.49<br>5<br>5<br>12.0<br>0.0<br>106<br>66.27<br>17<br>220<br>3.5<br>13.0<br>157<br>48.31   | DTF score for getting credit (0–100)<br>Strength of legal rights index (0–12)<br>Depth of credit information index (0–8)<br>Credit bureau coverage (% of adults)<br>Credit registry coverage (% of adults)<br>Protecting minority investors (rank)<br>DTF score for protecting minority investors (0–100)<br>Extent of disclosure index (0–10)<br>Extent of director liability index (0–10)<br>Extent of shareholder suits index (0–10)<br>Extent of shareholder rights index (0–10)<br>Extent of ownership and control index (0–10)<br>Extent of corporate transparency index (0–10)  | 70.00<br>8<br>6<br>0.0<br>51.6<br>20<br>71.67<br>9<br>7<br>7<br>6<br>6<br>8                                      | DTF score for trading across borders (0–100)<br>Time to export<br>Documentary compliance (hours)<br>Border compliance (hours)<br>Cost to export<br>Documentary compliance (US\$)<br>Border compliance (US\$)<br>Border compliance (hours)<br>Border compliance (hours)<br>Cost to import<br>Documentary compliance (US\$)<br>Border compliance (US\$)<br>Border compliance (US\$)<br>Border compliance (US\$)<br>Border compliance (US\$)   | 96.29<br>6<br>9<br>10<br>55<br>8<br>10<br>10<br>77<br>20   |
| Reliability of supply and transparency of traiffs index (0–8)       0       Time (hours per year)       261       Quality of judicial processes index (0–18)       6.0         Registering property (rank)       103       Postfiling index (0–100)       37.3       7.61       Resolving insolvency (rank)       41         DTF score for registering property (0–100)       59.28       Postfiling index (0–100)       56.13       Time (vears)       2.0         Procedures (number)       6       Time (vears)       2.0       2.0       2.0         Cost (% of property value)       9.6       6       Recovery rate (cents on the dollar)       10.0   | DTF score for starting a business (0–100)<br>Procedures (number)<br>Time (days)<br>Cost (% of income per capita)<br>Minimum capital (% of income per capita)<br>Deling with construction permits (rank)<br>DTF score for dealing with construction permits (0–100)<br>Procedures (number)<br>Time (days)<br>Cost (% of warehouse value)<br>Building quality control index (0–15)<br>Getting electricity (rank)<br>DTF score for getting electricity (0–100)<br>Procedures (number)   | 91.49<br>5<br>5<br>12.0<br>0.0<br>106<br>66.27<br>17<br>220<br>3.5<br>13.0<br>157<br>48.31<br>6  | DTF score for getting credit (0–100)         Strength of legal rights index (0–12)         Depth of credit information index (0–8)         Credit toreadit information index (0–8)         Credit toreadit information index (0–8)         Credit registry coverage (% of adults)         Protecting minority investors (rank)         DTF score for protecting minority investors (0–100)         Extent of disclosure index (0–10)         Ease of shareholder suits index (0–10)         Extent of somership and control index (0–10)         Extent of ownership and control index (0–10)         Extent of corporate transparency index (0–10)         Extent of somership and control index (0–10)         Extent of corporate transparency index (0–10)         Extent of corporate transparency index (0–10)         Extent of corporate transparency index (0–10)   | 70.00<br>8<br>6<br>0.0<br>51.6<br>20<br>71.67<br>9<br>7<br>6<br>6<br>8<br>8                                      | DTF score for trading across borders (0–100)         Time to export         Documentary compliance (hours)         Border compliance (hours)         Cost to export         Documentary compliance (US\$)         Border compliance (US\$)         Time to import         Documentary compliance (hours)         Border compliance (hours)         Border compliance (hours)         Border compliance (hours)         Border compliance (US\$)         Border compliance (To\$)         Documentary compliance (US\$)         Border compliance (US\$)         Border compliance (To\$)         DTF score for enforcing contracts (0–100)   | 96.29<br>6<br>9<br>10<br>55<br>8<br>10<br>10<br>77<br>77<br>120<br>53.66                                       |
| Total tax and contribution rate (% of profit)       37.3         Registering property (rank)       103       Postfiling index (0–100)       57.61       Resolving insolvency (rank)       41         DTF score for registering property (0–100)       59.28       DTF score for resolving insolvency (o–100)       66.13         Procedures (number)       6       Time (days)       2.0         Cost (% of property value)       9.6       Recovery rate (cents on the dollar)       41.6   | DTF score for starting a business (0–100) Procedures (number) Time (days) Cost (% of income per capita) Minimum capital (% of income per capita) Dealing with construction permits (rank) DTF score for dealing with construction permits (0–100) Procedures (number) Time (days) Cost (% of warehouse value) Building quality control index (0–15) Getting electricity (rank) DTF score for getting electricity (0–100) Procedures (number) Time (days) Time (days) Time (days)   | 91.49<br>5<br>5<br>12.0<br>0.0<br>106<br>66.27<br>17<br>220<br>3.5<br>13.0<br>157<br>48.31<br>6<br>134   | DTF score for getting credit (0–100)         Strength of legal rights index (0–12)         Depth of credit information index (0–8)         Credit zerdit information index (0–8)         Credit togramma (% of adults)         Credit registry coverage (% of adults)         Protecting minority investors (rank)         DTF score for protecting minority investors (0–100)         Extent of disclosure index (0–10)         Ease of shareholder suits index (0–10)         Extent of shareholder rights index (0–10)         Extent of convership and control index (0–10)         Extent of conporate transparency index (0–10)         Extent of conporate transparency index (0–10)         Extent of conporate transparency index (0–10)         Extent of corporate transparency index (0–10)  | 70.00<br>8<br>6<br>0.0<br>51.6<br>20<br>71.67<br>9<br>7<br>7<br>6<br>6<br>8<br>125<br>63.94                      | DTF score for trading across borders (0–100)<br>Time to export<br>Documentary compliance (hours)<br>Border compliance (hours)<br>Cost to export<br>Documentary compliance (US\$)<br>Border compliance (US\$)<br>Time to import<br>Documentary compliance (hours)<br>Border compliance (hours)<br>Cost to import<br>Documentary compliance (US\$)<br>Border compliance (US\$)<br>DTF score for enforcing contracts (0–100)<br>Time (days)  | 96.29<br>6<br>9<br>10<br>55<br>8<br>10<br>10<br>10<br>77<br>77<br>23.66<br>525                                 |
| Registering property (rank)     103     Postfiling index (0–100)     57.61     Resolving insolvency (rank)     41       DTF score for registering property (0–100)     59.28     DTF score for resolving insolvency (o–100)     66.13       Procedures (number)     6     Time (days)     2.0       Time (days)     19     Cost (% of estate)     10.0       Cost (% of property value)     9.6     Recovery rate (cents on the dollar)     41.6   | DTF score for starting a business (0–100)<br>Procedures (number)<br>Time (days)<br>Cost (% of income per capita)<br>Minimum capital (% of income per capita)<br>Dealing with construction permits (rank)<br>DTF score for dealing with construction permits (0–100)<br>Procedures (number)<br>Time (days)<br>Cost (% of warehouse value)<br>Building quality control index (0–15)<br>Getting electricity (rank)<br>DTF score for getting electricity (0–100)<br>Procedures (number)<br>Time (days)<br>Cost (% of income per capita)  | 91.49<br>5<br>5<br>12.0<br>0.0<br>106<br>66.27<br>17<br>220<br>3.5<br>13.0<br>157<br>48.31<br>6<br>134<br>513.0  | DTF score for getting credit (0–100)         Strength of legal rights index (0–12)         Depth of credit information index (0–8)         Credit bureau coverage (% of adults)         Credit tregistry coverage (% of adults)         Protecting minority investors (rank)         DTF score for protecting minority investors (0–100)         Extent of director liability index (0–10)         Extent of director liability index (0–10)         Extent of ownership and control index (0–10)         Extent of ovnership and control index (0–10)         Extent of orporate transparency index (0–10)         Extent of orporate transparency index (0–10)         Extent of ownership and control index (0–10)         Extent of orporate transparency index (0–10)         Paying taxes (rank)         DTF score for paying taxes (0–100)         Payments (number per year)   | 70.00<br>8<br>6<br>0.0<br>51.6<br>20<br>71.67<br>9<br>7<br>7<br>6<br>6<br>8<br>125<br>63.94<br>35                | DTF score for trading across borders (0–100)<br>Time to export<br>Documentary compliance (hours)<br>Border compliance (hours)<br>Cost to export<br>Documentary compliance (US\$)<br>Border compliance (US\$)<br>Time to import<br>Documentary compliance (hours)<br>Border compliance (hours)<br>Cost to import<br>Documentary compliance (US\$)<br>Border compliance (US\$)<br>Border compliance (US\$)<br>Border compliance (US\$)<br>Border compliance (US\$)<br>Border compliance (US\$)<br>Border compliance (US\$)<br>DTF score for enforcing contracts (0–100)<br>Time (days)<br>Cost (% of daim)  | 96.29<br>6<br>9<br>10<br>55<br>8<br>8<br>10<br>10<br>77<br>23.66<br>525<br>33.9                                |
| DTF score for registering property (0–100)         59.28         DTF score for resolving insolvency (0–100)         66.13           Procedures (number)         6         Time (years)         2.0           Time (days)         19         Cost (% of estate)         10.0           Cost (% of property value)         9.6         Recovery rate (cents on the dollar)         41.6  | DTF score for starting a business (0–100) Procedures (number) Time (days) Cost (% of income per capita) Minimum capital (% of income per capita) Dealing with construction permits (rank) DTF score for dealing with construction permits (0–100) Procedures (number) Time (days) Cost (% of warehouse value) Building quality control index (0–15) Getting electricity (rank) DTF score for getting electricity (0–100) Procedures (number) Time (days) Cost (% of income per capita)   | 91.49<br>5<br>5<br>12.0<br>0.0<br>106<br>66.27<br>17<br>220<br>3.5<br>13.0<br>157<br>48.31<br>6<br>134<br>513.0  | DTF score for getting credit (0–100)<br>Strength of legal rights index (0–12)<br>Depth of credit information index (0–8)<br>Credit bureau coverage (% of adults)<br>Credit registry coverage (% of adults)<br>Protecting minority investors (rank)<br>DTF score for protecting minority investors (0–100)<br>Extent of disclosure index (0–10)<br>Extent of disclosure index (0–10)<br>Extent of director liability index (0–10)<br>Extent of shareholder suits index (0–10)<br>Extent of corporate transparency index (0–10)<br>The score for paying taxes (0–100)<br>Paying taxes (rank)<br>DTF score for paying taxes (0–100)<br>Payments (number per year)<br>Time (hours per year)  | 70.00<br>8<br>6<br>0.0<br>51.6<br>20<br>71.67<br>9<br>7<br>7<br>6<br>6<br>8<br>125<br>63.94<br>35<br>261         | DTF score for trading across borders (0–100)<br>Time to export<br>Documentary compliance (hours)<br>Border compliance (hours)<br>Cost to export<br>Documentary compliance (US\$)<br>Border compliance (US\$)<br>Time to import<br>Documentary compliance (hours)<br>Border compliance (hours)<br>Cost to import<br>Documentary compliance (US\$)<br>Border compliance (US\$)<br>Border compliance (US\$)<br>Border compliance (US\$)<br>Border compliance (US\$)<br>Border compliance (US\$)<br>Border compliance (US\$)<br>DTF score for enforcing contracts (0–100)<br>Time (days)<br>Cost (% of daim)  | 96.29<br>6<br>9<br>10<br>55<br>8<br>10<br>10<br>77<br><b>120</b><br><b>53.66</b><br>525<br>53.49               |
| Procedures (number)         6         Time (years)         2.0           Time (days)         19         Cost (% of estate)         10.0           Cost (% of property value)         9.6         Recovery rate (cents on the dollar)         41.6  | DTF score for starting a business (0–100)<br>Procedures (number)<br>Time (days)<br>Cost (% of income per capita)<br>Minimum capital (% of income per capita)<br>Dealing with construction permits (rank)<br>DTF score for dealing with construction permits (0–100)<br>Procedures (number)<br>Time (days)<br>Cost (% of warehouse value)<br>Building quality control index (0–15)<br>Getting electricity (rank)<br>DTF score for getting electricity (0–100)<br>Procedures (number)<br>Time (days)<br>Cost (% of income per capita)<br>Reliability of supply and transparency of tariffs index (0–8)   | 91.49<br>5<br>5<br>12.0<br>0.0<br>106<br>66.27<br>17<br>220<br>3.5<br>13.0<br>157<br>48.31<br>6<br>134<br>513.0<br>0                                     | DTF score for getting credit (0–100)         Strength of legal rights index (0–12)         Depth of credit information index (0–8)         Credit credit information index (0–8)         Credit torget information index (0–8)         Credit torget information index (0–8)         Credit torget information index (0–8)         Protecting minority investors (rank)         DTF score for protecting minority investors (0–100)         Extent of disclosure index (0–10)         Ease of shareholder suits index (0–10)         Extent of shareholder rights index (0–10)         Extent of comporate transparency index (0–10)         Extent of corporate transparency index (0–10)         Paying taxes (rank)         DTF score for paying taxes (0–100)         Payments (number per year)         Time (hours per year)         Total tax and co          | 70.00<br>8<br>6<br>0.0<br>51.6<br>20<br>71.67<br>9<br>7<br>7<br>6<br>6<br>8<br>125<br>63.94<br>35<br>261<br>37.3 | DTF score for trading across borders (0–100)<br>Time to export<br>Documentary compliance (hours)<br>Border compliance (hours)<br>Cost to export<br>Documentary compliance (US\$)<br>Border compliance (US\$)<br>Time to import<br>Documentary compliance (hours)<br>Cost to import<br>Documentary compliance (hours)<br>Cost to import<br>Documentary compliance (US\$)<br>Border compliance (US\$)<br>Cost to import<br>Time (days)<br>Cost (% of daim)<br>Quality of judicial processes index (0–18)  | 96.29<br>6<br>9<br>10<br>55<br>8<br>10<br>10<br>77<br>7<br>120<br>53.66<br>525<br>34.9<br>6.0                  |
| Time (days)         19         Cost (% of estate)         10.0           Cost (% of property value)         9.6         Recovery rate (cents on the dollar)         41.6   | DTF score for starting a business (0–100)<br>Procedures (number)<br>Time (days)<br>Sost (% of income per capita)<br>Minimum capital (% of income per capita)<br>Dealing with construction permits (rank)<br>DTF score for dealing with construction permits (0–100)<br>Procedures (number)<br>Time (days)<br>Cost (% of warehouse value)<br>Building quality control index (0–15)<br>Getting electricity (rank)<br>DTF score for getting electricity (0–100)<br>Procedures (number)<br>Time (days)<br>Cost (% of income per capita)<br>Reliability of supply and transparency of tariffs index (0–8)<br>Registering property (rank)  | 91.49<br>5<br>5<br>12.0<br>0.0<br>106<br>66.27<br>17<br>220<br>3.5<br>13.0<br>157<br>48.31<br>6<br>134<br>513.0<br>0                                     | DTF score for getting credit (0–100)         Strength of legal rights index (0–12)         Depth of credit information index (0–8)         Credit credit information index (0–8)         Credit registry coverage (% of adults)         Credit registry coverage (% of adults)         Protecting minority investors (rank)         DTF score for protecting minority investors (0–100)         Extent of disclosure index (0–10)         Ease of shareholder suits index (0–10)         Extent of shareholder rights index (0–10)         Extent of comporate transparency index (0–10)         Extent of comporate transparency index (0–10)         Extent of corporate transparency index (0–10)         Paying taxes (rank)         DTF score for paying taxes (0–100)         Payments (number per year) | 70.00<br>8<br>6<br>0.0<br>51.6<br>20<br>71.67<br>9<br>7<br>7<br>6<br>6<br>8<br>125<br>63.94<br>35<br>261<br>37.3 | DTF score for trading across borders (0–100)<br>Time to export<br>Documentary compliance (hours)<br>Border compliance (hours)<br>Cost to export<br>Documentary compliance (US\$)<br>Border compliance (US\$)<br>Border compliance (hours)<br>Border compliance (hours)<br>Cost to import<br>Documentary compliance (US\$)<br>Border compliance (US\$)<br>Border compliance (US\$)<br>Border compliance (US\$)<br>Border compliance (US\$)<br>Border compliance (US\$)<br>DTF score for enforcing contracts (0–100)<br>Time (days)<br>Cost (% of claim)<br>Quality of judicial processes index (0–18)<br>Resolving insolvency (rank)   | 96.29<br>6<br>9<br>10<br>55<br>8<br>10<br>10<br>77<br>120<br>53.66<br>525<br>34.9<br>6.0                       |
| Cost (% of property value) 9.6 Recovery rate (cents on the dollar) 41.6  | DTF score for starting a business (0–100)<br>Procedures (number)<br>Time (days)<br>Cost (% of income per capita)<br>Minimum capital (% of income per capita)<br>Deling with construction permits (rank)<br>DTF score for dealing with construction permits (0–100)<br>Procedures (number)<br>Time (days)<br>Cost (% of warehouse value)<br>Building quality control index (0–15)<br>Getting electricity (rank)<br>DTF score for getting electricity (0–100)<br>Procedures (number)<br>Time (days)<br>Cost (% of income per capita)<br>Reliability of supply and transparency of tariffs index (0–8)<br>Registering property (rank)<br>DTF score for registering property (0–100)   | 91.49<br>5<br>5<br>12.0<br>0.0<br>106<br>66.27<br>17<br>7<br>7<br>220<br>3.5<br>13.0<br>157<br>48.31<br>6<br>134<br>513.0<br>0<br>103<br>59.28           | DTF score for getting credit (0–100)         Strength of legal rights index (0–12)         Depth of credit information index (0–8)         Credit credit information index (0–8)         Credit registry coverage (% of adults)         Credit registry coverage (% of adults)         Protecting minority investors (rank)         DTF score for protecting minority investors (0–100)         Extent of disclosure index (0–10)         Ease of shareholder suits index (0–10)         Extent of shareholder rights index (0–10)         Extent of comporate transparency index (0–10)         Extent of comporate transparency index (0–10)         Extent of corporate transparency index (0–10)         Paying taxes (rank)         DTF score for paying taxes (0–100)         Payments (number per year) | 70.00<br>8<br>6<br>0.0<br>51.6<br>20<br>71.67<br>9<br>7<br>7<br>6<br>6<br>8<br>125<br>63.94<br>35<br>261<br>37.3 | DTF score for trading across borders (0–100)         Time to export         Documentary compliance (hours)         Border compliance (hours)         Cost to export         Documentary compliance (US\$)         Border compliance (US\$)         Border compliance (US\$)         Border compliance (LUS\$)         Time to import         Documentary compliance (hours)         Border compliance (hours)         Border compliance (LUS\$)         Border compliance (US\$)         DTF score for enforcing contracts (0–100)         Time (days)         Cost (% of claim)         Quality of judicial processes index (0–18)         Resolving insolvency (rank)         DTF score for resolving insolvency (0–100)  | 96.29<br>6<br>9<br>10<br>55<br>8<br>10<br>10<br>77<br>120<br>53.66<br>525<br>34.9<br>6.0<br>41<br>66.13        |
| Cost (% of property value) 9.6 Recovery rate (cents on the dollar) 41.6  | DTF score for starting a business (0–100)<br>Procedures (number)<br>Time (days)<br>Cost (% of income per capita)<br>Minimum capital (% of income per capita)<br>Dealing with construction permits (rank)<br>DTF score for dealing with construction permits (0–100)<br>Procedures (number)<br>Time (days)<br>Cost (% of warehouse value)<br>Building quality control index (0–15)<br>Getting electricity (rank)<br>DTF score for getting electricity (0–100)<br>Procedures (number)<br>Time (days)<br>Cost (% of income per capita)<br>Reliability of supply and transparency of tariffs index (0–8)<br>Registering property (rank)<br>DTF score for registering property (0–100)<br>Procedures (number)   | 91.49<br>5<br>5<br>12.0<br>0.0<br>106<br>66.27<br>17<br>220<br>3.5<br>13.0<br>157<br>48.31<br>6<br>134<br>513.0<br>0<br>0<br>103<br>59.28<br>6           | DTF score for getting credit (0–100)         Strength of legal rights index (0–12)         Depth of credit information index (0–8)         Credit credit information index (0–8)         Credit registry coverage (% of adults)         Credit registry coverage (% of adults)         Protecting minority investors (rank)         DTF score for protecting minority investors (0–100)         Extent of disclosure index (0–10)         Ease of shareholder suits index (0–10)         Extent of shareholder rights index (0–10)         Extent of comporate transparency index (0–10)         Extent of comporate transparency index (0–10)         Extent of corporate transparency index (0–10)         Paying taxes (rank)         DTF score for paying taxes (0–100)         Payments (number per year) | 70.00<br>8<br>6<br>0.0<br>51.6<br>20<br>71.67<br>9<br>7<br>7<br>6<br>6<br>8<br>125<br>63.94<br>35<br>261<br>37.3 | DTF score for trading across borders (0–100)           Time to export           Documentary compliance (hours)           Border compliance (hours)           Cost to export           Documentary compliance (US\$)           Border compliance (US\$)           Border compliance (US\$)           Time to import           Documentary compliance (hours)           Cost to import           Documentary compliance (hours)           Cost to import           Documentary compliance (US\$)           Border contracts (rank)           DTF score for enforcing contracts (0–100)           Time (days)           Cost (% of daim)           Quality of judicial processes index (0–18)           Resolving insolvency (rank)           DTF score for resolving insolvency (0–100)           Time (days)   | 96.29<br>6<br>9<br>10<br>55<br>8<br>10<br>10<br>77<br>120<br>53.66<br>525<br>34.9<br>6.0<br>41<br>66.13<br>2.0 |
|  | DTF score for starting a business (0–100)<br>Procedures (number)<br>Time (days)<br>Cost (% of income per capita)<br>Dealing with construction permits (rank)<br>DTF score for dealing with construction permits (0–100)<br>Procedures (number)<br>Time (days)<br>Cost (% of warehouse value)<br>Building quality control index (0–15)<br>Getting electricity (rank)<br>DTF score for getting electricity (0–100)<br>Procedures (number)<br>Time (days)<br>Cost (% of income per capita)<br>Reliability of supply and transparency of tariffs index (0–8)<br><b>Registering property</b> (rank)<br>DTF score for registering property (0–100)<br>Procedures (number)  | 91.49<br>5<br>5<br>12.0<br>0.0<br>106<br>66.27<br>17<br>220<br>3.5<br>13.0<br>157<br>48.31<br>6<br>134<br>513.0<br>0<br>0<br>103<br>59.28<br>6           | DTF score for getting credit (0–100)         Strength of legal rights index (0–12)         Depth of credit information index (0–8)         Credit credit information index (0–8)         Credit registry coverage (% of adults)         Credit registry coverage (% of adults)         Protecting minority investors (rank)         DTF score for protecting minority investors (0–100)         Extent of disclosure index (0–10)         Ease of shareholder suits index (0–10)         Extent of shareholder rights index (0–10)         Extent of comporate transparency index (0–10)         Extent of comporate transparency index (0–10)         Extent of corporate transparency index (0–10)         Paying taxes (rank)         DTF score for paying taxes (0–100)         Payments (number per year) | 70.00<br>8<br>6<br>0.0<br>51.6<br>20<br>71.67<br>9<br>7<br>7<br>6<br>6<br>8<br>125<br>63.94<br>35<br>261<br>37.3 | DTF score for trading across borders (0–100)           Time to export           Documentary compliance (hours)           Border compliance (hours)           Cost to export           Documentary compliance (US\$)           Border compliance (US\$)           Border compliance (US\$)           Time to import           Documentary compliance (hours)           Cost to import           Documentary compliance (hours)           Cost to import           Documentary compliance (US\$)           Border contracts (rank)           DTF score for enforcing contracts (0–100)           Time (days)           Cost (% of daim)           Quality of judicial processes index (0–18)           Resolving insolvency (rank)           DTF score for resolving insolvency (0–100)           Time (days)   | 96.29<br>6<br>9<br>10<br>55<br>8<br>10<br>10<br>77<br>120<br>53.66<br>525<br>34.9<br>6.0<br>41<br>66.13        |
|  | DTF score for starting a business (0–100)<br>Procedures (number)<br>Time (days)<br>Cost (% of income per capita)<br>Dealing with construction permits (rank)<br>DTF score for dealing with construction permits (0–100)<br>Procedures (number)<br>Time (days)<br>Cost (% of warehouse value)<br>Building quality control index (0–15)<br>Getting electricity (rank)<br>DTF score for getting electricity (0–100)<br>Procedures (number)<br>Time (days)<br>Cost (% of income per capita)<br>Reliability of supply and transparency of tariffs index (0–8)<br>Registering property (rank)<br>DTF score for registering property (0–100)<br>Procedures (number)<br>Time (days)<br>Cost (% of income per capita)<br>Reliability of supply and transparency of tariffs index (0–8)<br>Registering property (rank)<br>DTF score for registering property (0–100)<br>Procedures (number)<br>Time (days) | 91.49<br>5<br>5<br>12.0<br>0.0<br>106<br>66.27<br>17<br>220<br>3.5<br>13.0<br>157<br>48.31<br>6<br>134<br>513.0<br>0<br>0<br>103<br>59.28<br>6<br>6<br>9 | DTF score for getting credit (0–100)         Strength of legal rights index (0–12)         Depth of credit information index (0–8)         Credit credit information index (0–8)         Credit registry coverage (% of adults)         Credit registry coverage (% of adults)         Protecting minority investors (rank)         DTF score for protecting minority investors (0–100)         Extent of disclosure index (0–10)         Ease of shareholder suits index (0–10)         Extent of shareholder rights index (0–10)         Extent of comporate transparency index (0–10)         Extent of comporate transparency index (0–10)         Extent of corporate transparency index (0–10)         Paying taxes (rank)         DTF score for paying taxes (0–100)         Payments (number per year) | 70.00<br>8<br>6<br>0.0<br>51.6<br>20<br>71.67<br>9<br>7<br>7<br>6<br>6<br>8<br>125<br>63.94<br>35<br>261<br>37.3 | DTF score for trading across borders (0–100)         Time to export         Documentary compliance (hours)         Border compliance (hours)         Cost to export         Documentary compliance (US\$)         Border compliance (US\$)         Border compliance (US\$)         Border compliance (hours)         Cocumentary compliance (hours)         Border compliance (hours)         Border compliance (hours)         Cost to import         Documentary compliance (hours)         Border compliance (hours)         Code to import         Documentary compliance (hours)         Border compliance (hours)         Cost to import         Documentary compliance (US\$)         Border compliance (US\$)         Cost (% of claim)         Quality of judicial processes index (0–18)         Resolving insolvency (rank)         DTF score for resolving insolvency (0–100)         Time (years) | 96.29<br>6<br>9<br>10<br>55<br>8<br>10<br>10<br>77<br>120<br>53.66<br>525<br>34.9<br>6.0<br>41<br>66.13<br>2.0 |

Note: Most indicator sets refer to a case scenario in the largest business city of an economy, though for 11 economies the data are a population-weighted average for the two largest business cities. For some indicators a result of "no practice" may be recorded for an economy, see the data contest for more details. In starting a business, proclause incurse, a result of "no practice" may be recorded for an economy, see the data contest for more details. In starting a business, proclause incurse, a result of "not applicable" may be recorded for an economy.

Reform making it easier to do business
K Change making it more difficult to do busine

54.11 65.6 49.77

69.54 49.1 94.95

58.69 41.9 69.40

|   |  |   | Middle East & North Africa  |
|---|--|---|---|
| Ea  | ase of doing business rank (1–190)   | 166   | Overall distance to frontier (DTF) score (0–1   |
|   | arting a business (rank)   | 145   | Getting credit (rank)   |
|   | IF score for starting a business (0–100)   | 77.54   | DTF score for getting credit (0–100)  |
|   | ocedures (number)<br>me (days)   | 12<br>20  | Strength of legal rights index (0–12)<br>Depth of credit information index (0–8)  |
|   | ost (% of income per capita)   | 11.1  | Credit bureau coverage (% of adults)  |
|   | inimum capital (% of income per capita)  | 0.0   | Credit registry coverage (% of adults)  |
|   | ealing with construction permits (rank)  | 146   | Protecting minority investors (rank)  |
|   | IF score for dealing with construction permits (0–100)<br>ocedures (number)  | 58.89<br>19   | DTF score for protecting minority investors (0–10<br>Extent of disclosure index (0–10)  |
|   | me (days)  | 146   | Extent of director liability index (0–10)   |
|   | ost (% of warehouse value)   | 8.1   | Ease of shareholder suits index (0–10)  |
|   | uilding quality control index (0–15)   | 10.0  | Extent of shareholder rights index (0–10)<br>Extent of ownership and control index (0–10)   |
|   | etting electricity (rank)<br>IF score for getting electricity (0–100)  | 120<br>60.56  | Extent of corporate transparency index (0–10)   |
|   | ocedures (number)  | 5   | Paying taxes (rank)   |
|   | me (days)  | 180   | DTF score for paying taxes (0–100)  |
|   | ost (% of income per capita)   | 1,335.3   | Payments (number per year)  |
|   | liability of supply and transparency of tariffs index (0–8)  | 5   | Time (hours per year)<br>Total tax and contribution rate (% of profit)  |
|   | egistering property (rank)   | 163   | Postfiling index (0–100)  |
|   | IF score for registering property (0–100)  | 43.83<br>10   |   |
|   | ocedures (number)<br>me (davs)   | 10<br>55  |   |
|   | ost (% of property value)  | 7.1   |   |
| Qı  | uality of land administration index (0-30)   | 7.0   |   |
|   | NGOLA<br>ase of doing business rank (1–190)  | 175   | Sub-Saharan Africa<br>Overall distance to frontier (DTF) score (0–1   |
|   | tarting a business (rank)  | 134   | Getting credit (rank)   |
| DI  | IF score for starting a business (0–100)   | 80.09   | DTF score for getting credit (0-100)  |
|   | ocedures (number)  | 7   | Strength of legal rights index (0–12)   |
|   | me (days)  | 36<br>17.4  | Depth of credit information index (0–8)<br>Credit bureau coverage (% of adults)   |
|   | ost (% of income per capita)<br>inimum capital (% of income per capita)  | 0.0   | Credit registry coverage (% of adults)  |
|   |  |   |   |
|   | ealing with construction permits (rank)  | 80<br>68,80   | Protecting minority investors (rank)  |
|   | IF score for dealing with construction permits (0–100)<br>ocedures (number)  | 10  | DTF score for protecting minority investors (0–10<br>Extent of disclosure index (0–10)  |
|   | me (days)  | 173   | Extent of director liability index (0–10)   |
|   | ost (% of warehouse value)   | 0.5   | Ease of shareholder suits index (0–10)  |
| Βι  | uilding quality control index (0–15)   | 6.0   | Extent of shareholder rights index (0–10)   |
| c   | atting alactricity (rank)  | 165   | Extent of ownership and control index (0–10)  |
|   | etting electricity (rank)<br>IF score for getting electricity (0–100)  | 165<br>44.08  | Extent of corporate transparency index (0–10)   |
|   | ocedures (number)  | 7   | Paying taxes (rank)   |
| Tir   | me (days)  | 121   | DTF score for paying taxes (0–100)  |
|   | ost (% of income per capita)   | 990.1   | Payments (number per year)  |
| Ke  | eliability of supply and transparency of tariffs index (0-8)   | 0   | Time (hours per year)<br>Total tax and contribution rate (% of profit)  |
|   | egistering property (rank)   | 172   | Postfiling index (0–100)  |
|   | IF score for registering property (0–100)  | 40.86   |   |
|   | ocedures (number)  | 7   |   |
|   | me (days)<br>ost (% of property value)   | 190<br>2.9  |   |
|   | uality of land administration index (0–30)   | 2.9<br>7.0  |   |
|   | NTIGUA AND BARBUDA   |   | Latin America & Caribbean   |
| Ea  | ase of doing business rank (1–190)   | 107   | Overall distance to frontier (DTF) score (0–1   |
|   | arting a business (rank)   | 126   | Getting credit (rank)   |
|   | IF score for starting a business (0–100)<br>ocedures (number)  | 81.69<br>9  | DTF score for getting credit (0–100)<br>Strength of legal rights index (0–12)   |
|   | ocedures (humber)<br>me (days)   | 22  | Depth of credit information index (0–12)  |
|   | ost (% of income per capita)   | 9.1   | Credit bureau coverage (% of adults)  |
|   | inimum capital (% of income per capita)  | 0.0   | Credit registry coverage (% of adults)  |
|   |  |   | Protecting minority investors (rank)  |
| M<br>D  | ealing with construction permits (rank)  | 99  |   |
| D<br>D  | IF score for dealing with construction permits (0–100)   | 67.09   |   |
| D<br>D<br>Pr  | IF score for dealing with construction permits (0–100)<br>ocedures (number)  | <mark>67.09</mark><br>19  | Extent of disclosure index (0-10)   |
| DI<br>DI<br>Pr<br>Tir   | IF score for dealing with construction permits (0–100)   | 67.09   |   |
| DI<br>DI<br>Pr<br>Tin<br>Co   | IF score for dealing with construction permits (0–100)<br>ocedures (number)<br>me (days)   | 67.09<br>19<br>135  | Extent of disclosure index (0–10)<br>Extent of director liability index (0–10)<br>Ease of shareholder suits index (0–10)<br>Extent of shareholder rights index (0–10)   |
| M<br>DI<br>Pr<br>Tir<br>Cc<br>Bu  | IF score for dealing with construction permits (0–100)<br>ocedures (number)<br>me (days)<br>ost (% of warehouse value)<br>iliding quality control index (0–15)   | 67.09<br>19<br>135<br>0.8<br>9.0  | Extent of disclosure index (0–10)<br>Extent of director liability index (0–10)<br>Ease of shareholder suits index (0–10)<br>Extent of shareholder rights index (0–10)<br>Extent of ownership and control index (0–10)   |
| M<br>DI<br>Pr<br>Tir<br>Cc<br>Bu  | IF score for dealing with construction permits (0–100)<br>ocedures (number)<br>me (days)<br>sot (% of warehouse value)<br>jilding quality control index (0–15)<br>etting electricity (rank)  | 67.09<br>19<br>135<br>0.8<br>9.0<br>39  | Extent of disclosure index (0–10)<br>Extent of director liability index (0–10)<br>Ease of shareholder suits index (0–10)<br>Extent of shareholder rights index (0–10)   |
| M<br>DT<br>Pr<br>Tin<br>Cc<br>Bu<br>G<br>DT   | IF score for dealing with construction permits (0–100)<br>ocedures (number)<br>me (days)<br>ost (% of warehouse value)<br>iliding quality control index (0–15)   | 67.09<br>19<br>135<br>0.8<br>9.0  | Extent of disclosure index (0–10)<br>Extent of director liability index (0–10)<br>Ease of shareholder suits index (0–10)<br>Extent of shareholder rights index (0–10)<br>Extent of ownership and control index (0–10)<br>Extent of corporate transparency index (0–10)<br>Paying taxes (rank)   |
| M<br>DI<br>Pr<br>Tir<br>CC<br>Bu<br>Gr<br>DI<br>Pr<br>Tir   | FF score for dealing with construction permits (0–100)         ocedures (number)         me (days)         past (% of warehouse value)         jilding quality control index (0–15)         etting electricity (rank)         FF score for getting electricity (0–100)         ocedures (number)         me (days)   | 67.09<br>19<br>135<br>0.8<br>9.0<br>39<br>83.50<br>4<br>42  | Extent of disclosure index (0–10)<br>Extent of director liability index (0–10)<br>Ease of shareholder suits index (0–10)<br>Extent of shareholder rights index (0–10)<br>Extent of ownership and control index (0–10)<br>Extent of corporate transparency index (0–10)<br><b>Paying taxes</b> (rank)<br>DIF score for paying taxes (0–100)  |
| M<br>DT<br>Pr<br>Tir<br>Cc<br>Bu<br>DT<br>Pr<br>Tir<br>Cc   | FF score for dealing with construction permits (0–100)<br>ocedures (number)<br>me (days)<br>st (% of warehouse value)<br>uilding quality control index (0–15)<br>etting electricity (rank)<br>FF score for getting electricity (0–100)<br>ocedures (number)<br>me (days)<br>st (% of income per capita)  | 67.09<br>19<br>135<br>0.8<br>9.0<br>39<br>83.50<br>4<br>42<br>114.9                                 | Extent of disclosure index (0–10)<br>Extent of director liability index (0–10)<br>Ease of shareholder suits index (0–10)<br>Extent of shareholder rights index (0–10)<br>Extent of ownership and control index (0–10)<br>Extent of corporate transparency index (0–10)<br><b>Paying taxes</b> (rank)<br>DTF score for paying taxes (0–100)<br>Payments (number per year)  |
| M<br>DT<br>Pr<br>Tir<br>Cc<br>Bu<br>DT<br>Pr<br>Tir<br>Cc   | FF score for dealing with construction permits (0–100)         ocedures (number)         me (days)         past (% of warehouse value)         jilding quality control index (0–15)         etting electricity (rank)         FF score for getting electricity (0–100)         ocedures (number)         me (days)   | 67.09<br>19<br>135<br>0.8<br>9.0<br>39<br>83.50<br>4<br>42  | Extent of disclosure index (0–10)<br>Extent of director liability index (0–10)<br>Ease of shareholder suits index (0–10)<br>Extent of shareholder rights index (0–10)<br>Extent of convership and control index (0–10)<br>Extent of corporate transparency index (0–10)<br>Paying taxes (rank)<br>DTF score for paying taxes (0–100)<br>Payments (number per year)<br>Time (hours per year)   |
| M<br>D1<br>Pr<br>Tir<br>Cc<br>Bu<br>D1<br>Pr<br>Tir<br>Cc<br>Re   | FF score for dealing with construction permits (0–100)         ocedures (number)         me (days)         past (% of warehouse value)         jilding quality control index (0–15)         etting electricity (rank)         FF score for getting electricity (0–100)         ocedures (number)         me (days)         st (% of income per capita)         jilability of supply and transparency of tariffs index (0–8)  | 67.09<br>19<br>135<br>0.8<br>9.0<br>83.50<br>4<br>42<br>114.9<br>5                                  | Extent of disclosure index (0–10)<br>Extent of director liability index (0–10)<br>Ease of shareholder suits index (0–10)<br>Extent of shareholder rights index (0–10)<br>Extent of ownership and control index (0–10)<br>Extent of corporate transparency index (0–10)<br>Paying taxes (rank)<br>DTF score for paying taxes (0–100)<br>Payments (number per year)<br>Time (hours per year)<br>Total tax and contribution rate (% of profit)             |
| M<br>DI<br>Pr<br>Tir<br>Co<br>Bu<br>DI<br>Pr<br>Tir<br>Co<br>Re   | FF score for dealing with construction permits (0–100)<br>ocedures (number)<br>me (days)<br>st (% of warehouse value)<br>uilding quality control index (0–15)<br>etting electricity (rank)<br>FF score for getting electricity (0–100)<br>ocedures (number)<br>me (days)<br>st (% of income per capita)  | 67.09<br>19<br>135<br>0.8<br>9.0<br>39<br>83.50<br>4<br>42<br>114.9                                 | Extent of disclosure index (0–10)<br>Extent of director liability index (0–10)<br>Ease of shareholder suits index (0–10)<br>Extent of shareholder rights index (0–10)<br>Extent of convership and control index (0–10)<br>Extent of corporate transparency index (0–10)<br>Paying taxes (rank)<br>DTF score for paying taxes (0–100)<br>Payments (number per year)<br>Time (hours per year)   |
| M<br>Dr<br>Tir<br>Co<br>Bu<br>Dr<br>Tir<br>Co<br>Re<br>Dr<br>Tir<br>Co<br>Re<br>Dr<br>Pr                  | FF score for dealing with construction permits (0–100)         ocedures (number)         me (days)         past (% of warehouse value)         jilding quality control index (0–15)         etting electricity (rank)         FF score for getting electricity (0–100)         ocedures (number)         me (days)         st (% of income per capita)         eliability of supply and transparency of tariffs index (0–8)         egistering property (rank)         FF score for registering property (0–100)         ocedures (number) | 67.09<br>19<br>135<br>0.8<br>9.0<br>39<br>83.50<br>4<br>4<br>42<br>114.9<br>5<br>1118<br>56.61<br>7 | Extent of disclosure index (0–10)<br>Extent of director liability index (0–10)<br>Ease of shareholder suits index (0–10)<br>Extent of shareholder rights index (0–10)<br>Extent of ownership and control index (0–10)<br>Extent of corporate transparency index (0–10)<br>Paying taxes (rank)<br>DTF score for paying taxes (0–100)<br>Payments (number per year)<br>Time (hours per year)<br>Total tax and contribution rate (% of profit)             |
| M<br>DT<br>DT<br>DT<br>CC<br>BL<br>DT<br>DT<br>CC<br>Re<br>DT<br>Pr<br>Tir<br>CC<br>Re<br>DT<br>Pr<br>Tir | FF score for dealing with construction permits (0–100) ocedures (number) me (days) st (% of warehouse value) uilding quality control index (0–15) etting electricity (rank) IF score for getting electricity (0–100) ocedures (number) me (days) st (% of income per capita) uilability of supply and transparency of tariffs index (0–8) egistering property (rank) IF score for registering property (0–100)   | 67.09<br>19<br>135<br>0.8<br>9.0<br>83.50<br>4<br>42<br>114.9<br>5<br>118<br>56.61                  | Extent of director liability index (0–10)<br>Ease of shareholder suits index (0–10)<br>Extent of shareholder rights index (0–10)<br>Extent of ownership and control index (0–10)<br>Extent of corporate transparency index (0–10)<br>Extent of corporate transparency index (0–10)<br>Paying taxes (rank)<br>DTF score for paying taxes (0–100)<br>Payments (number per year)<br>Time (hours per year)<br>Total tax and contribution rate (% of profit) |

| asie | er to do business X Change making it more diff                                       | icult to do business       |
|------|--|----------------------------|
|      | GNI per capita (US\$) Population   | 4,270<br>40,606,052        |
|      | Trading across borders (rank)  | 181                        |
|      | DTF score for trading across borders (0-100)   | 24.15                      |
|      | Time to export<br>Documentary compliance (hours)                                     | 149                        |
|      | Border compliance (hours)<br>Cost to export  | 118                        |
|      | Documentary compliance (US\$)  | 374                        |
|      | Border compliance (US\$)<br>Time to import   | 593                        |
|      | Documentary compliance (hours)<br>Border compliance (hours)                          | 249<br>327                 |
|      | Cost to import   |                            |
|      | Documentary compliance (US\$)<br>Border compliance (US\$)                            | 400<br>466                 |
|      | Enforcing contracts (rank)   | 103                        |
|      | DTF score for enforcing contracts (0–100)  | 55.49                      |
|      | Time (days)<br>Cost (% of claim)   | 630<br>19.9                |
|      | Quality of judicial processes index (0-18)   | 5.5                        |
|      | Resolving insolvency (rank)  | 71                         |
|      | DTF score for resolving insolvency (0–100)<br>Time (years)                           | 49.24<br>1.3               |
|      | Cost (% of estate)   | 7.0                        |
|      | Recovery rate (cents on the dollar)<br>Strength of insolvency framework index (0–16) | 50.8<br>7.0                |
|      | GNI per capita (US\$)  | 3,440                      |
|      | Population   | 28,813,463                 |
| ~    | Trading across borders (rank)<br>DTF score for trading across borders (0–100)        | 180<br>25.28               |
|      | Time to export<br>Documentary compliance (hours)                                     | 169                        |
|      | Border compliance (hours)  | 192                        |
|      | Cost to export<br>Documentary compliance (US\$)                                      | 240                        |
|      | Border compliance (US\$)   | 825                        |
|      | Time to import<br>Documentary compliance (hours)                                     | 180                        |
|      | Border compliance (hours)<br>Cost to import  | 96                         |
|      | Documentary compliance (US\$)  | 460                        |
|      | Border compliance (US\$)   | 1,030                      |
|      | Enforcing contracts (rank)<br>DTF score for enforcing contracts (0–100)              | 186<br>26.26               |
|      | Time (days)  | 1,296                      |
|      | Cost (% of claim)<br>Quality of judicial processes index (0–18)                      | 44.4<br>4.5                |
|      | Resolving insolvency (rank)  | 168                        |
|      | DTF score for resolving insolvency (0-100)   | 0.00                       |
|      | Time (years)<br>Cost (% of estate)   | no practice<br>no practice |
|      | Recovery rate (cents on the dollar)<br>Strength of insolvency framework index (0–16) | 0.0<br>0.0                 |
|      | GNI per capita (US\$)  | 13,400                     |
|      | Population   | 100,963                    |
|      | Trading across borders (rank)<br>DTF score for trading across borders (0–100)        | 101<br>68.73               |
|      | Time to export   |                            |
|      | Documentary compliance (hours)<br>Border compliance (hours)                          | 51<br>61                   |
|      | Cost to export   | 121                        |
|      | Documentary compliance (US\$)<br>Border compliance (US\$)                            | 546                        |
|      | Time to import<br>Documentary compliance (hours)                                     | 48                         |
|      | Border compliance (hours)  | 61                         |
|      | Cost to import<br>Documentary compliance (US\$)                                      | 100                        |
|      | Border compliance (US\$)   | 546                        |
|      | Enforcing contracts (rank)   | 33                         |
|      | DTF score for enforcing contracts (0–100)<br>Time (days)                             | 68.11<br>476               |
|      | Cost (% of claim)  | 27.1                       |
|      | Quality of judicial processes index (0–18)   | 11.5                       |
|      | Resolving insolvency (rank)<br>DTF score for resolving insolvency (0–100)            | 128<br>35.26               |
|      | Time (years)   | 3.0                        |
|      | Cost (% of estate)<br>Recovery rate (cents on the dollar)                            | 7.0<br>36.5                |
|      | Strength of insolvency framework index (0-16)  | 5.0                        |

I

I

I

|   | ARGENTINA   |             | Latin America & Caribbean  |
|---|---|-------------|--|
|   | Ease of doing business rank (1–190)   | 117         | Overall distance to frontier (DTF) score (   |
|   | Starting a business (rank)  | 157         | Getting credit (rank)  |
|   | DTF score for starting a business (0–100)   | 75.15       | DTF score for getting credit (0–100)   |
|   | Procedures (number)<br>Time (days)  | 13<br>24    | Strength of legal rights index (0–12)<br>Depth of credit information index (0–8)                     |
|   | Cost (% of income per capita)   | 10.4        | Credit bureau coverage (% of adults)   |
|   | Minimum capital (% of income per capita)  | 0.0         | Credit registry coverage (% of adults)   |
| × | Dealing with construction permits (rank)  | 171         | Protecting minority investors (rank)   |
|   | DTF score for dealing with construction permits (0–100)   | 49.27       | DTF score for protecting minority investors (0-  |
|   | Procedures (number)<br>Time (days)  | 22<br>347   | Extent of disclosure index (0–10)<br>Extent of director liability index (0–10)                       |
|   | Cost (% of warehouse value)   | 3.1         | Ease of shareholder suits index (0–10)   |
|   | Building quality control index (0–15)   | 11.0        | Extent of shareholder rights index (0–10)<br>Extent of ownership and control index (0–10)            |
|   | Getting electricity (rank)<br>DTF score for getting electricity (0–100)                             | 95<br>70.01 | Extent of corporate transparency index (0–10   |
|   | Procedures (number)   | 6           | Paying taxes (rank)  |
|   | Time (days)   | 92          | DTF score for paying taxes (0–100)   |
|   | Cost (% of income per capita)<br>Reliability of supply and transparency of tariffs index (0–8)      | 24.5<br>5   | Payments (number per year)<br>Time (hours per year)<br>Total tax and contribution rate (% of profit) |
|   | Registering property (rank)   | 117         | Postfiling index (0–100)   |
|   | DTF score for registering property (0–100)  | 56.75       |  |
|   | Procedures (number)<br>Time (days)  | 7<br>51.5   |  |
|   | Cost (% of property value)  | 6.6         |  |
|   | Quality of land administration index (0–30)   | 13.5        |  |
|   | ARMENIA<br>Ease of doing business rank (1–190)  | 47          | Europe & Central Asia<br>Overall distance to frontier (DTF) score (                                  |
|   | -   |             |  |
|   | Starting a business (rank)<br>DTF score for starting a business (0–100)                             | 15<br>94.47 | Getting credit (rank)<br>DTF score for getting credit (0–100)  |
|   | Procedures (number)   | 4           | Strength of legal rights index (0–12)  |
|   | Time (days)   | 4.5         | Depth of credit information index (0-8)  |
|   | Cost (% of income per capita)   | 0.9<br>0.0  | Credit bureau coverage (% of adults)<br>Credit registry coverage (% of adults)                       |
|   | Minimum capital (% of income per capita)  | 0.0         | Credit registry coverage ( // or addits)   |
|   | Dealing with construction permits (rank)  | 89          | Protecting minority investors (rank)   |
|   | DTF score for dealing with construction permits (0–100)<br>Procedures (number)                      | 67.99<br>19 | DTF score for protecting minority investors (0-<br>Extent of disclosure index (0–10)                 |
|   | Time (days)   | 98          | Extent of director liability index (0–10)  |
|   | Cost (% of warehouse value)   | 0.9         | Ease of shareholder suits index (0–10)   |
|   | Building quality control index (0–15)   | 8.0         | Extent of shareholder rights index (0–10)<br>Extent of ownership and control index (0–10)            |
| ~ | Getting electricity (rank)  | 66          | Extent of corporate transparency index (0–10)  |
|   | DTF score for getting electricity (0–100)   | 78.53       |  |
|   | Procedures (number)<br>Time (days)  | 3<br>127    | Paying taxes (rank)<br>DTF score for paying taxes (0–100)  |
|   | Cost (% of income per capita)   | 78.9        | Payments (number per year)   |
|   | Reliability of supply and transparency of tariffs index (0-8)                                       | 5           | Time (hours per year)<br>Total tax and contribution rate (% of profit)                               |
| ~ | Registering property (rank)   | 13          | Postfiling index (0–100)   |
|   | DTF score for registering property (0–100)  | 87.78       |  |
|   | Procedures (number)<br>Time (days)  | 3<br>7      |  |
|   | Cost (% of property value)  | 0.2         |  |
|   | Quality of land administration index (0-30)   | 21.5        |  |
|   | AUSTRALIA<br>Ease of doing business rank (1–190)  | 14          | OECD high income<br>Overall distance to frontier (DTF) score (                                       |
|   | Starting a business (rank)  | 7           | Getting credit (rank)  |
|   | DTF score for starting a business (0–100)   | 96.47       | DTF score for getting credit (0–100)   |
|   | Procedures (number)   | 3           | Strength of legal rights index (0-12)  |
|   | Time (days)   | 2.5         | Depth of credit information index (0–8)  |
|   | Cost (% of income per capita)<br>Minimum capital (% of income per capita)                           | 0.7<br>0.0  | Credit bureau coverage (% of adults)<br>Credit registry coverage (% of adults)                       |
|   |   |             |  |
|   | Dealing with construction permits (rank)<br>DTF score for dealing with construction permits (0–100) | 6<br>84.39  | Protecting minority investors (rank)<br>DTF score for protecting minority investors (0-              |
|   | Procedures (number)   | 11          | Extent of disclosure index (0-10)  |
|   | Time (days)   | 121         | Extent of director liability index (0–10)  |
|   | Cost (% of warehouse value)<br>Building quality control index (0–15)                                | 0.9<br>14.0 | Ease of shareholder suits index (0–10)<br>Extent of shareholder rights index (0–10)                  |
|   |   | 14.0        | Extent of ownership and control index (0-10)   |
|   | Getting electricity (rank)  | 47          | Extent of corporate transparency index (0-10   |
|   | DTF score for getting electricity (0–100)<br>Procedures (number)                                    | 82.31<br>5  | Paying taxes (rank)  |
|   | Time (days)   | 75          | DTF score for paying taxes (0–100)   |
|   | Cost (% of income per capita)   | 12.4        | Payments (number per year)   |
|   | Reliability of supply and transparency of tariffs index (0–8)                                       | 7           | Time (hours per year)<br>Total tax and contribution rate (% of profit)                               |
|   | Registering property (rank)   | 51          | Postfiling index (0–100)   |
|   | DTF score for registering property (0-100)  | 74.17       |  |
|   | Procedures (number)<br>Time (days)  | 5<br>4.5    |  |
|   |   | 5.2         |  |
|   | Cost (% of property value)<br>Quality of land administration index (0–30)                           | 20.0        |  |

| V   | Reform making it e |
|---|--------------------|
| Latin America & Caribbean<br>Overall distance to frontier (DTF) score (0–10                   | 0) 58.11           |
|   |                    |
| Getting credit (rank)<br>DTF score for getting credit (0–100)                                 | 77<br>55.00        |
| Strength of legal rights index (0–12)   | 3                  |
| Depth of credit information index (0–8)   | 8                  |
| Credit bureau coverage (% of adults)<br>Credit registry coverage (% of adults)                | 80.0<br>44.8       |
| Credit registry coverage ( % of addits)   | 44.0               |
| Protecting minority investors (rank)  | 43                 |
| DTF score for protecting minority investors (0–100)<br>Extent of disclosure index (0–10)      | 63.33<br>7         |
| Extent of director liability index (0–10)   | 2                  |
| Ease of shareholder suits index (0–10)  | 6                  |
| Extent of shareholder rights index (0–10)   | 9                  |
| Extent of ownership and control index (0–10)<br>Extent of corporate transparency index (0–10) | 7<br>7             |
|   |                    |
| Paying taxes (rank)   | 169                |
| DTF score for paying taxes (0–100)<br>Payments (number per year)                              | 49.34<br>9         |
| Time (hours per year)   | 311.5              |
| Total tax and contribution rate (% of profit)   | 106.0              |
| Postfiling index (0–100)  | 47.94              |
|   |                    |
|   |                    |
|   |                    |
|   |                    |
| Europe & Central Asia   |                    |
| Overall distance to frontier (DTF) score (0–10  | 0) 72.51           |
| Getting credit (rank)   | 42                 |
| DTF score for getting credit (0-100)  | 70.00              |
| Strength of legal rights index (0–12)   | 6<br>8             |
| Depth of credit information index (0–8)<br>Credit bureau coverage (% of adults)               | 77.2               |
| Credit registry coverage (% of adults)  | 0.0                |
|   | 63                 |
| Protecting minority investors (rank)<br>DTF score for protecting minority investors (0–100)   | 62<br>58.33        |
| Extent of disclosure index (0–10)   | 50.55              |
| Extent of director liability index (0-10)   | 6                  |
| Ease of shareholder suits index (0–10)<br>Extent of shareholder rights index (0–10)           | 8<br>7             |
| Extent of ownership and control index (0–10)  | 2                  |
| Extent of corporate transparency index (0-10)   | 7                  |
| Devine towns (real)   | 07                 |
| Paying taxes (rank)<br>DTF score for paying taxes (0–100)                                     | 87<br>72.49        |
| Payments (number per year)  | 14                 |
| Time (hours per year)   | 313                |
| Total tax and contribution rate (% of profit)<br>Postfiling index (0–100)                     | 18.5<br>49.08      |
| rostining index (0=100)   | 45.00              |
|   |                    |
|   |                    |
|   |                    |
| OECD high income  |                    |
| Overall distance to frontier (DTF) score (0–10  | 0) 80.14           |
|   |                    |
| Getting credit (rank)<br>DTF score for getting credit (0–100)                                 | 6<br>90.00         |
| Strength of legal rights index (0–12)   | 11                 |
| Depth of credit information index (0-8)   | 7                  |
| Credit bureau coverage (% of adults)  | 100.0              |
| Credit registry coverage (% of adults)  | 0.0                |
| Protecting minority investors (rank)  | 57                 |
| DTF score for protecting minority investors (0–100)   |                    |
| Extent of disclosure index (0–10)<br>Extent of director liability index (0–10)                | 8                  |
| Ease of shareholder suits index (0–10)  | 2 8                |
| Extent of shareholder rights index (0–10)   | 5                  |
| Extent of ownership and control index (0–10)  | 4                  |
| Extent of corporate transparency index (0–10)   | 9                  |
| Paying taxes (rank)   | 26                 |
| DTF score for paying taxes (0–100)  | 85.62              |
| Payments (number per year)<br>Time (hours per year)   | 11<br>105          |
| · · · · · · · · · · · · · · · · · · ·   |                    |

| B.11        | GNI per capita (US\$) Population   | 11,960<br>43,847,430 |
|-------------|--|----------------------|
| 77          | Trading across borders (rank)  | 116                  |
| 5.00        | DTF score for trading across borders (0-100)   | 65.36                |
| 3<br>8      | Time to export<br>Documentary compliance (hours)                                       | 30                   |
| 80.0        | Border compliance (hours)  | 21                   |
| 44.8        | Cost to export   |                      |
| 43          | Documentary compliance (US\$)<br>Border compliance (US\$)                              | 60<br>150            |
| 3.33        | Time to import   |                      |
| 7<br>2      | Documentary compliance (hours)<br>Border compliance (hours)                            | 192<br>60            |
| 6           | Cost to import   | 00                   |
| 9           | Documentary compliance (US\$)  | 120                  |
| 7<br>7      | Border compliance (US\$)   | 1,200                |
|             | Enforcing contracts (rank)   | 102                  |
| 169<br>9.34 | DTF score for enforcing contracts (0–100)<br>Time (days)                               | 55.66<br>995         |
| 9           | Cost (% of claim)  | 22.5                 |
| 1.5         | Quality of judicial processes index (0–18)   | 11.5                 |
| 6.0<br>.94  | Resolving insolvency (rank)  | 101                  |
|             | DTF score for resolving insolvency (0–100)   | 41.24                |
|             | Time (years)   | 2.4                  |
|             | Cost (% of estate)<br>Recovery rate (cents on the dollar)                              | 16.5<br>21.5         |
|             | Strength of insolvency framework index (0–16)  | 9.5                  |
|             | GNI per capita (US\$)  | 3,760                |
| .51         | Population   | 2,924,816            |
| 42          | Trading across borders (rank)  | 52                   |
| .00         | DTF score for trading across borders (0-100)   | 86.45                |
| 6<br>8      | Time to export<br>Documentary compliance (hours)                                       | 2                    |
| °<br>7.2    | Border compliance (hours)  | 39                   |
| 0.0         | Cost to export   |                      |
| 62          | Documentary compliance (US\$)<br>Border compliance (US\$)                              | 150<br>100           |
| .33         | Time to import   | 100                  |
| 5           | Documentary compliance (hours)   | 2                    |
| 6<br>8      | Border compliance (hours)<br>Cost to import  | 41                   |
| 7           | Documentary compliance (US\$)  | 100                  |
| 2           | Border compliance (US\$)   | 100                  |
| 7           | Enforcing contracts (rank)   | 47                   |
| 87          | DTF score for enforcing contracts (0–100)  | 66.00                |
| .49<br>14   | Time (days)<br>Cost (% of claim)   | 570<br>16.0          |
| 313         | Quality of judicial processes index (0–18)   | 9.5                  |
| 8.5         | Deschring inschoolser (seel)   | 0-                   |
| .08         | Resolving insolvency (rank)<br>DTF score for resolving insolvency (0–100)              | 97<br>43.01          |
|             | Time (years)   | 1.9                  |
|             | Cost (% of estate)<br>Recovery rate (cents on the dollar)                              | 11.0<br>36.4         |
|             | Strength of insolvency framework index (0–16)  | 7.5                  |
|             | GNI per capita (US\$)  | 54,420               |
| .14         | Population   | 24,127,159           |
| 6           | Trading across borders (rank)  | 95                   |
| .00         | DTF score for trading across borders (0–100)   | 70.65                |
| 11<br>7     | <i>Time to export</i><br>Documentary compliance (hours)                                | -                    |
| 0.0         | Border compliance (hours)  | 36                   |
| 0.0         | Cost to export   |                      |
| 57          | Documentary compliance (US\$)<br>Border compliance (US\$)                              | 264<br>749           |
| .00         | Time to import   | ,                    |
| 8           | Documentary compliance (hours)   | 4                    |
| 2<br>8      | Border compliance (hours)<br>Cost to import  | 39                   |
| 5           | Documentary compliance (US\$)  | 100                  |
| 4           | Border compliance (US\$)   | 525                  |
| 9           | Enforcing contracts (rank)   | 3                    |
| 26          | DTF score for enforcing contracts (0–100)  | 79.00                |
| .62         | Time (days)  | 402                  |
| 11<br>105   | Cost (% of claim)<br>Quality of judicial processes index (0–18)                        | 23.2<br>15.5         |
| 7.5         |  |                      |
| .34         | Resolving insolvency (rank)  | 18                   |
|             | DTF score for resolving insolvency (0–100)<br>Time (years)                             | 78.79                |
|             | Cost (% of estate)   | 8.0                  |
|             |  |                      |
|             | Recovery rate (cents on the dollar)<br>Strength of insolvency framework index $(0-16)$ | 82.5                 |

Strength of insolvency framework index (0-16)

11.0

Note: Most indicator sets refer to a case scenario in the largest business city of an economy, though for 11 economies the data are a population-weighted average for the two largest business cities. For some indicators a result of "no practice" may be recorded for an economy; see the data notes for more details. In starting a business, procedures (number), time (days) and cost (% of income per capita) are calculated as the average of both men and women. For the postfiling index, a result of "no applicable" may be recorded for an economy.

45,230

100.00

0

0

0

0

0 0

q

75.49

397

20.6

13.0

23

1.1

10.0

80.0

11.0

4,760

83

33

29

300

214

38

30

200

300

38

67.51 277

18.5

6.5

47

1.5

12.0

40.2

13.0

157

12

36

550

512

6

51

550

1,385

53.07

21,020

391,232

62.27

73.56

9,762,274

77.43

8,747,358

ng it more difficult to do business

|                           | 🖌 Refc  | orm making it ea           | asier to do business X Change making it more   |
|---------------------------|---|----------------------------|--|
| 22                        | OECD high income<br>Overall distance to frontier (DTF) score (0–100)  | 78.54                      | GNI per capita (US\$)<br>Population  |
| 118<br>83.13<br>8         | Getting credit (rank)<br>DTF score for getting credit (0–100)<br>Strength of legal rights index (0–12)  | 77<br>55.00<br>4           | Trading across borders (rank)<br>DTF score for trading across borders (0–100)<br>Time to export  |
| 21<br>5.1<br>12.5         | Depth of credit information index (O-8)<br>Credit bureau coverage (% of adults)<br>Credit registry coverage (% of adults)   | 7<br>52.8<br>2.2           | Documentary compliance (hours)<br>Border compliance (hours)<br>Cost to export<br>Documentary compliance (US\$)                         |
| 42<br>75.00<br>11         | Protecting minority investors (rank)<br>DTF score for protecting minority investors (0–100)<br>Extent of disclosure index (0–10)  | 29<br>68.33<br>5           | Border compliance (US\$)<br><i>Time to import</i><br>Documentary compliance (hours)  |
| 222<br>1.2<br>13.0        | Extent of director liability index (0–10)<br>Ease of shareholder suits index (0–10)<br>Extent of shareholder rights index (0–10)<br>Extent of ownership and control index (0–10)  | 5<br>7<br>9                | Border compliance (hours)<br><i>Cost to import</i><br>Documentary compliance (US\$)<br>Border compliance (US\$)                        |
| 22<br>87.71<br>5          | Extent of corporate transparency index (0–10) Paying taxes (rank)   | 8<br>39                    | Enforcing contracts (rank)<br>DTF score for enforcing contracts (0–100)  |
| 23<br>93.5<br>7           | DTF score for paying taxes (0–100)<br>Payments (number per year)<br>Time (hours per year)<br>Total tax and contribution rate (% of profit)  | 83.34<br>12<br>131<br>51.8 | Time (days)<br>Cost (% of claim)<br>Quality of judicial processes index (0–18)   |
| 31<br>79.97<br>3          | Postfiling index (0–100)  | 98.54                      | Resolving insolvency (rank)<br>DTF score for resolving insolvency (0–100)<br>Time (years)  |
| 20.5<br>4.6<br>23.0       |   |                            | Cost ( <sup>6</sup> % of estate)<br>Recovery rate (cents on the dollar)<br>Strength of insolvency framework index (0–16)               |
| 57                        | Europe & Central Asia<br>Overall distance to frontier (DTF) score (0–100)   | 70.19                      | GNI per capita (US\$)<br>Population  |
| 18<br>94.36<br>4          | ✓ Getting credit (rank)<br>DTF score for getting credit (0–100)<br>Strength of legal rights index (0–12)  | 122<br>40.00<br>2          | Trading across borders (rank)<br>DTF score for trading across borders (0–100)<br>Time to export  |
| 4.5<br>1.8<br>0.0         | Depth of credit information index (0–12)<br>Credit bureau coverage (% of adults)<br>Credit registry coverage (% of adults)  | 6<br>0.0<br>37.5           | Documentary compliance (hours)<br>Border compliance (hours)<br>Cost to export<br>Documentary compliance (US\$)                         |
| 161<br>54.90<br>21<br>242 | ✓ Protecting minority investors (rank)<br>DTF score for protecting minority investors (0–100)<br>Extent of disclosure index (0−10)<br>Extent of director liability index (0–10)   | 10<br>75.00<br>10<br>5     | Border compliance (US\$)<br><i>Time to import</i><br>Documentary compliance (hours)<br>Border compliance (hours)                       |
| 6.8<br>12.0<br>102        | Ease of shareholder suits index (0-10)<br>Extent of shareholder rights index (0-10)<br>Extent of ownership and control index (0-10)<br>Extent of corporate transparency index (0-10)  | 8<br>8<br>6<br>8           | Cost to import<br>Documentary compliance (US\$)<br>Border compliance (US\$)  |
| 67.98<br>7                | Paying taxes (rank)   | 35                         | Enforcing contracts (rank)     DTF score for enforcing contracts (0–100)     Thus (due)  |
| 69<br>141.4<br>5          | DTF score for paying taxes (0–100)<br>Payments (number per year)<br>Time (hours per year)<br>Total tax and contribution rate (% of profit)  | 84.21<br>6<br>195<br>39.8  | Time (days)<br>Cost (% of claim)<br>Quality of judicial processes index (0–18)   |
| 21<br>82.07<br>3<br>5.5   | Postfiling index (0–100)  | 83.79                      | <ul> <li>Resolving insolvency (rank)<br/>DTF score for resolving insolvency (0–100)<br/>Time (years)<br/>Cost (% of estate)</li> </ul> |
| 0.2<br>14.5               |   |                            | Recovery rate (cents on the dollar)<br>Strength of insolvency framework index (0–16)   |
| 119                       | Latin America & Caribbean<br>Overall distance to frontier (DTF) score (0–100)   | 57.47                      | GNI per capita (US\$)<br>Population  |
| 108<br>84.18              | Getting credit (rank)<br>DTF score for getting credit (0–100)   | 142<br>30.00               | Trading across borders (rank)<br>DTF score for trading across borders (0–100)<br>Time to export  |
| 7<br>21.5<br>13.8<br>0.0  | Strength of legal rights index (0–12)<br>Depth of credit information index (0–8)<br>Credit bureau coverage (% of adults)<br>Credit registry coverage (% of adults)  | 6<br>0<br>0.0<br>0.0       | Documentary compliance (hours)<br>Border compliance (hours)<br><i>Cost to export</i><br>Documentary compliance (US <b>\$</b> )         |
| 86<br>68.30<br>16<br>180  | Protecting minority investors (rank)<br>DTF score for protecting minority investors (0–100)<br>Extent of disclosure index (0–10)<br>Extent of director liability index (0–10)   | 129<br>45.00<br>2<br>5     | Border compliance (US\$)<br><i>Time to import</i><br>Documentary compliance (hours)<br>Border compliance (hours)                       |
| 1.0<br>10.0               | Ease of shareholder suits index (0-10)<br>Extent of shareholder suits index (0-10)<br>Extent of shareholder rights index (0-10)<br>Extent of corporate transparency index (0-10)<br>Extent of corporate transparency index (0-10) | 8<br>8<br>1<br>3           | Cost to import<br>Documentary compliance (US\$)<br>Border compliance (US\$)  |
| 60.96<br>5                | <ul> <li>Paying taxes (rank)</li> </ul>   | 55                         | Enforcing contracts (rank)<br>DTF score for enforcing contracts (0–100)  |
| 67<br>124.1<br>0          | DTF score for paying taxes (0–100)<br>Payments (number per year)<br>Time (hours per year)<br>Total tax and contribution rate (% of profit)  | 78.09<br>31<br>233<br>31.5 | Time (days)<br>Cost (% of claim)<br>Quality of judicial processes index (0–18)   |
| 167<br>42.71<br>7         | Postfiling index (0–100)  | 95.00                      | Resolving insolvency (rank)<br>DTF score for resolving insolvency (0–100)<br>Time (years)  |

Time (days) Cost (% of warehouse value) Building quality control index (0-15) 1 Getting electricity (rank) DTF score for getting electricity (0-100) 67 Procedures (number) Time (davs) Cost (% of income per capita) 14 Reliability of supply and transparency of tariffs index (0-8) Registering property (rank) DTF score for registering property (0–100) 87 Procedures (number) Time (days) Cost (% of property value) Quality of land administration index (0-30) **BAHAMAS, THE** ase of doing business rank (1–190) Starting a business (rank) DTF score for starting a business (0-100) 84 Procedures (number) Time (days) Cost (% of income per capita) Minimum capital (% of income per capita) Dealing with construction permits (rank) DTF score for dealing with construction permits (0-100) 68 Procedures (number) Time (days) Cost (% of warehouse value) Building quality control index (0-15) 1 Getting electricity (rank) DTF score for getting electricity (0-100) 60 Procedures (number) Time (days) Cost (% of income per capita) 12 Reliability of supply and transparency of tariffs index (0-8) Registering property (rank) DTF score for registering property (0–100) Procedures (number) 47 Time (days) 122 Cost (% of property value) 4.7 Quality of land administration index (0-30) 3.0

as the average of both men and women. For the postfiling index, a result of "not applicable" may be recorded for an economy.

**AUSTRIA** 

Time (days)

Time (days)

Time (days)

Ease of doing business rank (1–190)

Minimum capital (% of income per capita)

Dealing with construction permits (rank)

DTF score for dealing with construction permits (0–100) Procedures (number)

Reliability of supply and transparency of tariffs index (0-8)

Starting a business (rank) DTF score for starting a business (0-100)

Cost (% of income per capita)

Cost (% of warehouse value) Building quality control index (0-15)

Getting electricity (rank) DTF score for getting electricity (0-100)

Cost (% of income per capita)

Registering property (rank)

Cost (% of property value)

Starting a business (rank)

Cost (% of income per capita)

DTF score for registering property (0-100)

Quality of land administration index (0-30)

Ease of doing business rank (1-190)

DTF score for starting a business (0-100)

Minimum capital (% of income per capita)

Dealing with construction permits (rank)

DTF score for dealing with construction permits (0-100)

Procedures (number)

Procedures (number)

AZERBAIJAN

Procedures (number) Time (days)

Procedures (number)

Procedures (number) Time (davs)

00) 59.43 532 28.9 18) 8.0 64 100) 52 93 Time (years) 3.0 Cost (% of estate) 12.0 Recovery rate (cents on the dollar) 63.5 Strength of insolvency framework index (0-16) 6.0 Note: Most indicator sets refer to a case scenario in the largest business city of an economy, though for 11 economies the data are a population-weighted average for the two largest business cities. For some indicators a result of "no practice" may be recorded for an economy, see the data notes for more details. In starting a business, procedures (number), time (days) and cost (% of income per capita) are calculated

Time (days) Cost (% of property value) Quality of land administration index (0-30)

| BAHRAIN   |              | Middle East & North Africa   |
|---|--------------|--|
| Ease of doing business rank (1–190)   | 66           | Overall distance to frontier (DTF  |
| tarting a business (rank)   | 75           | Getting credit (rank)  |
| DTF score for starting a business (0–100)   | 87.87        | DTF score for getting credit (0–100)   |
| rocedures (number)<br>ime (days)  | 7.5<br>9.5   | Strength of legal rights index (0–12)<br>Depth of credit information index (0– |
| ost (% of income per capita)  | 1.0          | Credit bureau coverage (% of adults)   |
| Minimum capital (% of income per capita)  | 2.9          | Credit registry coverage (% of adults  |
| Dealing with construction permits (rank)  | 47           | Protecting minority investors (ra  |
| TF score for dealing with construction permits (0–100)  | 73.73        | DTF score for protecting minority inv  |
| rocedures (number)  | 11<br>174    | Extent of disclosure index (0–10)<br>Extent of director liability index (0–1   |
| ime (days)<br>ost (% of warehouse value)  | 3.7          | Ease of shareholder suits index (0–1)  |
| uilding quality control index (0–15)  | 12.0         | Extent of shareholder rights index (0<br>Extent of ownership and control inde  |
| ietting electricity (rank)<br>ITF score for getting electricity (0–100)                           | 79<br>74.83  | Extent of corporate transparency inde  |
| rocedures (number)  | 5            | <b>X</b> Paying taxes (rank)   |
| me (days)   | 85           | DTF score for paying taxes (0–100)   |
| ost (% of income per capita)<br>liability of supply and transparency of tariffs index (0–8)       | 57.0<br>5    | Payments (number per year)<br>Time (hours per year)                            |
| egistering property (rank)  | 25           | Total tax and contribution rate (% of<br>Postfiling index (0–100)              |
| TF score for registering property (0-100)   | 81.07        |  |
| ocedures (number)   | 2            |  |
| me (days)<br>ost (% of property value)  | 31<br>1.7    |  |
| uality of land administration index (0–30)  | 17.5         |  |
| ANGLADESH   |              | South Asia   |
| se of doing business rank (1–190)   | 177          | Overall distance to frontier (DTF)   |
| tarting a business (rank)   | 131          | Getting credit (rank)  |
| TF score for starting a business (0–100) ocedures (number)  | 80.67<br>9   | DTF score for getting credit (0–100)<br>Strength of legal rights index (0–12)  |
| me (days)   | 9<br>19.5    | Depth of credit information index (0–12)                                       |
| ost (% of income per capita)  | 22.3         | Credit bureau coverage (% of adults)   |
| linimum capital (% of income per capita)  | 0.0          | Credit registry coverage (% of adults  |
| aling with construction permits (rank)  | 130          | Protecting minority investors (ra  |
| F score for dealing with construction permits (0–100)   | 61.97        | DTF score for protecting minority inve   |
| ocedures (number)<br>ne (days)  | 14.2<br>269  | Extent of disclosure index (0–10)<br>Extent of director liability index (0–10) |
| me (days)<br>ost (% of warehouse value)   | 269          | Ease of shareholder suits index (0–1)  |
| uilding quality control index (0–15)  | 10.0         | Extent of shareholder rights index (0<br>Extent of ownership and control inde  |
| etting electricity (rank)   | 185          | Extent of corporate transparency inde  |
| F score for getting electricity (0–100)   | 16.97        | Paying taxes (rank)  |
| ocedures (number)<br>ne (days)  | 9<br>428.9   | Paying taxes (rank)<br>DTF score for paying taxes (0–100)                      |
| ost (% of income per capita)  | 2,602.9      | Payments (number per year)   |
| eliability of supply and transparency of tariffs index (0–8)                                      | 2,002.9      | Time (hours per year)  |
|   |              | Total tax and contribution rate (% of  |
| egistering property (rank)  | 185          | Postfiling index (0–100)   |
| IF score for registering property (0–100)<br>ocedures (number)                                    | 27.67        |  |
| rocedures (number)<br>me (days)   | 8<br>244     |  |
| ost (% of property value)   | 6.9          |  |
| uality of land administration index (0–30)  | 4.5          |  |
| ARBADOS<br>ase of doing business rank (1–190)   | 132          | Latin America & Caribbean<br>Overall distance to frontier (DTF)                |
| arting a business (rank)  | 99           | Getting credit (rank)  |
| F score for starting a business (0–100)   | 85.11        | DTF score for getting credit (0–100)   |
| ocedures (number)   | 8            | Strength of legal rights index (0-12)  |
| me (days)   | 15           | Depth of credit information index (0-  |
| ost (% of income per capita)<br>linimum capital (% of income per capita)                          | 7.6<br>0.0   | Credit bureau coverage (% of adults)<br>Credit registry coverage (% of adults  |
|   |              |  |
| ealing with construction permits (rank)<br>(F score for dealing with construction permits (0–100) | 155<br>56.63 | Protecting minority investors (ra<br>DTF score for protecting minority inve    |
| cedures (number)  | 56.63<br>9   | Extent of disclosure index (0–10)  |
| me (days)   | 442          | Extent of director liability index (0–10)                                      |
| ost (% of warehouse value)  | 0.2          | Ease of shareholder suits index (0-1   |
| uilding quality control index (0–15)  | 6.5          | Extent of shareholder rights index (0  |
| etting electricity (rank)   | 160          | Extent of ownership and control inde<br>Extent of corporate transparency inde  |
| IF score for getting electricity (0–100)  | 46.36        | extent of corporate transparency into  |
| ocedures (number)   | 8            | X Paying taxes (rank)  |
| me (days)   | 88           | DTF score for paying taxes (0–100)   |
| ost (% of income per capita)  | 64.0         | Payments (number per year)   |
| eliability of supply and transparency of tariffs index (0–8)                                      | 0            | Time (hours per year)<br>Total tax and contribution rate (% of                 |
| egistering property (rank)  | 133          | Postfiling index (0–100)   |
| TF score for registering property (0–100)   | 52.35        |  |
| rocedures (number)  | 6            |  |
| Time (days)   | 105          |  |

|   | Getting credit (rank)  | 105  |
|---|--|--|
|   | DTF score for getting credit (0–100)   | 45.00  |
|   | Strength of legal rights index (0–12)  | 45.00  |
|   | Depth of credit information index (0–12)   | 8  |
|   | Credit bureau coverage (% of adults)   | 27.8   |
|   | Credit registry coverage (% of adults)   | 0.0  |
|   | creating coverage (no of adults)   | 0.0  |
|   | Protecting minority investors (rank)   | 108  |
|   | DTF score for protecting minority investors (0–100)  | 50.00  |
|   | Extent of disclosure index (0–10)  | 8  |
|   | Extent of director liability index (0–10)  | 4  |
|   | Ease of shareholder suits index (0–10)   | 4  |
|   | Extent of shareholder rights index (0–10)  | 5  |
|   | Extent of ownership and control index (0–10)   | 4  |
|   | Extent of corporate transparency index (0–10)  | 5  |
|   | Extent of corporate transparency index (o 10)  | 5  |
| × | Paying taxes (rank)  | 5  |
|   | DTF score for paying taxes (0–100)   | 93.89  |
|   | Payments (number per year)   | 14   |
|   | Time (hours per year)  | 28.5   |
|   | Total tax and contribution rate (% of profit)  | 13.8   |
|   |  |  |
|   | Postfiling index (0–100)   | not applicable   |
|   |  |  |
|   |  |  |
|   |  |  |
|   |  |  |
|   |  |  |
|   | South Acia   |  |
|   | South Asia   | 40.00  |
|   | Overall distance to frontier (DTF) score (0–100)   | 40.99  |
|   | Getting credit (rank)  | 159  |
|   | DTF score for getting credit (0–100)   | 25.00  |
|   |  |  |
|   | Strength of legal rights index (0–12)  | 5  |
|   | Depth of credit information index (0–8)  | 0  |
|   | Credit bureau coverage (% of adults)   | 0.0  |
|   | Credit registry coverage (% of adults)   | 0.9  |
|   |  |  |
|   | Protecting minority investors (rank)   | 76   |
|   | DTF score for protecting minority investors (0–100)  | 56.67  |
|   | Extent of disclosure index (0–10)  | 6  |
|   | Extent of director liability index (0–10)  | 7  |
|   | Ease of shareholder suits index (0–10)   | 6  |
|   | Extent of shareholder rights index (0–10)  | 5  |
|   | Extent of ownership and control index (0–10)   | 4  |
|   | Extent of corporate transparency index (0–10)  | 6  |
|   |  |  |
|   | Paying taxes (rank)  | 152  |
|   | DTF score for paying taxes (0–100)   | 56.13  |
|   | Payments (number per year)   | 33   |
|   | Time (hours per year)  | 435  |
|   | Total tax and contribution rate (% of profit)  | 33.4   |
|   | Postfiling index (0–100)   | 44.36  |
|   | -  |  |
|   |  |  |
|   |  |  |
|   |  |  |
|   |  |  |
|   |  |  |
|   | Latin America & Caribbean  |  |
|   | Overall distance to frontier (DTF) score (0–100)   | 55.20  |
|   | Getting credit (rank)  | 133  |
|   | DTF score for getting credit (0–100)   | 35.00  |
|   | Strength of legal rights index (0–12)  | 7  |
|   | Depth of credit information index (0–8)  | ,<br>0   |
|   |  | 0.0  |
|   | Credit bureau coverage (% of adults)   |  |
|   | Credit registry coverage (% of adults)   | 0.0  |
|   | Protecting minority investors (rank)   | 167  |
|   |  | 35.00  |
|   | DTE core for protecting minority invectors (0, 100)  |  |
|   | DTF score for protecting minority investors (0–100)  |  |
|   | Extent of disclosure index (0-10)  | 2  |
|   | Extent of disclosure index (0–10)<br>Extent of director liability index (0–10)   | 2<br>2   |
|   | Extent of disclosure index (0–10)<br>Extent of director liability index (0–10)<br>Ease of shareholder suits index (0–10)   | 2<br>2<br>7  |
|   | Extent of disclosure index (0–10)<br>Extent of director liability index (0–10)<br>Ease of shareholder suits index (0–10)<br>Extent of shareholder rights index (0–10)  | 2<br>2<br>7<br>4   |
|   | Extent of disclosure index (0–10)<br>Extent of director liability index (0–10)<br>Ease of shareholder suits index (0–10)<br>Extent of shareholder rights index (0–10)<br>Extent of ownership and control index (0–10)  | 2<br>2<br>7<br>4<br>1  |
|   | Extent of disclosure index (0–10)<br>Extent of director liability index (0–10)<br>Ease of shareholder suits index (0–10)<br>Extent of shareholder rights index (0–10)  | 2<br>2<br>7<br>4   |
|   | Extent of disclosure index (0–10)<br>Extent of director liability index (0–10)<br>Ease of shareholder suits index (0–10)<br>Extent of shareholder rights index (0–10)<br>Extent of ownership and control index (0–10)<br>Extent of corporate transparency index (0–10)   | 2<br>2<br>7<br>4<br>1<br>5   |
| × | Extent of disclosure index (0–10)<br>Extent of director liability index (0–10)<br>Ease of shareholder suits index (0–10)<br>Extent of shareholder rights index (0–10)<br>Extent of ownership and control index (0–10)<br>Extent of corporate transparency index (0–10)<br>Paying taxes (rank)  | 2<br>2<br>7<br>4<br>1<br>5<br>89   |
| × | Extent of disclosure index (0–10)<br>Extent of director liability index (0–10)<br>Ease of shareholder suits index (0–10)<br>Extent of shareholder rights index (0–10)<br>Extent of ownership and control index (0–10)<br>Extent of corporate transparency index (0–10)<br>Paying taxes (rank)<br>DTF score for paying taxes (0–100)  | 2<br>2<br>7<br>4<br>1<br>5<br>89<br>71.90                                    |
| × | Extent of disclosure index (0–10)<br>Extent of director liability index (0–10)<br>Ease of shareholder suits index (0–10)<br>Extent of shareholder rights index (0–10)<br>Extent of ownership and control index (0–10)<br>Extent of corporate transparency index (0–10)<br>Paying taxes (rank)<br>DTF score for paying taxes (0–100)<br>Payments (number per year)  | 2<br>2<br>7<br>4<br>1<br>5<br>89<br>71.90<br>29                              |
| × | Extent of disclosure index (0–10)<br>Extent of director liability index (0–10)<br>Ease of shareholder suits index (0–10)<br>Extent of shareholder rights index (0–10)<br>Extent of ownership and control index (0–10)<br>Extent of corporate transparency index (0–10)<br><b>Paying taxes</b> (rank)<br>DTF score for paying taxes (0–100)<br>Payments (number per year)<br>Time (hours per year)  | 2<br>2<br>7<br>4<br>1<br>5<br>89<br>71.90<br>29<br>245                       |
| x | Extent of disclosure index (0–10)<br>Extent of director liability index (0–10)<br>Ease of shareholder suits index (0–10)<br>Extent of shareholder rights index (0–10)<br>Extent of ownership and control index (0–10)<br>Extent of corporate transparency index (0–10)<br><b>Paying taxes</b> (rank)<br>DTF score for paying taxes (0–100)<br>Payments (number per year)<br>Time (hours per year)<br>Total tax and contribution rate (% of profit) | 2<br>2<br>7<br>4<br>1<br>5<br><b>89</b><br><b>71.90</b><br>29<br>245<br>35.3 |
| x | Extent of disclosure index (0–10)<br>Extent of director liability index (0–10)<br>Ease of shareholder suits index (0–10)<br>Extent of shareholder rights index (0–10)<br>Extent of ownership and control index (0–10)<br>Extent of corporate transparency index (0–10)<br><b>Paying taxes</b> (rank)<br>DTF score for paying taxes (0–100)<br>Payments (number per year)<br>Time (hours per year)  | 2<br>2<br>7<br>4<br>1<br>5<br>89<br>71.90<br>29<br>245                       |
| × | Extent of disclosure index (0–10)<br>Extent of director liability index (0–10)<br>Ease of shareholder suits index (0–10)<br>Extent of shareholder rights index (0–10)<br>Extent of ownership and control index (0–10)<br>Extent of corporate transparency index (0–10)<br><b>Paying taxes</b> (rank)<br>DTF score for paying taxes (0–100)<br>Payments (number per year)<br>Time (hours per year)<br>Total tax and contribution rate (% of profit) | 2<br>2<br>7<br>4<br>1<br>5<br><b>89</b><br><b>71.90</b><br>29<br>245<br>35.3 |

verall distance to frontier (DTF) score (0–100)

| 100   | 68.13         | GNI per capita (US\$)  | 22,858        |
|-------|---------------|--|---------------|
| -100) |               | Population   | 1,425,171     |
|       | 105<br>45.00  | Trading across borders (rank)<br>DTF score for trading across borders (0–100)        | 78<br>75.97   |
|       | 1<br>8        | Time to export<br>Documentary compliance (hours)                                     | 24            |
|       | 27.8          | Border compliance (hours)  | 71            |
|       | 0.0           | Cost to export<br>Documentary compliance (US\$)                                      | 100           |
|       | 108           | Border compliance (US\$)   | 47            |
| 00)   | 50.00<br>8    | Time to import<br>Documentary compliance (hours)                                     | 84            |
|       | 4             | Border compliance (hours)  | 54            |
|       | 4             | Cost to import<br>Documentary compliance (US\$)                                      | 130           |
|       | 4<br>5        | Border compliance (US\$)   | 397           |
|       |               | Enforcing contracts (rank)   | 111           |
|       | 5<br>93.89    | DTF score for enforcing contracts (0–100)<br>Time (days)                             | 54.53<br>635  |
|       | 14            | Cost (% of claim)  | 14.7          |
|       | 28.5<br>13.8  | Quality of judicial processes index (0–18)   | 4.0           |
| not   | applicable    | Resolving insolvency (rank)  | 90            |
|       |               | DTF score for resolving insolvency (0–100)<br>Time (years)                           | 44.42<br>2.5  |
|       |               | Cost (% of estate)<br>Recovery rate (cents on the dollar)                            | 9.5           |
|       |               | Strength of insolvency framework index (0–16)  | 41.9<br>7.0   |
|       |               | GNI per capita (US\$)  | 1,330         |
| 100)  | 40.99         | Population   | 162,951,560   |
|       | 159<br>25.00  | Trading across borders (rank)<br>DTF score for trading across borders (0–100)        | 173<br>34.86  |
|       | 5             | Time to export   |               |
|       | 0<br>0.0      | Documentary compliance (hours)<br>Border compliance (hours)                          | 147<br>99.7   |
|       | 0.9           | Cost to export   |               |
|       | 76            | Documentary compliance (US\$)<br>Border compliance (US\$)                            | 225<br>408.2  |
| 00)   | 56.67         | Time to import   |               |
|       | 6<br>7        | Documentary compliance (hours)<br>Border compliance (hours)                          | 144<br>183    |
|       | 6<br>5        | Cost to import<br>Documentary compliance (US\$)                                      | 370           |
|       | 4             | Border compliance (US\$)   | 1,293.8       |
|       | 6             | Enforcing contracts (rank)   | 189           |
|       | 152           | DTF score for enforcing contracts (0–100)  | 22.21         |
|       | 56.13<br>33   | Time (days)<br>Cost (% of claim)   | 1,442<br>66.8 |
|       | 435<br>33.4   | Quality of judicial processes index (0–18)   | 7.5           |
|       | 44.36         | Resolving insolvency (rank)  | 152           |
|       |               | DTF score for resolving insolvency (0–100)<br>Time (years)                           | 27.71         |
|       |               | Cost (% of estate)   | 8.0           |
|       |               | Recovery rate (cents on the dollar)<br>Strength of insolvency framework index (0–16) | 28.3<br>4.0   |
|       |               | GNI per capita (US\$)  | 14,830        |
| 100)  | 55.20         | Population   | 284,996       |
|       | 133           | Trading across borders (rank)  | 129           |
|       | 35.00<br>7    | DTF score for trading across borders (0–100)<br>Time to export                       | 61.88         |
|       | 0<br>0.0      | Documentary compliance (hours)<br>Border compliance (hours)                          | 54<br>41      |
|       | 0.0           | Cost to export   |               |
|       | 167           | Documentary compliance (US\$)<br>Border compliance (US\$)                            | 109<br>350    |
| 00)   | 35.00         | Time to import   |               |
|       | 2             | Documentary compliance (hours)<br>Border compliance (hours)                          | 74<br>104     |
|       | 7<br>4        | Cost to import<br>Documentary compliance (US\$)                                      | 146           |
|       | 1             | Border compliance (US\$)   | 146<br>1,585  |
|       | 5             | Enforcing contracts (rank)   | 167           |
|       | 89            | DTF score for enforcing contracts (0–100)  | 38.02         |
|       | 71.90<br>29   | Time (days)<br>Cost (% of claim)   | 1,340<br>19.7 |
|       | 245           | Quality of judicial processes index (0–18)   | 6.5           |
|       | 35.3<br>74.08 | Resolving insolvency (rank)  | 34            |
|       |               | DTF score for resolving insolvency (0-100)   | 69.79<br>1.8  |
|       |               | Time (years)<br>Cost (% of estate)   | 15.0          |
|       |               | Recovery rate (cents on the dollar)  | 65.8          |
|       |               | Strength of insolvency framework index (0–16)  | 11.0          |

Note: Most indicator sets refer to a case scenario in the largest business city of an economy, though for 11 economies the data are a population-weighted average for the two largest business cities. For some indicators a result of "no practice" may be recorded for an economy; see the data notes for more details. In starting a business, procedures (number), time (days) and cost (% of income per capita) are calculated as the average of both men and women. For the postfiling index, a result of "no applicable" may be recorded for an economy.

105 5.6

11.5

✔ Reform making it easier to do business Y Change making it more difficult to do busine

| BELARUS   |              | Europe & Central Asia   |
|---|--------------|---|
| Ease of doing business rank (1–190)   | 38           | Overall distance to frontier  |
| Starting a business (rank)  |              | Getting credit (rank)   |
| DTF score for starting a business (0–100)<br>Procedures (number)                                    | 92.91<br>5   | DTF score for getting credit (0-<br>Strength of legal rights index (  |
| Time (days)   | 5            | Depth of credit information in  |
| Cost (% of income per capita)<br>Minimum capital (% of income per capita)                           | 0.6<br>0.0   | Credit bureau coverage (% of<br>Credit registry coverage (% of        |
|   |              |   |
| Dealing with construction permits (rank)<br>DTF score for dealing with construction permits (0–100) | 22<br>78.34  | Protecting minority invest<br>DTF score for protecting minor          |
| Procedures (number)   | 16           | Extent of disclosure index (0-  |
| Time (days)<br>Cost (% of warehouse value)  | 115<br>0.7   | Extent of director liability index<br>Ease of shareholder suits index |
| Building guality control index (0–15)   | 13.0         | Extent of shareholder rights in                                       |
|   | 25           | Extent of ownership and contr   |
| Getting electricity (rank)<br>DTF score for getting electricity (0–100)                             | 25<br>86.04  | Extent of corporate transparen  |
| Procedures (number)   | 4            | Paying taxes (rank)   |
| Time (days)<br>Cost (% of income per capita)  | 105<br>110.0 | DTF score for paying taxes (0-<br>Payments (number per year)          |
| Reliability of supply and transparency of tariffs index (0–8)                                       | 8            | Time (hours per year)   |
| Registering property (rank)   | 5            | Total tax and contribution rate<br>Postfiling index (0–100)           |
| DTF score for registering property (0–100)  | 92.19        | rostining index (0-100)   |
| Procedures (number)   | 2            |   |
| Time (days)<br>Cost (% of property value)   | 3<br>0.0     |   |
| Quality of land administration index (0–30)   | 23.5         |   |
| BELGIUM   |              | OECD high income  |
| Ease of doing business rank (1–190)   | 52           | Overall distance to frontier  |
| Starting a business (rank)  | 16           | Getting credit (rank)   |
| DTF score for starting a business (0–100)<br>Procedures (number)                                    | 94.43<br>3   | DTF score for getting credit (0-<br>Strength of legal rights index (  |
| Time (days)   | 3<br>4       | Strength of legal rights index (<br>Depth of credit information inc   |
| Cost (% of income per capita)   | 5.6          | Credit bureau coverage (% of  |
| Minimum capital (% of income per capita)  | 16.8         | Credit registry coverage (% of  |
| Dealing with construction permits (rank)  | 39           | Protecting minority invest  |
| DTF score for dealing with construction permits (0–100)<br>Procedures (number)                      | 75.36<br>10  | DTF score for protecting minor<br>Extent of disclosure index (0–1     |
| Time (days)   | 212          | Extent of director liability index                                    |
| Cost (% of warehouse value)   | 1.0<br>12.0  | Ease of shareholder suits index                                       |
| Building quality control index (0–15)   | 12.0         | Extent of shareholder rights in<br>Extent of ownership and contr      |
| Getting electricity (rank)  | 103          | Extent of corporate transparen  |
| DTF score for getting electricity (0–100)<br>Procedures (number)                                    | 67.30<br>6   | <ul> <li>Paying taxes (rank)</li> </ul>                               |
| Time (days)   | 201          | DTF score for paying taxes (0-  |
| Cost (% of income per capita)<br>Reliability of supply and transparency of tariffs index (0–8)      | 101.1<br>8   | Payments (number per year)<br>Time (hours per year)                   |
| 5 115 1 5   |              | Total tax and contribution rate                                       |
| Registering property (rank)<br>DTF score for registering property (0–100)                           | 138<br>51,40 | Postfiling index (0–100)  |
| Procedures (number)   | 8            |   |
| Time (days)   | 56           |   |
| Cost (% of property value)<br>Quality of land administration index (0–30)                           | 12.7<br>22.5 |   |
| BELIZE  |              | Latin America & Caribbe   |
| Ease of doing business rank (1–190)   | 121          | Overall distance to frontier  |
| Starting a business (rank)  | 161          | Getting credit (rank)   |
| DTF score for starting a business (0–100)<br>Procedures (number)                                    | 73.24<br>9   | DTF score for getting credit (0-<br>Strength of legal rights index (  |
| Time (days)   | 43           | Depth of credit information inc                                       |
| Cost (% of income per capita)   | 34.6         | Credit bureau coverage (% of  |
| Minimum capital (% of income per capita)  | 0.0          | Credit registry coverage (% of  |
| Dealing with construction permits (rank)  | 114          | Protecting minority invest  |
| DTF score for dealing with construction permits (0–100)<br>Procedures (number)                      | 65.28<br>16  | DTF score for protecting minor<br>Extent of disclosure index (0–1     |
| Time (days)   | 127          | Extent of director liability index                                    |
| Cost (% of warehouse value)<br>Building quality control index (0–15)                                | 2.5<br>7.0   | Ease of shareholder suits index<br>Extent of shareholder rights in    |
| building quarty control index (0-15)  | 7.0          | Extent of ownership and contr   |
| Getting electricity (rank)  | 83           | Extent of corporate transparen  |
| DTF score for getting electricity (0–100)<br>Procedures (number)                                    | 72.97        | Paying taxes (rank)   |
| Time (days)   | 66           | DTF score for paying taxes (0-  |
| Cost (% of income per capita)<br>Reliability of supply and transparency of tariffs index (0–8)      | 317.7<br>4   | Payments (number per year)<br>Time (hours per year)                   |
| inclusing of supply and transparency of tanns index (0-0)   | 4            | Total tax and contribution rate                                       |
| Registering property (rank)   | 132          | Postfiling index (0-100)  |
| DTF score for registering property (0–100)<br>Procedures (number)                                   | 52.42<br>9   |   |
| Time (days)   | 60           |   |
|   | 4.8          |   |
| Cost (% of property value)<br>Quality of land administration index (0–30)                           | 11.0         |   |

| _ | Europe & Central Asia<br>Overall distance to frontier (DTF) score (0–100)                   | 75.06         |   |
|---|---|---------------|---|
|   |   |               |   |
| V | Getting credit (rank)<br>DTF score for getting credit (0–100)                               | 90<br>50.00   |   |
|   | Strength of legal rights index (0–12)   | 3             |   |
|   | Depth of credit information index (0–8)   | 7             |   |
|   | Credit bureau coverage (% of adults)<br>Credit registry coverage (% of adults)              | 0.0<br>72.2   |   |
|   | creating stay coverage ( // of datably  | 12.2          |   |
|   | Protecting minority investors (rank)  | 40            |   |
|   | DTF score for protecting minority investors (0–100)<br>Extent of disclosure index (0–10)    | 65.00<br>7    |   |
|   | Extent of director liability index (0-10)   | 2             |   |
|   | Ease of shareholder suits index (0–10)  | 8             |   |
|   | Extent of shareholder rights index (0–10)<br>Extent of ownership and control index (0–10)   | 6<br>8        |   |
|   | Extent of corporate transparency index (0–10)   | 8             |   |
|   | Paying taxes (rank)   | 96            |   |
|   | DTF score for paying taxes (0–100)  | 70.81         |   |
|   | Payments (number per year)  | 7             |   |
|   | Time (hours per year)<br>Total tax and contribution rate (% of profit)                      | 184<br>52.9   |   |
|   | Postfiling index (0–100)  | 50.00         |   |
|   |   |               |   |
|   |   |               |   |
|   |   |               |   |
|   |   |               |   |
|   | OECD high income  |               |   |
|   | Overall distance to frontier (DTF) score (0-100)  | 71.69         |   |
|   | Getting credit (rank)   | 105           |   |
|   | DTF score for getting credit (0–100)  | 45.00         |   |
|   | Strength of legal rights index (0–12)   | 4             |   |
|   | Depth of credit information index (0–8)<br>Credit bureau coverage (% of adults)             | 5<br>0.0      |   |
|   | Credit registry coverage (% of adults)  | 95.5          |   |
|   |   |               |   |
|   | Protecting minority investors (rank)<br>DTF score for protecting minority investors (0–100) | 57<br>60.00   |   |
|   | Extent of disclosure index (0–10)   | 8             |   |
|   | Extent of director liability index (0–10)   | 6<br>7        |   |
|   | Ease of shareholder suits index (0–10)<br>Extent of shareholder rights index (0–10)         | 4             |   |
|   | Extent of ownership and control index (0–10)  | 4             |   |
|   | Extent of corporate transparency index (0–10)   | 7             |   |
| v | Paying taxes (rank)   | 59            |   |
|   | DTF score for paying taxes (0–100)  | 77.69         |   |
|   | Payments (number per year)<br>Time (hours per year)   | 11<br>136     |   |
|   | Total tax and contribution rate (% of profit)   | 57.1          |   |
|   | Postfiling index (0–100)  | 83.45         |   |
|   |   |               |   |
|   |   |               |   |
|   |   |               |   |
|   |   |               |   |
|   | Latin America & Caribbean<br>Overall distance to frontier (DTF) score (0–100)               | 57.11         | _ |
|   |   |               |   |
|   | Getting credit (rank)<br>DTF score for getting credit (0–100)                               | 170<br>20.00  |   |
|   | Strength of legal rights index (0–10)   | 20.00         |   |
|   | Depth of credit information index (0-8)   | 0             |   |
|   | Credit bureau coverage (% of adults)  | 0.0<br>0.0    |   |
|   | Credit registry coverage (% of adults)  | 0.0           |   |
|   | Protecting minority investors (rank)  | 132           |   |
|   | DTF score for protecting minority investors (0–100)<br>Extent of disclosure index (0–10)    | 43.33<br>3    |   |
|   | Extent of director liability index (0–10)   | 4             |   |
|   | Ease of shareholder suits index (0–10)  | 7             |   |
|   | Extent of shareholder rights index (0–10)<br>Extent of ownership and control index (0–10)   | 6<br>1        |   |
|   | Extent of corporate transparency index (0–10)   | 5             |   |
|   |   |               |   |
|   | Paying taxes (rank)<br>DTF score for paying taxes (0–100)                                   | 48<br>79.90   |   |
|   | Payments (number per year)  | 29            |   |
|   | Time (hours per year)   | 147           |   |
|   | Total tax and contribution rate (% of profit)<br>Postfiling index (0–100)                   | 31.1<br>85.09 |   |
|   |   | 55.05         |   |
|   |   |               |   |
|   |   |               |   |
|   |   |               |   |

| ier to do business   | $oldsymbol{\varkappa}$ Change making it more dif | fficult to do business |
|--|--|------------------------|
| GNI per capita<br>Population   | a (US\$)   | 5,600<br>9,507,120     |
|  | borders (rank)<br>ing across borders (0–100)     | 30<br>93.71            |
| Time to export<br>Documentary com<br>Border compliance<br>Cost to export |  | 4<br>5                 |
| Documentary com<br>Border compliance<br>Time to import                   |  | 140<br>108             |
| Documentary com<br>Border compliance<br>Cost to import                   |  | 4<br>1                 |
| Documentary com<br>Border compliance                                     | e (US\$)   | 0<br>0                 |
| Enforcing contra<br>DTE score for enfo                                   | acts (rank)<br>prcing contracts (0–100)          | 24<br>70.36            |
| Time (days)  |  | 275                    |
| Cost (% of claim)<br>Quality of judicial                                 | processes index (0–18)                           | 23.4<br>9.0            |
| Resolving insolv   |  | 68                     |
| Time (years)   | lving insolvency (0–100)                         | 51.26<br>1.5           |
| Cost (% of estate)<br>Recovery rate (cer                                 |  | 17.0<br>37.2           |
| Strength of insolve  | ency framework index (0–16)                      | 10.0                   |
| GNI per capita<br>Population   | a (US\$)   | 41,860<br>11,348,159   |
| Trading across b   |  | 100.00                 |
| Time to export<br>Documentary com  | ing across borders (0–100)                       | 100.00<br>1            |
| Border compliance<br>Cost to export                                      |  | 0                      |
| Documentary com<br>Border compliance                                     |  | 0<br>0                 |
| Time to import<br>Documentary com  |  | 1                      |
| Border compliance<br>Cost to import<br>Documentary com                   |  | 0                      |
| Border compliance  |  | 0<br>52                |
|  | orcing contracts (0–100)                         | 64.25<br>505           |
| Cost (% of claim)  | processes index (0–18)                           | 18.0<br>8.0            |
|  | vency (rank)<br>Iving insolvency (0–100)         | 11<br>81.46            |
| Time (years)<br>Cost (% of estate)                                       | )  | 0.9<br>3.5             |
| Recovery rate (cer   | its on the dollar)                               | 84.6                   |
| GNI per capita   | ency framework index (0–16)                      | 11.5<br><b>4,410</b>   |
| Population   | (055)  | 366,954                |
| Trading across b<br>DTF score for trad<br>Time to export                 | borders (rank)<br>ing across borders (0–100)     | 104<br>68.13           |
| Documentary com<br>Border compliance                                     |  | 38<br>96               |
| Cost to export<br>Documentary com<br>Border compliance                   |  | 28<br>710              |
| Time to import<br>Documentary com<br>Border compliance                   |  | 36<br>48               |
| Cost to import<br>Documentary com<br>Border compliance                   |  | 75<br>688              |
| Enforcing contro<br>DTF score for enfor                                  | acts (rank)<br>prcing contracts (0–100)          | 132<br>50.11           |
| Time (days)  |  | 892                    |
| Cost (% of claim)<br>Quality of judicial                                 | processes index (0–18)                           | 27.5<br>8.0            |
|  | vency (rank)<br>Iving insolvency (0–100)         | 83<br>45.74            |
| Time (years)<br>Cost (% of estate)                                       | )  | 2.0<br>22.5            |
| Recovery rate (cer   | its on the dollar)                               | 55.9<br>5.0            |
|  | ency framework index (0–16)                      | 5.0                    |

v

v

|  |                              | 🗸 Refe   | orm making it ea       | ier to do business $oldsymbol{x}$ Change making it more diff  | icult to do business                      |
|--|------------------------------|--|------------------------|---|---|
| BENIN<br>Ease of doing business rank (1–190)   | 151                          | Sub-Saharan Africa<br>Overall distance to frontier (DTF) score (0–100)   | 50.47                  | GNI per capita (US\$) Population  | 820<br>10,872,298                         |
| Starting a business (rank)<br>DTF score for starting a business (0–100)<br>Procedures (number)   | 56<br>90.58<br>5.5           | Getting credit (rank)     DTF score for getting credit (0–100)     Strength of legal rights index (0–12)     Developing the relativistic develop(0–10)                               | 142<br>30.00<br>6<br>0 | Trading across borders (rank)<br>DTF score for trading across borders (0–100)<br>Time to export<br>Documentary compliance (hours) | 136<br>60.78<br>48                        |
| Time (days)<br>Cost (% of income per capita)<br>Minimum capital (% of income per capita)   | 8.5<br>3.7<br>5.4            | Depth of credit information index (0–8)<br>Credit bureau coverage (% of adults)<br>Credit registry coverage (% of adults)  | 0.0<br>0.7             | Border compliance (hours)<br>Cost to export<br>Documentary compliance (US\$)  | 48<br>78<br>80                            |
| <ul> <li>Dealing with construction permits (rank)<br/>DTF score for dealing with construction permits (0–100)<br/>Procedures (number)<br/>Time (days)</li> </ul> | 46<br>73.85<br>13<br>88      | Protecting minority investors (rank)<br>DTF score for protecting minority investors (0–100)<br>Extent of disclosure index (0–10)<br>Extent of director liability index (0–10)        | 146<br>40.00<br>7<br>1 | Border compliance (US\$)<br><i>Time to import</i><br>Documentary compliance (hours)<br>Border compliance (hours)                  | 412<br>59<br>82                           |
| Cost (% of warehouse value)<br>Building quality control index (0–15)<br>Getting electricity (rank)   | 2.9<br>9.0<br>174            | Ease of shareholder suits index (0-10)<br>Extent of shareholder rights index (0-10)<br>Extent of ownership and control index (0-10)<br>Extent of corporate transparency index (0-10) | 5<br>4<br>3<br>4       | Cost to import<br>Documentary compliance (US\$)<br>Border compliance (US\$)   | 529<br>599                                |
| DTF score for getting electricity (0–100)<br>Procedures (number)<br>Time (days)<br>Cost (% of income per capita)   | 33.84<br>5<br>90<br>12,304.6 | Paying taxes (rank)<br>DTF score for paying taxes (0–100)<br>Payments (number per year)  | 174<br>44.73<br>57     | Enforcing contracts (rank)<br>DTF score for enforcing contracts (0-100)<br>Time (days)<br>Cost (% of claim)                       | 170<br>36.34<br>750<br>64.7               |
| Reliability of supply and transparency of tariffs index (0–8)  | 12,504.0                     | Time (hours per year)<br>Total tax and contribution rate (% of profit)<br>Postfiling index (0–100)   | 270<br>57.4<br>49.31   | Quality of judicial processes index (0–18)<br>Resolving insolvency (rank)   | 6.0                                       |
| DTF score for registering property (0–100)<br>Procedures (number)<br>Time (days)   | 54.14<br>4<br>120            |  |                        | DTF score for resolving insolvency (0–100)<br>Time (years)<br>Cost (% of estate)  | 40.46<br>4.0<br>21.5                      |
| Cost (% of property value)<br>Quality of land administration index (0–30)  | 3.5<br>6.5                   |  |                        | Recovery rate (cents on the dollar)<br>Strength of insolvency framework index (0–16)  | 22.9<br>9.0                               |
| BHUTAN<br>Ease of doing business rank (1–190)  | 75                           | South Asia<br>Overall distance to frontier (DTF) score (0–100)   | 66.27                  | GNI per capita (US\$)<br>Population   | 2,510<br>797,765                          |
| <ul> <li>Starting a business (rank)<br/>DTF score for starting a business (0–100)<br/>Procedures (number)</li> </ul>   | 88<br>86.33<br>8             | ✓ Getting credit (rank)<br>DTF score for getting credit (0−100)<br>Strength of legal rights index (0−12)   | 77<br>55.00<br>4       | Trading across borders (rank)<br>DTF score for trading across borders (0–100)<br>Time to export                                   | 26<br>94.25                               |
| Time (days)<br>Cost (% of income per capita)<br>Minimum capital (% of income per capita)   | 12<br>3.9<br>0.0             | Depth of credit information index (0–8)<br>Credit bureau coverage (% of adults)<br>Credit registry coverage (% of adults)  | 7<br>25.9<br>0.0       | Documentary compliance (hours)<br>Border compliance (hours)<br>Cost to export<br>Documentary compliance (US\$)                    | 9<br>5<br>50                              |
| Dealing with construction permits (rank)<br>DTF score for dealing with construction permits (0–100)<br>Procedures (number)                                       | 82<br>68.69<br>21            | <ul> <li>Protecting minority investors (rank)</li> <li>DTF score for protecting minority investors (0–100)</li> <li>Extent of disclosure index (0–10)</li> </ul>                     | 124<br>46.67<br>4      | Border compliance (US\$)<br><i>Time to import</i><br>Documentary compliance (hours)   | 59<br>8                                   |
| Time (days)<br>Cost (% of warehouse value)<br>Building quality control index (0–15)  | 150<br>1.1<br>12.0           | Extent of director liability index (0–10)<br>Ease of shareholder suits index (0–10)<br>Extent of shareholder rights index (0–10)<br>Extent of ownership and control index (0–10)     | 4<br>6<br>4<br>5       | Border compliance (hours)<br>Cost to import<br>Documentary compliance (US\$)<br>Border compliance (US\$)                          | 5<br>50<br>110                            |
| Getting electricity (rank)<br>DTF score for getting electricity (0–100)<br>Procedures (number)<br>Time (days)  | 56<br>80.36<br>4<br>61       | Extent of corporate transparency index (0–10) Paying taxes (rank) DTF score for paying taxes (0–100)   | 5<br>17<br>88.00       | <ul> <li>Enforcing contracts (rank)</li> <li>DTF score for enforcing contracts (0–100)</li> <li>Time (days)</li> </ul>            | 25<br><mark>69.99</mark><br>225           |
| Cost (% of income per capita)<br>Reliability of supply and transparency of tariffs index (0–8)   | 461.4<br>5                   | Payments (number per year)<br>Time (hours per year)<br>Total tax and contribution rate (% of profit)   | 18<br>85<br>35.3       | Cost (% of claim)<br>Quality of judicial processes index (0–18)   | 23.1<br>8.0                               |
| Registering property (rank)<br>DTF score for registering property (0–100)<br>Procedures (number)<br>Time (days)  | 56<br>73.41<br>3<br>77       | Postfiling index (0–100)   | 95.50                  | Resolving insolvency (rank)<br>DTF score for resolving insolvency (0–100)<br>Time (years)<br>Cost (% of estate)                   | 168<br>0.00<br>no practice<br>no practice |
| Cost (% of property value)<br>Quality of land administration index (0–30)  | 5.0<br>24.0                  |  |                        | Recovery rate (cents on the dollar)<br>Strength of insolvency framework index (0–16)  | 0.0<br>0.0                                |
| BOLIVIA<br>Ease of doing business rank (1–190)   | 152                          | Latin America & Caribbean<br>Overall distance to frontier (DTF) score (0–100)  | 50.18                  | GNI per capita (US\$)<br>Population   | 3,070<br>10,887,882                       |
| Starting a business (rank)<br>DTF score for starting a business (0–100)  | 179<br>62.95                 | Getting credit (rank)<br>DTF score for getting credit (0–100)<br>Strength of legal rights index (0–12)   | 133<br>35.00           | DTF score for trading across borders (0-100)  | 89<br>71.59                               |
| Procedures (number)<br>Time (days)<br>Cost (% of income per capita)<br>Minimum capital (% of income per capita)  | 14<br>45<br>54.0<br>0.0      | Steright of regaining mode (0–12)<br>Depth of credit information index (0–8)<br>Credit bureau coverage (% of adults)<br>Credit registry coverage (% of adults)                       | 0<br>7<br>49.8<br>16.1 | Time to export<br>Documentary compliance (hours)<br>Border compliance (hours)<br>Cost to export                                   | 144<br>48                                 |
| Dealing with construction permits (rank)<br>DTF score for dealing with construction permits (0–100)  | 158<br>55.56                 | Protecting minority investors (rank)<br>DTF score for protecting minority investors (0–100)  | 146<br>40.00           | Documentary compliance (US\$)<br>Border compliance (US\$)<br>Time to import   | 25<br>65                                  |
| Procedures (number)<br>Time (days)<br>Cost (% of warehouse value)<br>Dividies analytic poster linder (0, 15)   | 13<br>322<br>1.4             | Extent of disclosure index (0–10)<br>Extent of director liability index (0–10)<br>Ease of shareholder suits index (0–10)   | 1<br>5<br>6<br>6       | Documentary compliance (hours)<br>Border compliance (hours)<br>Cost to import<br>Documentary compliance (US\$)                    | 72<br>114                                 |
| Building quality control index (0–15) Getting electricity (rank)   | 7.0<br>101                   | Extent of shareholder rights index (0–10)<br>Extent of ownership and control index (0–10)<br>Extent of corporate transparency index (0–10)   | 2<br>4                 | Border compliance (US\$)  | 30<br>315                                 |
| DTF score for getting electricity (0–100)<br>Procedures (number)<br>Time (days)  | 68.18<br>8<br>42             | Paying taxes (rank)<br>DTF score for paying taxes (0–100)  | 186<br>21.62           | Enforcing contracts (rank)<br>DTF score for enforcing contracts (0–100)<br>Time (days)  | 109<br>54.65<br>591                       |
| Cost (% of income per capita)<br>Reliability of supply and transparency of tariffs index (0–8)   | 689.0<br>6                   | Payments (number per year)<br>Time (hours per year)<br>Total tax and contribution rate (% of profit)   | 42<br>1,025<br>83.7    | Cost (% of claim)<br>Quality of judicial processes index (0–18)   | 25.0<br>5.5                               |
| Registering property (rank)<br>DTF score for registering property (0–100)<br>Procedures (number)   | 144<br>49.89<br>7            | Postfiling index (0–100)   | 50.00                  | Resolving insolvency (rank)<br>DTF score for resolving insolvency (0–100)<br>Time (years)   | 99<br>42.32<br>1.8                        |
| Time (days)<br>Cost (% of property value)<br>Quality of land administration index (0–30)   | 90<br>4.7<br>7.0             |  |                        | Cost (% of estate)<br>Recovery rate (cents on the dollar)<br>Strength of insolvency framework index (0–16)                        | 14.5<br>40.9<br>6.5                       |

| BOSNIA AND HERZEGOVINA  |   | Europe & Central As  |
|---|---|--|
| Ease of doing business rank (1–190)   | 86  | Overall distance to from   |
| Starting a business (rank)  | 175   | Getting credit (rank)  |
| DTF score for starting a business (0–100)<br>Procedures (number)  | 65.91<br>12   | DTF score for getting credi<br>Strength of legal rights inc  |
| Time (days)   | 65  | Depth of credit information  |
| Cost (% of income per capita)<br>Minimum capital (% of income per capita)   | 7.7<br>12.0   | Credit bureau coverage (%<br>Credit registry coverage (%   |
|   |   |  |
| Dealing with construction permits (rank)<br>DTF score for dealing with construction permits (0–100)   | 166<br>51.77  | Protecting minority inv<br>DTF score for protecting m  |
| Procedures (number)   | 16  | Extent of disclosure index   |
| Time (days)<br>Cost (% of warehouse value)  | 193<br>17.5   | Extent of director liability i<br>Ease of shareholder suits i  |
| Building quality control index (0–15)   | 13.0  | Extent of shareholder right  |
| Getting electricity (rank)  | 122   | Extent of ownership and c<br>Extent of corporate transp  |
| DTF score for getting electricity (0–100)   | 60.18   |  |
| Procedures (number)<br>Time (days)  | 8<br>125  | Paying taxes (rank)<br>DTF score for paying taxes  |
| Cost (% of income per capita)   | 357.7   | Payments (number per yea   |
| Reliability of supply and transparency of tariffs index (0–8)   | 6   | Time (hours per year)<br>Total tax and contribution  |
| Registering property (rank)   | 97  | Postfiling index (0-100)   |
| DTF score for registering property (0–100)<br>Procedures (number)   | 61.56<br>7  |  |
| Time (days)   | 24  |  |
| Cost (% of property value)<br>Quality of land administration index (0–30)   | 5.2<br>12.5   |  |
| BOTSWANA  | 12.5  | Sub-Saharan Africa   |
| Ease of doing business rank (1–190)   | 81  | Overall distance to from   |
| Starting a business (rank)  | 153   | Getting credit (rank)  |
| DTF score for starting a business (0–100)<br>Procedures (number)  | 76.22<br>9  | DTF score for getting cred<br>Strength of legal rights inc   |
| Time (days)   | 48  | Depth of credit informatio   |
| Cost (% of income per capita)<br>Minimum capital (% of income per capita)   | 0.7<br>0.0  | Credit bureau coverage (%  |
| winimum capital ( 70 of income per capita)  | 0.0   | Credit registry coverage (%  |
| Dealing with construction permits (rank)<br>DTF score for dealing with construction permits (0–100)   | 59<br>72.27   | Protecting minority inv<br>DTF score for protecting m  |
| Procedures (number)   | 19  | Extent of disclosure index   |
| Time (days)<br>Cost (% of warehouse value)  | 106<br>0.4  | Extent of director liability i<br>Ease of shareholder suits i  |
| Building quality control index (0–15)   | 10.5  | Extent of shareholder righ   |
| Getting electricity (rank)  | 124   | Extent of ownership and c<br>Extent of corporate transp  |
| DTF score for getting electricity (0-100)   | 59.38   |  |
|   |   | <ul> <li>Paying taxes (rank)</li> </ul>  |
| Procedures (number)<br>Time (days)  | 5<br>77   | DTE score for paying taxes   |
| Time (days)<br>Cost (% of income per capita)  | 77<br>283.8   | DTF score for paying taxes<br>Payments (number per yea   |
| Time (days)   | 77  | Payments (number per yea<br>Time (hours per year)  |
| Time (days)<br>Cost (% of income per capita)<br>Reliability of supply and transparency of tariffs index (0–8)<br><b>Registering property</b> (rank)   | 77<br>283.8<br>0<br>81  | Payments (number per yea   |
| Time (days)<br>Cost (% of income per capita)<br>Reliability of supply and transparency of tariffs index (0–8)<br><b>Registering property</b> (rank)<br>DTF score for registering property (0–100)   | 77<br>283.8<br>0<br>81<br>65.45   | Payments (number per yea<br>Time (hours per year)<br>Total tax and contribution  |
| Time (days)<br>Cost (% of income per capita)<br>Reliability of supply and transparency of tariffs index (0–8)<br><b>Registering property</b> (rank)<br>DTF score for registering property (0–100)<br>Procedures (number)<br>Time (days)   | 77<br>283.8<br>0<br>81<br>65.45<br>4<br>27  | Payments (number per yea<br>Time (hours per year)<br>Total tax and contribution  |
| Time (days)<br>Cost (% of income per capita)<br>Reliability of supply and transparency of tariffs index (0–8)<br><b>Registering property</b> (rank)<br>DTF score for registering property (0–100)<br>Procedures (number)<br>Time (days)<br>Cost (% of property value)   | 77<br>283.8<br>0<br>81<br>65.45<br>4<br>27<br>5.1   | Payments (number per yea<br>Time (hours per year)<br>Total tax and contribution  |
| Time (days)<br>Cost (% of income per capita)<br>Reliability of supply and transparency of tariffs index (0–8)<br><b>Registering property (</b> rank)<br>DTF score for registering property (0–100)<br>Procedures (number)<br>Time (days)<br>Cost (% of property value)<br>Quality of land administration index (0–30)   | 77<br>283.8<br>0<br>81<br>65.45<br>4<br>27  | Payments (number per yea<br>Time (hours per year)<br>Total tax and contribution<br>Postfiling index (0–100)  |
| Time (days)<br>Cost (% of income per capita)<br>Reliability of supply and transparency of tariffs index (0–8)<br><b>Registering property</b> (rank)<br>DTF score for registering property (0–100)<br>Procedures (number)<br>Time (days)<br>Cost (% of property value)   | 77<br>283.8<br>0<br>81<br>65.45<br>4<br>27<br>5.1   | Payments (number per yea<br>Time (hours per year)<br>Total tax and contribution  |
| Time (days)<br>Cost (% of income per capita)<br>Reliability of supply and transparency of tariffs index (0–8)<br><b>Registering property</b> (rank)<br>DTF score for registering property (0–100)<br>Procedures (number)<br>Time (days)<br>Cost (% of property value)<br>Quality of land administration index (0–30)<br><b>BRAZIL</b><br>Ease of doing business rank (1–190)<br>Starting a business (rank)  | 77<br>283.8<br>0<br>81<br>65.45<br>4<br>27<br>5.1<br>10.0<br><b>125</b><br>176  | Payments (number per year<br>Time (hours per year)<br>Total tax and contribution<br>Postfiling index (0–100)<br>Latin America & Carl<br>Overall distance to fror<br>Getting credit (rank)  |
| Time (days)<br>Cost (% of income per capita)<br>Reliability of supply and transparency of tariffs index (0–8)<br><b>Registering property</b> (rank)<br>DTF score for registering property (0–100)<br>Procedures (number)<br>Time (days)<br>Cost (% of property value)<br>Quality of land administration index (0–30)<br><b>BIRAZIL</b><br><b>Ease of doing business rank (1–190)</b><br><b>Starting a business</b> (rank)<br>DTF score for starting a business (0–100)  | 77<br>283.8<br>0<br>81<br>65.45<br>4<br>27<br>10.0<br>125<br>176<br>65.05   | Payments (number per year<br>Time (hours per year)<br>Total tax and contribution<br>Postfiling index (0–100)<br>Latin America & Cari<br>Overall distance to fror<br>Getting credit (rank)<br>DTF score for getting cred  |
| Time (days)<br>Cost (% of income per capita)<br>Reliability of supply and transparency of tariffs index (0–8)<br><b>Registering property</b> (rank)<br>DTF score for registering property (0–100)<br>Procedures (number)<br>Time (days)<br>Cost (% of property value)<br>Quality of land administration index (0–30)<br><b>BRAZIL</b><br>Ease of doing business rank (1–190)<br>Starting a business (rank)<br>DTF score for starting a business (0–100)<br>Procedures (number)<br>Time (days)   | 77<br>283.8<br>0<br>81<br>65.45<br>4<br>27<br>5.1<br>10.0<br>125<br>176<br>65.05<br>11<br>79.5  | Payments (number per year)<br>Time (hours per year)<br>Total tax and contribution<br>Postfiling index (0–100)<br>Latin America & Carl<br>Overall distance to fror<br>Getting credit (rank)<br>DTF score for getting credi<br>Strength of legal rights in<br>Depth of credit informatio   |
| Time (days)<br>Cost (% of income per capita)<br>Reliability of supply and transparency of tariffs index (0–8)<br><b>Registering property</b> (rank)<br>DTF score for registering property (0–100)<br>Procedures (number)<br>Time (days)<br>Cost (% of property value)<br>Quality of land administration index (0–30)<br><b>BIA/27LL</b><br>Ease of doing business rank (1–190)<br><b>Starting a business</b> (rank)<br>DTF score for starting a business (0–100)<br>Procedures (number)<br>Time (days)<br>Cost (% of income per capita)   | 77<br>283.8<br>0<br>81<br>65.45<br>4<br>27<br>5.1<br>10.0<br>125<br>176<br>65.05<br>11<br>79.5<br>5.0   | Payments (number per year)<br>Time (hours per year)<br>Total tax and contribution<br>Postfiling index (0–100)<br>Latin America & Carf<br>Overall distance to fror<br>Getting credit (rank)<br>DTF score for getting cred<br>Strength of legal rights in<br>Depth of credit informatio<br>Credit bureau coverage (9   |
| Time (days)<br>Cost (% of income per capita)<br>Reliability of supply and transparency of tariffs index (0–8)<br>Registering property (rank)<br>DTF score for registering property (0–100)<br>Procedures (number)<br>Time (days)<br>Cost (% of property value)<br>Quality of land administration index (0–30)<br>BRAZIL<br>Ease of doing business rank (1–190)<br>Starting a business (rank)<br>DTF score for starting a business (0–100)<br>Procedures (number)<br>Time (days)<br>Cost (% of income per capita)<br>Minimum capital (% of income per capita)  | 77<br>283.8<br>0<br>81<br>65.45<br>4<br>27<br>5.1<br>10.0<br><b>125</b><br>176<br>65.05<br>11<br>79.5<br>5.0<br>0.0   | Payments (number per year)<br>Time (hours per year)<br>Total tax and contribution<br>Postfiling index (0–100)<br><b>Latin America &amp; Cari</b><br><b>Overall distance to fror</b><br><b>Getting credit</b> (rank)<br><b>DTF score for getting cred</b><br>Strength of legal rights in<br>Depth of credit informatio<br>Credit bureau coverage (%   |
| Time (days)<br>Cost (% of income per capita)<br>Reliability of supply and transparency of tariffs index (0–8)<br>Registering property (rank)<br>DTF score for registering property (0–100)<br>Procedures (number)<br>Time (days)<br>Cost (% of property value)<br>Quality of land administration index (0–30)<br>B13.A21L<br>Ease of doing business rank (1–190)<br>Starting a business (rank)<br>DTF score for starting a business (0–100)<br>Procedures (number)<br>Time (days)<br>Cost (% of income per capita)<br>Minimum capital (% of income per capita)<br>Dealing with construction permits (rank)  | 77<br>283.8<br>0<br>81<br>65.45<br>4<br>4<br>27<br>5.1<br>10.0<br>125<br>176<br>65.05<br>11<br>1<br>79.5<br>5.0<br>0.0<br>1170  | Payments (number per year)<br>Time (hours per year)<br>Total tax and contribution<br>Postfiling index (0–100)<br>Latin America & Carf<br>Overall distance to fror<br>Getting credit (rank)<br>DTF score for getting cred<br>Strength of legal rights into<br>Depth of credit informatio<br>Credit bureau coverage (9<br>Credit registry coverage (9  |
| Time (days)<br>Cost (% of income per capita)<br>Reliability of supply and transparency of tariffs index (0–8)<br>Registering property (rank)<br>DTF score for registering property (0–100)<br>Procedures (number)<br>Time (days)<br>Cost (% of property value)<br>Quality of land administration index (0–30)<br>BRAZIL<br>Ease of doing business rank (1–190)<br>Starting a business (rank)<br>DTF score for starting a business (0–100)<br>Procedures (number)<br>Time (days)<br>Cost (% of income per capita)<br>Minimum capital (% of income per capita)<br>DTF score for dealing with construction permits (0–100)<br>Procedures (number)  | 77<br>283.8<br>0<br>81<br>65.45<br>4<br>27<br>5.1<br>10.0<br>125<br>176<br>65.05<br>11<br>79.5<br>5.0<br>0.0<br>0<br>0.0<br>1700<br>49.83<br>19.2   | Payments (number per year)<br>Time (hours per year)<br>Total tax and contribution<br>Postfiling index (0–100)<br>Latin America & Cari<br>Overall distance to fror<br>Getting credit (rank)<br>DTF score for getting cred<br>Strength of legal rights in<br>Depth of credit informatio<br>Credit bureau coverage (%<br>Credit registry coverage (%<br>Protecting minority im)<br>DTF score for protecting m<br>Extent of disclosure index   |
| Time (days)<br>Cost (% of income per capita)<br>Reliability of supply and transparency of tariffs index (0–8)<br>Registering property (rank)<br>DTF score for registering property (0–100)<br>Procedures (number)<br>Time (days)<br>Cost (% of property value)<br>Quality of land administration index (0–30)<br>BRAZIL<br>Ease of doing business rank (1–190)<br>Starting a business (rank)<br>DTF score for starting a business (0–100)<br>Procedures (number)<br>Time (days)<br>Cost (% of income per capita)<br>Minimum capital (% of income per capita)<br>DTF score for dealing with construction permits (0–100)<br>Procedures (number)<br>Time (days)<br>Cost (% of income per capita)<br>Minimum capital (% of income per capita)  | 77<br>283.8<br>0<br>81<br>65.45<br>4<br>27<br>5.1<br>10.0<br>7<br>5.1<br>10.0<br>7<br>65.05<br>11<br>79.5<br>5.0<br>0.0<br>170<br>49.83<br>19.2<br>434  | Payments (number per year)<br>Time (hours per year)<br>Total tax and contribution<br>Postfiling index (0–100)<br>Latin America & Carf<br>Overall distance to fror<br>Getting credit (rank)<br>DTF score for getting cred<br>Strength of legal rights inn<br>Depth of credit informatio<br>Credit bureau coverage (?<br>Protecting minority inn<br>DTF score for protecting m<br>Extent of disclosure index<br>Extent of director liability i   |
| Time (days)<br>Cost (% of income per capita)<br>Reliability of supply and transparency of tariffs index (0–8)<br>Registering property (rank)<br>DTF score for registering property (0–100)<br>Procedures (number)<br>Time (days)<br>Cost (% of property value)<br>Quality of land administration index (0–30)<br>BRAZIL<br>Ease of doing business rank (1–190)<br>Starting a business (rank)<br>DTF score for starting a business (0–100)<br>Procedures (number)<br>Time (days)<br>Cost (% of income per capita)<br>Minimum capital (% of income per capita)<br>DTF score for dealing with construction permits (0–100)<br>Procedures (number)  | 77<br>283.8<br>0<br>81<br>65.45<br>4<br>27<br>5.1<br>10.0<br>125<br>176<br>65.05<br>11<br>79.5<br>5.0<br>0.0<br>0<br>0.0<br>1700<br>49.83<br>19.2   | Payments (number per year)<br>Time (hours per year)<br>Total tax and contribution<br>Postfiling index (0–100)<br><b>Latin America &amp; Cari</b><br><b>Overall distance to fror</b><br><b>Getting credit</b> (rank)<br><b>DTF</b> score for getting cred<br>Strength of legal rights int<br>Depth of credit informatio<br>Credit bureau coverage (?<br><b>Protecting minority im</b><br><b>DTF</b> score for protecting m<br><b>Extent of disclosure index</b><br>Extent of disclosure index<br>Extent of director liability i<br>Ease of shareholder righ   |
| Time (days)<br>Cost (% of income per capita)<br>Reliability of supply and transparency of tariffs index (0–8)<br>Registering property (rank)<br>DTF score for registering property (0–100)<br>Procedures (number)<br>Time (days)<br>Cost (% of property value)<br>Quality of land administration index (0–30)<br>BRAZIL<br>Ease of doing business rank (1–190)<br>Starting a business (rank)<br>DTF score for starting a business (0–100)<br>Procedures (number)<br>Time (days)<br>Cost (% of income per capita)<br>Minimum capital (% of income per capita)<br>DTF score for dealing with construction permits (0–100)<br>Procedures (number)<br>Time (days)<br>Cost (% of warehouse value)<br>Building quality control index (0–15)   | 77<br>283.8<br>0<br>81<br>65.45<br>4<br>27<br>5.1<br>10.0<br><b>125</b><br>176<br>65.05<br>111<br>79.5<br>5.0<br>0.0<br>170<br>49.83<br>19.2<br>434<br>0.8<br>9.0   | Payments (number per year)<br>Time (hours per year)<br>Total tax and contribution<br>Postfiling index (0–100)  |
| Time (days)<br>Cost (% of income per capita)<br>Reliability of supply and transparency of tariffs index (0–8)<br>Registering property (rank)<br>DTF score for registering property (0–100)<br>Procedures (number)<br>Time (days)<br>Cost (% of property value)<br>Quality of land administration index (0–30)<br>BRAZIL<br>Ease of doing business rank (1–190)<br>Starting a business (rank)<br>DTF score for starting a business (0–100)<br>Procedures (number)<br>Time (days)<br>Cost (% of income per capita)<br>Minimum capital (% of income per capita)<br>DTF score for dealing with construction permits (nank)<br>DTF score for dealing with construction permits (0–100)<br>Procedures (number)<br>Time (days)<br>Cost (% of warehouse value)<br>Building quality control index (0–15)<br>Getting electricity (rank)<br>DTF score for getting electricity (0–100)  | 77<br>283.8<br>0<br>81<br>65.45<br>4<br>27<br>5.1<br>10.0<br><b>125</b><br>176<br>65.05<br>11<br>79.5<br>5.0<br>0.70<br>49.83<br>19.2<br>43.4<br>9.0<br><b>170</b><br>49.83<br>19.2<br>43.4<br>89.0   | Payments (number per year)<br>Time (hours per year)<br>Total tax and contribution<br>Postfiling index (0–100)<br><b>Latin America &amp; Carr</b><br><b>Overall distance to fror</b><br><b>Getting credit</b> (rank)<br><b>DTF score for getting cred</b><br>Strength of legal rights int<br>Depth of credit informatio<br>Credit bureau coverage (%)<br><b>Protecting minority im</b><br><b>DTF score for protecting rm</b><br>Extent of disclosure index<br>Extent of disclosure index<br>Extent of shareholder righ<br>Extent of shareholder righ<br>Extent of corporate transp  |
| Time (days)<br>Cost (% of income per capita)<br>Reliability of supply and transparency of tariffs index (0–8)<br>Registering property (rank)<br>DTF score for registering property (0–100)<br>Procedures (number)<br>Time (days)<br>Cost (% of property value)<br>Quality of land administration index (0–30)<br>BRAZIL<br>Ease of doing business rank (1–190)<br>Starting a business (rank)<br>DTF score for starting a business (0–100)<br>Procedures (number)<br>Time (days)<br>Cost (% of income per capita)<br>Minimum capital (% of income per capita)<br>DTF score for dealing with construction permits (rank)<br>DTF score for dealing with construction permits (0–100)<br>Procedures (number)<br>Time (days)<br>Cost (% of warehouse value)<br>Building quality contol index (0–15)<br>Getting electricity (rank)<br>DTF score for getting electricity (0–100)<br>Procedures (number)  | 77<br>283.8<br>0<br>81<br>65.45<br>4<br>27<br>5.1<br>10.0<br>125<br>176<br>65.05<br>11<br>79.5<br>5.0<br>0.0<br>170<br>49.83<br>19.2<br>434<br>0.8<br>9.0   | Payments (number per year)<br>Time (hours per year)<br>Total tax and contribution<br>Postfiling index (0–100)  |
| Time (days)<br>Cost (% of income per capita)<br>Reliability of supply and transparency of tariffs index (0–8)<br>Registering property (rank)<br>DTF score for registering property (0–100)<br>Procedures (number)<br>Time (days)<br>Cost (% of property value)<br>Quality of land administration index (0–30)<br>BRAZIL<br>Ease of doing business rank (1–190)<br>Starting a business (rank)<br>DTF score for starting a business (0–100)<br>Procedures (number)<br>Time (days)<br>Cost (% of income per capita)<br>Minimum capital (% of income per capita)<br>DTF score for dealing with construction permits (nank)<br>DTF score for dealing with construction permits (0–100)<br>Procedures (number)<br>Time (days)<br>Cost (% of warehouse value)<br>Building quality control index (0–15)<br>Getting electricity (rank)<br>DTF score for getting electricity (0–100)<br>Procedures (number)<br>Time (days)<br>Cost (% of income per capita)   | 77<br>283.8<br>0<br>81<br>65.45<br>4<br>27<br>5.1<br>10.0<br><b>125</b><br><b>176</b><br>65.05<br>176<br>65.05<br>176<br>65.05<br>176<br>5.0<br>0.0<br>170<br>49.83<br>19.2<br>434<br>0.8<br>9.0<br><b>170</b><br><b>170</b><br><b>170</b><br><b>170</b><br><b>170</b><br><b>170</b><br><b>170</b><br><b>170</b><br><b>170</b><br><b>170</b><br><b>170</b><br><b>170</b><br><b>170</b><br><b>170</b><br><b>170</b><br><b>170</b><br><b>170</b><br><b>170</b><br><b>170</b><br><b>170</b><br><b>170</b><br><b>170</b><br><b>170</b><br><b>170</b><br><b>170</b><br><b>170</b><br><b>170</b><br><b>170</b><br><b>170</b><br><b>170</b><br><b>170</b><br><b>170</b><br><b>170</b><br><b>170</b><br><b>170</b><br><b>170</b><br><b>170</b><br><b>170</b><br><b>170</b><br><b>170</b><br><b>170</b><br><b>170</b><br><b>170</b><br><b>170</b><br><b>170</b><br><b>170</b><br><b>170</b><br><b>170</b><br><b>170</b><br><b>170</b><br><b>170</b><br><b>170</b><br><b>170</b><br><b>170</b><br><b>170</b><br><b>170</b><br><b>170</b><br><b>170</b><br><b>170</b><br><b>170</b><br><b>170</b><br><b>170</b><br><b>170</b><br><b>170</b><br><b>170</b><br><b>170</b><br><b>170</b><br><b>170</b><br><b>170</b><br><b>170</b><br><b>170</b><br><b>170</b><br><b>170</b><br><b>170</b><br><b>170</b><br><b>170</b><br><b>170</b><br><b>170</b><br><b>170</b><br><b>170</b><br><b>170</b><br><b>170</b><br><b>170</b><br><b>170</b><br><b>170</b><br><b>170</b><br><b>170</b><br><b>170</b><br><b>170</b><br><b>170</b><br><b>170</b><br><b>170</b><br><b>170</b><br><b>170</b><br><b>170</b><br><b>170</b><br><b>170</b><br><b>170</b><br><b>170</b><br><b>170</b><br><b>170</b><br><b>170</b><br><b>170</b><br><b>170</b><br><b>170</b><br><b>170</b><br><b>170</b><br><b>170</b><br><b>170</b><br><b>170</b><br><b>170</b><br><b>170</b><br><b>170</b><br><b>170</b><br><b>170</b><br><b>170</b><br><b>170</b><br><b>170</b><br><b>170</b><br><b>170</b><br><b>170</b><br><b>170</b><br><b>170</b><br><b>170</b><br><b>170</b><br><b>170</b><br><b>170</b><br><b>170</b><br><b>170</b><br><b>170</b><br><b>170</b><br><b>170</b><br><b>170</b><br><b>170</b><br><b>170</b><br><b>170</b><br><b>170</b><br><b>170</b><br><b>170</b><br><b>170</b><br><b>170</b><br><b>170</b><br><b>170</b><br><b>170</b><br><b>170</b><br><b>170</b><br><b>170</b><br><b>170</b><br><b>170</b><br><b>170</b><br><b>170</b><br><b>170</b><br><b>170</b><br><b>170</b><br><b>170</b><br><b>170</b><br><b>170</b><br><b>170</b><br><b>170</b><br><b>170</b><br><b>170</b><br><b>170</b><br><b>170</b><br><b>170</b><br><b>170</b><br><b>170</b><br><b>170</b><br><b>170</b><br><b>170</b><br><b>170</b><br><b>170</b><br><b>170</b><br><b>170</b><br><b>170</b><br><b>170</b><br><b>170</b><br><b>170</b><br><b>170</b><br><b>170</b><br><b>170</b><br><b>170</b><br><b>170</b><br><b>170</b><br><b>170</b><br><b>170</b><br><b>170</b><br><b>170</b><br><b>170</b><br><b>170</b><br><b>170</b><br><b>170</b><br><b>170</b><br><b>170</b><br><b>170</b><br><b>170</b><br><b>170</b><br><b>170</b><br><b>170</b><br><b>170</b><br><b>170</b><br><b>170</b><br><b>170</b><br><b>170</b><br><b>170</b><br><b>170</b><br><b>170</b><br><b>170</b><br><b>170</b><br><b>170</b><br><b>170</b><br><b>170</b><br><b>170</b><br><b>170</b><br><b>170</b><br><b>170</b><br><b>170</b><br><b>170</b><br><b>170</b><br><b>170</b><br><b>170</b><br><b>170</b><br><b>170</b><br><b>170</b><br><b>170</b><br><b>170</b><br><b>170</b><br><b>170</b><br><b>170</b><br><b>170</b><br><b>170</b><br><b>170</b><br><b>170</b><br><b>170</b><br><b>170</b><br><b>170</b><br><b>170</b><br><b>170</b><br><b>170</b><br><b>170</b><br><b>170</b><br><b>170</b><br><b>170</b><br><b>170</b><br><b>170</b><br><b>170</b><br><b>170</b><br><b>170</b><br><b>170</b><br><b>170</b><br><b>170</b><br><b>170</b><br><b>170</b><br><b>170</b><br><b>170</b><br><b>170</b><br><b>170</b><br><b>170</b><br><b>170</b><br><b>170</b><br><b>170</b><br><b>170</b><br><b>170</b><br><b>170</b><br><b>170</b><br><b>170</b><br><b>170</b><br><b>170</b><br><b>170</b><br><b>170</b><br><b>170</b><br><b>170</b><br><b>170</b><br><b>170</b><br><b>170</b><br><b>170</b><br><b>170</b><br><b>170</b><br><b>170</b><br><b>170</b><br><b>170</b><br><b>170</b><br><b>170</b><br><b>170</b><br><b>170</b><br><b>170</b><br><b>170</b><br><b>170</b><br><b>170</b><br><b>170</b><br><b>170</b><br><b>170</b><br><b>170</b><br><b>170</b><br><b>170</b><br><b>170</b><br><b>170</b><br><b>170</b><br><b>170</b><br><b>170</b><br><b>170</b><br><b>170</b><br><b>170</b><br><b>170</b><br><b>170</b><br><b>170</b><br><b>170</b><br><b>170</b><br><b>170</b><br><b>170</b><br><b>170</b><br><b>170</b><br><b>170</b><br><b>170</b><br><b>170</b><br><b>170</b><br><b>170</b><br><b>170</b><br><b>170</b><br><b>170</b><br><b>170</b><br><b>170</b><br><b>170</b><br><b>1</b>      | Payments (number per year)<br>Time (hours per year)<br>Total tax and contribution<br>Postfiling index (0–100)<br><b>Latin America &amp; Carr</b><br><b>Overall distance to fror</b><br><b>Getting credit</b> (rank)<br><b>DIF score for getting cred</b><br>Strength of legal rights int<br>Depth of credit informatio<br>Credit bureau coverage (9<br><b>Protecting minority in</b><br><b>DIF score for protecting m</b><br>Extent of disclosure index<br>Extent of disclosure index<br>Extent of shareholder suits i<br>Extent of shareholder suits<br>Extent of corporate transp<br><b>Paying taxes</b> (rank)<br><b>DIF score for paying taxes</b><br>Payments (number per year  |
| Time (days)<br>Cost (% of income per capita)<br>Reliability of supply and transparency of tariffs index (0–8)<br>Registering property (rank)<br>DTF score for registering property (0–100)<br>Procedures (number)<br>Time (days)<br>Cost (% of property value)<br>Quality of land administration index (0–30)<br>B13.A2TL<br>Ease of doing business rank (1–190)<br>Starting a business (rank)<br>DTF score for starting a business (0–100)<br>Procedures (number)<br>Time (days)<br>Cost (% of income per capita)<br>Minimum capital (% of income per capita)<br>DEaling with construction permits (rank)<br>DTF score for dealing with construction permits (0–100)<br>Procedures (number)<br>Time (days)<br>Cost (% of warehouse value)<br>Building quality control index (0–15)<br>Setting electricity (rank)<br>DTF score for getting electricity (0–100)<br>Procedures (number)<br>Time (days)  | 77<br>283.8<br>0<br>81<br>65.45<br>4<br>27<br>5.1<br>10.0<br><b>125</b><br><b>176</b><br>65.05<br>11<br>79.5<br>5.0<br>0.0<br>170<br>49.83<br>19.2<br>434<br>0.8<br>9.0<br><b>45</b><br>82.46<br>4<br>4   | Payments (number per year)<br>Time (hours per year)<br>Total tax and contribution<br>Postfiling index (0–100)  |
| Time (days)<br>Cost (% of income per capita)<br>Reliability of supply and transparency of tariffs index (0–8)<br>Registering property (rank)<br>DIF score for registering property (0–100)<br>Procedures (number)<br>Time (days)<br>Cost (% of property value)<br>Quality of land administration index (0–30)<br>BRAZIL<br>Ease of doing business rank (1–190)<br>Starting a business (rank)<br>DIF score for starting a business (0–100)<br>Procedures (number)<br>Time (days)<br>Cost (% of income per capita)<br>Minimum capital (% of income per capita)<br>DIF score for dealing with construction permits (0–100)<br>Procedures (number)<br>Time (days)<br>Cost (% of warehouse value)<br>Building quality control index (0–15)<br>Getting electricity (rank)<br>DIF score for getting electricity (0–100)<br>Procedures (number)<br>Time (days)<br>Cost (% of income per capita)<br>Reliability of supply and transparency of tariffs index (0–8)<br>Registering property (rank)   | 77<br>283.8<br>0<br>81<br>65.45<br>4<br>27<br>5.1<br>10.0<br><b>125</b><br><b>176</b><br>65.05<br>176<br>65.05<br>176<br>65.05<br>176<br>65.05<br>176<br>49.83<br>19.2<br>434<br>0.8<br>9.0<br><b>170</b><br><b>49.83</b><br>19.2<br>434<br>0.8<br>9.0<br><b>170</b><br><b>170</b><br><b>170</b><br><b>170</b><br><b>170</b><br><b>170</b><br><b>170</b><br><b>170</b><br><b>170</b><br><b>170</b><br><b>170</b><br><b>170</b><br><b>170</b><br><b>170</b><br><b>170</b><br><b>170</b><br><b>170</b><br><b>170</b><br><b>170</b><br><b>170</b><br><b>170</b><br><b>170</b><br><b>170</b><br><b>170</b><br><b>170</b><br><b>170</b><br><b>170</b><br><b>170</b><br><b>170</b><br><b>170</b><br><b>170</b><br><b>170</b><br><b>170</b><br><b>170</b><br><b>170</b><br><b>170</b><br><b>170</b><br><b>170</b><br><b>170</b><br><b>170</b><br><b>170</b><br><b>170</b><br><b>170</b><br><b>170</b><br><b>170</b><br><b>170</b><br><b>170</b><br><b>170</b><br><b>170</b><br><b>170</b><br><b>170</b><br><b>170</b><br><b>170</b><br><b>170</b><br><b>170</b><br><b>170</b><br><b>170</b><br><b>170</b><br><b>170</b><br><b>170</b><br><b>170</b><br><b>170</b><br><b>170</b><br><b>170</b><br><b>170</b><br><b>170</b><br><b>170</b><br><b>170</b><br><b>170</b><br><b>170</b><br><b>170</b><br><b>170</b><br><b>170</b><br><b>170</b><br><b>170</b><br><b>170</b><br><b>170</b><br><b>170</b><br><b>170</b><br><b>170</b><br><b>170</b><br><b>170</b><br><b>170</b><br><b>170</b><br><b>170</b><br><b>170</b><br><b>170</b><br><b>170</b><br><b>170</b><br><b>170</b><br><b>170</b><br><b>170</b><br><b>170</b><br><b>170</b><br><b>170</b><br><b>170</b><br><b>170</b><br><b>170</b><br><b>170</b><br><b>170</b><br><b>170</b><br><b>170</b><br><b>170</b><br><b>170</b><br><b>170</b><br><b>170</b><br><b>170</b><br><b>170</b><br><b>170</b><br><b>170</b><br><b>170</b><br><b>170</b><br><b>170</b><br><b>170</b><br><b>170</b><br><b>170</b><br><b>170</b><br><b>170</b><br><b>170</b><br><b>170</b><br><b>170</b><br><b>170</b><br><b>170</b><br><b>170</b><br><b>170</b><br><b>170</b><br><b>170</b><br><b>170</b><br><b>170</b><br><b>170</b><br><b>170</b><br><b>170</b><br><b>170</b><br><b>170</b><br><b>170</b><br><b>170</b><br><b>170</b><br><b>170</b><br><b>170</b><br><b>170</b><br><b>170</b><br><b>170</b><br><b>170</b><br><b>170</b><br><b>170</b><br><b>170</b><br><b>170170</b><br><b>170</b><br><b>170</b><br><b>170</b><br><b>170</b><br><b>170</b><br><b>170</b><br><b>170</b><br><b>170</b><br><b>170</b><br><b>170</b><br><b>170</b><br><b>170</b><br><b>170</b><br><b>170</b><br><b>170</b><br><b>170</b><br><b>170</b><br><b>170</b><br><b>170</b><br><b>170</b><br><b>170</b><br><b>170</b><br><b>170</b><br><b>170</b><br><b>170</b><br><b>170</b><br><b>170</b><br><b>170</b><br><b>170</b><br><b>170</b><br><b>170</b><br><b>170</b><br><b>170</b><br><b>170</b><br><b>170</b><br><b>170</b><br><b>170</b><br><b>170</b><br><b>170</b><br><b>170</b><br><b>170</b><br><b>170</b><br><b>170</b><br><b>170</b><br><b>170</b><br><b>170</b><br><b>170</b><br><b>170</b><br><b>170</b><br><b>170</b><br><b>170</b><br><b>170</b><br><b>170</b><br><b>170</b><br><b>170</b><br><b>170</b><br><b>170</b><br><b>170</b><br><b>170</b><br><b>170</b><br><b>170</b><br><b>170</b><br><b>170</b><br><b>170</b><br><b>170</b><br><b>170</b><br><b>170</b><br><b>170</b><br><b>170</b><br><b>170</b><br><b>170</b><br><b>170</b><br><b>170</b><br><b>170</b><br><b>170</b><br><b>170</b><br><b>170</b><br><b>170</b><br><b>170</b><br><b>170</b><br><b>170</b><br><b>170</b><br><b>170</b><br><b>170</b><br><b>170</b><br><b>170</b><br><b>170</b><br><b>170</b><br><b>170</b><br><b>170</b><br><b>170</b><br><b>170</b><br><b>170</b><br><b>170</b><br><b>170</b><br><b>170</b><br><b>170</b><br><b>170</b><br><b>170</b><br><b>170</b><br><b>170</b><br><b>170</b><br><b>170</b><br><b>170</b><br><b>170</b><br><b>170</b><br><b>170</b><br><b>170</b><br><b>170</b><br><b>170</b><br><b>170</b><br><b>170</b><br><b>170</b><br><b>170</b><br><b>170</b><br><b>170</b><br><b>170</b><br><b>170</b><br><b>170</b><br><b>170</b><br><b>170</b><br><b>170</b><br><b>170</b><br><b>170</b><br><b>170</b><br><b>170</b><br><b>170</b><br><b>170</b><br><b>170</b><br><b>170</b><br><b>170</b><br><b>170</b><br><b>170</b><br><b>170</b><br><b>170</b><br><b>170</b><br><b>170</b><br><b>170</b><br><b>170</b><br><b>170</b><br><b>170</b><br><b>170</b><br><b>170</b><br><b>170</b><br><b>170</b><br><b>170</b><br><b>170</b><br><b>170</b><br><b>170</b><br><b>170</b><br><b>170</b><br><b>170</b><br><b>170</b><br><b>170</b><br><b>170</b><br><b>170</b><br><b>170</b><br><b>170</b><br><b>170</b><br><b>170</b><br><b>170</b><br><b>170</b><br><b>170</b><br><b>170</b><br><b>170</b><br><b>170</b><br><b>170</b><br><b>170</b><br><b>170</b><br><b>170</b>                               | Payments (number per year)<br>Time (hours per year)<br>Total tax and contribution<br>Postfiling index (0–100)<br><b>Latin America &amp; Carr</b><br><b>Overall distance to fror</b><br><b>Getting credit</b> (rank)<br><b>DIF score for getting cred</b><br>Strength of legal rights int<br>Depth of credit informatio<br>Credit bureau coverage (9<br><b>Protecting minority in</b><br><b>DIF score for protecting m</b><br>Extent of disclosure index<br>Extent of disclosure index<br>Extent of shareholder suits i<br>Extent of shareholder suits<br>Extent of corporate transp<br><b>Paying taxes</b> (rank)<br><b>DIF score for paying taxes</b><br>Payments (number per year  |
| Time (days)<br>Cost (% of income per capita)<br>Reliability of supply and transparency of tariffs index (0–8)<br>Registering property (rank)<br>DIF score for registering property (0–100)<br>Procedures (number)<br>Time (days)<br>Cost (% of property value)<br>Quality of land administration index (0–30)<br>BRAZIL<br>Ease of doing business rank (1–190)<br>Starting a business (rank)<br>DIF score for starting a business (0–100)<br>Procedures (number)<br>Time (days)<br>Cost (% of income per capita)<br>Minimum capital (% of income per capita)<br>DIF score for dealing with construction permits (rank)<br>DIF score for dealing with construction permits (0–100)<br>Procedures (number)<br>Time (days)<br>Cost (% of warehouse value)<br>Building quality control index (0–15)<br>Getting electricity (rank)<br>DIF score for getting electricity (0–100)<br>Procedures (number)<br>Time (days)<br>Cost (% of income per capita)<br>Reliability of supply and transparency of tariffs index (0–8)<br>Registering property (rank)<br>DIF score for registering property (0–100)   | 77<br>283.8<br>0<br>81<br>65.45<br>4<br>27<br>5.1<br>10.0<br><b>125</b><br><b>176</b><br>65.05<br>11<br>79.5<br>5.0<br>0.0<br>170<br><b>49.83</b><br>19.2<br>434<br>0.8<br>9.0<br><b>45</b><br>82.46<br>4<br>464.4<br>54.5<br>5.4   | Payments (number per year)<br>Time (hours per year)<br>Total tax and contribution<br>Postfiling index (0–100)<br>Latin America & Carr<br>Overall distance to fror<br>Getting credit (rank)<br>DTF score for getting cred<br>Strength of legal rights inn<br>Depth of credit informatio<br>Credit bureau coverage (9<br>Credit registry coverage (9<br>Credit registry coverage (9<br>Protecting minority inn<br>DTF score for protecting m<br>Extent of disclosure index<br>Extent of disclosure index<br>Extent of disclosure index<br>Extent of disclosure indexing and<br>Extent of shareholder right<br>Ease of shareholder suits i<br>Extent of comporate transp<br>Paying taxes (rank)<br>DTF score for paying taxes<br>Payments (number per year)<br>Total tax and contribution                           |
| Time (days)<br>Cost (% of income per capita)<br>Reliability of supply and transparency of tariffs index (0–8)<br>Registering property (rank)<br>DIF score for registering property (0–100)<br>Procedures (number)<br>Time (days)<br>Cost (% of property value)<br>Quality of land administration index (0–30)<br>BRAZIL<br>Ease of doing business rank (1–190)<br>Starting a business (rank)<br>DIF score for starting a business (0–100)<br>Procedures (number)<br>Time (days)<br>Cost (% of income per capita)<br>Minimum capital (% of income per capita)<br>DEF score for dealing with construction permits (0–100)<br>Procedures (number)<br>Time (days)<br>Cost (% of warehouse value)<br>Building quality control index (0–15)<br>Getting electricity (rank)<br>DIF score for getting electricity (0–100)<br>Procedures (number)<br>Time (days)<br>Cost (% of income per capita)<br>Reliability of supply and transparency of tariffs index (0–8)<br>Registering property (rank)<br>DIF score for registering property (0–100)<br>Procedures (number)<br>Time (days)   | 77<br>283.8<br>0<br>81<br><b>65.45</b><br>4<br>27<br>5.1<br>10.0<br><b>125</b><br><b>176</b><br><b>65.05</b><br>11<br>79.5<br>5.0<br>0.70<br><b>170</b><br><b>49.83</b><br>19.2<br>43.4<br>9.0<br><b>170</b><br><b>49.83</b><br>19.2<br>43.4<br>9.0<br><b>170</b><br><b>65.4</b><br>5.4<br><b>171</b><br><b>175</b><br><b>176</b><br><b>65.4</b><br><b>176</b><br><b>176</b><br><b>176</b><br><b>176</b><br><b>176</b><br><b>176</b><br><b>176</b><br><b>176</b><br><b>176</b><br><b>176</b><br><b>176</b><br><b>176</b><br><b>176</b><br><b>176</b><br><b>176</b><br><b>176</b><br><b>176</b><br><b>176</b><br><b>176</b><br><b>176</b><br><b>176</b><br><b>176</b><br><b>176</b><br><b>176</b><br><b>176</b><br><b>176</b><br><b>176</b><br><b>176</b><br><b>176</b><br><b>176</b><br><b>176</b><br><b>176</b><br><b>176</b><br><b>176</b><br><b>176</b><br><b>176</b><br><b>177</b><br><b>176</b><br><b>176</b><br><b>176</b><br><b>177</b><br><b>177</b><br><b>177</b><br><b>177</b><br><b>177</b><br><b>177</b><br><b>177</b><br><b>177</b><br><b>177</b><br><b>177</b><br><b>177</b><br><b>177</b><br><b>177</b><br><b>177</b><br><b>177</b><br><b>177</b><br><b>177</b><br><b>177</b><br><b>177</b><br><b>177</b><br><b>177</b><br><b>177</b><br><b>177</b><br><b>177</b><br><b>177</b><br><b>177</b><br><b>177</b><br><b>177</b><br><b>177</b><br><b>177</b><br><b>177</b><br><b>177</b><br><b>177</b><br><b>177</b><br><b>177</b><br><b>177</b><br><b>177</b><br><b>177</b><br><b>177</b><br><b>177</b><br><b>177</b><br><b>177</b><br><b>177</b><br><b>177</b><br><b>177</b><br><b>177</b><br><b>177</b><br><b>177</b><br><b>177</b><br><b>177</b><br><b>177</b><br><b>177</b><br><b>177</b><br><b>177</b><br><b>177</b><br><b>177</b><br><b>177</b><br><b>177</b><br><b>177</b><br><b>177</b><br><b>177</b><br><b>177</b><br><b>177</b><br><b>177</b><br><b>177</b><br><b>177</b><br><b>177</b><br><b>177</b><br><b>177</b><br><b>177</b><br><b>177</b><br><b>177</b><br><b>177</b><br><b>177</b><br><b>177</b><br><b>177</b><br><b>177</b><br><b>177</b><br><b>177</b><br><b>177</b><br><b>177</b><br><b>177</b><br><b>177</b><br><b>177</b><br><b>177</b><br><b>177</b><br><b>177</b><br><b>177</b><br><b>177</b><br><b>177</b><br><b>177</b><br><b>177</b><br><b>177</b><br><b>177</b><br><b>177</b><br><b>177</b><br><b>177</b><br><b>177</b><br><b>177</b><br><b>177</b><br><b>177</b><br><b>177</b><br><b>177</b><br><b>177</b><br><b>177</b><br><b>177</b><br><b>177</b><br><b>177</b><br><b>177</b><br><b>177</b><br><b>177</b><br><b>177</b><br><b>177</b><br><b>177</b><br><b>177</b><br><b>177</b><br><b>177</b><br><b>177</b><br><b>177</b><br><b>177</b><br><b>177</b><br><b>177</b><br><b>177</b><br><b>177</b><br><b>177</b><br><b>177</b><br><b>177</b><br><b>177</b><br><b>177</b><br><b>177</b><br><b>177</b><br><b>177</b><br><b>177</b><br><b>177</b><br><b>177</b><br><b>177</b><br><b>177</b><br><b>177</b><br><b>177</b><br><b>177</b><br><b>177</b><br><b>177</b><br><b>177</b><br><b>177</b><br><b>177</b><br><b>177</b><br><b>177</b><br><b>177</b><br><b>177</b><br><b>177</b><br><b>177</b><br><b>177</b><br><b>177</b><br><b>177</b><br><b>177</b><br><b>177</b><br><b>177</b><br><b>177</b><br><b>177</b><br><b>177</b><br><b>177</b><br><b>177</b><br><b>177</b><br><b>177</b><br><b>177</b><br><b>177</b><br><b>177</b><br><b>177</b><br><b>177</b><br><b>177</b><br><b>177</b><br><b>177</b><br><b>177</b><br><b>177</b><br><b>177</b><br><b>177</b><br><b>177</b><br><b>177</b><br><b>177</b><br><b>177</b><br><b>177</b><br><b>177</b><br><b>177</b><br><b>177</b><br><b>177</b><br><b>177</b><br><b>177</b><br><b>177</b><br><b>177</b><br><b>177</b><br><b>177</b><br><b>177</b><br><b>177</b><br><b>177</b><br><b>177</b><br><b>177</b><br><b>177</b><br><b>177</b><br><b>177</b><br><b>177</b><br><b>177</b><br><b>177</b><br><b>177</b><br><b>177</b><br><b>177</b><br><b>177</b><br><b>177</b><br><b>177</b><br><b>177</b><br><b>177</b><br><b>177</b><br><b>177</b><br><b>177</b><br><b>177</b><br><b>177</b><br><b>177</b><br><b>177</b><br><b>177</b><br><b>177</b><br><b>177</b><br><b>177</b><br><b>177</b><br><b>177</b><br><b>177</b><br><b>177</b><br><b>177</b><br><b>177</b><br><b>177</b><br><b>177</b><br><b>177</b><br><b>177</b><br><b>177</b><br><b>177</b><br><b>177</b><br><b>177</b><br><b>177</b><br><b>177</b><br><b>177</b><br><b>177</b><br><b>177</b><br><b>177</b><br><b>177</b><br><b>177</b><br><b>177</b><br><b>177</b><br><b>177</b><br><b>177</b><br><b>177</b><br><b>177</b><br><b>177</b><br><b>177</b><br><b>177</b><br><b>177</b><br><b>177</b><br><b>177</b><br><b>177</b><br><b>177</b><br><b>177</b><br><b>177</b><br><b>177</b><br><b>177</b><br><b>177</b><br><b>177</b><br><b>177</b><br><b>177</b><br><b>177</b><br><b>177</b><br><b>177</b><br><b>177</b><br><b>177</b><br><b>177</b><br><b>177</b><br><b>17</b> | Payments (number per year)<br>Time (hours per year)<br>Total tax and contribution<br>Postfiling index (0–100)<br>Latin America & Carr<br>Overall distance to fror<br>Getting credit (rank)<br>DTF score for getting cred<br>Strength of legal rights inn<br>Depth of credit informatio<br>Credit bureau coverage (9<br>Credit registry coverage (9<br>Credit registry coverage (9<br>Protecting minority inn<br>DTF score for protecting m<br>Extent of disclosure index<br>Extent of disclosure index<br>Extent of disclosure index<br>Extent of disclosure indexing and<br>Extent of shareholder right<br>Extent of comporate transp<br>Paying taxes (rank)<br>DTF score for paying taxes<br>Payments (number per year)<br>Total tax and contribution  |
| Time (days)<br>Cost (% of income per capita)<br>Registering property (rank)<br>DTF score for registering property (0–100)<br>Procedures (number)<br>Time (days)<br>Cost (% of property value)<br>Quality of land administration index (0–30)<br>BRAZIL<br>Ease of doing business rank (1–190)<br>Starting a business (rank)<br>DTF score for starting a business (0–100)<br>Procedures (number)<br>Time (days)<br>Cost (% of income per capita)<br>Minimum capital (% of income per capita)<br>DEaling with construction permits (0–100)<br>Procedures (number)<br>Time (days)<br>Cost (% of warehouse value)<br>Building quality control index (0–15)<br>Cetting electricity (rank)<br>DTF score for getting electricity (0–100)<br>Procedures (number)<br>Time (days)<br>Cost (% of income per capita)<br>Registering property (rank)<br>DTF score for getting reperty (nank)<br>DTF score for getting property (nank)<br>DTF score for getsing property (nank)<br>DTF score for getsing property (nank)<br>DTF score for getsing property (nank)<br>DTF score for megistering property (nank) | 77<br>283.8<br>0<br>81<br>65.45<br>4<br>27<br>5.1<br>10.0<br>125<br>176<br>65.05<br>11<br>79.5<br>5.0<br>0.0<br>170<br>49.83<br>19.2<br>434<br>0.8<br>9.0<br>45<br>82.46<br>4<br>4<br>64.4<br>54.5<br>5.4<br>131<br>52.60<br>13.6   | Payments (number per year)<br>Time (hours per year)<br>Total tax and contribution<br>Postfiling index (0–100)<br>Latin America & Cari<br>Overall distance to from<br>Getting credit (rank)<br>DTF score for getting credi<br>Strength of legal rights inc<br>Depth of credit information<br>Credit bureau coverage (%<br>Credit registry coverage (%<br>Protecting minority inv<br>DTF score for protecting m<br>Extent of disclosure indexx<br>Extent of disclosure indexx<br>Extent of disclosure indexx<br>Extent of disclosure index<br>Extent of disclosure index<br>Extent of disclosure indexx<br>Extent of disclosure index<br>Extent of disclosure index<br>Extent of corporate transp<br>Paying taxes (rank)<br>DTF score for paying taxes<br>Payments (number per year)<br>Total tax and contribution |

x

| Europe & Central Asia   |               | sier to do business X Change making it more diff<br>GNI per capita (US\$) | 4,880                     |
|---|---------------|---|---------------------------|
| Overall distance to frontier (DTF) score (0–100)  | 64.20         | Population  | 3,516,816                 |
| Getting credit (rank)   | 55            | Trading across borders (rank)   | 37                        |
| DTF score for getting credit (0–100)<br>Strength of legal rights index (0–12)                 | 65.00<br>7    | DTF score for trading across borders (0–100)<br>Time to export            | 91.87                     |
| Depth of credit information index (0–12)  | 6             | Documentary compliance (hours)  | 4                         |
| Credit bureau coverage (% of adults)  | 12.1          | Border compliance (hours)   | 5                         |
| Credit registry coverage (% of adults)  | 41.5          | Cost to export<br>Documentary compliance (US\$)                           | 92                        |
| Protecting minority investors (rank)  | 62            | Border compliance (US\$)  | 106                       |
| DTF score for protecting minority investors (0–100)   | 58.33         | Time to import  |                           |
| Extent of disclosure index (0–10)<br>Extent of director liability index (0–10)                | 3<br>6        | Documentary compliance (hours)<br>Border compliance (hours)               | 8                         |
| Ease of shareholder suits index (0–10)  | 5             | Cost to import  | 0                         |
| Extent of shareholder rights index (0–10)   | 8             | Documentary compliance (US\$)   | 97                        |
| Extent of ownership and control index (0–10)<br>Extent of corporate transparency index (0–10) | 6<br>7        | Border compliance (US\$)  | 109                       |
| Extent of corporate transparency index (0–10)   | /             | Enforcing contracts (rank)  | 71                        |
| Paying taxes (rank)   | 137           | DTF score for enforcing contracts (0–100)                                 | 59.67                     |
| DTF score for paying taxes (0–100)  | 60.43         | Time (days)   | 595                       |
| Payments (number per year)<br>Time (hours per year)   | 33<br>411     | Cost (% of claim)<br>Quality of judicial processes index (0–18)           | 36.0<br>10.5              |
| Total tax and contribution rate (% of profit)   | 23.7          | Quality of Judicial processes mack (or 10)                                | 10.5                      |
| Postfiling index (0–100)  | 47.68         | Resolving insolvency (rank)   | 40                        |
|   |               | DTF score for resolving insolvency (0–100)                                | 67.28                     |
|   |               | Time (years)<br>Cost (% of estate)  | 3.3<br>9.0                |
|   |               | Recovery rate (cents on the dollar)                                       | 37.9                      |
|   |               | Strength of insolvency framework index (0–16)                             | 15.0                      |
| Sub-Saharan Africa  |               | GNI per capita (US\$)   | 6,610                     |
| Overall distance to frontier (DTF) score (0–100)  | 64.94         | Population  | 2,250,260                 |
| Getting credit (rank)   | 77            | <ul> <li>Trading across borders (rank)</li> </ul>                         | 50                        |
| DTF score for getting credit (0–100)  | 55.00         | DTF score for trading across borders (0–100)                              | 86.65                     |
| Strength of legal rights index (0–12)<br>Depth of credit information index (0–8)              | 5<br>6        | Time to export<br>Documentary compliance (hours)                          | 18                        |
| Credit bureau coverage (% of adults)  | 54.0          | Border compliance (hours)   | 5                         |
| Credit registry coverage (% of adults)  | 0.0           | Cost to export  |                           |
| Protecting minority invectors (rank)  | 76            | Documentary compliance (US\$)<br>Border compliance (US\$)                 | 179<br>317                |
| Protecting minority investors (rank)<br>DTF score for protecting minority investors (0–100)   | 56.67         | Time to import  | 517                       |
| Extent of disclosure index (0–10)   | 7             | Documentary compliance (hours)  | 3                         |
| Extent of director liability index (0–10)   | 8             | Border compliance (hours)   | 4                         |
| Ease of shareholder suits index (0–10)<br>Extent of shareholder rights index (0–10)           | 3<br>6        | Cost to import<br>Documentary compliance (US\$)                           | 67                        |
| Extent of ownership and control index (0–10)  | 3             | Border compliance (US\$)  | 98                        |
| Extent of corporate transparency index (0–10)   | 7             |   |                           |
| Paying taxes (rank)   | 47            | Enforcing contracts (rank)<br>DTF score for enforcing contracts (0–100)   | 133<br>49,99              |
| DTF score for paying taxes (0–100)  | 80.01         | Time (days)   | 660                       |
| Payments (number per year)  | 34            | Cost (% of claim)   | 39.8                      |
| Time (hours per year)<br>Total tax and contribution rate (% of profit)                        | 120<br>25.1   | Quality of judicial processes index (0–18)                                | 7.0                       |
| Postfiling index (0–100)  | 82.70         | Resolving insolvency (rank)   | 79                        |
| 5   |               | DTF score for resolving insolvency (0-100)                                | 47.76                     |
|   |               | Time (years)  | 1.7                       |
|   |               | Cost (% of estate)<br>Recovery rate (cents on the dollar)                 | 18.0<br>65.5              |
|   |               | Strength of insolvency framework index (0–16)                             | 4.0                       |
| Latin America & Caribbean   |               | GNI per capita (US\$)   | 8,840                     |
| Overall distance to frontier (DTF) score (0–100)  | 56.45         | Population  | 207,652,865               |
| Getting credit (rank)   | 105           | Trading across borders (rank)   | 139                       |
| DTF score for getting credit (0–100)<br>Strength of legal rights index (0–12)                 | 45.00<br>2    | DTF score for trading across borders (0–100)<br>Time to export            | 59.78                     |
| Depth of credit information index (0–12)  | 7             | Documentary compliance (hours)  | 12                        |
| Credit bureau coverage (% of adults)  | 79.3          | Border compliance (hours)   | 49                        |
| Credit registry coverage (% of adults)  | 75.6          | Cost to export  | 226.4                     |
| Protecting minority investors (rank)  | 43            | Documentary compliance (US\$)<br>Border compliance (US\$)                 | 226.4<br>958.7            |
| DTF score for protecting minority investors (0–100)   | 63.33         | Time to import  | 550.7                     |
| Extent of disclosure index (0–10)   | 5             | Documentary compliance (hours)  | 48                        |
| Extent of director liability index (0–10)<br>Ease of shareholder suits index (0–10)           | 8<br>4        | Border compliance (hours)<br>Cost to import                               | 63.1                      |
| Extent of shareholder rights index (0–10)   | 4             | Documentary compliance (US\$)   | 106.9                     |
| Extent of ownership and control index (0–10)  | 6             | Border compliance (US\$)  | 969.6                     |
| Extent of corporate transparency index (0–10)   | 8             | Enforcing contracts (real)  | A7                        |
| Paying taxes (rank)   | 184           | Enforcing contracts (rank)<br>DTF score for enforcing contracts (0–100)   | 47<br>66.00               |
| DTF score for paying taxes (0–100)  | 32.97         | Time (days)   | 731                       |
| Payments (number per year)  | 9.6           | Cost (% of claim)   | 22.0                      |
| Time (hours per year)<br>Total tax and contribution rate (% of profit)                        | 1,958<br>68.4 | Quality of judicial processes index (0–18)                                | 13.1                      |
| rotar tax and contribution rate ( /o of profit)   |               | Resolving insolvency (rank)   | 80                        |
| Postfiling index (0–100)  | 7.80          |   |                           |
| Postfiling index (0–100)  | 7.80          | DTF score for resolving insolvency (0-100)                                | 47.46                     |
| Postfiling index (0–100)  | 7.80          | DTF score for resolving insolvency (0–100)<br>Time (years)                | <mark>47.46</mark><br>4.0 |
| Postfiling index (0–100)  | 7.80          | DTF score for resolving insolvency (0-100)                                | 47.46                     |

Note: Most indicator sets refer to a case scenario in the largest business city of an economy, though for 11 economies the data are a population-weighted average for the two largest business cities. For some indicators a result of "no practice" may be recorded for an economy; see the data notes for more details. In starting a business, procedures (number), time (days) and cost (% of income per capita) are calculated as the average of both men and women. For the postfiling index, a result of "not applicable" may be recorded for an economy.

| BRUNEI DARUSSALAM<br>ase of doing business rank (1–190)   | 56           |   | East Asia & Pacific<br>Overall distance to frontier (DTF) score (0–100)                     | 70.60             | GNI per capita (US\$)<br>Population   | 32,<br>423, |
|---|--------------|---|---|-------------------|---|-------------|
| tarting a business (rank)   | 58           |   | Getting credit (rank)   | 2                 | <ul> <li>Trading across borders (rank)</li> </ul>   |             |
| TF score for starting a business (0–100)  | 90.23        |   | DTF score for getting credit (0-100)  | 95.00             | DTF score for trading across borders (0-100)  | 5           |
| rocedures (number)  | 5.5          |   | Strength of legal rights index (0–12)   | 12                | Time to export  |             |
| me (days)<br>ost (% of income per capita)   | 12.5         |   | Depth of credit information index (0–8)<br>Credit bureau coverage (% of adults)             | 7                 | Documentary compliance (hours)  |             |
| inimum capital (% of income per capita)   | 1.1<br>0.0   |   | Credit registry coverage (% of adults)  | 0.0<br>71.9       | Border compliance (hours)<br>Cost to export   |             |
| minian capital (70 of meone per capita)   | 0.0          |   |   | 71.5              | Documentary compliance (US\$)   |             |
| ealing with construction permits (rank)   | 48           | V | Protecting minority investors (rank)  | 40                | Border compliance (US\$)  |             |
| F score for dealing with construction permits (0–100)   | 73.62        |   | DTF score for protecting minority investors (0–100)   | 65.00             | Time to import  |             |
| ocedures (number)<br>me (days)  | 20<br>83     |   | Extent of disclosure index (0–10)<br>Extent of director liability index (0–10)              | 4<br>8            | Documentary compliance (hours)<br>Border compliance (hours)                                       |             |
| ost (% of warehouse value)  | 1.8          |   | Ease of shareholder suits index (0–10)  | 8                 | Cost to import  |             |
| uilding quality control index (0–15)  | 12.0         |   | Extent of shareholder rights index (0–10)   | 7                 | Documentary compliance (US\$)   |             |
|   |              |   | Extent of ownership and control index (0–10)  | 4                 | Border compliance (US\$)  |             |
| etting electricity (rank)   | 24           |   | Extent of corporate transparency index (0–10)   | 8                 |   |             |
| IF score for getting electricity (0–100)<br>ocedures (number)   | 86.46<br>5   | ~ | Paying taxes (rank)   | 104               | <ul> <li>Enforcing contracts (rank)</li> <li>DTF score for enforcing contracts (0–100)</li> </ul> | 6           |
| me (days)   | 36           | • | DTF score for paying taxes (0–100)  | 69.41             | Time (days)   |             |
| ost (% of income per capita)  | 41.5         |   | Payments (number per year)  | 15                | Cost (% of claim)   |             |
| eliability of supply and transparency of tariffs index (0–8)  | 7            |   | Time (hours per year)   | 64.2              | Quality of judicial processes index (0–18)  |             |
| egistering property (rank)  | 136          |   | Total tax and contribution rate (% of profit)<br>Postfiling index (0–100)                   | 8.0<br>0.00       | Resolving insolvency (rank)   |             |
| IF score for registering property (0–100)   | 51.48        |   | Fostining index (0–100)   | 0.00              | DTF score for resolving insolvency (0–100)  | 5           |
| ocedures (number)   | 7            |   |   |                   | Time (years)  | -           |
| me (days)   | 298.5        |   |   |                   | Cost (% of estate)  |             |
| ost (% of property value)   | 0.6          |   |   |                   | Recovery rate (cents on the dollar)   |             |
| uality of land administration index (0–30)  | 18.0         |   |   |                   | Strength of insolvency framework index (0–16)   |             |
| ULGARIA   |              |   | Europe & Central Asia   |                   | GNI per capita (US\$)   | 7           |
| ise of doing business rank (1–190)  | 50           |   | Overall distance to frontier (DTF) score (0–100)  | 71.91             | Population  | 7,127       |
| arting a business (rank)  | 95           |   | Getting credit (rank)   | 42                | Trading across borders (rank)   |             |
| F score for starting a business (0–100)   | 85.37        |   | DTF score for getting credit (0–100)  | 70.00             | DTF score for trading across borders (0–100)  | (           |
| ocedures (number)<br>ne (days)  | 7<br>23      |   | Strength of legal rights index (0–12)<br>Depth of credit information index (0–8)            | 9<br>5            | Time to export<br>Documentary compliance (hours)  |             |
| ost (% of income per capita)  | 1.2          |   | Credit bureau coverage (% of adults)  | 0.0               | Border compliance (hours)   |             |
| nimum capital (% of income per capita)  | 0.0          |   | Credit registry coverage (% of adults)  | 74.3              | Cost to export  |             |
|   |              |   |   |                   | Documentary compliance (US\$)   |             |
| ealing with construction permits (rank)   | 51           |   | Protecting minority investors (rank)  | 24                | Border compliance (US\$)  |             |
| IF score for dealing with construction permits (0–100)<br>ocedures (number)                               | 73.35        |   | DTF score for protecting minority investors (0–100)<br>Extent of disclosure index (0–10)    | 70.00             | Time to import  |             |
| me (days)   | 18<br>97     |   | Extent of director liability index (0–10)   | 10<br>2           | Documentary compliance (hours)<br>Border compliance (hours)                                       |             |
| ost (% of warehouse value)  | 4.2          |   | Ease of shareholder suits index (0–10)  | 8                 | Cost to import  |             |
| uilding quality control index (0-15)  | 13.0         |   | Extent of shareholder rights index (0–10)   | 8                 | Documentary compliance (US\$)   |             |
|   |              |   | Extent of ownership and control index (0–10)  | 5                 | Border compliance (US\$)  |             |
| etting electricity (rank)<br>IF score for getting electricity (0–100)                                     | 141<br>54.80 |   | Extent of corporate transparency index (0–10)   | 9                 | Enforcing contracts (rank)  |             |
| ocedures (number)   | 54.00        |   | Paying taxes (rank)   | 90                | DTF score for enforcing contracts (0–100)   | (           |
| me (days)   | 262          |   | DTF score for paying taxes (0–100)  | 71.78             | Time (days)   |             |
| ost (% of income per capita)  | 468.4        |   | Payments (number per year)  | 14                | Cost (% of claim)   |             |
| eliability of supply and transparency of tariffs index (0–8)  | 6            |   | Time (hours per year)   | 453               | Quality of judicial processes index (0–18)  |             |
| egistering property (rank)  | 67           |   | Total tax and contribution rate (% of profit)<br>Postfiling index (0–100)                   | 27.1<br>69.30     | Resolving insolvency (rank)   |             |
| TF score for registering property (0–100)   | 69.30        |   | rostning mack (o 100)   | 05.50             | DTF score for resolving insolvency (0–100)  | 6           |
| ocedures (number)   | 8            |   |   |                   | Time (years)  |             |
| me (days)   | 19           |   |   |                   | Cost (% of estate)  |             |
| ost (% of property value)   | 2.9          |   |   |                   | Recovery rate (cents on the dollar)   |             |
| uality of land administration index (0–30)  | 19.0         |   |   |                   | Strength of insolvency framework index (0–16)   |             |
|   | 148          |   | Sub-Saharan Africa<br>Overall distance to frontier (DTF) score (0–100)                      | 51.54             | GNI per capita (US\$) Population  | 18,646      |
| se of doing business rank (1–190)   | 148          |   |   |                   |   | 18,040      |
| arting a business (rank)  | 74           | ~ | Getting credit (rank)   | 142               | Trading across borders (rank)   |             |
| F score for starting a business (0–100)<br>ocedures (number)  | 88.17<br>3   |   | DTF score for getting credit (0–100)<br>Strength of legal rights index (0–12)               | <u>30.00</u><br>6 | DTF score for trading across borders (0–100)<br>Time to export                                    |             |
| ne (days)   | 13           |   | Depth of credit information index (0–12)  | 0                 | Documentary compliance (hours)  |             |
| ist (% of income per capita)  | 42.6         |   | Credit bureau coverage (% of adults)  | 0.3               | Border compliance (hours)   |             |
| nimum capital (% of income per capita)  | 6.7          |   | Credit registry coverage (% of adults)  | 0.4               | Cost to export  |             |
| - l'a a suith a subtraction a succite (sucl)  | 50           |   | Proto dina minorita incastana (mal)   | 140               | Documentary compliance (US\$)   |             |
| ealing with construction permits (rank)<br>F score for dealing with construction permits (0–100)          | 53<br>73.20  |   | Protecting minority investors (rank)<br>DTF score for protecting minority investors (0–100) | 146<br>40.00      | Border compliance (US\$)<br>Time to import  |             |
| ocedures (number)   | 14           |   | Extent of disclosure index (0–10)   | 40.00             | Documentary compliance (hours)  |             |
| ne (days)   | 121          |   | Extent of director liability index (0-10)   | 1                 | Border compliance (hours)   |             |
| ost (% of warehouse value)  | 4.8          |   | Ease of shareholder suits index (0–10)  | 5                 | Cost to import  |             |
| ilding quality control index (0–15)   | 12.0         |   | Extent of shareholder rights index (0–10)<br>Extent of ownership and control index (0–10)   | 4<br>3            | Documentary compliance (US\$)<br>Border compliance (US\$)   |             |
| etting electricity (rank)   | 179          |   | Extent of corporate transparency index (0–10)   | 3<br>4            | Border compliance (039)   |             |
| F score for getting electricity (0–100)   | 29.42        |   |   |                   | Enforcing contracts (rank)  |             |
| ocedures (number)   | 4            |   | Paying taxes (rank)   | 153               | DTF score for enforcing contracts (0–100)   | 4           |
| ne (days)<br>ost (% of income per capita)   | 169          |   | DTF score for paying taxes (0–100)  | 55.89             | Time (days)<br>Cost (% of claim)  |             |
| ost (% of income per capita)<br>eliability of supply and transparency of tariffs index (0—8)              | 9,438.4<br>0 |   | Payments (number per year)<br>Time (hours per year)   | 45<br>270         | Cost (% of claim)<br>Quality of judicial processes index (0–18)                                   |             |
|   | 0            |   | Total tax and contribution rate (% of profit)   | 41.3              | County of judicial processes match (0 - 10)   |             |
|   | 140          |   | Postfiling index (0–100)  | 49.31             | Resolving insolvency (rank)   |             |
|   |              |   |   |                   | DTF   | 4           |
| F score for registering property (0–100)  | 50.44        |   |   |                   | DTF score for resolving insolvency (0–100)  |             |
| egistering property (rank)<br>IF score for registering property (0–100)<br>ocedures (number)<br>mo (dave) | 50.44<br>4   |   |   |                   | Time (years)  |             |
| F score for registering property (0–100)  | 50.44        |   |   |                   |   |             |

280

164

120

59

150

136

180

154

1,025

444

150

832 38.6

7.0

144 30.71 5.0 30.0 7.7 8.5

2,970

107

24

72

125

780

24

60

125

588

43 66.69

425

19.8

8.5

168

0.00 no practice , no practice 0.0 0.0

1,140

108

132

100

375

132

120 240

179

483 103.4

5.0

74 48.25 6.0 18.0

14.2

13.0

Strength of insolvency framework index (0-16)

32.67

8

48

67.28

15,762,370

67.41

539,560

45.74

47.02

10,524,117

 Reform making it easier to do business X Change making it more difficult to do business

| BURUNDI   | 164   | Sub-Saharan Af<br>Overall distance to  |
|---|---|--|
| Ease of doing business rank (1–190)   | 164   | Overall distance to  |
| Starting a business (rank)  | 42  | Getting credit (ran  |
| DTF score for starting a business (0–100)<br>Procedures (number)  | 91.94<br>3  | DTF score for getting<br>Strength of legal right   |
| Time (days)   | 4   | Depth of credit infor  |
| Cost (% of income per capita)   | 33.9  | Credit bureau covera   |
| Minimum capital (% of income per capita)  | 0.0   | Credit registry covera   |
| Dealing with construction permits (rank)  | 168   | Protecting minori  |
| DTF score for dealing with construction permits (0–100)   | 51.16   | DTF score for protect  |
| Procedures (number)<br>Time (days)  | 15<br>70  | Extent of disclosure i<br>Extent of director lia   |
| Cost (% of warehouse value)   | 12.5  | Ease of shareholder  |
| Building quality control index (0–15)   | 3.0<br>182  | Extent of shareholde<br>Extent of ownership<br>Extent of corporate t   |
| Getting electricity (rank)<br>DTF score for getting electricity (0–100)   | 26.45   | Extent of corporate i  |
| Procedures (number)   | 5   | Paying taxes (rank)  |
| Time (days)   | 158   | DTF score for paying   |
| Cost (% of income per capita)<br>Reliability of supply and transparency of tariffs index (0–8)  | 15,517.3<br>0   | Payments (number p<br>Time (hours per year<br>Total tax and contrib  |
| Registering property (rank)   | 95  | Postfiling index (0–1  |
| DTF score for registering property (0–100)  | 62.54   |  |
| Procedures (number)   | 5<br>23   |  |
| Time (days)<br>Cost (% of property value)   | 3.1   |  |
| Quality of land administration index (0–30)   | 4.5   |  |
| CABO VERDE<br>Ease of doing business rank (1–190)   | 127   | Sub-Saharan Af<br>Overall distance to  |
| Starting a business (rank)  | 98  | Getting credit (ran  |
| DTF score for starting a business (0–100)   | 85.14   | DTF score for getting  |
| Procedures (number)   | 8   | Strength of legal righ   |
| Time (days)   | 11  | Depth of credit infor  |
| Cost (% of income per capita)<br>Minimum capital (% of income per capita)   | 15.4<br>0.0   | Credit bureau covera<br>Credit registry covera   |
|   | 67  |  |
| Dealing with construction permits (rank)<br>DTF score for dealing with construction permits (0–100)   | 67<br>71.25   | Protecting minori<br>DTF score for protect   |
| Procedures (number)   | 16  | Extent of disclosure i   |
| Time (days)   | 107   | Extent of director lial  |
| Cost (% of warehouse value)<br>Building quality control index (0—15)  | 4.2<br>11.0   | Ease of shareholder<br>Extent of shareholde<br>Extent of ownership   |
| Getting electricity (rank)  | 145   | Extent of corporate t  |
| DTF score for getting electricity (0–100)   | 53.47   |  |
| Procedures (number)<br>Time (days)  | 7<br>88   | Paying taxes (rank)<br>DTF score for paying  |
| Cost (% of income per capita)   | 1,136.3   | Payments (number p   |
| Reliability of supply and transparency of tariffs index (0-8)   | 2   | Time (hours per year   |
| Registering property (rank)   | 71  | Total tax and contrib<br>Postfiling index (0–1   |
| DTF score for registering property (0–100)  | 66.57   | rostning index (0-1  |
| Procedures (number)   | 6   |  |
| Time (days)   | 22  |  |
| Cost (% of property value)<br>Quality of land administration index (0–30)   | 2.3<br>10.0   |  |
| CAMBODIA  | 10.0  | East Asia & Paci   |
| Ease of doing business rank (1–190)   | 135   | Overall distance to  |
| Starting a business (rank)  | 183   | Getting credit (ran  |
| DTF score for starting a business (0–100)   | 51.91   | DTF score for getting  |
| Procedures (number)   | 9<br>99   | Strength of legal righ   |
| Time (days)<br>Cost (% of income per capita)  | 51.3  | Depth of credit infor<br>Credit bureau covera  |
|   | 82.5  | Credit registry covera   |
| Minimum capital (% of income per capita)  |   | Protecting minori  |
|   | 179   |  |
|   | 179<br>41.73  | DTF score for protect  |
| Dealing with construction permits (rank)<br>DTF score for dealing with construction permits (0–100)<br>Procedures (number)  | 41.73<br>20   | Extent of disclosure   |
| Dealing with construction permits (rank)<br>DTF score for dealing with construction permits (0–100)<br>Procedures (number)<br>Time (days)   | 41.73<br>20<br>652  | Extent of disclosure i<br>Extent of director lial  |
| Dealing with construction permits (rank)<br>DTF score for dealing with construction permits (0–100)<br>Procedures (number)<br>Time (days)<br>Cost (% of warehouse value)  | 41.73<br>20   | Extent of disclosure<br>Extent of director lia<br>Ease of shareholder<br>Extent of shareholde  |
| Dealing with construction permits (rank)<br>DTF score for dealing with construction permits (0–100)<br>Procedures (number)<br>Time (days)<br>Cost (% of warehouse value)<br>Building quality control index (0–15)<br>Getting electricity (rank)   | 41.73<br>20<br>652<br>5.3<br>8.0<br>137   | Extent of disclosure<br>Extent of director lia<br>Ease of shareholder<br>Extent of shareholde<br>Extent of ownership   |
| Dealing with construction permits (rank)<br>DTF score for dealing with construction permits (0–100)<br>Procedures (number)<br>Time (days)<br>Cost (% of warehouse value)<br>Building quality control index (0–15)<br>Getting electricity (rank)<br>DTF score for getting electricity (0–100)  | 41.73<br>20<br>652<br>5.3<br>8.0<br>137<br>56.56  | Extent of disclosure<br>Extent of director lia<br>Ease of shareholder<br>Extent of shareholde<br>Extent of ownership<br>Extent of corporate t  |
| Dealing with construction permits (rank)<br>DTF score for dealing with construction permits (0–100)<br>Procedures (number)<br>Time (days)<br>Cost (% of warehouse value)<br>Building quality control index (0–15)<br>Getting electricity (rank)<br>DTF score for getting electricity (0–100)<br>Procedures (number)   | 41.73<br>20<br>652<br>5.3<br>8.0<br>137   | Extent of disclosure<br>Extent of director lia<br>Ease of shareholder<br>Extent of shareholde<br>Extent of ownership<br>Extent of corporate t<br>Paying taxes (rank  |
| Dealing with construction permits (rank)<br>DTF score for dealing with construction permits (0–100)<br>Procedures (number)<br>Time (days)<br>Cost (% of warehouse value)<br>Building quality control index (0–15)<br>Getting electricity (rank)<br>DTF score for getting electricity (0–100)<br>Procedures (number)<br>Time (days)<br>Cost (% of income per capita)   | 41.73<br>20<br>652<br>5.3<br>8.0<br>137<br>56.56<br>4   | Extent of disclosure<br>Extent of director lia<br>Ease of shareholder<br>Extent of shareholde<br>Extent of ownership<br>Extent of corporate t<br>Paying taxes (rank<br>DTF score for paying<br>Payments (number p  |
| Dealing with construction permits (rank)<br>DTF score for dealing with construction permits (0–100)<br>Procedures (number)<br>Time (days)<br>Cost (% of warehouse value)<br>Building quality control index (0–15)<br>Getting electricity (rank)<br>DTF score for getting electricity (0–100)<br>Procedures (number)<br>Time (days)<br>Cost (% of income per capita)   | 41.73<br>20<br>652<br>5.3<br>8.0<br>137<br>56.56<br>4<br>179                                      | Extent of disclosure<br>Extent of director lial<br>Ease of shareholder<br>Extent of shareholder<br>Extent of shareholde<br>Extent of corporate t<br>Paying taxes (rank<br>DTF score for paying<br>Payments (number p<br>Time (hours per year   |
| Dealing with construction permits (rank)<br>DTF score for dealing with construction permits (0–100)<br>Procedures (number)<br>Time (days)<br>Cost (% of warehouse value)<br>Building quality control index (0–15)<br>Getting electricity (rank)<br>DTF score for getting electricity (0–100)<br>Procedures (number)<br>Time (days)<br>Cost (% of income per capita)<br>Reliability of supply and transparency of tariffs index (0–8)<br>Registering property (rank)   | 41.73<br>20<br>652<br>5.3<br>8.0<br>137<br>56.56<br>4<br>179<br>1,993.2<br>3<br>123               | Extent of disclosure i<br>Extent of director lial<br>Ease of shareholder<br>Extent of shareholde<br>Extent of corporate t<br>Paying taxes (rank<br>DTF score for paying<br>Payments (number p  |
| Dealing with construction permits (rank)<br>DTF score for dealing with construction permits (0–100)<br>Procedures (number)<br>Time (days)<br>Cost (% of warehouse value)<br>Building quality control index (0–15)<br>Getting electricity (rank)<br>DTF score for getting electricity (0–100)<br>Procedures (number)<br>Time (days)<br>Cost (% of income per capita)<br>Reliability of supply and transparency of tariffs index (0–8)<br>Registering property (rank)<br>DTF score for registering property (0–100)   | 41.73<br>20<br>652<br>5.3<br>8.0<br>137<br>56.56<br>4<br>179<br>1,993.2<br>3<br>123<br>55.00      | Extent of disclosure i<br>Extent of director lial<br>Ease of shareholder<br>Extent of shareholder<br>Extent of shareholde<br>Extent of ownership<br>Extent of corporate t<br>Paying taxes (rank<br>DTF score for paying<br>Payments (number p<br>Time (hours per year<br>Total tax and contrib |
| Dealing with construction permits (rank)<br>DTF score for dealing with construction permits (0–100)<br>Procedures (number)<br>Time (days)<br>Cost (% of warehouse value)<br>Building quality control index (0–15)<br>Building quality control index (0–15)<br><b>Getting electricity</b> (rank)<br>DTF score for getting electricity (0–100)<br>Procedures (number)<br>Time (days)<br>Cost (% of income per capita)<br>Reliability of supply and transparency of tariffs index (0–8)<br><b>Registering property</b> (rank)<br>DTF score for registering property (0–100)<br>Procedures (number) | 41.73<br>20<br>652<br>5.3<br>8.0<br>137<br>56.56<br>4<br>179<br>1,993.2<br>3<br>123               | Extent of disclosure i<br>Extent of director lial<br>Ease of shareholder<br>Extent of shareholder<br>Extent of shareholde<br>Extent of ownership<br>Extent of corporate t<br>Paying taxes (rank<br>DTF score for paying<br>Payments (number p<br>Time (hours per year<br>Total tax and contrib |
| Dealing with construction permits (rank)         DTF score for dealing with construction permits (0–100)         Procedures (number)         Time (days)         Cost (% of warehouse value)         Building quality control index (0–15)         Getting electricity (rank)         DTF score for getting electricity (0–100)         Procedures (number)         Time (days)         Cost (% of income per capita)         Reliability of supply and transparency of tariffs index (0–8)         Registering property (rank)         DTF score for registering property (0–100)              | 41.73<br>20<br>652<br>5.3<br>8.0<br>137<br>56.56<br>4<br>179<br>1,993.2<br>3<br>123<br>55.00<br>7 | Extent of disclosure i<br>Extent of director lial<br>Ease of shareholder<br>Extent of shareholder<br>Extent of shareholde<br>Extent of ownership<br>Extent of corporate t<br>Paying taxes (rank<br>DTF score for paying<br>Payments (number p<br>Time (hours per year<br>Total tax and contrib |

| -Saharan Africa<br>all distance to frontier (DTF) score (0–100)                    | 46.92         | GNI per capita (US\$)<br>Population   |
|--|---------------|---|
| ing credit (rank)  | 177           | Trading across borders (rank)   |
| core for getting credit (0–100)  | 10.00         | DTF score for trading across borders (0–100)  |
| gth of legal rights index (0–12)   | 2<br>0        | Time to export  |
| n of credit information index (0–8)<br>t bureau coverage (% of adults)             | 0.0           | Documentary compliance (hours)<br>Border compliance (hours)   |
| t registry coverage (% of adults)  | 4.6           | Cost to export  |
|  | 422           | Documentary compliance (US\$)   |
| ecting minority investors (rank)<br>core for protecting minority investors (0–100) | 132<br>43.33  | Border compliance (US\$)<br>Time to import  |
| t of disclosure index (0–10)   | 8             | Documentary compliance (hours)  |
| t of director liability index (0–10)   | 7             | Border compliance (hours)   |
| of shareholder suits index (0–10)  | 2             | Cost to import  |
| t of shareholder rights index (0–10)<br>t of ownership and control index (0–10)    | 6<br>1        | Documentary compliance (US\$)<br>Border compliance (US\$)   |
| t of corporate transparency index (0–10)   | 2             | boraci compilance (65\$)  |
|  | 120           | Enforcing contracts (rank)  |
| ng taxes (rank)<br>core for paying taxes (0–100)                                   | 138<br>60.34  | DTF score for enforcing contracts (0–100)<br>Time (days)  |
| ents (number per year)   | 25            | Cost (% of claim)   |
| (hours per year)   | 232           | Quality of judicial processes index (0–18)  |
| tax and contribution rate (% of profit)<br>ling index (0–100)                      | 41.5<br>28.21 | Resolving insolvency (rank)   |
| ing index (0-100)  | 20.21         | DTF score for resolving insolvency (0–100)  |
|  |               | Time (years)  |
|  |               | Cost (% of estate)  |
|  |               | Recovery rate (cents on the dollar)   |
|  |               | Strength of insolvency framework index (0–16)   |
| -Saharan Africa<br>all distance to frontier (DTF) score (0–100)                    | 56.24         | GNI per capita (US\$) Population  |
|  |               | · ·   |
| ing credit (rank)  | 122<br>40.00  | <ul> <li>Trading across borders (rank)</li> <li>DTF score for trading across borders (0–100)</li> </ul> |
| core for getting credit (0–100)<br>gth of legal rights index (0–12)                | 40.00         | Time to export  |
| of credit information index (0–8)  | 6             | Documentary compliance (hours)  |
| t bureau coverage (% of adults)  | 0.0           | Border compliance (hours)   |
| t registry coverage (% of adults)  | 19.6          | Cost to export<br>Documentary compliance (US\$)   |
| ecting minority investors (rank)   | 164           | Border compliance (US\$)  |
| core for protecting minority investors (0–100)                                     | 36.67         | Time to import  |
| t of disclosure index (0–10)<br>t of director liability index (0–10)               | 1<br>5        | Documentary compliance (hours)  |
| of shareholder suits index (0–10)  | 6             | Border compliance (hours)<br>Cost to import   |
| t of shareholder rights index (0–10)   | 3             | Documentary compliance (US\$)   |
| t of ownership and control index (0–10)  | 5             | Border compliance (US\$)  |
| t of corporate transparency index (0–10)   | 2             | Enforcing contracts (rank)  |
| ng taxes (rank)  | 75            | DTF score for enforcing contracts (0–100)   |
| core for paying taxes (0-100)  | 75.15         | Time (days)   |
| ents (number per year)<br>(hours per year)   | 30<br>180     | Cost (% of claim)<br>Quality of judicial processes index (0–18)   |
| tax and contribution rate (% of profit)  | 36.6          | Quality of Judicial processes muck (0-16)   |
| ling index (0–100)   | 80.65         | <ul> <li>Resolving insolvency (rank)</li> </ul>   |
|  |               | DTF score for resolving insolvency (0–100)  |
|  |               | Time (years)<br>Cost (% of estate)  |
|  |               | Recovery rate (cents on the dollar)   |
|  |               | Strength of insolvency framework index (0–16)   |
| Asia & Pacific   |               | GNI per capita (US\$)   |
| all distance to frontier (DTF) score (0–100)                                       | 54.47         | Population  |
| ing credit (rank)  | 20            | Trading across borders (rank)   |
| core for getting credit (0–100)  | 80.00<br>10   | DTF score for trading across borders (0–100)<br>Time to export  |
| gth of legal rights index (0–12)<br>n of credit information index (0–8)            | 6             | Documentary compliance (hours)  |
| t bureau coverage (% of adults)  | 49.9          | Border compliance (hours)   |
| t registry coverage (% of adults)  | 0.0           | Cost to export  |
| ecting minority investors (rank)   | 108           | Documentary compliance (US\$)<br>Border compliance (US\$)   |
| core for protecting minority investors (0–100)                                     | 50.00         | Time to import  |
| t of disclosure index (0–10)   | 6             | Documentary compliance (hours)  |
| t of director liability index (0–10)<br>of shareholder suits index (0–10)          | 10<br>4       | Border compliance (hours)<br>Cost to import   |
| t of shareholder rights index (0–10)   | 4             | Documentary compliance (US\$)   |
| t of ownership and control index (0–10)  | 3             | Border compliance (US\$)  |
| t of corporate transparency index (0–10)   | 6             | Fuference entry to (mal)  |
| ng taxes (rank)  | 136           | Enforcing contracts (rank)<br>DTF score for enforcing contracts (0–100)                                 |
| core for paying taxes (0–100)  | 61.28         | Time (days)   |
| ents (number per year)   | 40            | Cost (% of claim)   |
| (hours per year)<br>tax and contribution rate (% of profit)                        | 173<br>21.7   | Quality of judicial processes index (0–18)  |
| ling index (0–100)   | 21.7          | Resolving insolvency (rank)   |
| - · ·  |               | DTF score for resolving insolvency (0-100)  |
|  |               | Time (years)  |
|  |               | Cost (% of estate)<br>Recovery rate (cents on the dollar)   |
|  |               | Strength of insolvency framework index (0–16)   |

Note: Most indicator sets refer to a case scenario in the largest business city of an economy, though for 11 economies the data are a population-weighted average for the two largest business cities. For some indicators a result of "no practice" may be recorded for an economy; see the data notes for more details. In starting a business, procedures (number), time (days) and cost (% of income per capita) are calculated as the average of both men and women. For the postfiling index, a result of "not applicable" may be recorded for an economy.

| CAMEROON<br>Ease of doing business rank (1–190)  | 163                                | Sub-Saharan Africa<br>Overall distance to frontier (DTF) score (0–100)                    | 47.23       | GNI per capita (US\$) Population  | 1,<br>23,439, |
|--|------------------------------------|---|-------------|---|---------------|
| Starting a business (rank)   |                                    | ✓ Getting credit (rank)   | 68          | Trading across borders (rank)   | ,,            |
| DTF score for starting a business (0–100)  | 82.39                              | DTF score for getting credit (0–100)  | 60.00       | DTF score for trading across borders (0–100)  | 15            |
| Procedures (number)  | 6.5                                | Strength of legal rights index (0–12)   | 6           | Time to export  |               |
| Time (days)  | 16.5                               | Depth of credit information index (0–8)   | 6           | Documentary compliance (hours)  |               |
| Cost (% of income per capita)  | 35.7                               | Credit bureau coverage (% of adults)  | 0.0         | Border compliance (hours)   |               |
| Minimum capital (% of income per capita)   | 16.6                               | Credit registry coverage (% of adults)  | 8.0         | Cost to export<br>Documentary compliance (US\$)   |               |
| Dealing with construction permits (rank)   | 140                                | Protecting minority investors (rank)  | 138         | Border compliance (US\$)  |               |
| DTF score for dealing with construction permits (0–100)  | 59.74                              | DTF score for protecting minority investors (0–100)                                       | 41.67       | Time to import  |               |
| Procedures (number)  | 15                                 | Extent of disclosure index (0–10)   | 7           | Documentary compliance (hours)  |               |
| Time (days)  | 135                                | Extent of director liability index (0–10)   | 1           | Border compliance (hours)   |               |
| Cost (% of warehouse value)  | 15.3                               | Ease of shareholder suits index $(0-10)$  | 6           | Cost to import  |               |
| Building quality control index (0–15)  | 13.0                               | Extent of shareholder rights index (0–10)<br>Extent of ownership and control index (0–10) | 4           | Documentary compliance (US\$)<br>Border compliance (US\$)                                 | 1             |
| Getting electricity (rank)   | 121                                | Extent of corporate transparency index (0–10)   | 4           | border compliance (03\$)  | 1             |
| DTF score for getting electricity (0–100)  | 60.35                              |   |             | Enforcing contracts (rank)  |               |
| Procedures (number)  | 4                                  | Paying taxes (rank)   | 183         | DTF score for enforcing contracts (0–100)   | 4             |
| Time (days)  | 64                                 | DTF score for paying taxes (0–100)  | 36.34       | Time (days)   |               |
| Cost (% of income per capita)  | 1,776.9                            | Payments (number per year)  | 44          | Cost (% of claim)   |               |
| Reliability of supply and transparency of tariffs index (0–8)  | 0                                  | Time (hours per year)<br>Total tax and contribution rate (% of profit)                    | 624<br>57.7 | Quality of judicial processes index (0–18)  |               |
| Registering property (rank)  | 176                                | Postfiling index (0–100)  | 49.31       | Resolving insolvency (rank)   |               |
| DTF score for registering property (0–100)   | 37.33                              | rostning mack (or roo)  | 15151       | DTF score for resolving insolvency (0–100)  | 3             |
| Procedures (number)  | 5                                  |   |             | Time (years)  |               |
| lime (days)  | 86                                 |   |             | Cost (% of estate)  |               |
| Cost (% of property value)   | 19.0                               |   |             | Recovery rate (cents on the dollar)   |               |
| Quality of land administration index (0–30)  | 7.0                                |   |             | Strength of insolvency framework index (0–16)   |               |
| CANADA<br>Ease of doing business rank (1–190)  | 18                                 | OECD high income  | 79.29       | GNI per capita (US\$)   | 43,<br>36,286 |
|  |                                    | Overall distance to frontier (DTF) score (0–100)  |             | Population  | 30,200        |
| Starting a business (rank)   | 2                                  | Getting credit (rank)   | 12          | Trading across borders (rank)   |               |
| DTF score for starting a business (0–100) Procedures (number)  | 98.23<br>2                         | DTF score for getting credit (0–100)<br>Strength of legal rights index (0–12)             | 85.00<br>9  | DTF score for trading across borders (0–100)<br>Time to export                            | 8             |
| ime (davs)   | 1.5                                | Depth of credit information index (0–12)  | 8           | Documentary compliance (hours)  |               |
| Cost (% of income per capita)  | 0.4                                | Credit bureau coverage (% of adults)  | 100.0       | Border compliance (hours)   |               |
| Minimum capital (% of income per capita)   | 0.0                                | Credit registry coverage (% of adults)  | 0.0         | Cost to export  |               |
|  |                                    |   |             | Documentary compliance (US\$)   |               |
| Dealing with construction permits (rank)   | 54                                 | Protecting minority investors (rank)  | 8           | Border compliance (US\$)  |               |
| DTF score for dealing with construction permits (0–100)  | 72.87                              | DTF score for protecting minority investors (0–100)                                       | 78.33       | Time to import  |               |
| Procedures (number)<br>Fime (days)   | 12<br>249                          | Extent of disclosure index (0–10)<br>Extent of director liability index (0–10)            | 8<br>9      | Documentary compliance (hours)<br>Border compliance (hours)                               |               |
| Cost (% of warehouse value)  | 1.9                                | Ease of shareholder suits index (0–10)  | 9           | Cost to import  |               |
| Building quality control index (0–15)  | 14.0                               | Extent of shareholder rights index (0–10)   | 6           | Documentary compliance (US\$)   |               |
|  |                                    | Extent of ownership and control index (0-10)  | 7           | Border compliance (US\$)  |               |
| Getting electricity (rank)   | 105                                | Extent of corporate transparency index (0–10)   | 8           |   |               |
| DTF score for getting electricity (0–100)<br>Procedures (number)   | 66.89<br>7                         | Paying taxes (rank)   | 16          | Enforcing contracts (rank)<br>DTF score for enforcing contracts (0–100)                   | 5             |
| Time (days)  | 137                                | DTF score for paying taxes (0–100)  | 88.05       | Time (days)   | 3             |
| Cost (% of income per capita)  | 125.3                              | Payments (number per year)  | 8           | Cost (% of claim)   |               |
| Reliability of supply and transparency of tariffs index (0-8)  | 7                                  | Time (hours per year)   | 131         | Quality of judicial processes index (0–18)  |               |
|  |                                    | Total tax and contribution rate (% of profit)   | 20.9        |   |               |
| Registering property (rank)  | 33                                 | Postfiling index (0–100)  | 73.23       | Resolving insolvency (rank)   | 0             |
| DTF score for registering property (0–100)<br>Procedures (number)  | 79.31<br>5                         |   |             | DTF score for resolving insolvency (0–100)<br>Time (years)                                | 8             |
| lime (days)  | 4                                  |   |             | Cost (% of estate)  |               |
| Cost (% of property value)   | 2.9                                |   |             | Recovery rate (cents on the dollar)   |               |
| Quality of land administration index (0–30)  | 21.5                               |   |             | Strength of insolvency framework index (0–16)   |               |
| CENTRAL AFRICAN REPUBLIC   |                                    | Sub-Saharan Africa  |             | GNI per capita (US\$)   |               |
| Ease of doing business rank (1–190)  | 184                                | Overall distance to frontier (DTF) score (0–100)  | 34.86       | Population  | 4,594         |
| tarting a business (rank)  | 188                                | Getting credit (rank)   | 142         | Trading across borders (rank)   |               |
| TF score for starting a business (0–100)   | 37.02                              | DTF score for getting credit (0–100)  | 30.00       | DTF score for trading across borders (0-100)  | 5             |
| rocedures (number)   | 10                                 | Strength of legal rights index (0–12)   | 6           | Time to export  |               |
| ime (days)   | 22                                 | Depth of credit information index (0–8)   | 0           | Documentary compliance (hours)  |               |
| Cost (% of income per capita)  | 154.7                              | Credit bureau coverage (% of adults)  | 0.0         | Border compliance (hours)   |               |
| Iinimum capital (% of income per capita)   | 446.7                              | Credit registry coverage (% of adults)  | 3.3         | Cost to export<br>Documentary compliance (US\$)   |               |
| Dealing with construction permits (rank)   | 180                                | Protecting minority investors (rank)  | 146         | Border compliance (US\$)  |               |
| DTF score for dealing with construction permits (0–100)  | 38.86                              | DTF score for protecting minority investors (0–100)                                       | 40.00       | Time to import  |               |
| Procedures (number)  | 16                                 | Extent of disclosure index (0-10)   | 7           | Documentary compliance (hours)  |               |
| ïme (days)   | 219                                | Extent of director liability index (0–10)   | 1           | Border compliance (hours)   |               |
| Cost (% of warehouse value)  | 17.0                               | Ease of shareholder suits index (0–10)  | 5           | Cost to import  |               |
| Building quality control index (0–15)  | 6.0                                | Extent of shareholder rights index (0–10)<br>Extent of ownership and control index (0–10) | 4<br>3      | Documentary compliance (US\$)<br>Border compliance (US\$)                                 |               |
| Getting electricity (rank)   | 183                                | Extent of corporate transparency index (0–10)   | 4           | border compliance (054)   |               |
|  | 24.64                              |   |             | Enforcing contracts (rank)  |               |
| DTF score for getting electricity (0–100)  | 7                                  | Paying taxes (rank)   | 187         | DTF score for enforcing contracts (0–100)   | 3             |
| Procedures (number)  | 98                                 | DTF score for paying taxes (0–100)  | 18.89       | Time (days)   |               |
| DTF score for getting electricity (0–100)<br>Procedures (number)<br>Time (days)  |                                    | Payments (number per year)  | 56<br>483   | Cost (% of claim)   |               |
| Procedures (number)<br>Fime (days)<br>Cost (% of income per capita)  | 12,688.1                           |   |             | Quality of judicial processes index (0–18)  |               |
| Procedures (number)<br>Time (days)<br>Cost (% of income per capita)  |                                    | Time (hours per year)   |             |   |               |
| Procedures (number)<br>Time (days)<br>Cost (% of income per capita)<br>Reliability of supply and transparency of tariffs index (0–8)   | 12,688.1<br>0                      | Time (hours per year)<br>Total tax and contribution rate (% of profit)                    | 73.3        |   |               |
| Procedures (number)<br>Time (days)<br>Cost (% of income per capita)<br>Reliability of supply and transparency of tariffs index (0–8)<br>Registering property (rank)  | 12,688.1                           | Time (hours per year)   |             | Resolving insolvency (rank)   | 2             |
| Procedures (number)  | 12,688.1<br>0<br>169<br>41.92<br>5 | Time (hours per year)<br>Total tax and contribution rate (% of profit)                    | 73.3        | Resolving insolvency (rank)<br>DTF score for resolving insolvency (0–100)<br>Time (years) | 2             |
| Procedures (number)<br>Time (days)<br>Cost (% of income per capita)<br>Reliability of supply and transparency of tariffs index (0–8)<br><b>Registering property</b> (rank)<br>DTF score for registering property (0–100) | 12,688.1<br>0<br>169<br>41.92      | Time (hours per year)<br>Total tax and contribution rate (% of profit)                    | 73.3        | Resolving insolvency (rank)<br>DTF score for resolving insolvency (0–100)                 | 2             |

✓ Reform making it easier to do business
★ Change making it more difficult to do business

| CHAD  | 180            |      |
|---|----------------|------|
| Ease of doing business rank (1–190)   |                |      |
| Starting a business (rank)<br>DTF score for starting a business (0–100)                             | 185<br>50.26   |      |
| Procedures (number)<br>Time (days)  | 9<br>60        |      |
| Cost (% of income per capita)<br>Minimum capital (% of income per capita)                           | 171.3<br>25.8  |      |
| Dealing with construction permits (rank)  | 153            |      |
| DTF score for dealing with construction permits (0–100)   | 56.79<br>13    |      |
| Procedures (number)<br>Time (days)  | 226            |      |
| Cost (% of warehouse value)<br>Building quality control index (0–15)                                | 12.0<br>11.5   |      |
| Getting electricity (rank)  | 177            |      |
| DTF score for getting electricity (0–100)<br>Procedures (number)                                    | 32.17<br>6     |      |
| Time (days)   | 67             |      |
| Cost (% of income per capita)<br>Reliability of supply and transparency of tariffs index (0–8)      | 9,821.1<br>0   |      |
| Registering property (rank)   | 159            |      |
| DTF score for registering property (0–100)  | 44.67          |      |
| Procedures (number)<br>Time (days)  | 6<br>44        |      |
| Cost (% of property value)<br>Quality of land administration index (0–30)                           | 12.9<br>8.0    |      |
| CHILE   |                |      |
| Ease of doing business rank (1–190)   | 55             |      |
| Starting a business (rank)<br>DTF score for starting a business (0–100)                             | 65<br>89.55    |      |
| Procedures (number)<br>Time (days)  | 7<br>5.5       |      |
| Cost (% of income per capita)   | 3.0            |      |
| Minimum capital (% of income per capita)  | 0.0            |      |
| Dealing with construction permits (rank)<br>DTF score for dealing with construction permits (0–100) | 15<br>80.28    |      |
| Procedures (number)<br>Time (days)  | 12<br>133      |      |
| Cost (% of warehouse value)   | 1.3            |      |
| Building quality control index (0–15)   | 13.0           |      |
| Getting electricity (rank)<br>DTF score for getting electricity (0–100)                             | 44<br>82.49    |      |
| Procedures (number)<br>Time (days)  | 5<br>43        |      |
| Cost (% of income per capita)   | 68.1           |      |
| Reliability of supply and transparency of tariffs index (0–8)                                       | 6              |      |
| Registering property (rank)<br>DTF score for registering property (0–100)                           | 61<br>70.90    |      |
| Procedures (number)<br>Time (days)  | 6<br>28.5      |      |
| Cost (% of property value)  | 1.2            |      |
| Quality of land administration index (0–30)   | 14.0           |      |
| CHINA<br>Ease of doing business rank (1–190)  | 78             |      |
| Starting a business (rank)  | 93             |      |
| DTF score for starting a business (0–100)<br>Procedures (number)                                    | 85.47<br>7     |      |
| Time (days)<br>Cost (% of income per capita)  | 22.9<br>0.6    |      |
| Minimum capital (% of income per capita)  | 0.0            |      |
| Dealing with construction permits (rank)  | 172            |      |
| DTF score for dealing with construction permits (0–100)<br>Procedures (number)                      | 47.28<br>23    |      |
| Time (days)<br>Cost (% of warehouse value)  | 247.1<br>7.8   |      |
| Building quality control index (0–15)   | 9.6            |      |
| Getting electricity (rank)  | 98             |      |
| DTF score for getting electricity (0–100)<br>Procedures (number)                                    | 68.83<br>5.5   | ~    |
| Time (days)<br>Cost (% of income per capita)  | 143.2<br>356.0 |      |
| Reliability of supply and transparency of tariffs index (0-8)                                       | 6              |      |
| Registering property (rank)   | 41             |      |
| DTF score for registering property (0–100)<br>Procedures (number)                                   | 76.15<br>4     |      |
| Time (days)<br>Cost (% of property value)   | 19.5<br>3.4    |      |
| Quality of land administration index (0–30)   | 18.3           |      |
| Note: Most indicator sets refer to a case scenario in the   | largest busi   | nocc |

|   |   | inn making it easi |  |
|---|---|--------------------|--|
|   | Sub-Saharan Africa<br>Overall distance to frontier (DTF) score (0–100)                        | 38.30              |  |
|   |   | 58.50              |  |
|   | Getting credit (rank)   | 142                |  |
|   | DTF score for getting credit (0–100)<br>Strength of legal rights index (0–12)                 | 30.00<br>6         |  |
|   | Depth of credit information index (0–8)   | 0                  |  |
|   | Credit bureau coverage (% of adults)  | 0.0                |  |
|   | Credit registry coverage (% of adults)  | 2.4                |  |
|   | Protecting minority investors (rank)  | 160                |  |
|   | DTF score for protecting minority investors (0–100)   | 38.33              |  |
|   | Extent of disclosure index (0–10)   | 7                  |  |
|   | Extent of director liability index (0–10)   | 1<br>4             |  |
|   | Ease of shareholder suits index (0–10)<br>Extent of shareholder rights index (0–10)           | 4                  |  |
|   | Extent of ownership and control index (0–10)  | 3                  |  |
|   | Extent of corporate transparency index (0-10)   | 4                  |  |
|   | Paying taxes (rank)   | 188                |  |
|   | DTF score for paying taxes (0–100)  | 17.92              |  |
|   | Payments (number per year)  | 54                 |  |
|   | Time (hours per year)   | 766                |  |
|   | Total tax and contribution rate (% of profit)<br>Postfiling index (0–100)                     | 63.5<br>13.07      |  |
|   | rostning index (o roo)  | 15.07              |  |
|   |   |                    |  |
|   |   |                    |  |
|   |   |                    |  |
|   |   |                    |  |
|   | OECD high income  |                    |  |
|   | Overall distance to frontier (DTF) score (0–100)  | 71.22              |  |
|   | Getting credit (rank)   | 90                 |  |
|   | DTF score for getting credit (0–100)  | 50.00              |  |
|   | Strength of legal rights index (0–12)<br>Depth of credit information index (0–8)              | 4                  |  |
|   | Credit bureau coverage (% of adults)  | 14.3               |  |
|   | Credit registry coverage (% of adults)  | 49.5               |  |
|   |   |                    |  |
|   | Protecting minority investors (rank)<br>DTF score for protecting minority investors (0–100)   | 57<br>60.00        |  |
|   | Extent of disclosure index (0–10)   | 80.00              |  |
|   | Extent of director liability index (0–10)   | 6                  |  |
|   | Ease of shareholder suits index (0-10)  | 7                  |  |
|   | Extent of shareholder rights index (0–10)   | 9                  |  |
|   | Extent of ownership and control index (0–10)<br>Extent of corporate transparency index (0–10) | 4                  |  |
|   | Extent of corporate autoparency mack (or 10)  | L                  |  |
|   | Paying taxes (rank)   | 72                 |  |
|   | DTF score for paying taxes (0–100)<br>Payments (number per year)                              | 76.17<br>7         |  |
|   | Time (hours per year)   | ,<br>291           |  |
|   | Total tax and contribution rate (% of profit)   | 33.0               |  |
|   | Postfiling index (0–100)  | 58.36              |  |
|   |   |                    |  |
|   |   |                    |  |
|   |   |                    |  |
|   |   |                    |  |
|   | East Asia & Pacific   |                    |  |
|   | Overall distance to frontier (DTF) score (0–100)  | 65.29              |  |
|   | Getting credit (rank)   | 68                 |  |
|   | DTF score for getting credit (0–100)  | 60.00              |  |
|   | Strength of legal rights index (0–12)   | 4                  |  |
|   | Depth of credit information index (0–8)<br>Credit bureau coverage (% of adults)               | 8<br>21.4          |  |
|   | Credit registry coverage (% of adults)  | 95.3               |  |
|   |   |                    |  |
|   | Protecting minority investors (rank)  | 119                |  |
|   | DTF score for protecting minority investors (0–100)<br>Extent of disclosure index (0–10)      | 48.33<br>10        |  |
|   | Extent of director liability index (0–10)   | 1                  |  |
|   | Ease of shareholder suits index (0-10)  | 4                  |  |
|   | Extent of shareholder rights index (0–10)   | 3                  |  |
|   | Extent of ownership and control index (0–10)  | 2                  |  |
|   | Extent of corporate transparency index (0–10)   | Э                  |  |
| / | Paying taxes (rank)   | 130                |  |
|   | DTF score for paying taxes (0–100)  | 62.90              |  |
|   | Payments (number per year)<br>Time (hours per year)   | 9<br>207           |  |
|   | Total tax and contribution rate (% of profit)   | 67.3               |  |
|   |   |                    |  |
|   | Postfiling index (0–100)  | 49.08              |  |

| asier t             | o do business 🛛 🗶 Change making it more diffi                                     | icult to do business |
|---------------------|---|----------------------|
|                     | NI per capita (US\$)<br>opulation   | 720<br>14,452,543    |
|                     |   |                      |
|                     | ading across borders (rank)<br>IF score for trading across borders (0–100)        | 172<br>40.12         |
|                     | me to export  | 40.12                |
|                     | ocumentary compliance (hours)   | 87<br>106            |
|                     | order compliance (hours)<br>ost to export   | 100                  |
| D                   | ocumentary compliance (US\$)  | 188                  |
|                     | order compliance (US\$)<br>me to import   | 319                  |
|                     | ocumentary compliance (hours)   | 172                  |
|                     | order compliance (hours)<br>ost to import   | 242                  |
|                     | ocumentary compliance (US\$)  | 500                  |
| B                   | order compliance (US\$)   | 669                  |
| E                   | nforcing contracts (rank)   | 154                  |
| D                   | IF score for enforcing contracts (0–100)  | 44.58                |
|                     | me (days)<br>ost (% of claim)   | 743<br>45.7          |
|                     | uality of judicial processes index (0–18)   | 6.5                  |
| R                   | esolving insolvency (rank)  | 150                  |
|                     | TF score for resolving insolvency (0–100)   | 28.13                |
| Ti                  | me (years)  | 4.0                  |
|                     | ost (% of estate)<br>ecovery rate (cents on the dollar)                           | 60.0<br>0.0          |
|                     | rength of insolvency framework index (0–16)                                       | 9.0                  |
| G                   | NI per capita (US\$)  | 13,530               |
| P                   | opulation   | 17,909,754           |
| Tr                  | ading across borders (rank)   | 68                   |
|                     | IF score for trading across borders (0–100)<br>me to export                       | 80.56                |
|                     | ocumentary compliance (hours)   | 24                   |
| B                   | order compliance (hours)  | 60                   |
|                     | ost to export<br>ocumentary compliance (US\$)                                     | 50                   |
|                     | order compliance (US\$)   | 290                  |
|                     | me to import<br>ocumentary compliance (hours)                                     | 36                   |
|                     | order compliance (hours)  | 54                   |
|                     | ost to import   | 50                   |
|                     | ocumentary compliance (US\$)<br>order compliance (US\$)                           | 50<br>290            |
|                     |   |                      |
|                     | nforcing contracts (rank)<br>IF score for enforcing contracts (0–100)             | 56<br>62.81          |
|                     | me (days)   | 480                  |
|                     | ost (% of claim)  | 28.6<br>9.0          |
| Q                   | uality of judicial processes index (0–18)   | 5.0                  |
|                     | esolving insolvency (rank)  | 52                   |
|                     | TF score for resolving insolvency (0–100)<br>me (years)                           | 59.47<br>2.0         |
| C                   | ost (% of estate)   | 14.5                 |
|                     | ecovery rate (cents on the dollar)<br>rength of insolvency framework index (0–16) | 40.8<br>12.0         |
|                     |   | 8,260                |
|                     | NI per capita (US\$)<br>opulation   | 1,378,665,000        |
| Tr                  | ading across borders (rank)   | 97                   |
| D                   | TF score for trading across borders (0–100)                                       | 69.91                |
|                     | me to export<br>ocumentary compliance (hours)                                     | 21.2                 |
|                     | order compliance (hours)  | 25.9                 |
|                     | ost to export   | 94.6                 |
|                     | ocumentary compliance (US\$)<br>order compliance (US\$)                           | 84.6<br>484.1        |
| Ti                  | me to import  |                      |
|                     | ocumentary compliance (hours)<br>order compliance (hours)                         | 65.7<br>92.3         |
| С                   | ost to import   |                      |
|                     | ocumentary compliance (US\$)  | 170.9<br>745         |
|                     | order compliance (US\$)   | /43                  |
|                     | nforcing contracts (rank)   | 5 22                 |
|                     | TF score for enforcing contracts (0-100)<br>me (days)                             | 78.23<br>496         |
| C                   | ost (% of claim)  | 16.2                 |
| Q                   | uality of judicial processes index (0–18)   | 15.1                 |
|                     |   | 50                   |
| R                   | esolving insolvency (rank)  | 56                   |
| D                   | TF score for resolving insolvency (0–100)   | 55.82                |
| D                   |   |                      |
| D<br>Ti<br>Ci<br>Ri | TF score for resolving insolvency (0–100)<br>me (years)                           | 55.82<br>1.7         |

|   | COLOMBIA  |                | Latin America & Caribbe   |
|---|---|----------------|---|
|   | Ease of doing business rank (1–190)                                       | 59             | Overall distance to frontier  |
|   | Starting a business (rank)  | 96             | Getting credit (rank)   |
|   | DTF score for starting a business (0–100)                                 | 85.32          | DTF score for getting credit (0-                                      |
|   | Procedures (number)<br>Time (days)  | 8<br>11        | Strength of legal rights index (<br>Depth of credit information ind   |
|   | Cost (% of income per capita)   | 14.0           | Credit bureau coverage (% of a  |
|   | Minimum capital (% of income per capita)                                  | 0.0            | Credit registry coverage (% of  |
|   | Dealing with construction permits (rank)                                  | 81             | Protecting minority investo   |
|   | DTF score for dealing with construction permits (0-100)                   | 68.71          | DTF score for protecting minori                                       |
|   | Procedures (number)<br>Time (days)  | 13<br>132      | Extent of disclosure index (0–1<br>Extent of director liability index |
|   | Cost (% of warehouse value)   | 7.2            | Ease of shareholder suits index                                       |
|   | Building quality control index (0-15)                                     | 11.0           | Extent of shareholder rights inc                                      |
|   | Getting electricity (rank)  | 81             | Extent of ownership and contro<br>Extent of corporate transparent     |
|   | DTF score for getting electricity (0–100)                                 | 74.18          |   |
|   | Procedures (number)<br>Time (days)  | 5<br>106       | Paying taxes (rank)<br>DTF score for paying taxes (0–                 |
|   | Cost (% of income per capita)   | 542.3          | Payments (number per year)  |
|   | Reliability of supply and transparency of tariffs index (0-8)             | 6              | Time (hours per year)   |
|   | Registering property (rank)   | 60             | Total tax and contribution rate<br>Postfiling index (0–100)           |
|   | DTF score for registering property (0–100)                                | 71.34          | rostning mack (o 100)   |
|   | Procedures (number)   | 7              |   |
|   | Time (days)<br>Cost (% of property value)                                 | 15<br>1.9      |   |
|   | Quality of land administration index (0–30)                               | 1.9            |   |
|   | COMOROS   |                | Sub-Saharan Africa  |
|   | Ease of doing business rank (1–190)                                       | 158            | Overall distance to frontier  |
|   | Starting a business (rank)  | 166            | Getting credit (rank)   |
|   | DTF score for starting a business (0–100)                                 | 72.01          | DTF score for getting credit (0-                                      |
|   | Procedures (number)<br>Time (days)  | 9<br>16        | Strength of legal rights index (<br>Depth of credit information ind   |
|   | Cost (% of income per capita)   | 84.1           | Credit bureau coverage (% of a  |
|   | Minimum capital (% of income per capita)                                  | 29.1           | Credit registry coverage (% of  |
|   | Dealing with construction permits (rank)                                  | 79             | Protecting minority investo   |
|   | DTF score for dealing with construction permits (0–100)                   | 69.19          | DTF score for protecting minori                                       |
|   | Procedures (number)<br>Time (days)  | 10<br>108      | Extent of disclosure index (0–1<br>Extent of director liability index |
|   | Cost (% of warehouse value)   | 1.3            | Ease of shareholder suits index                                       |
|   | Building quality control index (0–15)                                     | 4.0            | Extent of shareholder rights inc<br>Extent of ownership and contro    |
|   | Getting electricity (rank)  | 135            | Extent of corporate transparent                                       |
|   | DTF score for getting electricity (0–100)                                 | 57.58          | Devine terres (real)  |
|   | Procedures (number)<br>Time (days)  | 3<br>120       | Paying taxes (rank)<br>DTF score for paying taxes (0–                 |
|   | Cost (% of income per capita)   | 2,050.5        | Payments (number per year)  |
|   | Reliability of supply and transparency of tariffs index (0-8)             | 0              | Time (hours per year)<br>Total tax and contribution rate              |
|   | Registering property (rank)   | 111            | Postfiling index (0–100)  |
|   | DTF score for registering property (0–100)                                | 57.66          |   |
|   | Procedures (number)<br>Time (days)  | 4<br>30        |   |
|   | Cost (% of property value)  | 8.1            |   |
|   | Quality of land administration index (0–30)                               | 7.0            |   |
| _ | CONGO, DEM. REP.<br>Ease of doing business rank (1–190)                   | 182            | Sub-Saharan Africa<br>Overall distance to frontier                    |
|   | Starting a business (rank)  | 62             | Getting credit (rank)   |
|   | DTF score for starting a business (0–100)                                 | 89.78          | DTF score for getting credit (0-                                      |
|   | Procedures (number)   | 4              | Strength of legal rights index (                                      |
|   | Time (days)<br>Cost (% of income per capita)                              | 7<br>28.6      | Depth of credit information ind<br>Credit bureau coverage (% of a     |
|   | Minimum capital (% of income per capita)                                  | 9.7            | Credit registry coverage (% of a                                      |
| x | Dealing with construction permits (rank)                                  | 121            | Protecting minority investo   |
| × | DTF score for dealing with construction permits (0–100)                   | 63.91          | DTF score for protecting minori                                       |
|   | Procedures (number)   | 12             | Extent of disclosure index (0-1                                       |
|   | Time (days)<br>Cost (% of warehouse value)                                | 122<br>8.4     | Extent of director liability index<br>Ease of shareholder suits index |
|   | Building quality control index (0–15)                                     | 8.0            | Extent of shareholder rights inc                                      |
|   | Catting alastricity (real)  | 175            | Extent of ownership and contro  |
|   | Getting electricity (rank)<br>DTF score for getting electricity (0–100)   | 175<br>33.59   | Extent of corporate transparent                                       |
|   | Procedures (number)   | 6              | Paying taxes (rank)   |
|   | Time (days)<br>Cost (% of income per capita)                              | 54<br>14,885.8 | DTF score for paying taxes (0–<br>Payments (number per year)          |
|   | Reliability of supply and transparency of tariffs index (0–8)             | 14,885.8       | Time (hours per year)   |
|   |   | 450            | Total tax and contribution rate                                       |
|   | Registering property (rank)<br>DTF score for registering property (0–100) | 158<br>45.85   | Postfiling index (0–100)  |
|   | Procedures (number)   | 8              |   |
|   | Time (days)   | 38             |   |

Cost (% of property value)

Quality of land administration index (0-30)

Time (days)

| ean<br>r (DTF) score (0–100)   | 69.41  | GNI per capita (US\$)<br>Population   | 6,320<br>48,653,419  |
|--|--|---|--|
|  | 2  | Trading across borders (rank)   | 125  |
| -100)  | 95.00  | DTF score for trading across borders (0-100)  | 62.83  |
| (0-12)   | 12   | Time to export  |  |
| dex (0–8)  | 7  | Documentary compliance (hours)  | 60   |
| adults)<br>adults)   | 94.5<br>0.0  | Border compliance (hours)<br>Cost to export   | 112  |
| uuuusy   | 0.0  | Documentary compliance (US\$)   | 90   |
| t <b>ors</b> (rank)  | 16   | Border compliance (US\$)  | 545  |
| rity investors (0–100)   | 73.33  | Time to import  |  |
| 10)  | 9  | Documentary compliance (hours)  | 64   |
| x (0-10)   | 7<br>8   | Border compliance (hours)   | 112  |
| x (0—10)<br>1dex (0—10)  | 6  | Cost to import<br>Documentary compliance (US\$)   | 50   |
| rol index (0–10)   | 8  | Border compliance (US\$)  | 545  |
| ncy index (0–10)   | 6  | 1 1 1   |  |
|  |  | Enforcing contracts (rank)  | 177  |
| 100)   | 142  | DTF score for enforcing contracts (0–100)   | 34.29  |
| -100)  | 59.12<br>12  | Time (days)<br>Cost (% of claim)  | 1,288<br>45.8  |
|  | 239  | Quality of judicial processes index (0–18)  | 9.0  |
| e (% of profit)  | 69.7   | <b>(</b> ))(())   |  |
|  | 48.17  | Resolving insolvency (rank)   | 33   |
|  |  | DTF score for resolving insolvency (0–100)  | 70.02  |
|  |  | Time (years)  | 1.7  |
|  |  | Cost (% of estate)<br>Recovery rate (cents on the dollar)   | 8.5<br>66.2  |
|  |  | Strength of insolvency framework index (0–16)   | 11.0   |
|  |  | GNI per capita (US\$)   | 760  |
| r (DTF) score (0–100)  | 48.52  | Population  | 795,601  |
|  | 122  | <ul> <li>Trading across borders (rank)</li> </ul>   | 111  |
| -100)  | 40.00  | DTF score for trading across borders (0–100)  | 66.87  |
| (0-12)   | 6  | Time to export  |  |
| dex (0–8)  | 2  | Documentary compliance (hours)  | 50   |
| adults)  | 0.0  | Border compliance (hours)   | 51   |
| adults)  | 9.8  | Cost to export<br>Documentary compliance (US\$)   | 124  |
| ors (rank)   | 146  | Border compliance (US\$)  | 651  |
| rity investors (0–100)   | 40.00  | Time to import  |  |
| 10)  | 7  | Documentary compliance (hours)  | 26   |
| x (0–10)   | 1<br>5   | Border compliance (hours)   | 70   |
| x (0—10)<br>ıdex (0—10)  | э<br>4   | Cost to import<br>Documentary compliance (US\$)   | 93   |
| rol index (0–10)   | 3  | Border compliance (US\$)  | 765  |
| ncy index (0–10)   | 4  |   |  |
|  | 100  | Enforcing contracts (rank)  | 180  |
| -100)  | 168<br>49,86   | DTF score for enforcing contracts (0–100)<br>Time (days)  | 32.05<br>506   |
| 1007   | 33   | Cost (% of claim)   | 89.4   |
|  | 100  | Quality of judicial processes index (0–18)  | 5.0  |
| e (% of profit)  | 216.5  |   |  |
|  | 57.33  | Resolving insolvency (rank)   | 168  |
|  |  | DTF score for resolving insolvency (0–100)<br>Time (years)  | no practice  |
|  |  | Cost (% of estate)  | no practice  |
|  |  | Recovery rate (cents on the dollar)   | 0.0  |
|  |  | Strength of insolvency framework index (0–16)   | 0.0  |
|  |  | GNI per capita (US\$)   | 420  |
| (DTF) score (0–100)  | 37.65  | Population  | 78,736,153   |
|  | 142  | Trading across borders (rank)   | 188  |
| 100)   | 30.00  | DTF score for trading across borders (0–100)  | 1.26   |
|  |  |   |  |
| 0–12)  | 6  | Time to export  |  |
| 0—12)<br>dex (0—8)   |  | Time to export<br>Documentary compliance (hours)  | 698<br>515   |
| (0—12)<br>dex (0—8)<br>adults)   | 6<br>0   | Time to export  | 698  |
| (0–12)<br>dex (0–8)<br>adults)<br>adults)  | 6<br>0<br>0.0<br>0.7   | Time to export<br>Documentary compliance (hours)<br>Border compliance (hours)<br>Cost to export<br>Documentary compliance (US\$)  | 698<br>515<br>2,500  |
| -100)<br>(0-12)<br>dex (0-8)<br>adults)<br>adults)<br>ors (rank)   | 6<br>0<br>0.0<br>0.7<br>164  | Time to export<br>Documentary compliance (hours)<br>Border compliance (hours)<br>Cost to export<br>Documentary compliance (US\$)<br>Border compliance (US\$)  | 698<br>515<br>2,500  |
| (0-12)<br>dex (0-8)<br>adults)<br>adults)<br>ors (rank)<br>rity investors (0-100)  | 6<br>0<br>0.0<br>0.7<br>164<br><u>36.67</u>  | Time to export<br>Documentary compliance (hours)<br>Border compliance (hours)<br>Cost to export<br>Documentary compliance (US\$)<br>Border compliance (US\$)<br>Time to import  | 698<br>515<br>2,500<br>2,223   |
| (0–12)<br>dex (0–8)<br>adults)<br>adults)<br>ors (rank)  | 6<br>0<br>0.0<br>0.7<br>164  | Time to export<br>Documentary compliance (hours)<br>Border compliance (hours)<br>Cost to export<br>Documentary compliance (US\$)<br>Border compliance (US\$)  | 698  |
| 0–12)<br>dex (0–8)<br>adults)<br>ors (rank)<br>ity investors (0–100)<br>10)<br>x (0–10)<br>x (0–10)  | 6<br>0<br>0.0<br>0.7<br>164<br>36.67<br>7<br>1<br>3  | Time to export<br>Documentary compliance (hours)<br>Border compliance (hours)<br>Cost to export<br>Documentary compliance (US\$)<br>Border compliance (US\$)<br>Time to import<br>Documentary compliance (hours)<br>Border compliance (hours)<br>Cost to import   | 698<br>515<br>2,500<br>2,223<br>216<br>588   |
| 0–12)<br>dex (0–8)<br>adults)<br>adults)<br>ors (rank)<br>ity investors (0–100)<br>IO)<br>(0–10)<br>k (0–10)<br>dex (0–10)   | 6<br>0<br>0.0<br>0.7<br>164<br>36.67<br>7<br>1<br>3<br>4   | Time to export<br>Documentary compliance (hours)<br>Border compliance (hours)<br>Cost to export<br>Documentary compliance (US\$)<br>Border compliance (US\$)<br>Time to import<br>Documentary compliance (hours)<br>Border compliance (hours)<br>Cost to import<br>Documentary compliance (US\$)  | 698<br>515<br>2,500<br>2,225<br>216<br>588<br>875  |
| 0–12)<br>dex (0–8)<br>adults)<br>adults)<br>ors (rank)<br>ity investors (0–100)<br>10)<br>x (0–10)<br>x (0–10)<br>dex (0–10)<br>ol index (0–10)                        | 6<br>0.0<br>0.7<br>164<br>36.67<br>7<br>1<br>3<br>4<br>3   | Time to export<br>Documentary compliance (hours)<br>Border compliance (hours)<br>Cost to export<br>Documentary compliance (US\$)<br>Border compliance (US\$)<br>Time to import<br>Documentary compliance (hours)<br>Border compliance (hours)<br>Cost to import   | 698<br>515<br>2,500<br>2,223<br>216  |
| 0–12)<br>dex (0–8)<br>adults)<br>adults)<br>ors (rank)<br>ity investors (0–100)<br>10)<br>x (0–10)<br>x (0–10)<br>dex (0–10)<br>ol index (0–10)                        | 6<br>0<br>0.0<br>0.7<br>164<br>36.67<br>7<br>1<br>3<br>4   | Time to export<br>Documentary compliance (hours)<br>Border compliance (hours)<br>Cost to export<br>Documentary compliance (US\$)<br>Border compliance (US\$)<br>Time to import<br>Documentary compliance (hours)<br>Border compliance (hours)<br>Cost to import<br>Documentary compliance (US\$)<br>Border compliance (US\$)  | 698<br>515<br>2,500<br>2,225<br>216<br>588<br>875  |
| 0–12)<br>dex (0–8)<br>adults)<br>adults)<br>ors (rank)<br>ity investors (0–100)<br>IO)<br>k (0–10)<br>dex (0–10)<br>dex (0–10)<br>ol index (0–10)<br>cy index (0–10)   | 6<br>0.0<br>0.7<br>164<br>36.67<br>7<br>1<br>3<br>4<br>3<br>4<br>3<br>4<br>3<br>4<br>181                                 | Time to export<br>Documentary compliance (hours)<br>Border compliance (hours)<br>Cost to export<br>Documentary compliance (US\$)<br>Border compliance (US\$)<br>Time to import<br>Documentary compliance (hours)<br>Border compliance (hours)<br>Cost to import<br>Documentary compliance (US\$)<br>Border compliance (US\$)<br>Border compliance (US\$)<br>Border compliance (US\$)<br>Border compliance (US\$)<br>DENT score for enforcing contracts (0–100)  | 698<br>519<br>2,500<br>2,223<br>216<br>588<br>879<br>3,039<br>177<br>36.06   |
| 0–12)<br>dex (0–8)<br>adults)<br>adults)<br>ors (rank)<br>ity investors (0–100)<br>10)<br>x (0–10)<br>x (0–10)<br>dex (0–10)<br>ol index (0–10)                        | 6<br>0.0<br>0.7<br>164<br>36.67<br>7<br>1<br>3<br>4<br>3<br>4<br>3<br>4<br>3<br>4<br>3<br>4                              | Time to export Documentary compliance (hours) Border compliance (hours) Cost to export Documentary compliance (US\$) Border compliance (US\$) Time to import Documentary compliance (hours) Border compliance (hours) Cost to import Documentary compliance (US\$) Border compliance (US\$) Border compliance (US\$) DTF score for enforcing contracts (0–100) Time (days)  | 694<br>511<br>2,500<br>2,222<br>216<br>584<br>875<br>3,039<br>177<br><b>36,00</b><br>610                                       |
| 0–12)<br>dex (0–8)<br>adults)<br>adults)<br>ors (rank)<br>ity investors (0–100)<br>IO)<br>k (0–10)<br>dex (0–10)<br>dex (0–10)<br>ol index (0–10)<br>cy index (0–10)   | 6<br>0<br>0.0<br>0.7<br>164<br>36.67<br>7<br>1<br>3<br>4<br>3<br>4<br>3<br>4<br>3<br>4<br>3<br>4<br>3<br>4<br>52         | Time to export Documentary compliance (hours) Border compliance (hours) Cost to export Documentary compliance (US\$) Border compliance (US\$) Border compliance (luS\$) Border compliance (hours) Cost to import Documentary compliance (US\$) Border compliance (US\$) Border compliance (US\$) Border compliance (US\$) Border compliance (US\$) Cost (% of daim)   | 699<br>511<br>2,500<br>2,223<br>214<br>588<br>877<br>3,033<br>177<br><b>36,00</b><br>611<br>80,4                               |
| 0–12)<br>fex (0–8)<br>adults)<br>adults)<br>ors (rank)<br>ity investors (0–100)<br>(0)<br>(0–10)<br>(0–10)<br>dex (0–10)<br>ol index (0–10)<br>cy index (0–10)<br>100) | 6<br>0<br>0.0<br>36.67<br>7<br>1<br>3<br>4<br>3<br>4<br>3<br>4<br>3<br>4<br>3<br>4<br>181<br>39.40<br>52<br>346          | Time to export Documentary compliance (hours) Border compliance (hours) Cost to export Documentary compliance (US\$) Border compliance (US\$) Time to import Documentary compliance (hours) Border compliance (hours) Cost to import Documentary compliance (US\$) Border compliance (US\$) Border compliance (US\$) DTF score for enforcing contracts (0–100) Time (days)  | 699<br>511<br>2,500<br>2,223<br>214<br>588<br>877<br>3,033<br>177<br><b>36,00</b><br>611<br>80,4                               |
| 0–12)<br>fex (0–8)<br>adults)<br>adults)<br>ors (rank)<br>ity investors (0–100)<br>(0)<br>(0–10)<br>(0–10)<br>dex (0–10)<br>ol index (0–10)<br>cy index (0–10)<br>100) | 6<br>0<br>0.0<br>0.7<br>164<br>36.67<br>7<br>1<br>3<br>4<br>3<br>4<br>3<br>4<br>3<br>4<br>3<br>4<br>3<br>4<br>52         | Time to export Documentary compliance (hours) Border compliance (hours) Cost to export Documentary compliance (US\$) Border compliance (US\$) Border compliance (luS\$) Border compliance (hours) Cost to import Documentary compliance (US\$) Border compliance (US\$) Border compliance (US\$) Border compliance (US\$) Border compliance (US\$) Cost (% of daim)   | 698<br>515<br>2,500<br>2,225<br>216<br>588<br>875<br>3,039   |
| 0–12)<br>fex (0–8)<br>adults)<br>adults)<br>ors (rank)<br>ity investors (0–100)<br>0)<br>(0–10)<br>(0–10)<br>dex (0–10)<br>ol index (0–10)<br>cy index (0–10)          | 6<br>0<br>0.0<br>0.7<br>164<br>36.67<br>7<br>1<br>3<br>4<br>3<br>4<br>3<br>4<br>3<br>4<br>3<br>9.40<br>52<br>346<br>54.6 | Time to export Documentary compliance (hours) Border compliance (hours) Cost to export Documentary compliance (US\$) Border compliance (US\$) Border compliance (hours) Border compliance (hours) Border compliance (hours) Border compliance (hours) Border compliance (US\$) Bo | 699<br>511<br>2,500<br>2,223<br>211<br>588<br>875<br>3,035<br>177<br>36,00<br>610<br>80,0<br>7,0<br>164<br>0,00                |
| 0–12)<br>fex (0–8)<br>adults)<br>adults)<br>ors (rank)<br>ity investors (0–100)<br>(0)<br>(0–10)<br>(0–10)<br>dex (0–10)<br>ol index (0–10)<br>cy index (0–10)<br>100) | 6<br>0<br>0.0<br>0.7<br>164<br>36.67<br>7<br>1<br>3<br>4<br>3<br>4<br>3<br>4<br>3<br>4<br>3<br>9.40<br>52<br>346<br>54.6 | Time to export Documentary compliance (hours) Border compliance (hours) Cost to export Documentary compliance (US\$) Border compliance (US\$) Time to import Documentary compliance (hours) Cost to import Documentary compliance (hours) Cost to import Documentary compliance (US\$) Border compliance (US\$) Border compliance (US\$) Border compliance (US\$) DTF score for enforcing contracts (0–100) Time (days) Cost (% of Laim) Quality of judicial processes index (0–18) Resolving insolvency (rank) DTF score for resolving insolvency (0–100) Time (vers)  | 694<br>513<br>2,500<br>2,223<br>216<br>588<br>879<br>3,039<br>177<br>36,00<br>610<br>80.0<br>7,0<br>166<br>0,00<br>no practice |
| 0–12)<br>lex (0–8)<br>adults)<br>adults)<br>oprs (rank)<br>ity investors (0–100)<br>0)<br>((0–10)<br>((0–10)<br>0)<br>0) dex (0–10)<br>cy index (0–10)<br>100)         | 6<br>0<br>0.0<br>0.7<br>164<br>36.67<br>7<br>1<br>3<br>4<br>3<br>4<br>3<br>4<br>3<br>4<br>3<br>9.40<br>52<br>346<br>54.6 | Time to export Documentary compliance (hours) Border compliance (hours) Cost to export Documentary compliance (US\$) Border compliance (US\$) Border compliance (hours) Border compliance (hours) Border compliance (hours) Border compliance (hours) Border compliance (US\$) Bo | 699<br>511<br>2,500<br>2,223<br>211<br>588<br>875<br>3,035<br>177<br>36,00<br>610<br>80,0<br>7,0<br>164<br>0,00                |

Note: Most indicator sets refer to a case scenario in the largest business city of an economy, though for 11 economies the data are a population-weighted average for the two largest business cities. For some indicators a result of "no practice" may be recorded for an economy; see the data notes for more details. In starting a business, procedures (number), time (days) and cost (% of income per capita) are calculated as the average of both men and women. For the postfiling index, a result of "not applicable" may be recorded for an economy.

38

11.1

10.0

✓ Reform making it easier to do business
★ Change making it more difficult to do business

|   | CONGO, REP.<br>Ease of doing business rank (1–190)  | 179   | 2<br>(                     |
|---|---|---|----------------------------|
| • | Starting a business (rank)<br>DTF score for starting a business (0–100)<br>Procedures (number)<br>Time (days)<br>Cost (% of income per capita)<br>Minimum capital (% of income per capita)  | 177<br>64.69<br>10<br>49<br>77.7<br>2.9                       |                            |
|   | Dealing with construction permits (rank)<br>DTF score for dealing with construction permits (0–100)<br>Procedures (number)<br>Time (days)<br>Cost (% of warehouse value)<br>Building quality control index (0–15)   | 125<br>63.07<br>12<br>164<br>8.0<br>9.0                       | P<br>E<br>E<br>E           |
|   | Getting electricity (rank)<br>DTF score for getting electricity (0–100)<br>Procedures (number)<br>Time (days)<br>Cost (% of income per capita)<br>Reliability of supply and transparency of tariffs index (0–8)<br>Registering property (rank)<br>DTF score for registering property (0–100)<br>Procedures (number) | 181<br>28.42<br>6<br>134<br>6,957.7<br>0<br>177<br>36.04<br>6 | E<br>E<br>P<br>T<br>T<br>P |
|   | Time (days)<br>Cost (% of property value)<br>Quality of land administration index (0–30)  | 55<br>16.1<br>3.5   |                            |
|   | COSTA RICA<br>Ease of doing business rank (1–190)   | 61  | L<br>(                     |
|   | Starting a business (rank)<br>DTF score for starting a business (0–100)<br>Procedures (number)<br>Time (days)<br>Cost (% of income per capita)<br>Minimum capital (% of income per capita)  | 127<br>81.65<br>9<br>22.5<br>8.5<br>0.0                       |                            |
|   | Dealing with construction permits (rank)<br>DTF score for dealing with construction permits (0–100)<br>Procedures (number)<br>Time (days)<br>Cost (% of warehouse value)<br>Building quality control index (0–15)   | 70<br>71.02<br>17<br>135<br>2.0<br>11.0                       | ✓ P<br>E<br>E<br>E         |
|   | Getting electricity (rank)<br>DTF score for getting electricity (0–100)<br>Procedures (number)<br>Time (days)<br>Cost (% of income per capita)<br>Reliability of supply and transparency of tariffs index (0–8)   | 21<br>88.21<br>5<br>45<br>168.1<br>8                          | F<br>F<br>T                |
| • | Registering property (rank)<br>DTF score for registering property (0–100)<br>Procedures (number)<br>Time (days)<br>Cost (% of property value)<br>Quality of land administration index (0–30)  | 49<br>74.36<br>5<br>11<br>3.4<br>17.5                         | F                          |
|   | CÔTE D'IVOIRE<br>Ease of doing business rank (1–190)  | 139   | 9                          |
|   | Starting a business (rank)<br>DTF score for starting a business (0–100)<br>Procedures (number)<br>Time (days)<br>Cost (% of income per capita)<br>Minimum capital (% of income per capita)  | 44<br>91.72<br>4<br>7<br>16.5<br>2.8                          |                            |
| • | Dealing with construction permits (rank)<br>DTF score for dealing with construction permits (0–100)<br>Procedures (number)<br>Time (days)<br>Cost (% of warehouse value)<br>Building quality control index (0–15)   | 152<br>57.50<br>21<br>162<br>5.4<br>9.0                       | P<br>C<br>E<br>E<br>E<br>E |
|   | Getting electricity (rank)<br>DTF score for getting electricity (0–100)<br>Procedures (number)<br>Time (days)<br>Cost (% of income per capita)<br>Reliability of supply and transparency of tariffs index (0–8)   | 129<br>58.73<br>8<br>55<br>2,280.8<br>5                       | E<br>P<br>T<br>T           |
|   | Registering property (rank)<br>DTF score for registering property (0–100)<br>Procedures (number)<br>Time (days)<br>Cost (% of property value)<br>Quality of land administration index (0–30)  | 113<br>57.56<br>6<br>30<br>7.4<br>10.5                        | P                          |

|   | Sub-Saharan Africa<br>Overall distance to frontier (DTF) score (0–100)                   | 39.57       |
|---|--|-------------|
|   |  | 33.37       |
|   | Getting credit (rank)  | 133         |
|   | DTF score for getting credit (0–100)   | 35.00       |
|   | Strength of legal rights index (0–12)<br>Depth of credit information index (0–8)         | 6<br>1      |
|   | Credit bureau coverage (% of adults)   | 0.0         |
|   | Credit registry coverage (% of adults)   | 11.9        |
|   |  |             |
|   | Protecting minority investors (rank)   | 146         |
|   | DTF score for protecting minority investors (0–100)<br>Extent of disclosure index (0–10) | 40.00<br>7  |
|   | Extent of director liability index (0–10)  | ,<br>1      |
|   | Ease of shareholder suits index (0–10)   | 5           |
|   | Extent of shareholder rights index (0-10)  | 4           |
|   | Extent of ownership and control index (0–10)   | 3           |
|   | Extent of corporate transparency index (0–10)  | 4           |
|   | Paying taxes (rank)  | 185         |
|   | DTF score for paying taxes (0–100)   | 26.79       |
|   | Payments (number per year)   | 50          |
|   | Time (hours per year)  | 602         |
|   | Total tax and contribution rate (% of profit)  | 54.3        |
|   | Postfiling index (0–100)   | 12.29       |
|   |  |             |
|   |  |             |
|   |  |             |
|   |  |             |
|   |  |             |
|   | Latin America & Caribbean<br>Overall distance to frontier (DTF) score (0–100)            | 69.13       |
|   | overall distance to frontier (DTF) score (0–100)   | 09.15       |
|   | Getting credit (rank)  | 12          |
|   | DTF score for getting credit (0–100)   | 85.00       |
|   | Strength of legal rights index (0–12)  | 10          |
|   | Depth of credit information index (0–8)<br>Credit bureau coverage (% of adults)          | 7<br>100.0  |
|   | Credit registry coverage (% of adults)   | 32.2        |
|   | creatingsty coverage (no of datato)  | 52.2        |
| 1 | Protecting minority investors (rank)   | 119         |
|   | DTF score for protecting minority investors (0–100)                                      | 48.33       |
|   | Extent of disclosure index (0–10)  | 5           |
|   | Extent of director liability index (0–10)<br>Ease of shareholder suits index (0–10)      | 5<br>8      |
|   | Extent of shareholder rights index (0–10)  | °<br>4      |
|   | Extent of ownership and control index (0–10)   | 4           |
|   | Extent of corporate transparency index (0–10)  | 3           |
|   | , , , , , ,  |             |
|   | Paying taxes (rank)  | 60          |
|   | DTF score for paying taxes (0–100)   | 77.46<br>10 |
|   | Payments (number per year)<br>Time (hours per year)                                      | 151         |
|   | Total tax and contribution rate (% of profit)  | 58.3        |
|   | Postfiling index (0–100)   | 85.06       |
|   |  |             |
|   |  |             |
|   |  |             |
|   |  |             |
|   |  |             |
| _ | Sub-Saharan Africa<br>Overall distance to frontier (DTF) score (0–100)                   | E2 74       |
|   | overall distance to frontier (DTF) score (0–100)   | 53.71       |
|   | Getting credit (rank)  | 142         |
|   | DTF score for getting credit (0–100)   | 30.00       |
|   | Strength of legal rights index (0–12)  | 6           |
|   | Depth of credit information index (0–8)<br>Credit bureau coverage (% of adults)          | 0<br>4.0    |
|   | Credit registry coverage (% of adults)   | 0.3         |
|   | creat registry coverage ( // or addits/  | 0.5         |
|   | Protecting minority investors (rank)   | 146         |
|   | DTF score for protecting minority investors (0-100)                                      | 40.00       |
|   | Extent of disclosure index (0–10)  | 7           |
|   | Extent of director liability index (0–10)<br>Ease of shareholder suits index (0–10)      | 1<br>5      |
|   | Extent of shareholder rights index (0–10)  | э<br>4      |
|   | Extent of ownership and control index (0–10)   | 4           |
|   | Extent of corporate transparency index (0–10)  | 4           |
|   | , , , , , ,  |             |
|   | Paying taxes (rank)  | 175         |
|   | DTF score for paying taxes (0–100)   | 43.88       |
|   | Payments (number per year)<br>Time (hours per year)                                      | 63<br>270   |
|   | Total tax and contribution rate (% of profit)  | 50.1        |
|   | Postfiling index (0–100)   | 44.50       |
|   |  |             |
|   |  |             |

| asie | er to do business X Change making it more difficul                                   |                     |
|------|--|---------------------|
| _    | GNI per capita (US\$)<br>Population  | 1,710<br>5,125,821  |
|      | Trading across borders (rank)  | 184                 |
|      | DTF score for trading across borders (0–100)<br>Time to export                       | 19.68               |
|      | Documentary compliance (hours)<br>Border compliance (hours)<br><i>Cost to export</i> | 120<br>276          |
|      | Documentary compliance (US\$)<br>Border compliance (US\$)                            | 165<br>1,975        |
|      | Time to import<br>Documentary compliance (hours)<br>Border compliance (hours)        | 208<br>397          |
|      | Cost to import<br>Documentary compliance (US\$)<br>Border compliance (US\$)          | 310<br>1,581        |
|      | Enforcing contracts (rank)<br>DTF score for enforcing contracts (0–100)              | 155<br>43.99        |
|      | Time (days)  | 560                 |
|      | Cost (% of claim)<br>Quality of judicial processes index (0–18)                      | 53.2<br>5.0         |
|      | Resolving insolvency (rank)  | 118                 |
|      | DTF score for resolving insolvency (0–100)<br>Time (years)                           | 37.98<br>3.3        |
|      | Cost (% of estate)<br>Recovery rate (cents on the dollar)                            | 25.0<br>18.3        |
|      | Strength of insolvency framework index (0–16)  | 9.0                 |
|      | GNI per capita (US\$)<br>Population  | 10,840<br>4,857,274 |
|      | Trading across borders (rank)<br>DTF score for trading across borders (0–100)        | 73<br>79.32         |
|      | Time to export<br>Documentary compliance (hours)                                     | 24                  |
|      | Border compliance (hours)<br><i>Cost to export</i><br>Documentary compliance (US\$)  | 20<br>80            |
|      | Border compliance (US\$)<br>Time to import   | 375                 |
|      | Documentary compliance (hours)<br>Border compliance (hours)<br>Cost to import        | 26<br>80            |
|      | Documentary compliance (US\$)<br>Border compliance (US\$)                            | 75<br>420           |
|      | Enforcing contracts (rank)<br>DTF score for enforcing contracts (0–100)              | 129<br>51.48        |
|      | Time (days)  | 852<br>24.3         |
|      | Cost (% of claim)<br>Quality of judicial processes index (0–18)                      | 7.5                 |
|      | Resolving insolvency (rank)<br>DTF score for resolving insolvency (0–100)            | 131<br>34.42        |
|      | Time (years)   | 3.0                 |
|      | Cost (% of estate)<br>Recovery rate (cents on the dollar)                            | 14.5<br>29.1        |
|      | Strength of insolvency framework index (0–16)  | 6.0<br><b>1,520</b> |
|      | GNI per capita (US\$)<br>Population  | 1,520<br>23,695,919 |
|      | Trading across borders (rank)<br>DTF score for trading across borders (0–100)        | 155<br>54.15        |
|      | Time to export<br>Documentary compliance (hours)                                     | 120                 |
|      | Border compliance (hours)<br><i>Cost to export</i><br>Documentary compliance (US\$)  | 110<br>136          |
|      | Border compliance (US\$)<br><i>Time to import</i><br>Documentary compliance (hours)  | 387<br>89           |
|      | Border compliance (hours)<br>Cost to import  | 125                 |
|      | Documentary compliance (US\$)<br>Border compliance (US\$)                            | 267<br>456          |
|      | Enforcing contracts (rank)<br>DTF score for enforcing contracts (0–100)              | 101<br>55.74        |
|      | Time (days)<br>Cost (% of claim)   | 525<br>41.7         |
|      | Quality of judicial processes index (0–18)   | 8.5                 |
|      | Resolving insolvency (rank)<br>DTF score for resolving insolvency (0–100)            | 77<br>47.81         |
|      | Time (years)<br>Cost (% of estate)   | 2.2<br>18.0         |
|      | Recovery rate (cents on the dollar)<br>Strength of insolvency framework index (0–16) | 36.6<br>9.0         |
|      | J  |                     |

|   |   |              |   | 🖌 Ref   |
|---|---|--------------|---|---|
|   | CROATIA   | 54           |   | Europe & Central Asia<br>Overall distance to frontier (DTF) score (0–100)                   |
|   | Ease of doing business rank (1–190)   | 51           |   |   |
|   | Starting a business (rank)<br>DTF score for starting a business (0–100)                             | 87<br>86.39  |   | Getting credit (rank)<br>DTF score for getting credit (0–100)                               |
|   | Procedures (number)   | 8            |   | Strength of legal rights index (0–12)   |
|   | Time (days)   | 7<br>7.2     |   | Depth of credit information index (0–8)   |
|   | Cost (% of income per capita)<br>Minimum capital (% of income per capita)                           | 12.5         |   | Credit bureau coverage (% of adults)<br>Credit registry coverage (% of adults)              |
| × | Dealing with construction permits (rank)  | 126          |   | Protecting minority investors (rank)  |
|   | DTF score for dealing with construction permits (0–100)<br>Procedures (number)                      | 63.00<br>18  |   | DTF score for protecting minority investors (0–100)<br>Extent of disclosure index (0–10)    |
|   | Time (days)   | 126          |   | Extent of director liability index (0–10)   |
|   | Cost (% of warehouse value)   | 9.4          |   | Ease of shareholder suits index (0–10)  |
|   | Building quality control index (0–15)   | 12.0         |   | Extent of shareholder rights index (0–10)<br>Extent of ownership and control index (0–10)   |
|   | Getting electricity (rank)<br>DTF score for getting electricity (0–100)                             | 75<br>76.26  |   | Extent of corporate transparency index (0–10)   |
|   | Procedures (number)   | 5            |   | Paying taxes (rank)   |
|   | Time (days)   | 65<br>298.5  |   | DTF score for paying taxes (0–100)  |
|   | Cost (% of income per capita)<br>Reliability of supply and transparency of tariffs index (0–8)      | 298.5        |   | Payments (number per year)<br>Time (hours per year)   |
|   |   | 50           |   | Total tax and contribution rate (% of profit)   |
| ~ | Registering property (rank)<br>DTF score for registering property (0–100)                           | 59<br>71.44  |   | Postfiling index (0–100)  |
|   | Procedures (number)   | 5            |   |   |
|   | Time (days)<br>Cost (% of property value)   | 62<br>4.0    |   |   |
|   | Quality of land administration index (0–30)   | 22.5         |   |   |
|   | CYPRUS  |              |   | Europe & Central Asia   |
|   | Ease of doing business rank (1–190)   | 53           |   | Overall distance to frontier (DTF) score (0–100)  |
|   | Starting a business (rank)  | 50           |   | Getting credit (rank)   |
|   | DTF score for starting a business (0–100)<br>Procedures (number)                                    | 91.19<br>5   |   | DTF score for getting credit (0–100)<br>Strength of legal rights index (0–12)               |
|   | Time (days)   | 6            |   | Depth of credit information index (0–8)   |
|   | Cost (% of income per capita)   | 12.4         |   | Credit bureau coverage (% of adults)  |
|   | Minimum capital (% of income per capita)  | 0.0          |   | Credit registry coverage (% of adults)  |
|   | Dealing with construction permits (rank)<br>DTF score for dealing with construction permits (0–100) | 120<br>63.99 |   | Protecting minority investors (rank)<br>DTF score for protecting minority investors (0–100) |
|   | Procedures (number)   | 8            |   | Extent of disclosure index (0–10)   |
|   | Time (days)   | 507          |   | Extent of director liability index (0–10)   |
|   | Cost (% of warehouse value)<br>Building quality control index (0–15)                                | 1.1<br>11.0  |   | Ease of shareholder suits index (0–10)<br>Extent of shareholder rights index (0–10)         |
|   |   | 67           |   | Extent of ownership and control index (0–10)  |
|   | Getting electricity (rank)<br>DTF score for getting electricity (0–100)                             | 67<br>78.32  |   | Extent of corporate transparency index (0–10)   |
|   | Procedures (number)   | 5            | × | Paying taxes (rank)   |
|   | Time (days)<br>Cost (% of income per capita)  | 137<br>133.2 |   | DTF score for paying taxes (0–100)<br>Payments (number per year)                            |
|   | Reliability of supply and transparency of tariffs index (0-8)                                       | 8            |   | Time (hours per year)   |
|   | Registering property (rank)   | 92           |   | Total tax and contribution rate (% of profit)<br>Postfiling index (0–100)                   |
|   | DTF score for registering property (0–100)  | 63.41        |   | ·   |
|   | Procedures (number)<br>Time (days)  | 7<br>9       |   |   |
|   | Cost (% of property value)  | 10.4         |   |   |
|   | Quality of land administration index (0–30)   | 23.0         |   |   |
|   | CZECH REPUBLIC<br>Ease of doing business rank (1–190)   | 30           |   | OECD high income<br>Overall distance to frontier (DTF) score (0–100)                        |
|   |   | 81           |   |   |
|   | Starting a business (rank)<br>DTF score for starting a business (0–100)                             | 87.44        |   | Getting credit (rank)<br>DTF score for getting credit (0–100)                               |
|   | Procedures (number)   | 8            |   | Strength of legal rights index $(0-12)$   |
|   | Time (days)<br>Cost (% of income per capita)  | 9<br>1.0     |   | Depth of credit information index (0–8)<br>Credit bureau coverage (% of adults)             |
|   | Minimum capital (% of income per capita)  | 0.0          |   | Credit registry coverage (% of adults)  |
|   | Dealing with construction permits (rank)  | 127          |   | Protecting minority investors (rank)  |
|   | DTF score for dealing with construction permits (0–100)<br>Procedures (number)                      | 62.77<br>21  |   | DTF score for protecting minority investors (0–100)<br>Extent of disclosure index (0–10)    |
|   | Time (days)   | 247          |   | Extent of disclosure index (o 10)<br>Extent of director liability index (0–10)              |
|   | Cost (% of warehouse value)<br>Building quality control index (0–15)                                | 0.2<br>12.0  |   | Ease of shareholder suits index (0–10)<br>Extent of shareholder rights index (0–10)         |
|   | building quarty control index (0-15)  | 12.0         |   | Extent of shareholder rights index (0–10)<br>Extent of ownership and control index (0–10)   |
|   | Getting electricity (rank)<br>DTF score for getting electricity (0–100)                             | 15<br>90.33  |   | Extent of corporate transparency index (0–10)   |
|   | Procedures (number)   | 4            | × |   |
|   | Time (days)<br>Cost (% of income per capita)  | 68<br>23.8   |   | DTF score for paying taxes (0–100)<br>Payments (number per year)                            |
|   | Reliability of supply and transparency of tariffs index (0–8)                                       | 23.8         |   | Time (hours per year)   |
|   | Podistoring property (rapk)   | 22           |   | Total tax and contribution rate (% of profit)<br>Postfiling index (0–100)                   |
|   | Registering property (rank)<br>DTF score for registering property (0–100)                           | 32<br>79.68  |   |   |
|   | Procedures (number)   | 4            |   |   |
|   | Time (days)<br>Cost (% of property value)   | 28<br>4.0    |   |   |

Cost (% of property value)

Quality of land administration index (0-30)

| aking it ea        | sier to do business X Change making it more diffic   |                             |
|--------------------|--|-----------------------------|
| 71.70              | GNI per capita (US\$)<br>Population  | 12,110<br>4,170,600         |
| 77<br>55.00        | Trading across borders (rank)<br>DTF score for trading across borders (0–100)  | 1<br>100.00                 |
| 5<br>6<br>100.0    | Time to export<br>Documentary compliance (hours)<br>Border compliance (hours)  | 1<br>0                      |
| 0.0<br>29          | Cost to export<br>Documentary compliance (US\$)<br>Border compliance (US\$)  | 0<br>0                      |
| 68.33<br>5<br>6    | <i>Time to import</i><br>Documentary compliance (hours)<br>Border compliance (hours)                                       | 1<br>0                      |
| 6<br>8<br>9<br>7   | Cost to import<br>Documentary compliance (US\$)<br>Border compliance (US\$)  | 0<br>0                      |
| 95<br>70.90        | Enforcing contracts (rank)<br>DTF score for enforcing contracts (0–100)<br>Time (days)                                     | 23<br>70.60<br>650          |
| 35<br>206<br>20.6  | Cost (% of claim)<br>Quality of judicial processes index (0–18)  | 15.2<br>13.0                |
| 61.20              | Resolving insolvency (rank)<br>DTF score for resolving insolvency (0–100)  | 60<br>55.11<br>3.1          |
|                    | Time (years)<br>Cost (% of estate)<br>Recovery rate (cents on the dollar)<br>Strength of insolvency framework index (0–16) | 14.5<br>32.7<br>12.0        |
|                    | GNI per capita (US\$)  | 23,680                      |
| <b>71.63</b>       | Population   | <b>1,170,125</b>            |
| 60.00<br>7         | Trading across borders (rank)<br>DTF score for trading across borders (0-100)<br>Time to export                            | 88.44                       |
| 5<br>72.9<br>0.0   | Documentary compliance (hours)<br>Border compliance (hours)<br>Cost to export  | 2<br>18                     |
| 43<br>63.33        | Documentary compliance (US\$)<br>Border compliance (US\$)<br><i>Time to import</i>   | 50<br>300                   |
| 8<br>4<br>7        | Documentary compliance (hours)<br>Border compliance (hours)<br>Cost to import  | 2<br>15                     |
| 6<br>6<br>7        | Documentary compliance (US\$)<br>Border compliance (US\$)  | 50<br>335                   |
| 44                 | Enforcing contracts (rank)<br>DTF score for enforcing contracts (0–100)  | 138<br>48.59                |
| 80.59<br>28<br>127 | Time (days)<br>Cost (% of claim)<br>Quality of judicial processes index (0–18)   | 1,100<br>16.4<br>8.0        |
| 22.7<br>76.07      | Resolving insolvency (rank)<br>DTF score for resolving insolvency (0–100)  | 21<br>78.46                 |
|                    | Time (years)<br>Cost (% of estate)<br>Recovery rate (cents on the dellar)  | 1.5<br>14.5<br>73.2         |
|                    | Recovery rate (cents on the dollar)<br>Strength of insolvency framework index (0–16)                                       | 12.5                        |
| 76.27              | GNI per capita (US\$)<br>Population  | 17,570<br>10,561,633        |
| 42<br>70.00        | Trading across borders (rank)<br>DTF score for trading across borders (0–100)  | 1<br>100.00                 |
| 7<br>7<br>79.5     | <i>Time to export</i><br>Documentary compliance (hours)<br>Border compliance (hours)                                       | 1<br>0                      |
| 7.0<br>62          | Cost to export<br>Documentary compliance (US\$)<br>Border compliance (US\$)  | 0<br>0                      |
| 58.33<br>2<br>6    | <i>Time to import</i><br>Documentary compliance (hours)<br>Border compliance (hours)                                       | 1<br>0                      |
| 9<br>6<br>7        | Cost to import<br>Documentary compliance (US\$)<br>Border compliance (US\$)  | 0<br>0                      |
| 53                 | Enforcing contracts (rank)<br>DTF score for enforcing contracts (0–100)  | 91<br>58.21                 |
| 79.26<br>8<br>248  | Time (days)<br>Cost (% of claim)<br>Quality of judicial processes index (0–18)   | 611<br>33.8<br>9.5          |
| 50.0<br>90.75      | Resolving insolvency (rank)<br>DTF score for resolving insolvency (0–100)  | 25<br>76.69                 |
|                    | Time (years)<br>Cost (% of estate)<br>Recovery rate (cents on the dollar)<br>Strength of insolvency framework index (0–16) | 2.1<br>17.0<br>67.0<br>13.0 |
|                    |  |                             |

Reform ma

Note: Most indicator sets refer to a case scenario in the largest business city of an economy, though for 11 economies the data are a population-weighted average for the two largest business cities. For some indicators a result of "no practice" may be recorded for an economy; see the data notes for more details. In starting a business, procedures (number), time (days) and cost (% of income per capita) are calculated as the average of both men and women. For the postfiling index, a result of "not applicable" may be recorded for an economy.

4.0

25.0

✓ Reform making it easier to do business **X** Change making it difficult to do bu

|   | DENMARK<br>Ease of doing business rank (1–190)   | 3  | OECD high income<br>Overall distance to from  |
|---|--|--|---|
|   | Starting a business (rank)   | 34   | Getting credit (rank)   |
|   | DTF score for starting a business (0–100)<br>Procedures (number)   | 92.50<br>5   | DTF score for getting cred<br>Strength of legal rights in   |
|   | Time (days)  | 3.5  | Depth of credit informatic  |
|   | Cost (% of income per capita)<br>Minimum capital (% of income per capita)  | 0.2<br>13.5  | Credit bureau coverage (<br>Credit registry coverage (  |
| × | Dealing with construction permits (rank)<br>DTF score for dealing with construction permits (0–100)  | 1<br>86.79   | Protecting minority in<br>DTF score for protecting n  |
|   | Procedures (number)  | 7  | Extent of disclosure index  |
|   | Time (days)<br>Cost (% of warehouse value)   | 64<br>1.4  | Extent of director liability<br>Ease of shareholder suits   |
|   | Building quality control index (0–15)  | 11.0   | Extent of shareholder righ<br>Extent of ownership and o   |
|   | Getting electricity (rank)<br>DTF score for getting electricity (0–100)  | 16<br>90.21  | Extent of corporate transp  |
|   | Procedures (number)<br>Time (days)   | 4<br>38  | Paying taxes (rank)<br>DTF score for paying taxes   |
|   | Cost (% of income per capita)  | 106.2  | Payments (number per ye   |
|   | Reliability of supply and transparency of tariffs index (0–8)  | 7  | Time (hours per year)<br>Total tax and contribution   |
|   | Registering property (rank)  | 11   | Postfiling index (0-100)  |
|   | DTF score for registering property (0–100)<br>Procedures (number)  | 89.88<br>3   |   |
|   | Time (days)  | 4  |   |
|   | Cost (% of property value)<br>Quality of land administration index (0–30)  | 0.6<br>24.5  |   |
|   | DJIBOUTI<br>Ease of doing business rank (1–190)  | 154  | Middle East & North<br>Overall distance to from   |
| ~ | Starting a business (rank)   |  | Getting credit (rank)   |
|   | DTF score for starting a business (0–100)<br>Procedures (number)   | 83.38<br>7   | DTF score for getting cred<br>Strength of legal rights in   |
|   | Time (days)  | 14   | Depth of credit information   |
|   | Cost (% of income per capita)<br>Minimum capital (% of income per capita)  | 35.2<br>0.0  | Credit bureau coverage (<br>Credit registry coverage (  |
|   |  |  |   |
| ~ | Dealing with construction permits (rank)<br>DTF score for dealing with construction permits (0–100)  | 84<br>68.48  | <ul> <li>Protecting minority in<br/>DTF score for protecting r</li> </ul>   |
|   | Procedures (number)<br>Time (days)   | 17<br>111  | Extent of disclosure index<br>Extent of director liability  |
|   | Cost (% of warehouse value)  | 5.4  | Ease of shareholder suits   |
|   | Building quality control index (0–15)  | 11.0   | Extent of shareholder right<br>Extent of ownership and o  |
|   | Getting electricity (rank)   | 169  | Extent of corporate transp  |
|   | DTF score for getting electricity (0–100)<br>Procedures (number)   | 40.75<br>4   | Paying taxes (rank)   |
|   | Time (days)  | 105  |   |
|   |  | 125<br>5 979 9   |   |
|   | Cost (% of income per capita)<br>Reliability of supply and transparency of tariffs index (0–8)   | 5,979.9<br>0   | Payments (number per ye<br>Time (hours per year)  |
| ~ | Cost (% of income per capita)<br>Reliability of supply and transparency of tariffs index (0–8)   | 5,979.9  | Payments (number per ye<br>Time (hours per year)  |
| ~ | Cost (% of income per capita)<br>Reliability of supply and transparency of tariffs index (0–8)<br><b>Registering property</b> (rank)<br>DTF score for registering property (0–100)   | 5,979.9<br>0<br>168<br>42.65   | Payments (number per yea<br>Time (hours per year)<br>Total tax and contribution   |
| ~ | Cost (% of income per capita)<br>Reliability of supply and transparency of tariffs index (0–8)<br><b>Registering property</b> (rank)   | 5,979.9<br>0<br>168  | Total tax and contribution  |
| • | Cost (% of income per capita)<br>Reliability of supply and transparency of tariffs index (0–8)<br><b>Registering property</b> (rank)<br>DTF score for registering property (0–100)<br>Procedures (number)<br>Time (days)<br>Cost (% of property value)   | 5,979.9<br>0<br>168<br>42.65<br>6<br>39<br>12.7  | Payments (number per yea<br>Time (hours per year)<br>Total tax and contribution   |
| ~ | Cost (% of income per capita)<br>Reliability of supply and transparency of tariffs index (0–8)<br><b>Registering property</b> (rank)<br>DTF score for registering property (0–100)<br>Procedures (number)<br>Time (days)<br>Cost (% of property value)<br>Quality of land administration index (0–30)  | 5,979.9<br>0<br>168<br>42.65<br>6<br>39  | Payments (number per yea<br>Time (hours per year)<br>Total tax and contribution<br>Postfiling index (0–100)   |
| v | Cost (% of income per capita)<br>Reliability of supply and transparency of tariffs index (0–8)<br><b>Registering property</b> (rank)<br>DTF score for registering property (0–100)<br>Procedures (number)<br>Time (days)<br>Cost (% of property value)   | 5,979.9<br>0<br>168<br>42.65<br>6<br>39<br>12.7  | Payments (number per yea<br>Time (hours per year)<br>Total tax and contribution   |
| • | Cost (% of income per capita)<br>Reliability of supply and transparency of tariffs index (0–8)<br><b>Registering property</b> (rank)<br>DTF score for registering property (0–100)<br>Procedures (number)<br>Time (days)<br>Cost (% of property value)<br>Quality of land administration index (0–30)<br>DOMINICA<br>Ease of doing business rank (1–190)<br>Starting a business (rank)   | 5,979.9<br>0<br>168<br>42.65<br>6<br>39<br>12.7<br>4.5<br><b>98</b><br>67  | Payments (number per year)<br>Time (hours per year)<br>Total tax and contribution<br>Postfiling index (0–100)<br>Latin America & Car<br>Overall distance to from<br>Getting credit (rank)   |
| • | Cost (% of income per capita)<br>Reliability of supply and transparency of tariffs index (0–8)<br><b>Registering property</b> (rank)<br>DTF score for registering property (0–100)<br>Procedures (number)<br>Time (days)<br>Cost (% of property value)<br>Quality of land administration index (0–30)<br><b>DOMINICA</b><br>Ease of doing business rank (1–190)<br>Starting a business (rank)<br>DTF score for starting a business (0–100)<br>Procedures (number)  | 5,979.9<br>0<br>168<br>42.65<br>6<br>39<br>12.7<br>4.5<br><b>98</b><br>67<br>89.29<br>5  | Payments (number per year)<br>Time (hours per year)<br>Total tax and contribution<br>Postfiling index (0–100)<br>Latin America & Car<br>Overall distance to from<br>Getting credit (rank)<br>DTF score for getting cred<br>Strength of legal rights in  |
| ~ | Cost (% of income per capita)<br>Reliability of supply and transparency of tariffs index (0–8)<br><b>Registering property</b> (rank)<br>DTF score for registering property (0–100)<br>Procedures (number)<br>Time (days)<br>Cost (% of property value)<br>Quality of land administration index (0–30)<br>DOMINICA<br>Ease of doing business rank (1–190)<br>Starting a business (rank)<br>DTF score for starting a business (0–100)<br>Procedures (number)<br>Time (days)  | 5,979.9<br>0<br>168<br>42.65<br>6<br>39<br>12.7<br>4.5<br><b>98</b><br><b>98</b><br>67<br>89.29<br>5<br>12   | Payments (number per year)<br>Time (hours per year)<br>Total tax and contribution<br>Postfiling index (0–100)<br>Latin America & Car<br>Overall distance to from<br>Getting credit (rank)<br>DTF score for getting cred<br>Strength of legal rights in<br>Depth of credit informatic  |
| ~ | Cost (% of income per capita)<br>Reliability of supply and transparency of tariffs index (0–8)<br><b>Registering property</b> (rank)<br>DTF score for registering property (0–100)<br>Procedures (number)<br>Time (days)<br>Cost (% of property value)<br>Quality of land administration index (0–30)<br><b>DOMINICA</b><br>Ease of doing business rank (1–190)<br>Starting a business (rank)<br>DTF score for starting a business (0–100)<br>Procedures (number)  | 5,979.9<br>0<br>168<br>42.65<br>6<br>39<br>12.7<br>4.5<br><b>98</b><br>67<br>89.29<br>5  | Payments (number per year)<br>Time (hours per year)<br>Total tax and contribution<br>Postfiling index (0–100)<br>Latin America & Car<br>Overall distance to from<br>Getting credit (rank)<br>DTF score for getting cred<br>Strength of legal rights in  |
| ~ | Cost (% of income per capita)<br>Reliability of supply and transparency of tariffs index (0–8)<br><b>Registering property (</b> rank)<br>DTF score for registering property (0–100)<br>Procedures (number)<br>Time (days)<br>Cost (% of property value)<br>Quality of land administration index (0–30)<br><b>DOMINICA</b><br>Ease of doing business rank (1–190)<br><b>Starting a business</b> (rank)<br>DTF score for starting a business (0–100)<br>Procedures (number)<br>Time (days)<br>Cost (% of income per capita)  | 5,979.9<br>0<br>168<br>42.65<br>6<br>39<br>12.7<br>4.5<br><b>98</b><br>67<br>89.29<br>5<br>12<br>15.5  | Payments (number per year)<br>Time (hours per year)<br>Total tax and contribution<br>Postfiling index (0–100)<br>Latin America & Carr<br>Overall distance to from<br>Getting credit (rank)<br>DTF score for getting cred<br>Strength of legal rights in<br>Depth of credit informatic<br>Credit bureau coverage (9  |
| ~ | Cost (% of income per capita)<br>Reliability of supply and transparency of tariffs index (0–8)<br><b>Registering property (rank)</b><br>DTF score for registering property (0–100)<br>Procedures (number)<br>Time (days)<br>Cost (% of property value)<br>Quality of land administration index (0–30)<br><b>DOMINICA</b><br><b>Ease of doing business rank (1–190)</b><br><b>Starting a business (rank)</b><br>DTF score for starting a business (0–100)<br>Procedures (number)<br>Time (days)<br>Cost (% of income per capita)<br>Minimum capital (% of income per capita)<br><b>Dealing with construction permits (rank)</b><br>DTF score for dealing with construction permits (0–100)  | 5,979.9<br>0<br>168<br>42.65<br>6<br>39<br>12.7<br>4.5<br>98<br>89.29<br>5<br>12<br>5<br>5<br>12<br>15.5<br>0.0<br>74<br>70.07   | Payments (number per year)<br>Time (hours per year)<br>Total tax and contribution<br>Postfiling index (0–100)<br>Latin America & Carr<br>Overall distance to from<br>Getting credit (rank)<br>DTF score for getting cred<br>Strength of legal rights im<br>Depth of credit informatic<br>Credit bureau coverage (?<br>Credit registry coverage (S<br>Protecting minority im<br>DTF score for protecting n   |
| ~ | Cost (% of income per capita)<br>Reliability of supply and transparency of tariffs index (0–8)<br><b>Registering property (</b> rank)<br>DTF score for registering property (0–100)<br>Procedures (number)<br>Time (days)<br>Cost (% of property value)<br>Quality of land administration index (0–30)<br><b>DOMINICA</b><br>Ease of doing business rank (1–190)<br><b>Starting a business</b> (rank)<br>DTF score for starting a business (0–100)<br>Procedures (number)<br>Time (days)<br>Cost (% of income per capita)<br>Minimum capital (% of income per capita)<br>Dealing with construction permits (rank)  | 5,979.9<br>0<br>168<br>42.65<br>6<br>39<br>12.7<br>4.5<br>98<br>67<br>89.29<br>5<br>12<br>15.5<br>0.0<br>74  | Payments (number per year)<br>Time (hours per year)<br>Total tax and contribution<br>Postfiling index (0–100)<br>Postfiling index (0–100)<br>Coreall distance to from<br>Getting credit (rank)<br>DTF score for getting cred<br>Strength of legal rights in<br>Depth of credit informatio<br>Credit bureau coverage (9<br>Credit registry coverage (9<br>Protecting minority im<br>DTF score for protecting on<br>Extent of disclosure index<br>Extent of director liability  |
| ~ | Cost (% of income per capita)<br>Reliability of supply and transparency of tariffs index (0–8)<br><b>Registering property (</b> rank)<br>DTF score for registering property (0–100)<br>Procedures (number)<br>Time (days)<br>Cost (% of property value)<br>Quality of land administration index (0–30)<br><b>DOMINICA</b><br><b>Ease of doing business rank (1–190)</b><br><b>Starting a business (</b> rank)<br>DTF score for starting a business (0–100)<br>Procedures (number)<br>Time (days)<br>Cost (% of income per capita)<br>Minimum capital (% of income per capita)<br><b>Dealing with construction permits (</b> rank)<br>DTF score for dealing with construction permits (0–100)<br>Procedures (number)<br>Time (days)<br>Cost (% of warehouse value)  | 5,979.9<br>0<br>168<br>42,65<br>6<br>39<br>12,7<br>4,5<br>98<br>89,29<br>5<br>12<br>55<br>12<br>15,5<br>0,00<br>74<br>70,07<br>11<br>11<br>10,3  | Payments (number per year)<br>Time (hours per year)<br>Total tax and contribution<br>Postfiling index (0–100)<br>Postfiling index (0–100)<br>Coverall distance to from<br>Getting credit (rank)<br>DTF score for getting cred<br>Strength of legal rights in<br>Depth of credit informatio<br>Credit bureau coverage (9<br>Credit registry coverage (9<br>Credit registry coverage (9<br>Protecting minority im<br>DTF score for protecting m<br>Extent of disclosure index<br>Extent of director liability<br>Ease of shareholder suits  |
| ~ | Cost (% of income per capita)<br>Reliability of supply and transparency of tariffs index (0–8)<br><b>Registering property (</b> rank)<br>DTF score for registering property (0–100)<br>Procedures (number)<br>Time (days)<br>Cost (% of property value)<br>Quality of land administration index (0–30)<br><b>DOMINICA</b><br>Ease of doing business rank (1–190)<br><b>Starting a business</b> (rank)<br>DTF score for starting a business (0–100)<br>Procedures (number)<br>Time (days)<br>Cost (% of income per capita)<br>Minimum capital (% of income per capita)<br>DEALING to the construction permits (0–100)<br>Procedures (number)<br>Time (days)<br>Cost (% of warehouse value)<br>Building quality control index (0–15)   | 5,979.9<br>0<br>168<br>42.65<br>6<br>39<br>12.7<br>4.5<br><b>98</b><br>67<br>89.29<br>5<br>12<br>15.5<br>0.0<br>74<br>70.07<br>11<br>191<br>0.3<br>8.0   | Payments (number per year)<br>Time (hours per year)<br>Total tax and contribution<br>Postfiling index (0–100)<br>Postfiling index (0–100)<br>Certing credit (rank)<br>DTF score for getting cred<br>Stength of legal rights in<br>Depth of credit informatic<br>Credit bureau coverage (9<br>Credit registry coverage (5<br>Protecting minority im<br>DTF score for protecting n<br>Extent of disclosure index<br>Extent of disclosure index<br>Extent of disclosure index<br>Extent of shareholder suits<br>Extent of shareholder suits<br>Extent of ownership and c   |
| ~ | Cost (% of income per capita)<br>Reliability of supply and transparency of tariffs index (0–8)<br><b>Registering property (rank)</b><br>DTF score for registering property (0–100)<br>Procedures (number)<br>Time (days)<br>Cost (% of property value)<br>Quality of land administration index (0–30)<br><b>DOMINICA</b><br><b>Ease of doing business rank (1–190)</b><br><b>Starting a business (rank)</b><br>DTF score for starting a business (0–100)<br>Procedures (number)<br>Time (days)<br>Cost (% of income per capita)<br>Minimum capital (% of income per capita)<br>Dealing with construction permits (rank)<br>DTF score for dealing with construction permits (0–100)<br>Procedures (number)<br>Time (days)<br>Cost (% of warehouse value)<br>Building quality control index (0–15)<br><b>Getting electricity (rank)</b>  | 5,979.9<br>0<br>168<br>42,65<br>6<br>39<br>12,7<br>4,5<br>98<br>89,29<br>5<br>12<br>55<br>12<br>15,5<br>0,00<br>74<br>70,07<br>11<br>11<br>10,3  | Payments (number per year)<br>Time (hours per year)<br>Total tax and contribution<br>Postfiling index (0–100)<br>Postfiling index (0–100)<br>Diff score for getting cred<br>Strength of legal rights im<br>Depth of credit informatic<br>Credit bureau coverage (9<br>Credit registry coverage (5<br>Protecting minority im<br>DIFf score for protecting on<br>Extent of disclosure index<br>Extent of disclosure index<br>Extent of shareholder righ   |
| ~ | Cost (% of income per capita)<br>Reliability of supply and transparency of tariffs index (0–8)<br><b>Registering property (</b> rank)<br>DTF score for registering property (0–100)<br>Procedures (number)<br>Time (days)<br>Cost (% of property value)<br>Quality of land administration index (0–30)<br><b>DOMINICA</b><br><b>Ease of doing business rank (1–190)</b><br><b>Starting a business (</b> rank)<br>DTF score for starting a business (0–100)<br>Procedures (number)<br>Time (days)<br>Cost (% of income per capita)<br>Minimum capital (% of income per capita)<br>Delaling with construction permits (rank)<br>DTF score for dealing with construction permits (0–100)<br>Procedures (number)<br>Time (days)<br>Cost (% of warehouse value)<br>Building quality control index (0–15)<br><b>Getting electricity (</b> rank)<br>DTF score for getting electricity (0–100)<br>Procedures (number)  | 5,979.9<br>0<br>168<br>42.65<br>6<br>39<br>12.7<br>4.5<br>98<br>67<br>89.29<br>5<br>12<br>15.5<br>0.0<br>74<br>70.07<br>11<br>191<br>0.3<br>8.0<br>44<br>82.43<br>5  | Payments (number per year)<br>Time (hours per year)<br>Total tax and contribution<br>Postfiling index (0–100)<br>Postfiling index (0–100)<br>Control tax and contribution<br>Postfiling credit (rank)<br>DTF score for getting credit<br>Strength of legal rights in<br>Depth of credit informatic<br>Credit bureau coverage (9<br>Credit registry coverage (10<br>Protecting minority in<br>DTF score for protecting rights<br>Extent of disclosure index<br>Extent of disclosure index<br>Extent of director liability<br>Ease of shareholder suits<br>Extent of corporate transp<br>Paying taxes (rank)  |
| ~ | Cost (% of income per capita)<br>Reliability of supply and transparency of tariffs index (0–8)<br><b>Registering property (rank)</b><br>DTF score for registering property (0–100)<br>Procedures (number)<br>Time (days)<br>Cost (% of property value)<br>Quality of land administration index (0–30)<br><b>DOMINICA</b><br>Ease of doing business rank (1–190)<br><b>Starting a business (rank)</b><br>DTF score for starting a business (0–100)<br>Procedures (number)<br>Time (days)<br>Cost (% of income per capita)<br>Minimum capital (% of income per capita)<br>DE score for dealing with construction permits (0–100)<br>Procedures (number)<br>Time (days)<br>Cost (% of warehouse value)<br>Building quality control index (0–15)<br><b>Getting electricity (rank)</b><br>DTF score for getting electricity (0–100)   | 5,979.9<br>0<br>168<br>42.65<br>6<br>39<br>12.7<br>4.5<br><b>98</b><br>67<br>89.29<br>5<br>12<br>15.5<br>0.0<br>74<br>70.07<br>11<br>19.3<br>8.0<br>46<br>82.43  | Payments (number per year)<br>Time (hours per year)<br>Total tax and contribution<br>Postfiling index (0–100)<br>Postfiling index (0–100)<br>Latin America & Car<br>Overall distance to fro<br>Getting credit (rank)<br>DTF score for getting cred<br>Strength of legal rights in<br>Depth of credit informatic<br>Credit bureau coverage (9<br>Credit registry coverage (9<br>Protecting minority in<br>DTF score for protecting re<br>Extent of disclosure index<br>Extent of director liability<br>Ease of shareholder rajb<br>Extent of comporate transpi<br>extent of comporate transpi<br>Paying taxes (rank)<br>DTF score for paying taxe  |
| ~ | Cost (% of income per capita)<br>Reliability of supply and transparency of tariffs index (0–8)<br><b>Registering property (</b> rank)<br>DTF score for registering property (0–100)<br>Procedures (number)<br>Time (days)<br>Cost (% of property value)<br>Quality of land administration index (0–30)<br><b>DOMINICA</b><br>Ease of doing business rank (1–190)<br><b>Starting a business (</b> rank)<br>DTF score for starting a business (0–100)<br>Procedures (number)<br>Time (days)<br>Cost (% of income per capita)<br>Minimum capital (% of income per capita)<br>Dealing with construction permits (rank)<br>DTF score for dealing with construction permits (0–100)<br>Procedures (number)<br>Time (days)<br>Cost (% of warehouse value)<br>Building quality control index (0–15)<br><b>Getting electricity (</b> rank)<br>DTF score for getting electricity (0–100)<br>Procedures (number)<br>Time (days)   | 5,979.9<br>0<br>168<br>42,65<br>39<br>12,7<br>4,5<br><b>98</b><br><b>67</b><br><b>89.29</b><br>5<br>12<br>5<br>12,7<br>4,5<br>5<br>12,7<br>4,5<br>5<br>12,7<br>4,5<br>5<br>12,7<br>4,5<br>5<br>12,5<br>0,00<br>74<br>70,07<br>11<br>11<br>9,1<br>9,3<br>8,00<br>46<br><b>82,43</b><br>5,01<br>9,1<br>19,1<br>19,1<br>19,1<br>19,1<br>19,1<br>19,1<br>19  | Payments (number per year)<br>Time (hours per year)<br>Total tax and contribution<br>Postfiling index (0–100)<br>Postfiling index (0–100)<br>Certing credit (rank)<br>DTF score for getting cred<br>Strength of legal rights in<br>DTF score for getting cred<br>Strength of legal rights in<br>DTF score for protecting rights<br>Credit bureau coverage (9<br>Credit registry coverage (10<br>Protecting minority im<br>DTF score for protecting rights<br>Extent of disclosure index<br>Extent of disclosure index<br>Extent of shareholder rights<br>Extent of shareholder rights<br>Extent of corporate transport<br>Extent of corporate transport<br>Paying taxes (rank)<br>DTF score for paying taxe<br>Payments (number per year) |
|   | Cost (% of income per capita)<br>Reliability of supply and transparency of tariffs index (0–8)<br><b>Registering property (rank)</b><br>DTF score for registering property (0–100)<br>Procedures (number)<br>Time (days)<br>Cost (% of property value)<br>Quality of land administration index (0–30)<br><b>DOMINICA</b><br><b>Ease of doing business rank (1–190)</b><br><b>Starting a business (rank)</b><br>DTF score for starting a business (0–100)<br>Procedures (number)<br>Time (days)<br>Cost (% of income per capita)<br>Minimum capital (% of income per capita)<br>Dealing with construction permits (rank)<br>DTF score for dealing with construction permits (0–100)<br>Procedures (number)<br>Time (days)<br>Cost (% of warehouse value)<br>Building quality control index (0–15)<br><b>Getting electricity (rank)</b><br>DTF score for getting electricity (0–100)<br>Procedures (number)<br>Time (days)<br>Cost (% of income per capita)  | 5,979.9<br>0<br>168<br>42.65<br>6<br>39<br>12.7<br>4.5<br><b>98</b><br><b>89.29</b><br>5<br>125<br>5<br>125<br>155<br>0.0<br><b>74</b><br>70.07<br>11<br>190.3<br>8.0<br><b>46</b><br><b>82.43</b><br>5<br>1<br>466.1  | Payments (number per year)<br>Time (hours per year)<br>Total tax and contribution<br>Postfiling index (0–100)<br>Postfiling index (0–100)<br>Certing credit (rank)<br>DTF score for getting cred<br>Strength of legal rights in<br>DTF score for getting cred<br>Strength of legal rights in<br>DTF score for protecting rights<br>Credit bureau coverage (9<br>Credit registry coverage (10<br>Protecting minority im<br>DTF score for protecting rights<br>Extent of disclosure index<br>Extent of disclosure index<br>Extent of shareholder rights<br>Extent of shareholder rights<br>Extent of corporate transport<br>Extent of corporate transport<br>Paying taxes (rank)<br>DTF score for paying taxe<br>Payments (number per year) |
|   | Cost (% of income per capita)<br>Reliability of supply and transparency of tariffs index (0–8)<br><b>Registering property (</b> rank)<br>DTF score for registering property (0–100)<br>Procedures (number)<br>Time (days)<br>Cost (% of property value)<br>Quality of land administration index (0–30)<br><b>DOMINICA</b><br>Ease of doing business rank (1–190)<br><b>Starting a business</b> (rank)<br>DTF score for starting a business (0–100)<br>Procedures (number)<br>Time (days)<br>Cost (% of income per capita)<br>Minimum capital (% of income per capita)<br>Dealing with construction permits (rank)<br>DTF score for dealing with construction permits (0–100)<br>Procedures (number)<br>Time (days)<br>Cost (% of warehouse value)<br>Building quality control index (0–15)<br><b>Getting electricity</b> (rank)<br>DTF score for getting electricity (0–100)<br>Procedures (number)<br>Time (days)<br>Cost (% of income per capita)<br>Reliability of supply and transparency of tariffs index (0–8)<br><b>Registering property</b> (rank)<br>DTF score for registering property (0–100)                       | 5,979.9<br>0<br>168<br>42.65<br>6<br>39<br>12.7<br>4.5<br>98<br>8<br>98<br>67<br>89.29<br>5<br>12<br>15.5<br>0.0<br>74<br>70.07<br>11<br>191<br>0.3<br>8.0<br>74<br>70.07<br>11<br>191<br>0.3<br>8.0<br>6<br>6<br>146.61<br>7<br>7<br>155<br>6<br>6<br>147<br>6<br>6<br>82.43<br>5<br>6<br>6<br>147<br>7<br>155<br>7<br>155<br>7<br>155<br>80.29<br>157<br>155<br>155<br>155<br>155<br>155<br>155<br>155<br>155<br>155 | Payments (number per year)<br>Time (hours per year)<br>Total tax and contribution<br>Postfiling index (0–100)<br>Postfiling index (0–100)<br><b>Latin America &amp; Car</b><br><b>Overall distance to fro</b><br><b>Getting credit</b> (rank)<br><b>DTF score for getting cred</b><br>Strength of legal rights in<br>Depth of credit informatic<br>Credit bureau coverage (?<br><b>Protecting minority in</b><br>DTF score for protecting or<br>Extent of disclosure index<br>Extent of disclosure index<br>Extent of director liability<br>Ease of shareholder raity<br>Extent of cownership and<br>Extent of cownership and<br>Extent of corporate transp<br><b>Paying taxes</b> (rank)<br>DTF score for paying taxe<br>Payments (number per year)<br>Total tax and contribution  |
|   | Cost (% of income per capita)<br>Reliability of supply and transparency of tariffs index (0–8)<br><b>Registering property (rank)</b><br>DTF score for registering property (0–100)<br>Procedures (number)<br>Time (days)<br>Cost (% of property value)<br>Quality of land administration index (0–30)<br>DOMINICA<br>Ease of doing business rank (1–190)<br>Starting a business (rank)<br>DTF score for starting a business (0–100)<br>Procedures (number)<br>Time (days)<br>Cost (% of income per capita)<br>Minimum capital (% of income per capita)<br>Dealing with construction permits (rank)<br>DTF score for dealing with construction permits (0–100)<br>Procedures (number)<br>Time (days)<br>Cost (% of warehouse value)<br>Building quality control index (0–15)<br>Getting electricity (rank)<br>DTF score for getting electricity (0–100)<br>Procedures (number)<br>Time (days)<br>Cost (% of income per capita)<br>Registering property (rank)<br>DTF score for registering property (0–100)<br>Procedures (number)<br>Time (days)   | 5,979.9<br>0<br>168<br>42.65<br>6<br>39<br>12.7<br>4.5<br><b>98</b><br>67<br>89.29<br>5<br>12<br>15.5<br>0.0<br>74<br>70.07<br>11<br>191<br>0.3<br>8.0<br>46<br>82.43<br>5<br>61<br>466.1<br>7<br>7<br>4<br>46.1<br>7<br>7   | Payments (number per year)<br>Time (hours per year)<br>Total tax and contribution<br>Postfiling index (0–100)<br>Postfiling index (0–100)<br>Postfiling index (0–100)<br>Coverall distance to from<br>Getting credit (rank)<br>DTF score for getting cred<br>Strength of legal rights in<br>Depth of credit informatio<br>Credit bureau coverage (9<br>Credit registry coverage (9<br>Protecting minority im<br>DTF score for protecting on<br>Extent of disclosure index<br>Extent of comported transp<br>Paying taxes (rank)<br>DTF score for paying taxes<br>Payments (number per year)<br>Total tax and contribution  |
|   | Cost (% of income per capita)<br>Reliability of supply and transparency of tariffs index (0–8)<br><b>Registering property (</b> rank)<br>DTF score for registering property (0–100)<br>Procedures (number)<br>Time (days)<br>Cost (% of property value)<br>Quality of land administration index (0–30)<br><b>DOMINICA</b><br>Ease of doing business rank (1–190)<br><b>Starting a business (</b> rank)<br>DTF score for starting a business (0–100)<br>Procedures (number)<br>Time (days)<br>Cost (% of income per capita)<br>Minimum capital (% of income per capita)<br>Dealing with construction permits (rank)<br>DTF score for dealing with construction permits (0–100)<br>Procedures (number)<br>Time (days)<br>Cost (% of warehouse value)<br>Building quality control index (0–15)<br><b>Getting electricity (</b> rank)<br>DTF score for getting electricity (0–100)<br>Procedures (number)<br>Time (days)<br>Cost (% of income per capita)<br>Reliability of supply and transparency of tariffs index (0–8)<br><b>Registering property</b> (rank)<br>DTF score for getsting property (0–100)<br>Procedures (number) | 5,979.9<br>0<br>168<br>42,65<br>6<br>39<br>12.7<br>4.5<br>98<br>89,29<br>5<br>12,7<br>4,5<br>5<br>0,0<br>7<br>4<br>70,07<br>11<br>191<br>0,3<br>8,0<br>7<br>4<br>6<br>82,43<br>61<br>466,1<br>7<br>7<br>164<br>43,00<br>5  | Payments (number per year)<br>Time (hours per year)<br>Total tax and contribution<br>Postfiling index (0–100)<br>Postfiling index (0–100)<br>Postfiling index (0–100)<br>Coverall distance to from<br>Getting credit (rank)<br>DTF score for getting cred<br>Strength of legal rights in<br>Depth of credit informatio<br>Credit bureau coverage (9<br>Credit registry coverage (9<br>Protecting minority im<br>DTF score for protecting on<br>Extent of disclosure index<br>Extent of comported transp<br>Paying taxes (rank)<br>DTF score for paying taxes<br>Payments (number per year)<br>Total tax and contribution  |

|   | OECD high income<br>Overall distance to frontier (DTF) score (0–100)                          | 84.06             | (<br>F |
|---|---|-------------------|--------|
|   | Getting credit (rank)   | 42                | 1      |
|   | DTF score for getting credit (0–100)  | 70.00             | 0      |
|   | Strength of legal rights index (0–12)<br>Depth of credit information index (0–8)              | 8<br>6            | 1<br>C |
|   | Credit bureau coverage (% of adults)  | 7.4               | E      |
|   | Credit registry coverage (% of adults)  | 0.0               | (      |
|   | Protecting minority investors (rank)  | 33                | E      |
|   | DTF score for protecting minority investors (0–100)<br>Extent of disclosure index (0–10)      | 66.67<br>7        | 1<br>[ |
|   | Extent of director liability index (0–10)   | 5                 | E      |
|   | Ease of shareholder suits index (0–10)<br>Extent of shareholder rights index (0–10)           | 8<br>6            | (      |
|   | Extent of ownership and control index (0–10)  | 5<br>9            | E      |
|   | Extent of corporate transparency index (0–10)   | 9                 | E      |
|   | Paying taxes (rank)   | 8<br>91.22        | 0<br>T |
|   | DTF score for paying taxes (0–100)<br>Payments (number per year)                              | 10                | (      |
|   | Time (hours per year)<br>Total tax and contribution rate (% of profit)                        | 130<br>24.2       | C      |
|   | Postfiling index (0–100)  | 89.06             | F      |
|   |   |                   | 0      |
|   |   |                   | T<br>C |
|   |   |                   | F      |
|   | Middle East & North Africa  |                   | د<br>( |
|   | Overall distance to frontier (DTF) score (0–100)  | 49.58             | F      |
| ~ | Getting credit (rank)   | 183               | 1      |
|   | DTF score for getting credit (0-100)  | 5.00              | 0      |
|   | Strength of legal rights index (0–12)<br>Depth of credit information index (0–8)              | 1<br>0            | 1<br>C |
|   | Credit bureau coverage (% of adults)  | 0.0               | E      |
|   | Credit registry coverage (% of adults)  | 0.4               | (<br>[ |
| ~ | Protecting minority investors (rank)  | 96<br>51.67       | E<br>7 |
|   | DTF score for protecting minority investors (0–100)<br>Extent of disclosure index (0–10)      | 51.67             | 0      |
|   | Extent of director liability index (0–10)<br>Ease of shareholder suits index (0–10)           | 7<br>3            | E      |
|   | Extent of shareholder rights index (0–10)   | 6                 | 0      |
|   | Extent of ownership and control index (0–10)<br>Extent of corporate transparency index (0–10) | 5<br>3            | E      |
|   |   |                   | E      |
|   | Paying taxes (rank)<br>DTF score for paying taxes (0–100)                                     | 108<br>68.91      | C<br>T |
|   | Payments (number per year)  | 35                | (      |
|   | Time (hours per year)<br>Total tax and contribution rate (% of profit)                        | 76<br>37.7        | (      |
|   | Postfiling index (0–100)  | 49.57             | F      |
|   |   |                   | C<br>T |
|   |   |                   | (      |
|   |   |                   | F      |
|   | Latin America & Caribbean   |                   | (      |
|   | Overall distance to frontier (DTF) score (0–100)  | 60.96             | F      |
|   | Getting credit (rank)   | 142               | 1      |
|   | DTF score for getting credit (0–100)<br>Strength of legal rights index (0–12)                 | <u>30.00</u><br>6 | 1      |
|   | Depth of credit information index (0-8)   | 0                 | [      |
|   | Credit bureau coverage (% of adults)<br>Credit registry coverage (% of adults)                | 0.0<br>0.0        | E      |
|   |   | 06                | [      |
|   | Protecting minority investors (rank)<br>DTF score for protecting minority investors (0–100)   | 96<br>51.67       | E<br>7 |
|   | Extent of disclosure index (0–10)   | 4                 | [      |
|   | Extent of director liability index (0–10)<br>Ease of shareholder suits index (0–10)           | 8<br>8            | E      |
|   | Extent of shareholder rights index (0–10)<br>Extent of ownership and control index (0–10)     | 4<br>4            | E      |
|   | Extent of corporate transparency index (0–10)   | 3                 |        |
|   | Paying taxes (rank)   | 77                | E      |
|   | DTF score for paying taxes (0-100)  | 74.91             | Т      |
|   | Payments (number per year)<br>Time (hours per year)   | 37<br>117         | (      |
|   | Total tax and contribution rate (% of profit)   | 35.2              |        |
|   | Postfiling index (0–100)  | 79.66             | F      |
|   |   |                   | T      |
|   |   |                   | C<br>F |
|   |   |                   |        |

| sie | r to do business X Change making it more difficult                                   | to do business      |
|-----|--|---------------------|
| _   | GNI per capita (US\$)<br>Population  | 56,730<br>5,731,118 |
|     | Trading across borders (rank)<br>DTF score for trading across borders (0–100)        | 1 100.00            |
|     | Time to export<br>Documentary compliance (hours)<br>Border compliance (hours)        | 1 0                 |
|     | Cost to export<br>Documentary compliance (US\$)<br>Border compliance (US\$)          | 0                   |
|     | Time to import<br>Documentary compliance (hours)<br>Border compliance (hours)        | 1<br>0              |
|     | Cost to import<br>Documentary compliance (US\$)<br>Border compliance (US\$)          | 0                   |
|     | Enforcing contracts (rank)<br>DTF score for enforcing contracts (0–100)              | 32<br>68.37         |
|     | Time (days)  | 485                 |
|     | Cost (% of claim)<br>Quality of judicial processes index (0–18)                      | 23.3<br>11.0        |
|     | Resolving insolvency (rank)<br>DTF score for resolving insolvency (0–100)            | 7<br>84.93          |
|     | Time (years)<br>Cost (% of estate)   | 1.0<br>4.0          |
|     | Recovery rate (cents on the dollar)<br>Strength of insolvency framework index (0–16) | 88.1<br>12.0        |
|     | GNI per capita (US\$)<br>Population  | 1,908<br>942,333    |
|     | Trading across borders (rank)  | 159                 |
|     | DTF score for trading across borders (0–100)<br>Time to export                       | 51.87               |
|     | Documentary compliance (hours)<br>Border compliance (hours)                          | 72<br>109           |
|     | Cost to export<br>Documentary compliance (US\$)<br>Border compliance (US\$)          | 95<br>944           |
|     | Time to import<br>Documentary compliance (hours)<br>Border compliance (hours)        | 50<br>78            |
|     | Cost to import<br>Documentary compliance (US\$)<br>Border compliance (US\$)          | 100<br>1,209        |
|     | Enforcing contracts (rank)<br>DTF score for enforcing contracts (0–100)              | 175<br>34.78        |
|     | Time (days)<br>Cost (% of claim)   | 1,025<br>34.0       |
|     | Quality of judicial processes index (0–18)   | 3.0                 |
|     | Resolving insolvency (rank)<br>DTF score for resolving insolvency (0–100)            | 73<br>48.32         |
|     | Time (years)<br>Cost (% of estate)   | 2.3<br>11.0         |
|     | Recovery rate (cents on the dollar)  | 37.5                |
|     | Strength of insolvency framework index (0–16)  | 9.0<br>6.750        |
|     | Population   | 73,543              |
|     | Trading across borders (rank)<br>DTF score for trading across borders (0–100)        | 81<br>74.26         |
|     | Time to export<br>Documentary compliance (hours)<br>Border compliance (hours)        | 12<br>36            |
|     | Cost to export<br>Documentary compliance (US\$)<br>Border compliance (US\$)          | 50<br>625           |
|     | Time to import<br>Documentary compliance (hours)<br>Border compliance (hours)        | 24<br>39            |
|     | Cost to import<br>Documentary compliance (US\$)<br>Border compliance (US\$)          | 50<br>906           |
|     | Enforcing contracts (rank)   | 79<br>59.17         |
|     | DTF score for enforcing contracts (0–100)<br>Time (days)                             | 681                 |
|     | Cost (% of claim)<br>Quality of judicial processes index (0–18)                      | 36.0<br>11.5        |
|     | Resolving insolvency (rank)<br>DTF score for resolving insolvency (0–100)            | 132<br>34.41        |
|     | Time (years)<br>Cost (% of estate)   | 4.0<br>10.0         |
|     | Recovery rate (cents on the dollar)<br>Strength of insolvency framework index (0–16) | 29.1<br>6.0         |
|     |  | 0.0                 |

I

I

I

|   | DOMINICAN REPUBLIC<br>Ease of doing business rank (1–190)  | 99  |   | Latin A<br>Overall o                            |
|---|--|---|---|---|
| ~ | Starting a business (rank)   | 116   |   | Getting   |
|   | DTF score for starting a business (0–100)<br>Procedures (number)   | 83.23                                       |   | DTF score<br>Strength o                         |
|   | Time (days)  | 16.5  |   | Depth of  |
|   | Cost (% of income per capita)<br>Minimum capital (% of income per capita)  | 14.5<br>33.9                                |   | Credit bui<br>Credit req                        |
|   | Dealing with construction permits (rank)   | 62  |   | Protecti  |
|   | DTF score for dealing with construction permits (0-100)  | 71.73                                       |   | DTF score                                       |
|   | Procedures (number)<br>Time (days)   | 15<br>184                                   |   | Extent of<br>Extent of                          |
|   | Cost (% of warehouse value)  | 2.8   |   | Ease of sh                                      |
|   | Building quality control index (0–15)  | 13.0  |   | Extent of<br>Extent of                          |
| ~ | Getting electricity (rank)<br>DTF score for getting electricity (0–100)  | 108<br>64.74                                |   | Extent of                                       |
|   | Procedures (number)  | 7<br>67                                     | × | , ,   |
|   | Time (days)<br>Cost (% of income per capita)   | 248.6                                       |   | DTF score<br>Payments                           |
|   | Reliability of supply and transparency of tariffs index (0–8)  | 4   |   | Time (hou<br>Total tax a                        |
|   | Registering property (rank)  | 79  |   | Postfiling                                      |
|   | DTF score for registering property (0–100)<br>Procedures (number)  | 65.67<br>6                                  |   |   |
|   | Time (days)<br>Cost (% of property value)  | 45<br>3.4                                   |   |   |
|   | Quality of land administration index (0–30)  | 14.5  |   |   |
| _ | ECUADOR<br>Ease of doing business rank (1–190)   | 118   | _ | Latin Au<br>Overall d                           |
|   | Starting a business (rank)   | 168   |   | Getting   |
|   | DTF score for starting a business (0–100)<br>Procedures (number)   | 70.50<br>11                                 |   | DTF score<br>Strength o                         |
|   | Time (days)  | 48.5  |   | Depth of  |
|   | Cost (% of income per capita)<br>Minimum capital (% of income per capita)  | 21.9<br>0.0                                 |   | Credit bu<br>Credit rec                         |
|   | Dealing with construction permits (rank)   | 105   |   | Protecti  |
|   | DTF score for dealing with construction permits (0–100)  | 66.32                                       |   | DTF score                                       |
|   | Procedures (number)<br>Time (days)   | 17<br>132                                   |   | Extent of<br>Extent of                          |
|   | Cost (% of warehouse value)<br>Building quality control index (0–15)   | 1.9<br>8.0                                  |   | Ease of sh<br>Extent of                         |
|   |  | 85  |   | Extent of<br>Extent of                          |
|   | Getting electricity (rank)<br>DTF score for getting electricity (0–100)  | 72.16                                       |   |   |
|   | Procedures (number)<br>Time (days)   | 7<br>74                                     | × | Paying to<br>DTF score                          |
|   | Cost (% of income per capita)<br>Reliability of supply and transparency of tariffs index (0–8)   | 636.1<br>7                                  |   | Payments<br>Time (hou                           |
|   |  |   |   | Total tax                                       |
| x | Registering property (rank)<br>DTF score for registering property (0–100)  | 74<br>66.18                                 |   | Postfiling                                      |
|   | Procedures (number)<br>Time (days)   | 8<br>38                                     |   |   |
|   | Cost (% of property value)   | 2.1   |   |   |
|   | Quality of land administration index (0–30)  | 16.5  |   | Middle  |
|   | EGYPT, ARAB REP.<br>Ease of doing business rank (1–190)  | 128   |   | Overall o                                       |
|   | Starting a business (rank)   | 103   |   | Getting   |
|   | DTF score for starting a business (0–100)<br>Procedures (number)   | 84.53<br>8.5                                |   | DTF score<br>Strength o                         |
|   | Time (days)<br>Cost (% of income per capita)   | 14.5<br>7.4                                 |   | Depth of<br>Credit bu                           |
|   | Minimum capital (% of income per capita)   | 0.0   |   | Credit reg                                      |
|   | Dealing with construction permits (rank)   | 66  | r | Protectin                                       |
|   | DTF score for dealing with construction permits (0–100)<br>Procedures (number)   | 71.43<br>19                                 |   | DTF score<br>Extent of                          |
|   | Time (days)<br>Cost (% of warehouse value)   | 172<br>1.9                                  |   | Extent of<br>Ease of sh                         |
|   | Building quality control index (0–15)  | 14.0  |   | Extent of<br>Extent of                          |
|   | Getting electricity (rank)   | 89  |   | Extent of                                       |
|   | DTF score for getting electricity (0–100)  | 71.24                                       |   | Paying ta                                       |
|   | Procedures (number)  | 5   |   |   |
|   | Procedures (number)<br>Time (days)   | 53  |   | DTF score                                       |
|   | Procedures (number)  |   |   | DTF score<br>Payments<br>Time (hou              |
| × | Procedures (number)<br>Time (days)<br>Cost (% of income per capita)  | 53<br>324.7                                 |   | DTF score<br>Payments                           |
| × | Procedures (number)<br>Time (days)<br>Cost (% of income per capita)<br>Reliability of supply and transparency of tariffs index (0–8)<br><b>Registering property</b> (rank)<br>DTF score for registering property (0–100)                                       | 53<br>324.7<br>3<br>119<br>55.50            |   | DTF score<br>Payments<br>Time (hou<br>Total tax |
| x | Procedures (number)<br>Time (days)<br>Cost (% of income per capita)<br>Reliability of supply and transparency of tariffs index (0–8)<br><b>Registering property</b> (rank)<br>DTF score for registering property (0–100)<br>Procedures (number)<br>Time (days) | 53<br>324.7<br>3<br>119<br>55.50<br>8<br>75 |   | DTF score<br>Payments<br>Time (hou<br>Total tax |
| × | Procedures (number)<br>Time (days)<br>Cost (% of income per capita)<br>Reliability of supply and transparency of tariffs index (0–8)<br><b>Registering property</b> (rank)<br>DTF score for registering property (0–100)<br>Procedures (number)                | 53<br>324.7<br>3<br>119<br>55.50<br>8       |   | DTF score<br>Payments<br>Time (hou<br>Total tax |

|   |   | ✓ Reform making it | ea |
|---|---|--------------------|----|
|   | Latin America & Caribbean<br>Overall distance to frontier (DTF) score (0                      | –100) 60.93        |    |
|   | Getting credit (rank)   | 105                |    |
|   | DTF score for getting credit (0–100)<br>Strength of legal rights index (0–12)                 | 45.00              |    |
|   | Depth of credit information index (0–12)  | 8                  |    |
|   | Credit bureau coverage (% of adults)  | 68.3<br>26.4       |    |
|   | Credit registry coverage (% of adults)  | 26.4               |    |
|   | Protecting minority investors (rank)<br>DTF score for protecting minority investors (0–       | 96<br>100) 51.67   |    |
|   | Extent of disclosure index (0-10)   | 5                  |    |
|   | Extent of director liability index (0–10)<br>Ease of shareholder suits index (0–10)           | 4                  |    |
|   | Extent of shareholder rights index (0–10)   | 7                  |    |
|   | Extent of ownership and control index (0–10)<br>Extent of corporate transparency index (0–10) | 25                 |    |
|   |   |                    |    |
| × | Paying taxes (rank)<br>DTF score for paying taxes (0–100)                                     | 149<br>57.45       |    |
|   | Payments (number per year)  | 7                  |    |
|   | Time (hours per year)<br>Total tax and contribution rate (% of profit)                        | 317<br>48.8        |    |
|   | Postfiling index (0–100)  | 10.71              |    |
|   |   |                    |    |
|   |   |                    |    |
|   |   |                    |    |
|   | Latin America & Caribbean   |                    |    |
|   | Overall distance to frontier (DTF) score (0   | –100) 57.83        |    |
|   | Getting credit (rank)   | 105                |    |
|   | DTF score for getting credit (0–100)<br>Strength of legal rights index (0–12)                 | 45.00<br>1         |    |
|   | Depth of credit information index (0-8)   | 8                  |    |
|   | Credit bureau coverage (% of adults)<br>Credit registry coverage (% of adults)                | 71.0<br>0.0        |    |
|   |   |                    |    |
|   | Protecting minority investors (rank)<br>DTF score for protecting minority investors (0–       | 124<br>100) 46.67  |    |
|   | Extent of disclosure index (0-10)   | 2                  |    |
|   | Extent of director liability index (0–10)<br>Ease of shareholder suits index (0–10)           | 5                  |    |
|   | Extent of shareholder rights index (0–10)   | 9                  |    |
|   | Extent of ownership and control index (0–10)<br>Extent of corporate transparency index (0–10) | 3                  |    |
| × | Paying taxes (rank)   | 145                |    |
| • | DTF score for paying taxes (0–100)  | 58.39              |    |
|   | Payments (number per year)<br>Time (hours per year)   | 10<br>666          |    |
|   | Total tax and contribution rate (% of profit)   | 32.5               |    |
|   | Postfiling index (0–100)  | 49.54              |    |
|   |   |                    |    |
|   |   |                    |    |
|   |   |                    |    |
|   | Middle East & North Africa<br>Overall distance to frontier (DTF) score (0                     | -100) 56.22        |    |
|   | Getting credit (rank)   | 90                 |    |
|   | DTF score for getting credit (0–100)  | 50.00              |    |
|   | Strength of legal rights index (0–12)<br>Depth of credit information index (0–8)              | 2                  |    |
|   | Credit bureau coverage (% of adults)  | 25.3               |    |
|   | Credit registry coverage (% of adults)  | 7.8                |    |
| / | Protecting minority investors (rank)  | 81                 |    |
|   | DTF score for protecting minority investors (0–<br>Extent of disclosure index (0–10)          | 100) 55.00<br>8    |    |
|   | Extent of director liability index (0-10)   | 3                  |    |
|   | Ease of shareholder suits index (0–10)<br>Extent of shareholder rights index (0–10)           | 3<br>5             |    |
|   | Extent of ownership and control index (0-10)  | 7                  |    |
|   | Extent of corporate transparency index (0–10)   | 7                  |    |
|   | Paying taxes (rank)   | 167                |    |
|   | DTF score for paying taxes (0–100)<br>Payments (number per year)                              | 50.67<br>29        |    |
|   | Time (hours per year)   | 392<br>45 3        |    |
|   | Total tax and contribution rate (% of profit)<br>Postfiling index (0–100)                     | 45.3<br>26.62      |    |
|   |   |                    |    |
|   |   |                    |    |

| GNI per capita (US\$)<br>Population  | 6,390<br>10,648,791  |
|--|--|
| Trading across borders (rank)  | 59   |
| DTF score for trading across borders (0-100)   | 83.51  |
| Documentary compliance (hours)   | 10   |
| Border compliance (hours)<br>Cost to export  | 16   |
| Documentary compliance (US\$)<br>Border compliance (US\$)  | 15<br>488  |
| Time to import   |  |
|  | 14<br>24   |
| Cost to import   | 40   |
| Border compliance (US\$)   | 579  |
| Enforcing contracts (rank)   | 136  |
| DTF score for enforcing contracts (0–100)  | 48.71  |
| Cost (% of claim)  | 590<br>40.9  |
| Quality of judicial processes index (0–18)   | 5.5  |
| Resolving insolvency (rank)  | 121  |
| DTF score for resolving insolvency (0–100)   | 37.59<br>3.5   |
| Cost (% of estate)   | 38.0   |
| Recovery rate (cents on the dollar)<br>Strength of insolvency framework index (0–16)   | 8.9<br>10.5  |
| GNI per capita (US\$)  | 5,820  |
| Population   | 16,385,068   |
| Trading across borders (rank)  | 102  |
| DIF score for trading across borders (0–100)<br>Time to export   | 68.65  |
| Documentary compliance (hours)   | 24<br>96   |
| Cost to export   |  |
|  | 140<br>560   |
| Time to import   |  |
| Documentary compliance (hours)<br>Border compliance (hours)  | 120<br>24  |
| Cost to import   | 75   |
| Border compliance (US\$)   | 250  |
| Enforcing contracts (rank)   | 75   |
| DTF score for enforcing contracts (0–100)  | 59.38<br>523   |
| Cost (% of claim)  | 27.2   |
| Quality of judicial processes index (0–18)   | 7.5  |
| Resolving insolvency (rank)  | 157  |
| Time (years)   | 25.01<br>5.3   |
| Cost (% of estate)   | 18.0<br>17.4   |
| Strength of insolvency framework index (0–16)  | 5.0  |
| GNI per capita (US\$)  | 3,460  |
|  | 95,688,681   |
| Trading across borders (rank)<br>DTF score for trading across borders (0–100)  | 170<br>42.23   |
| Time to export   | 88   |
|  |  |
| Documentary compliance (hours)<br>Border compliance (hours)  | 48   |
| Documentary compliance (hours)   | 48<br>100  |
| Documentary compliance (hours)<br>Border compliance (hours)<br><i>Cost to export</i><br>Documentary compliance (US\$)<br>Border compliance (US\$)  |  |
| Documentary compliance (hours)<br>Border compliance (hours)<br>Cost to export<br>Documentary compliance (US\$)   | 100  |
| Documentary compliance (hours)<br>Border compliance (hours)<br>Cost to export<br>Documentary compliance (US\$)<br>Border compliance (US\$)<br>Time to import<br>Documentary compliance (hours)<br>Border compliance (hours)  | 100<br>258   |
| Documentary compliance (hours)<br>Border compliance (hours)<br>Cost to export<br>Documentary compliance (US\$)<br>Border compliance (US\$)<br>Time to import<br>Documentary compliance (hours)<br>Border compliance (hours)<br>Cost to import<br>Documentary compliance (US\$)   | 100<br>258<br>265<br>240<br>1,000  |
| Documentary compliance (hours)<br>Border compliance (hours)<br>Cost to export<br>Documentary compliance (US\$)<br>Border compliance (US\$)<br>Time to import<br>Documentary compliance (hours)<br>Border compliance (hours)<br>Cost to import  | 100<br>258<br>265<br>240   |
| Documentary compliance (hours)<br>Border compliance (hours)<br>Cost to export<br>Documentary compliance (US\$)<br>Border compliance (US\$)<br>Time to import<br>Documentary compliance (hours)<br>Border compliance (hours)<br>Cost to import<br>Documentary compliance (US\$)<br>Border compliance (US\$)<br>Border compliance (US\$)   | 100<br>258<br>240<br>1,000<br>554  |
| Documentary compliance (hours)<br>Border compliance (hours)<br>Cast to export<br>Documentary compliance (US\$)<br>Border compliance (US\$)<br>Time to import<br>Documentary compliance (hours)<br>Border compliance (hours)<br>Cost to import<br>Documentary compliance (US\$)<br>Border compliance (US\$)<br>Border compliance (US\$)<br>Border compliance (US\$)<br>DTF score for enforcing contracts (0–100)<br>Time (days)   | 100<br>258<br>265<br>240<br>1,000<br>554<br>160<br>42.75<br>1,010  |
| Documentary compliance (hours)<br>Border compliance (hours)<br>Cost to export<br>Documentary compliance (US\$)<br>Border compliance (US\$)<br>Time to import<br>Documentary compliance (hours)<br>Border compliance (hours)<br>Cost to import<br>Documentary compliance (US\$)<br>Border compliance (US\$)<br>Border compliance (US\$)<br>Border compliance (US\$)<br>Border compliance (US\$)<br>DTF score for enforcing contracts (0–100)<br>Time (days)<br>Cost (% of daim)   | 100<br>258<br>265<br>240<br>1,000<br>554<br>160<br>42.75<br>1,010<br>26.2  |
| Documentary compliance (hours)<br>Border compliance (hours)<br>Cast to export<br>Documentary compliance (US\$)<br>Border compliance (US\$)<br>Time to import<br>Documentary compliance (hours)<br>Border compliance (hours)<br>Cost to import<br>Documentary compliance (US\$)<br>Border compliance (US\$)<br>Border compliance (US\$)<br>Enforcing contracts (rank)<br>DTF score for enforcing contracts (0–100)<br>Time (days)<br>Cost (% of claim)<br>Quality of judicial processes index (0–18)  | 100<br>258<br>265<br>240<br>1,000<br>554<br><b>160</b><br><b>42.75</b><br>1,010<br>26.2<br>5.5   |
| Documentary compliance (hours)<br>Border compliance (hours)<br>Cost to export<br>Documentary compliance (US\$)<br>Border compliance (US\$)<br>Time to import<br>Documentary compliance (hours)<br>Border compliance (hours)<br>Cost to import<br>Documentary compliance (US\$)<br>Border compliance (US\$)<br>Border compliance (US\$)<br>Border compliance (US\$)<br>Border compliance (US\$)<br>DTF score for enforcing contracts (0–100)<br>Time (days)<br>Cost (% of daim)   | 100<br>258<br>265<br>240<br>1,000<br>554<br>160<br>42.75<br>1,010<br>26.2  |
| Documentary compliance (hours)<br>Border compliance (hours)<br>Cost to export<br>Documentary compliance (US\$)<br>Border compliance (US\$)<br>Time to import<br>Documentary compliance (hours)<br>Border compliance (hours)<br>Cost to import<br>Documentary compliance (US\$)<br>Border compliance (US\$)<br>Border compliance (US\$)<br>Border compliance (US\$)<br>Border compliance (US\$)<br>Cost (% of claim)<br>Quality of judicial processes index (0–18)<br>Resolving insolvency (rank)   | 100<br>258<br>265<br>240<br>1,000<br>554<br>160<br>42.75<br>1,010<br>26.2<br>5.5   |
| Documentary compliance (hours)<br>Border compliance (hours)<br>Cost to export<br>Documentary compliance (US\$)<br>Border compliance (US\$)<br>Time to import<br>Documentary compliance (hours)<br>Border compliance (hours)<br>Cost to import<br>Documentary compliance (US\$)<br>Border compliance (US\$)<br>Border compliance (US\$)<br>Border compliance (US\$)<br>Enforcing contracts (nank)<br>DTF score for enforcing contracts (0–100)<br>Time (days)<br>Cost (% of claim)<br>Quality of judicial processes index (0–18)<br>Besolving insolvency (rank)<br>DTF score for resolving insolvency (0–100)<br>Time (years) | 100<br>253<br>266<br>244<br>1,000<br>555<br>166<br>42.77<br>1,010<br>26<br>5.1<br>111<br>38.88<br>2.1  |
|  | Trading across borders (rank)         DTF score for trading across borders (0–100)         Time to export         Documentary compliance (hours)         Border compliance (hours)         Cost to export         Documentary compliance (USS)         Border compliance (USS)         Time to import         Documentary compliance (hours)         Border compliance (hours)         Border compliance (hours)         Border compliance (hours)         Cost to import         Documentary compliance (USS)         Border compliance (hours)         Cost (% of claim)         Quality of judicial processes index (0–100)         Time (days)         Cost (% of state)         Recovery rate (cents on the dollar)         Strength of insolvency (rank)         DTF score for trading across borders (0–100)         Time to export         Documentary compliance (hours)         Border compliance (hours) </td |

✓ Reform making it ease

| EL SALVADOR<br>Ease of doing business rank (1–190)  | 73   | Latin<br>Overa   |
|---|--|--|
| Starting a business (rank)  | 140  | Getti  |
| DTF score for starting a business (0–100)<br>Procedures (number)  | 78.88<br>9   | DTF sc<br>Streng   |
| Time (days)   | 16.5   | Depth  |
| Cost (% of income per capita)<br>Minimum capital (% of income per capita)   | 41.4<br>2.5  | Credit<br>Credit   |
|   |  |  |
| Dealing with construction permits (rank)<br>DTF score for dealing with construction permits (0–100)   | 139<br>60.16   | Prote<br>DTF sc  |
| Procedures (number)   | 23   | Extent   |
| Time (days)<br>Cost (% of warehouse value)  | 122.5<br>5.2   | Extent<br>Ease o   |
| Building quality control index (0–15)   | 10.0   | Extent   |
| Getting electricity (rank)  | 88   | Extent<br>Extent   |
| DTF score for getting electricity (0–100)<br>Procedures (number)  | 71.40<br>7   | 🖌 Payin  |
| Time (days)   | 56   | DTF sc   |
| Cost (% of income per capita)<br>Reliability of supply and transparency of tariffs index (0–8)  | 502.0<br>6   | Payme<br>Time (I   |
|   |  | Total t  |
| Registering property (rank)<br>DTF score for registering property (0–100)   | 69<br>67.92  | Postfili   |
| Procedures (number)   | 5  |  |
| Time (days)<br>Cost (% of property value)   | 31<br>3.8  |  |
| Quality of land administration index (0–30)   | 13.5   |  |
| EQUATORIAL GUINEA<br>Ease of doing business rank (1–190)  | 173  | Sub-Sub-Sub-Sub-Sub-Sub-Sub-Sub-Sub-Sub-   |
| Starting a business (rank)  | 182  | Getti  |
| DTF score for starting a business (0–100)   | 54.96  | DTF so   |
| Procedures (number)<br>Time (days)  | 16<br>33   | Streng<br>Depth  |
| Cost (% of income per capita)   | 103.4  | Credit   |
| Minimum capital (% of income per capita)  | 30.3   | Credit   |
| Dealing with construction permits (rank)  | 160  | Prote  |
| DTF score for dealing with construction permits (0–100)<br>Procedures (number)  | 54.95<br>13  | DTF so<br>Extent   |
| Time (days)   | 144<br>4.2   | Extent<br>Ease o   |
| Cost (% of warehouse value)<br>Building quality control index (0–15)  | 4.2  | Extent   |
| Getting electricity (rank)  | 146  | Extent<br>Extent   |
| DTF score for getting electricity (0-100)   | 53.44  |  |
| Procedures (number)<br>Time (days)  | 5<br>106   | Payin<br>DTF so  |
| Cost (% of income per capita)   | 1,185.2  | Payme  |
| Reliability of supply and transparency of tariffs index (0–8)   | 0  | Time (I<br>Total t   |
| Registering property (rank)<br>DTF score for registering property (0–100)   | 162<br>44.45   | Postfili   |
| Procedures (number)   | 6  |  |
| Time (days)<br>Cost (% of property value)   | 23<br>12.5   |  |
| Quality of land administration index (0–30)   | 4.0  |  |
| ERITREA   | 400  | Sub-   |
| Ease of doing business rank (1–190)   | 189  | Overa  |
| Starting a business (rank)  | 184<br>50.60   | Gettin<br>DTF sc   |
| DTF score for starting a business (0–100)   |  | Streng   |
| DTF score for starting a business (0–100)<br>Procedures (number)  | 13   | Depth  |
| DTF score for starting a business (0–100)<br>Procedures (number)<br>Time (days)   | 13<br>84<br>27.0   | Credit   |
| DTF score for starting a business (0–100)<br>Procedures (number)  | 84   |  |
| DTF score for starting a business (0–100)<br>Procedures (number)<br>Time (days)<br>Cost (% of income per capita)  | 84<br>27.0<br>118.5<br>186   | Credit   |
| DTF score for starting a business (0–100)<br>Procedures (number)<br>Time (days)<br>Cost (% of income per capita)<br>Minimum capital (% of income per capita)<br>Dealing with construction permits (rank)<br>DTF score for dealing with construction permits (0–100)   | 84<br>27.0<br>118.5<br>186<br>0.00   | Credit<br>Prote<br>DTF sc  |
| DTF score for starting a business (0-100)<br>Procedures (number)<br>Time (days)<br>Cost (% of income per capita)<br>Minimum capital (% of income per capita)<br>Dealing with construction permits (rank)  | 84<br>27.0<br>118.5<br>186   | Credit<br>Prote<br>DTF sc<br>Extent  |
| DTF score for starting a business (0–100)<br>Procedures (number)<br>Time (days)<br>Cost (% of income per capita)<br>Minimum capital (% of income per capita)<br>Dealing with construction permits (rank)<br>DTF score for dealing with construction permits (0–100)<br>Procedures (number)<br>Time (days)<br>Cost (% of warehouse value)  | 84<br>27.0<br>118.5<br>186<br>0.00<br>no practice<br>no practice<br>no practice  | Credit<br>Credit<br>Prote<br>DTF sc<br>Extent<br>Extent<br>Ease o<br>Extent  |
| DTF score for starting a business (0-100)<br>Procedures (number)<br>Time (days)<br>Cost (% of income per capita)<br>Minimum capital (% of income per capita)<br>Dealing with construction permits (rank)<br>DTF score for dealing with construction permits (0-100)<br>Procedures (number)<br>Time (days)<br>Cost (% of warehouse value)<br>Building quality control index (0-15)   | 84<br>27.0<br>118.5<br>186<br>0.00<br>no practice<br>no practice   | Credit<br>Prote<br>DTF so<br>Extent<br>Extent<br>Ease c<br>Extent  |
| DTF score for starting a business (0–100)<br>Procedures (number)<br>Time (days)<br>Cost (% of income per capita)<br>Minimum capital (% of income per capita)<br>Dealing with construction permits (rank)<br>DTF score for dealing with construction permits (0–100)<br>Procedures (number)<br>Time (days)<br>Cost (% of warehouse value)<br>Building quality control index (0–15)<br>Getting electricity (rank)   | 84<br>27.0<br>118.5<br>186<br>0.00<br>no practice<br>no practice<br>no practice<br>no practice<br>10.0   | Credit<br>Prote<br>DTF so<br>Extent<br>Extent<br>Ease o<br>Extent<br>Extent  |
| DTF score for starting a business (0–100)<br>Procedures (number)<br>Time (days)<br>Cost (% of income per capita)<br>Minimum capital (% of income per capita)<br>Dealing with construction permits (rank)<br>DTF score for dealing with construction permits (0–100)<br>Procedures (number)<br>Time (days)<br>Cost (% of warehouse value)<br>Building quality control index (0–15)<br>Getting electricity (rank)<br>DTF score for getting electricity (0–100)<br>Procedures (number)   | 84<br>27.0<br>118.5<br>186<br>0.00<br>no practice<br>no practice<br>no practice<br>0.0<br>187<br>0.00<br>no practice   | Credit<br>Prote<br>DTF sc<br>Extent<br>Extent<br>Ease o<br>Extent<br>Extent<br>Extent<br>Payin                               |
| DTF score for starting a business (0–100)<br>Procedures (number)<br>Time (days)<br>Cost (% of income per capita)<br>Minimum capital (% of income per capita)<br>Dealing with construction permits (rank)<br>DTF score for dealing with construction permits (0–100)<br>Procedures (number)<br>Time (days)<br>Cost (% of warehouse value)<br>Building quality control index (0–15)<br>Getting electricity (rank)<br>DTF score for getting electricity (0–100)<br>Procedures (number)<br>Time (days)  | 84<br>27.0<br>118.5<br>186<br>0.00<br>no practice<br>no practice<br>0.0<br>187<br>0.00<br>no practice<br>no practice   | Credit<br>Prote<br>DTF sc<br>Extent<br>Extent<br>Extent<br>Extent<br>Extent<br>Extent<br>DTF sc                              |
| DTF score for starting a business (0–100)<br>Procedures (number)<br>Time (days)<br>Cost (% of income per capita)<br>Minimum capital (% of income per capita)<br>Dealing with construction permits (rank)<br>DTF score for dealing with construction permits (0–100)<br>Procedures (number)<br>Time (days)<br>Cost (% of warehouse value)<br>Building quality control index (0–15)<br>Getting electricity (rank)<br>DTF score for getting electricity (0–100)<br>Procedures (number)   | 84<br>27.0<br>118.5<br>186<br>0.00<br>no practice<br>no practice<br>no practice<br>0.0<br>187<br>0.00<br>no practice   | Credit<br>Prote<br>DTF sc<br>Extent<br>Extent<br>Extent<br>Extent<br>Extent<br>Payin<br>DTF sc<br>Payme<br>Time (I           |
| DTF score for starting a business (0–100)<br>Procedures (number)<br>Time (days)<br>Cost (% of income per capita)<br>Minimum capital (% of income per capita)<br>Dealing with construction permits (rank)<br>DTF score for dealing with construction permits (0–100)<br>Procedures (number)<br>Time (days)<br>Cost (% of warehouse value)<br>Building quality control index (0–15)<br>DTF score for getting electricity (0–100)<br>Procedures (number)<br>Time (days)<br>Cost (% of income per capita)<br>Reliability of supply and transparency of tariffs index (0–8)  | 84<br>27.0<br>118.5<br>0.00<br>no practice<br>no practice<br>no practice<br>0.0<br>187<br>0.00<br>no practice<br>no practice<br>no practice<br>no practice<br>no practice<br>no practice<br>no practice  | Credit<br>Prote<br>DTF sc<br>Extent<br>Extent<br>Extent<br>Extent<br>Extent<br>Payin<br>DTF sc<br>Payme<br>Time (<br>Total t |
| DTF score for starting a business (0–100)<br>Procedures (number)<br>Time (days)<br>Cost (% of income per capita)<br>Minimum capital (% of income per capita)<br>Dealing with construction permits (rank)<br>DTF score for dealing with construction permits (0–100)<br>Procedures (number)<br>Time (days)<br>Cost (% of varehouse value)<br>Building quality control index (0–15)<br>Getting electricity (rank)<br>DTF score for getting electricity (0–100)<br>Procedures (number)<br>Time (days)<br>Cost (% of income per capita)<br>Reliability of supply and transparency of tariffs index (0–8)<br>Registering property (rank)<br>DTF score for registering property (0–100) | 84<br>27.0<br>118.5<br>0.000<br>no practice<br>no practice   | Credit<br>Prote<br>DTF sc<br>Extent<br>Extent<br>Extent<br>Extent<br>Extent<br>Payin<br>DTF sc<br>Payme<br>Time (I           |
| DTF score for starting a business (0–100)<br>Procedures (number)<br>Time (days)<br>Cost (% of income per capita)<br>Dealing with construction permits (rank)<br>DTF score for dealing with construction permits (0–100)<br>Procedures (number)<br>Time (days)<br>Cost (% of warehouse value)<br>Building quality control index (0–15)<br>Getting electricity (rank)<br>DTF score for getting electricity (0–100)<br>Procedures (number)<br>Time (days)<br>Cost (% of income per capita)<br>Reliability of supply and transparency of tariffs index (0–8)<br>Registering property (rank)<br>DTF score for registering property (0–100)<br>Procedures (number)                      | 84<br>27.0<br>118.5<br>0.000<br>no practice<br>no practic | Credit<br>Prote<br>DTF sc<br>Extent<br>Extent<br>Extent<br>Extent<br>Extent<br>Payin<br>DTF sc<br>Payme<br>Time (<br>Total t |
| DTF score for starting a business (0–100)<br>Procedures (number)<br>Time (days)<br>Cost (% of income per capita)<br>Minimum capital (% of income per capita)<br>Dealing with construction permits (rank)<br>DTF score for dealing with construction permits (0–100)<br>Procedures (number)<br>Time (days)<br>Cost (% of warehouse value)<br>Building quality control index (0–15)<br>Getting electricity (rank)<br>DTF score for getting electricity (0–100)<br>Procedures (number)<br>Time (days)<br>Cost (% of income per capita)<br>Reliability of supply and transparency of tariffs index (0–8)<br>Registering property (rank)<br>DTF score for registering property (0–100) | 84<br>27.0<br>118.5<br>0.000<br>no practice<br>no practice   | Credit<br>Prote<br>DTF sc<br>Extent<br>Extent<br>Extent<br>Extent<br>Extent<br>Payin<br>DTF sc<br>Payme<br>Time (<br>Total t |

|   | Latin America & Caribbean   |              |   |
|---|---|--------------|---|
|   | Overall distance to frontier (DTF) score (0–100)  | 66.42        |   |
|   | Getting credit (rank)   | 20           |   |
|   | DTF score for getting credit (0–100)  | 80.00        | ľ |
|   | Strength of legal rights index (0-12)   | 9            |   |
|   | Depth of credit information index (0–8)<br>Credit bureau coverage (% of adults)               | 7<br>35.4    |   |
|   | Credit registry coverage (% of adults)  | 28.6         |   |
|   |   |              |   |
|   | Protecting minority investors (rank)  | 160          |   |
|   | DTF score for protecting minority investors (0–100)<br>Extent of disclosure index (0–10)      | 38.33<br>3   |   |
|   | Extent of director liability index (0–10)   | Ő            |   |
|   | Ease of shareholder suits index (0-10)  | 7            |   |
|   | Extent of shareholder rights index (0–10)   | 6<br>1       |   |
|   | Extent of ownership and control index (0–10)<br>Extent of corporate transparency index (0–10) | 6            |   |
|   |   |              |   |
| / | Paying taxes (rank)   | 61<br>77.35  |   |
|   | DTF score for paying taxes (0–100)<br>Payments (number per year)                              | 77.55        |   |
|   | Time (hours per year)   | 180          |   |
|   | Total tax and contribution rate (% of profit)   | 35.5         |   |
|   | Postfiling index (0–100)  | 49.54        |   |
|   |   |              |   |
|   |   |              |   |
|   |   |              |   |
|   |   |              |   |
|   | Sub-Saharan Africa  |              |   |
|   | Overall distance to frontier (DTF) score (0–100)  | 41.66        |   |
|   | Getting credit (rank)   | 122          |   |
|   | DTF score for getting credit (0-100)  | 40.00        |   |
|   | Strength of legal rights index (0–12)   | 6            |   |
|   | Depth of credit information index (0–8)<br>Credit bureau coverage (% of adults)               | 2<br>0.0     |   |
|   | Credit registry coverage (% of adults)  | 6.3          |   |
|   |   |              |   |
|   | Protecting minority investors (rank)  | 146          |   |
|   | DTF score for protecting minority investors (0–100)<br>Extent of disclosure index (0–10)      | 40.00<br>7   |   |
|   | Extent of director liability index (0–10)   | 1            |   |
|   | Ease of shareholder suits index (0-10)  | 5            |   |
|   | Extent of shareholder rights index (0–10)   | 4<br>3       |   |
|   | Extent of ownership and control index (0–10)<br>Extent of corporate transparency index (0–10) | 4            |   |
|   | Extent of corporate damparency mack (or 10)   |              |   |
|   | Paying taxes (rank)   | 177          |   |
|   | DTF score for paying taxes (0–100)<br>Payments (number per year)                              | 41.54<br>46  |   |
|   | Time (hours per year)   | 492          |   |
|   | Total tax and contribution rate (% of profit)   | 79.4         |   |
|   | Postfiling index (0–100)  | 93.12        |   |
|   |   |              |   |
|   |   |              |   |
|   |   |              |   |
|   |   |              |   |
|   | Sub-Saharan Africa  |              |   |
|   | Overall distance to frontier (DTF) score (0–100)  | 22.87        |   |
|   | Getting credit (rank)   | 186          |   |
|   | DTF score for getting credit (0–100)  | 0.00         |   |
|   | Strength of legal rights index (0–12)<br>Depth of credit information index (0–8)              | 0            |   |
|   | Credit bureau coverage (% of adults)  | 0.0          |   |
|   | Credit registry coverage (% of adults)  | 0.0          |   |
|   | Protostino minority investory (cont.)   | 170          |   |
|   | Protecting minority investors (rank)<br>DTF score for protecting minority investors (0–100)   | 172<br>31.67 |   |
|   | Extent of disclosure index (0–10)   | 3            |   |
|   | Extent of director liability index (0-10)   | 0            |   |
|   | Ease of shareholder suits index (0–10)<br>Extent of shareholder rights index (0–10)           | 5<br>5       |   |
|   | Extent of ownership and control index (0–10)  | 3            |   |
|   | Extent of corporate transparency index (0-10)   | 3            |   |
|   |   |              |   |
|   | Paying taxes (rank)<br>DTF score for paying taxes (0–100)                                     | 148<br>57.50 |   |
|   | Payments (number per year)  | 30           |   |
|   | Time (hours per year)   | 216          |   |
|   | Total tax and contribution rate (% of profit)   | 83.7         |   |
|   | Postfiling index (0–100)  | 99.54        |   |
|   |   |              |   |
|   |   |              |   |

| asie | r to do business $oldsymbol{x}$ Change making it more difficult                                 | to do business             |
|------|---|----------------------------|
|      | GNI per capita (US\$)<br>Population   | 3,920<br>6,344,722         |
| 7    | Trading across borders (rank)   | 43                         |
| •    | DTF score for trading across borders (0-100)  | 89.29                      |
|      | Time to export<br>Documentary compliance (hours)<br>Border compliance (hours)<br>Cost to export | 9<br>30                    |
|      | Documentary compliance (US\$)<br>Border compliance (US\$)                                       | 50<br>128                  |
|      | Time to import<br>Documentary compliance (hours)<br>Border compliance (hours)                   | 13<br>36                   |
|      | Cost to import<br>Documentary compliance (US\$)<br>Border compliance (US\$)                     | 67<br>128                  |
|      | Enforcing contracts (rank)  | 105                        |
|      | DTF score for enforcing contracts (0–100)<br>Time (days)  | 55.20<br>786               |
|      | Cost (% of claim)<br>Quality of judicial processes index (0–18)                                 | 19.2<br>7.5                |
|      | Resolving insolvency (rank)   | 84                         |
|      | DTF score for resolving insolvency (0–100)<br>Time (years)                                      | 45.69<br>3.5               |
|      | Cost (% of estate)<br>Recovery rate (cents on the dollar)                                       | 12.0<br>32.6               |
|      | Strength of insolvency framework index (0–16)   | 9.0                        |
|      | GNI per capita (US\$)<br>Population   | 6,550<br>1,221,490         |
|      | Trading across borders (rank)<br>DTF score for trading across borders (0–100)                   | 174<br>32.05               |
|      | Time to export<br>Documentary compliance (hours)<br>Border compliance (hours)                   | 154<br>132                 |
|      | Cost to export<br>Documentary compliance (US\$)   | 85<br>760                  |
|      | Border compliance (US\$)<br><i>Time to import</i><br>Documentary compliance (hours)             | 240                        |
|      | Border compliance (hours)<br>Cost to import<br>Documentary compliance (US\$)                    | 240<br>70                  |
|      | Border compliance (US\$)  | 985                        |
|      | Enforcing contracts (rank)<br>DTF score for enforcing contracts (0–100)                         | 104<br>55.25               |
|      | Time (days)<br>Cost (% of claim)<br>Quality of judicial processes index (0–18)                  | 475<br>19.5<br>3.0         |
|      | Resolving insolvency (rank)<br>DTF score for resolving insolvency (0–100)                       | 168<br>0.00                |
|      | Time (years)  | no practice                |
|      | Cost (% of estate)<br>Recovery rate (cents on the dollar)                                       | no practice<br>0.0         |
|      | Strength of insolvency framework index (0–16)<br>GNI per capita (US\$)                          | 0.0<br>823                 |
|      | Population  | 5,869,869                  |
|      | Trading across borders (rank)<br>DTF score for trading across borders (0–100)                   | 189<br>0.00                |
|      | Time to export<br>Documentary compliance (hours)<br>Border compliance (hours)                   | no practice<br>no practice |
|      | Cost to export<br>Documentary compliance (US\$)<br>Border compliance (US\$)                     | no practice<br>no practice |
|      | Time to import<br>Documentary compliance (hours)<br>Border compliance (hours)                   | no practice<br>no practice |
|      | Cost to import<br>Documentary compliance (US\$)<br>Border compliance (US\$)                     | no practice<br>no practice |
|      | Enforcing contracts (rank)<br>DTF score for enforcing contracts (0–100)                         | 119<br>53.68               |
|      | Time (days)<br>Cost (% of claim)  | 490<br>22.6                |
|      | Quality of judicial processes index (0–18)  | 3.0                        |
|      | Resolving insolvency (rank)<br>DTF score for resolving insolvency (0–100)                       | 168<br>0.00                |
|      | Time (years)<br>Cost (% of estate)  | no practice                |
|      | Recovery rate (cents on the dollar)<br>Strength of insolvency framework index (0–16)            | 0.0<br>0.0                 |
|      |   | 0.0                        |

| ESTONIA   |                                  | OECD high income  |
|---|----------------------------------|---|
| Ease of doing business rank (1–190)   | 12                               | Overall distance to frontier (DTF) score  |
| Starting a business (rank)  | 12                               | Getting credit (rank)   |
| DTF score for starting a business (0–100)   | 95.15                            | DTF score for getting credit (0–100)  |
| Procedures (number)<br>Time (days)  | 3<br>3.5                         | Strength of legal rights index (0–12)<br>Depth of credit information index (0–8)        |
| Cost (% of income per capita)   | 1.2                              | Credit bureau coverage (% of adults)  |
| Minimum capital (% of income per capita)  | 16.0                             | Credit registry coverage (% of adults)  |
| Dealing with construction permits (rank)  | 8                                | Protecting minority investors (rank)  |
| DTF score for dealing with construction permits (0–100)<br>Procedures (number)  | 82.50<br>10                      | DTF score for protecting minority investors<br>Extent of disclosure index (0–10)        |
| Time (days)   | 103                              | Extent of director liability index (0–10)   |
| Cost (% of warehouse value)   | 0.2                              | Ease of shareholder suits index (0–10)  |
| Building quality control index (0–15)   | 11.0                             | Extent of shareholder rights index (0–10)<br>Extent of ownership and control index (0–1 |
| Getting electricity (rank)  | 41                               | Extent of corporate transparency index (0-  |
| DTF score for getting electricity (0–100)<br>Procedures (number)  | 83.21                            | Paying taxes (rank)   |
| Time (days)   | 91                               | DTF score for paying taxes (0–100)  |
| Cost (% of income per capita)   | 168.8                            | Payments (number per year)  |
| Reliability of supply and transparency of tariffs index (0-8)   | 8                                | Time (hours per year)   |
| Posistoring property (repl.)  | 6                                | Total tax and contribution rate (% of profit<br>Postfiling index (0–100)                |
| Registering property (rank)<br>DTF score for registering property (0–100)   | 91.02                            | Postining index (0–100)   |
| Procedures (number)   | 31.02                            |   |
| Time (days)   | 17.5                             |   |
| Cost (% of property value)  | 0.5                              |   |
| Quality of land administration index (0-30)   | 27.5                             |   |
| ETHIOPIA<br>Ease of doing business rank (1–190)   | 161                              | Sub-Saharan Africa<br>Overall distance to frontier (DTF) scor                           |
|   |                                  |   |
| Starting a business (rank)<br>DTF score for starting a business (0–100)   | 174<br>68,43                     | Getting credit (rank)<br>DTF score for getting credit (0–100)                           |
| Procedures (number)   | 12                               | Strength of legal rights index (0–12)   |
| Time (days)   | 33                               | Depth of credit information index (0–8)   |
| Cost (% of income per capita)   | 57.8                             | Credit bureau coverage (% of adults)  |
| Minimum capital (% of income per capita)  | 0.0                              | Credit registry coverage (% of adults)  |
| Dealing with construction permits (rank)  | 169                              | Protecting minority investors (rank)  |
| DTF score for dealing with construction permits (0–100)   | 50.55                            | DTF score for protecting minority investors   |
| Procedures (number)   | 13<br>130                        | Extent of disclosure index (0–10)   |
| Time (days)<br>Cost (% of warehouse value)  | 16.5                             | Extent of director liability index (0–10)<br>Ease of shareholder suits index (0–10)     |
| Building quality control index (0–15)   | 7.0                              | Extent of shareholder rights index (0–10)   |
| Getting electricity (rank)  | 125                              | Extent of ownership and control index (0–<br>Extent of corporate transparency index (0– |
| DTF score for getting electricity (0–100)   | 59.29                            | Extent of corporate datispatency mass (o  |
| Procedures (number)   | 4                                | Paying taxes (rank)   |
| Time (days)   | 95                               | DTF score for paying taxes (0–100)  |
| Cost (% of income per capita)   | 1,027.9                          | Payments (number per year)  |
| Reliability of supply and transparency of tariffs index (0–8)   | 0                                | Time (hours per year)<br>Total tax and contribution rate (% of profit                   |
| Registering property (rank)   | 139                              | Postfiling index (0–100)  |
| DTF score for registering property (0-100)  | 51.32                            |   |
| Procedures (number)   | 7                                |   |
| Time (days)   | 52                               |   |
| Cost (% of property value)<br>Quality of land administration index (0–30)   | 6.0<br>6.0                       |   |
| FIJI  |                                  | East Asia & Pacific   |
| Ease of doing business rank (1–190)   | 101                              | Overall distance to frontier (DTF) scor   |
| Starting a business (rank)<br>DTF score for starting a business (0–100)   | 160<br>73.26                     | Getting credit (rank)<br>DTF score for getting credit (0–100)                           |
| Procedures (number)   | 11                               | Strength of legal rights index (0–12)   |
| Time (days)   | 40                               | Depth of credit information index (0–8)   |
| Cost (% of income per capita)   | 16.9                             | Credit bureau coverage (% of adults)  |
| Minimum capital (% of income per capita)  | 0.0                              | Credit registry coverage (% of adults)  |
| Dealing with construction permits (rank)  | 92                               | Protecting minority investors (rank)  |
| DTF score for dealing with construction permits (0–100)   | 67.69                            | DTF score for protecting minority investors   |
| Procedures (number)<br>Time (davs)  | 15<br>141                        | Extent of disclosure index (0–10)<br>Extent of director liability index (0–10)          |
| Cost (% of warehouse value)   | 0.6                              | Ease of shareholder suits index (0–10)  |
| Building quality control index (0–15)   | 7.0                              | Extent of shareholder rights index (0–10)<br>Extent of ownership and control index (0–  |
| Getting electricity (rank)  | 84                               | Extent of corporate transparency index (0-  |
| DTF score for getting electricity (0–100)   | 72.19                            | Paving taxos (malk)   |
|   | 4                                | Paying taxes (rank)<br>DTF score for paying taxes (0–100)                               |
| Procedures (number)   | Q1                               | err score for paying taxes (0-100)  |
| Procedures (number)<br>Time (days)  | 81<br>1,391.9                    | Payments (number per year)  |
| Procedures (number)   | 81<br>1,391.9<br>4               | Payments (number per year)<br>Time (hours per year)                                     |
| Procedures (number)<br>Time (days)<br>Cost (% of income per capita)<br>Reliability of supply and transparency of tariffs index (0–8)  | 1,391.9<br>4                     | Time (hours per year)<br>Total tax and contribution rate (% of profit                   |
| Procedures (number)<br>Time (days)<br>Cost (% of income per capita)<br>Reliability of supply and transparency of tariffs index (0–8)<br><b>Registering property</b> (rank)  | 1,391.9<br>4<br>58               | Time (hours per year)   |
| Procedures (number)<br>Time (days)<br>Cost (% of income per capita)<br>Reliability of supply and transparency of tariffs index (0–8)<br><b>Registering property</b> (rank)<br>DTF score for registering property (0–100)                        | 1,391.9<br>4<br>58<br>71.86      | Time (hours per year)<br>Total tax and contribution rate (% of profit                   |
| Procedures (number)<br>Time (days)<br>Cost (% of income per capita)<br>Reliability of supply and transparency of tariffs index (0–8)<br><b>Registering property</b> (rank)<br>DTF score for registering property (0–100)<br>Procedures (number) | 1,391.9<br>4<br>58<br>71.86<br>4 | Time (hours per year)<br>Total tax and contribution rate (% of profit                   |
| Procedures (number)<br>Time (days)<br>Cost (% of income per capita)<br>Reliability of supply and transparency of tariffs index (0–8)<br><b>Registering property</b> (rank)<br>DTF score for registering property (0–100)                        | 1,391.9<br>4<br>58<br>71.86      | Time (hours per year)<br>Total tax and contribution rate (% of profit                   |

| registering property (rank)                 |   |
|---|---|
| DTF score for registering property (0-100)  | 1 |
| Procedures (number)                         |   |
| Time (days)                                 |   |
| Cost (% of property value)                  |   |
| Quality of land administration index (0-30) |   |
|   |   |

3.0 19.5

|   | OECD high income  | m making it ea | GNI per capita (US\$)   |
|---|---|----------------|---|
|   | Overall distance to frontier (DTF) score (0–100)  | 80.80          | Population  |
|   | Getting credit (rank)   | 42             | Trading across borders (rank)   |
|   | DTF score for getting credit (0–100)  | 70.00          | DTF score for trading across borde  |
|   | Strength of legal rights index (0–12)<br>Depth of credit information index (0–8)              | 7<br>7         | Time to export<br>Documentary compliance (hours)  |
|   | Credit bureau coverage (% of adults)  | 35.2           | Border compliance (hours)   |
|   | Credit registry coverage (% of adults)  | 0.0            | Cost to export  |
|   | Protecting minority investors (reply)   | 76             | Documentary compliance (US\$)<br>Border compliance (US\$)                                     |
|   | Protecting minority investors (rank)<br>DTF score for protecting minority investors (0–100)   | 56.67          | Time to import  |
|   | Extent of disclosure index (0-10)   | 8              | Documentary compliance (hours)  |
|   | Extent of director liability index (0–10)<br>Ease of shareholder suits index (0–10)           | 3              | Border compliance (hours)   |
|   | Extent of shareholder rights index (0–10)   | 6<br>8         | Cost to import<br>Documentary compliance (US\$)   |
|   | Extent of ownership and control index (0–10)  | 3              | Border compliance (US\$)  |
|   | Extent of corporate transparency index (0–10)   | 6              |   |
|   | Paying taxes (rank)   | 14             | Enforcing contracts (rank)<br>DTF score for enforcing contracts (                             |
|   | DTF score for paying taxes (0-100)  | 89.56          | Time (days)   |
|   | Payments (number per year)  | 8              | Cost (% of claim)   |
|   | Time (hours per year)<br>Total tax and contribution rate (% of profit)                        | 50<br>48.7     | Quality of judicial processes index   |
|   | Postfiling index (0–100)  | 99.38          | Resolving insolvency (rank)   |
|   |   |                | DTF score for resolving insolvency  |
|   |   |                | Time (years)<br>Cost (% of estate)  |
|   |   |                | Recovery rate (cents on the dollar)   |
|   |   |                | Strength of insolvency framework  |
|   | Sub-Saharan Africa  | 47.77          | GNI per capita (US\$)   |
|   | Overall distance to frontier (DTF) score (0–100)  | 47.77          | Population  |
|   | Getting credit (rank)<br>DTF score for getting credit (0–100)                                 | 173<br>15.00   | <ul> <li>Trading across borders (rank)</li> <li>DTF score for trading across borde</li> </ul> |
|   | Strength of legal rights index (0–12)   | 3              | Time to export  |
|   | Depth of credit information index (0-8)   | 0              | Documentary compliance (hours)  |
|   | Credit bureau coverage (% of adults)  | 0.0<br>0.3     | Border compliance (hours)<br>Cost to export   |
|   | Credit registry coverage (% of adults)  | 0.5            | Documentary compliance (US\$)   |
|   | Protecting minority investors (rank)  | 176            | Border compliance (US\$)  |
|   | DTF score for protecting minority investors (0–100)   | 28.33          | Time to import  |
|   | Extent of disclosure index (0–10)<br>Extent of director liability index (0–10)                | 3<br>0         | Documentary compliance (hours)<br>Border compliance (hours)                                   |
|   | Ease of shareholder suits index (0–10)  | 2              | Cost to import  |
|   | Extent of shareholder rights index (0–10)   | 5              | Documentary compliance (US\$)   |
|   | Extent of ownership and control index (0–10)<br>Extent of corporate transparency index (0–10) | 3<br>4         | Border compliance (US\$)  |
|   | Extent of corporate transparency index (or 10)  | -              | Enforcing contracts (rank)  |
|   | Paying taxes (rank)   | 133            | DTF score for enforcing contracts   |
|   | DTF score for paying taxes (0–100)<br>Payments (number per year)                              | 62.14<br>30    | Time (days)<br>Cost (% of claim)  |
|   | Time (hours per year)   | 306            | Quality of judicial processes index   |
|   | Total tax and contribution rate (% of profit)   | 38.6           |   |
|   | Postfiling index (0–100)  | 50.89          | Resolving insolvency (rank)   |
|   |   |                | DTF score for resolving insolvency<br>Time (years)  |
|   |   |                | Cost (% of estate)  |
|   |   |                | Recovery rate (cents on the dollar)   |
|   |   |                | Strength of insolvency framework  |
| _ | East Asia & Pacific<br>Overall distance to frontier (DTF) score (0–100)                       | 60.74          | GNI per capita (US\$) Population  |
|   | Getting credit (rank)   | 159            | Trading across borders (rank)   |
|   | DTF score for getting credit (0–100)  | 25.00          | DTF score for trading across borders  |
|   | Strength of legal rights index (0-12)   | 5              | Time to export  |
|   | Depth of credit information index (0–8)<br>Credit bureau coverage (% of adults)               | 0<br>0.0       | Documentary compliance (hours)<br>Border compliance (hours)                                   |
|   | Credit registry coverage (% of adults)  | 0.0            | Cost to export  |
|   |   |                | Documentary compliance (US\$)   |
|   | Protecting minority investors (rank)<br>DTF score for protecting minority investors (0–100)   | 96<br>51.67    | Border compliance (US\$)<br>Time to import  |
|   | Extent of disclosure index (0–10)   | 2              | Documentary compliance (hours)  |
|   | Extent of director liability index (0-10)   | 8              | Border compliance (hours)   |
|   | Ease of shareholder suits index $(0-10)$  | 7              | Cost to import  |
|   | Extent of shareholder rights index (0–10)<br>Extent of ownership and control index (0–10)     | 5<br>4         | Documentary compliance (US\$)<br>Border compliance (US\$)                                     |
|   | Extent of corporate transparency index (0–10)   | 5              | Border compliance (03\$)  |

Reform making it easier to do business

| Time to export<br>Documentary compliance (hours)<br>Border compliance (hours)<br>Cost to export  |   |
|--|---|
| Border compliance (hours)  | 1   |
| Cost to export   | 2   |
|  |   |
| Documentary compliance (US\$)  | 0   |
| Border compliance (US\$)<br>Time to import   | 0   |
| Documentary compliance (hours)   | 1   |
| Border compliance (hours)  | 0   |
|  | 0   |
|  | 0   |
|  | 11  |
|  | 11<br>74,34   |
| Time (days)  | 455   |
|  | 21.9<br>13.5  |
| Quality of Judicial processes findex (0–18)  | 15.5  |
| Resolving insolvency (rank)  | 44  |
|  | 65.62   |
|  | 3.0<br>9.0  |
|  | 40.6  |
| Strength of insolvency framework index (0–16)  | 14.0  |
|  | 660   |
| Population   | 102,403,196   |
|  | 167   |
|  | 45.34   |
|  | 76  |
| Border compliance (hours)  | 51  |
|  | 175   |
|  | 173   |
| Time to import   |   |
|  | 194   |
|  | 166   |
|  | 750   |
| Border compliance (US\$)   | 738   |
| Enforcing contracts (rank)   | 68  |
| DTF score for enforcing contracts (0–100)  | 59.99   |
|  | 530<br>15.2   |
|  | 5.5   |
|  |   |
|  | 122<br>37.31  |
|  | 3.0   |
| Cost (% of estate)   | 14.5  |
|  | 28.7<br>7.0   |
| Strength of insolvency framework index (0–16)  |   |
| GNI per capita (US\$)  | 4,840   |
| Population   | 898,760   |
| Population   | 898,760   |
| Population<br>Trading across borders (rank)  |   |
| Population<br>Trading across borders (rank)<br>DTF score for trading across borders (0–100)<br>Time to export  | 898,760<br>75<br>77.57  |
| Population<br>Trading across borders (rank)<br>DTF score for trading across borders (0–100)<br>Time to export<br>Documentary compliance (hours)  | <b>898,760</b><br>75<br>77.57<br>56   |
| Population<br>Trading across borders (rank)<br>DTF score for trading across borders (0–100)<br>Time to export  | <b>898,760</b><br>75<br><b>77.57</b>  |
| Population<br>Trading across borders (rank)<br>DTF score for trading across borders (0–100)<br>Time to export<br>Documentary compliance (hours)<br>Border compliance (hours)<br>Cost to export<br>Documentary compliance (US\$)  | 898,760<br>75<br>77.57<br>56<br>56<br>56<br>76  |
| Population<br>Trading across borders (rank)<br>DTF score for trading across borders (0–100)<br>Time to export<br>Documentary compliance (hours)<br>Border compliance (hours)<br>Cost to export<br>Documentary compliance (US\$)<br>Border compliance (US\$)  | <b>898,760</b><br>75<br>77.57<br>56<br>56   |
| Population<br>Trading across borders (rank)<br>DTF score for trading across borders (0–100)<br>Time to export<br>Documentary compliance (hours)<br>Border compliance (hours)<br>Cost to export<br>Documentary compliance (US\$)<br>Border compliance (US\$)<br>Border compliance (US\$)<br>Time to import  | 898,760<br>75<br>77.57<br>56<br>56<br>56<br>76  |
| Population<br>Trading across borders (rank)<br>DTF score for trading across borders (0–100)<br>Time to export<br>Documentary compliance (hours)<br>Border compliance (hours)<br>Cost to export<br>Documentary compliance (US\$)<br>Border compliance (US\$)<br>Time to import<br>Documentary compliance (hours)<br>Border compliance (hours)   | 898,760<br>75<br>77.57<br>56<br>56<br>56<br>76<br>317   |
| Population Trading across borders (rank) DTF score for trading across borders (0–100) Time to export Documentary compliance (hours) Border compliance (hours) Cost to export Documentary compliance (US\$) Border compliance (US\$) Time to import Documentary compliance (hours) Border compliance (hours) Cost to import   | <b>898,760</b><br>75<br>77.57<br>56<br>56<br>56<br>317<br>317<br>34<br>42   |
| Population Trading across borders (rank) DTF score for trading across borders (0–100) Time to export Documentary compliance (hours) Border compliance (hours) Cost to export Documentary compliance (US\$) Border compliance (US\$) Time to import Documentary compliance (hours) Border compliance (hours) Documentary compliance (US\$)  | 898,760<br>75<br>77.57<br>56<br>56<br>76<br>317<br>34   |
| Population Trading across borders (rank) DTF score for trading across borders (0–100) Time to export Documentary compliance (hours) Border compliance (US\$) Border compliance (US\$) Time to import Documentary compliance (hours) Border compliance (US\$) Border compliance (US\$) Border compliance (US\$)   | <b>898,760</b><br>75<br>77.57<br>56<br>56<br>56<br>317<br>34<br>42<br>58<br>320   |
| Population Trading across borders (rank) DTF score for trading across borders (0–100) Time to export Documentary compliance (hours) Border compliance (nours) Cost to export Documentary compliance (US\$) Border compliance (US\$) Time to import Documentary compliance (hours) Border compliance (hours) Border compliance (US\$)   | 898,760<br>75<br>77.57<br>56<br>56<br>76<br>317<br>34<br>42<br>58<br>320<br>89  |
| Population Trading across borders (rank) DTF score for trading across borders (0–100) Time to export Documentary compliance (hours) Border compliance (US\$) Border compliance (US\$) Time to import Documentary compliance (hours) Border compliance (US\$) Border compliance (US\$) Border compliance (US\$)   | <b>898,760</b><br>75<br>77.57<br>56<br>56<br>56<br>76<br>317<br>34<br>42<br>58<br>320   |
| Population Trading across borders (rank) DTF score for trading across borders (0-100) Time to export Documentary compliance (hours) Border compliance (hours) Cost to export Documentary compliance (US\$) Time to import Documentary compliance (hours) Border compliance (US\$) Enforcing contracts (rank) DTF score for enforcing contracts (0-100) Time (days) Cost (% of claim)   | 898,760<br>75<br>77.57<br>56<br>56<br>56<br>76<br>317<br>34<br>42<br>58<br>320<br>89<br>58.44   |
| Population Trading across borders (rank) DTF score for trading across borders (0-100) Time to export Documentary compliance (hours) Border compliance (hours) Cost to export Documentary compliance (US\$) Border compliance (US\$) Border compliance (hours) Cost to import Documentary compliance (US\$) Border compliance (US\$ | 898,760<br>75<br>77.57<br>56<br>56<br>56<br>317<br>34<br>42<br>58<br>320<br>89<br>58.44<br>397  |
| Population Trading across borders (rank) DTF score for trading across borders (0-100) Time to export Documentary compliance (hours) Border compliance (hours) Documentary compliance (US\$) Border compliance (US\$) Border compliance (hours) Documentary compliance (hours) Border compliance (hours) Border compliance (US\$) Border compliance (hours) Documentary compliance (hours) Border compliance (hours) Documentary compliance (hours) Border compliance (hours) Bo  | 898,760<br>75<br>77.57<br>56<br>56<br>56<br>317<br>34<br>42<br>58<br>320<br>89<br>58,44<br>397<br>38,9<br>7,5   |
| Population Trading across borders (rank) DTF score for trading across borders (0-100) Time to export Documentary compliance (hours) Border compliance (hours) Cost to export Documentary compliance (US\$) Time to import Documentary compliance (hours) Border compliance (US\$) Enforcing contracts (rank) DTF score for enforcing contracts (0-100) Time (days) Cost (% of claim)   | 898,760<br>75<br>77.57<br>56<br>56<br>56<br>317<br>34<br>42<br>88<br>320<br>89<br>58,44<br>89<br>58,44<br>397<br>38,9   |
| Population Trading across borders (rank) DTF score for trading across borders (0-100) Time to export Documentary compliance (hours) Border compliance (hours) Documentary compliance (US\$) Border compliance (US\$) Time to import Documentary compliance (hours) Border compliance (US\$) Border compliance (US\$) Border compliance (hours) Cost to import Documentary compliance (US\$) Border compliance (US\$) Border compliance (hours) Cost (% of claim) Quality of judicial processes index (0-18) Test for for enforcing contracts (0-100) Time (lyears)   | 898,760<br>75<br>77.57<br>56<br>56<br>76<br>317<br>34<br>42<br>58<br>320<br>89<br>58.44<br>397<br>38.9<br>7.5<br>89<br>58.44<br>397<br>38.9<br>7.5<br>18,75<br>1.8  |
| Population         Trading across borders (rank)         DTF score for trading across borders (0–100)         Time to export         Documentary compliance (hours)         Border compliance (hours)         Cost to export         Documentary compliance (US\$)         Border compliance (hours)         Documentary compliance (hours)         Border compliance (hours)         Border compliance (bours)         Documentary compliance (US\$)         Border compliance (US\$)         DIF score for enforcing contracts (0–100)         Time (days)         Cost (% of claim)         Quality of judicial processes index (0–18)         Resolving insolvency (rank)         DIF score for resolving insolvency (0–100)   | 898,760<br>75<br>77.57<br>56<br>56<br>56<br>76<br>317<br>34<br>42<br>58<br>320<br>89<br>58.44<br>397<br>7.5<br>89<br>7.5<br>92<br>43.72   |
|  | Cost to import<br>Documentary compliance (US\$)<br>Border compliance (US\$)<br>Enforcing contracts (rank)<br>DTF score for enforcing contracts (0–100)<br>Time (days)<br>Cost (% of claim)<br>Quality of judicial processes index (0–18)<br>Resolving insolvency (rank)<br>DTF score for resolving insolvency (0–100)<br>Time (years)<br>Cost (% of estate)<br>Recovery rate (cents on the dollar)<br>Strength of insolvency framework index (0–16)<br>GNI per capita (US\$)<br>Population<br>Trading across borders (rank)<br>DTF score for trading across borders (0–100)<br><i>Time to export</i><br>Documentary compliance (hours)<br>Border compliance (hours)<br>Border compliance (US\$)<br>Border |

✗ Change making it more difficult to do business

17,750

17

1,316,481

Note: Most indicator sets refer to a case scenario in the largest business city of an economy, though for 11 economies the data are a population-weighted average for the two largest business cities. For some indicators a result of "no practice" may be recorded for an economy; see the data notes for more details. In starting a business, procedures (number), time (days) and cost (% of income per capita) are calculated as the average of both men and women. For the postfiling index, a result of "no applicable" may be recorded for an economy.

 Reform making it easier to do business X Change making it more difficult to

| FINLAND  | 42   | OECD  |
|--|--|---|
| Ease of doing business rank (1–190)  | 13   | Overal  |
| Starting a business (rank)<br>DTF score for starting a business (0–100)  | 26<br>93.15  | Gettin<br>DTF sco   |
| Procedures (number)<br>Time (days)   | 3<br>14  | Strengt<br>Depth  |
| Cost (% of income per capita)  | 1.0  | Credit I  |
| Minimum capital (% of income per capita)   | 6.4  | Credit r  |
| Dealing with construction permits (rank)   | 37   | Protec  |
| DTF score for dealing with construction permits (0–100)<br>Procedures (number)   | 75.74<br>17  | DTF sco<br>Extent   |
| Time (days)<br>Cost (% of warehouse value)   | 65<br>0.9  | Extent<br>Ease of   |
| Building quality control index (0–15)  | 10.0   | Extent  |
| Getting electricity (rank)   | 20   | Extent (  |
| DTF score for getting electricity (0–100)  | 88.97  |   |
| Procedures (number)<br>Time (days)   | 5<br>42  | Paying<br>DTF sco   |
| Cost (% of income per capita)  | 27.1   | Paymer  |
| Reliability of supply and transparency of tariffs index (0–8)  | 8  | Time (h<br>Total ta   |
| Registering property (rank)<br>DTF score for registering property (0–100)  | 27<br>80.73  | Postfilir   |
| Procedures (number)  | 3  |   |
| Time (days)<br>Cost (% of property value)  | 47<br>4.0  |   |
| Quality of land administration index (0–30)  | 26.5   |   |
| FRANCE   |  | OECD  |
| Ease of doing business rank (1–190)  | 31   | Overal  |
| Starting a business (rank)<br>DTF score for starting a business (0–100)  | 25<br>93.28  | Gettin<br>DTF sco   |
| Procedures (number)  | 95.20  | Strengt   |
| Time (days)<br>Cost (% of income per capita)   | 3.5<br>0.7   | Depth o<br>Credit I   |
| Minimum capital (% of income per capita)   | 0.0  | Credit  |
| Dealing with construction permits (rank)   | 18   | Protect   |
| DTF score for dealing with construction permits (0–100)  | 79.29<br>9   | DTF sco   |
| Procedures (number)<br>Time (days)   | 183  | Extent (  |
| Cost (% of warehouse value)<br>Building quality control index (0–15)   | 3.0<br>14.0  | Ease of<br>Extent   |
|  |  | Extent  |
| Getting electricity (rank)<br>DTF score for getting electricity (0–100)  | 26<br>85.89  | Extent  |
| Procedures (number)  | 5  | Paying  |
| Time (days)<br>Cost (% of income per capita)   | 71<br>6.0  | DTF sco<br>Paymer   |
| Reliability of supply and transparency of tariffs index (0-8)  | 8  | Time (h<br>Total ta   |
| Registering property (rank)  | 100  | Postfilir   |
| DTF score for registering property (0–100)<br>Procedures (number)  | 60.69<br>8   |   |
| Time (days)  | 64   |   |
| Cost (% of property value)<br>Quality of land administration index (0–30)  | 7.3<br>24.0  |   |
| GABON  |  | Sub-S   |
| Ease of doing business rank (1–190)  | 167  | Overal  |
| Starting a business (rank)   | 132  | Gettin  |
| DTF score for starting a business (0–100)<br>Procedures (number)   | 80.48<br>8   | DTF sco<br>Strengt  |
| Time (days)  | 33<br>7.2  | Depth o<br>Credit I   |
| Cost (% of income per capita)<br>Minimum capital (% of income per capita)  | 2.5  | Credit r  |
| Dealing with construction permits (rank)   | 149  | Protec  |
| DTF score for dealing with construction permits (0-100)  | 58.33  | DTF sco   |
| Procedures (number)<br>Time (days)   | 14<br>276  | Extent (  |
|  | 1.1  | Ease of<br>Extent   |
| Cost (% of warehouse value)  | 7.0  |   |
|  | 7.0  | Extent  |
| Cost (% of warehouse value)<br>Building quality control index (0–15)<br>Getting electricity (rank)   | 170  | Extent (  |
| Cost (% of warehouse value)<br>Building quality control index (0–15)<br>Getting electricity (rank)<br>DTF score for getting electricity (0–100)<br>Procedures (number)   | 170<br>40.21<br>7  | Extent •<br>Paying  |
| Cost (% of warehouse value)<br>Building quality control index (0–15)<br>Getting electricity (rank)<br>DTF score for getting electricity (0–100)<br>Procedures (number)<br>Time (days)  | 170<br>40.21<br>7<br>148   | Extent of Paying DTF sco  |
| Cost (% of warehouse value)<br>Building quality control index (0–15)<br>Getting electricity (rank)<br>DTF score for getting electricity (0–100)<br>Procedures (number)   | 170<br>40.21<br>7  | Extent of<br>Paying<br>DTF sco<br>Paymer<br>Time (h             |
| Cost (% of warehouse value)<br>Building quality control index (0–15)<br>Getting electricity (rank)<br>DTF score for getting electricity (0–100)<br>Procedures (number)<br>Time (days)<br>Cost (% of income per capita)   | 170<br>40.21<br>7<br>148<br>1,294.5                                  | Paying<br>DTF sco<br>Paymer                                     |
| Cost (% of warehouse value)<br>Building quality control index (0–15)<br>Getting electricity (rank)<br>DTF score for getting electricity (0–100)<br>Procedures (number)<br>Time (days)<br>Cost (% of income per capita)<br>Reliability of supply and transparency of tariffs index (0–8)<br>Registering property (rank)<br>DTF score for registering property (0–100)                                       | 170<br>40.21<br>7<br>148<br>1,294.5<br>0<br>173<br>40.00             | Extent of<br>Paying<br>DTF sco<br>Paymer<br>Time (h<br>Total ta |
| Cost (% of warehouse value)<br>Building quality control index (0–15)<br>Getting electricity (rank)<br>DTF score for getting electricity (0–100)<br>Procedures (number)<br>Time (days)<br>Cost (% of income per capita)<br>Reliability of supply and transparency of tariffs index (0–8)<br>Registering property (rank)<br>DTF score for registering property (0–100)<br>Procedures (number)<br>Time (days) | 170<br>40.21<br>7<br>148<br>1,294.5<br>0<br>173<br>40.00<br>5<br>102 | Extent of<br>Paying<br>DTF sco<br>Paymer<br>Time (h<br>Total ta |
| Cost (% of warehouse value)<br>Building quality control index (0–15)<br>Getting electricity (rank)<br>DTF score for getting electricity (0–100)<br>Procedures (number)<br>Time (days)<br>Cost (% of income per capita)<br>Reliability of supply and transparency of tariffs index (0–8)<br>Registering property (rank)<br>DTF score for registering property (0–100)<br>Procedures (number)                | 170<br>40.21<br>7<br>148<br>1,294.5<br>0<br>173<br>40.00<br>5        | Extent of<br>Paying<br>DTF sco<br>Paymer<br>Time (h<br>Total ta |

|   |   | i ili ilidkiliy it eds |
|---|---|------------------------|
|   | OECD high income<br>Overall distance to frontier (DTF) score (0–100)                | 80.37                  |
|   |   |                        |
|   | Getting credit (rank)<br>DTF score for getting credit (0–100)                       | 55<br>65.00            |
|   | Strength of legal rights index (0–12)   | 7                      |
|   | Depth of credit information index (0-8)   | 6                      |
|   | Credit bureau coverage (% of adults)  | 20.9                   |
|   | Credit registry coverage (% of adults)  | 0.0                    |
|   | Protecting minority investors (rank)  | 62                     |
|   | DTF score for protecting minority investors (0–100)                                 | 58.33                  |
|   | Extent of disclosure index (0–10)<br>Extent of director liability index (0–10)      | 6<br>4                 |
|   | Ease of shareholder suits index (0–10)  | 8                      |
|   | Extent of shareholder rights index (0-10)   | 6                      |
|   | Extent of ownership and control index (0–10)  | 2                      |
|   | Extent of corporate transparency index (0–10)                                       | 9                      |
|   | Paying taxes (rank)   | 12                     |
|   | DTF score for paying taxes (0–100)  | 90.14                  |
|   | Payments (number per year)<br>Time (hours per year)                                 | 8<br>93                |
|   | Total tax and contribution rate (% of profit)                                       | 38.4                   |
|   | Postfiling index (0–100)  | 93.09                  |
|   |   |                        |
|   |   |                        |
|   |   |                        |
|   |   |                        |
|   | OECD high income  |                        |
|   | Overall distance to frontier (DTF) score (0–100)                                    | 76.13                  |
|   |   | 00                     |
|   | Getting credit (rank)<br>DTF score for getting credit (0–100)                       | 90<br>50.00            |
|   | Strength of legal rights index (0–12)   | 4                      |
|   | Depth of credit information index (0-8)   | 6                      |
|   | Credit bureau coverage (% of adults)  | 0.0                    |
|   | Credit registry coverage (% of adults)  | 47.2                   |
| v | Protecting minority investors (rank)  | 33                     |
|   | DTF score for protecting minority investors (0-100)                                 | 66.67                  |
|   | Extent of disclosure index (0–10)   | 8                      |
|   | Extent of director liability index (0–10)<br>Ease of shareholder suits index (0–10) | 3<br>6                 |
|   | Extent of shareholder rights index (0–10)   | 5                      |
|   | Extent of ownership and control index (0–10)  | 8                      |
|   | Extent of corporate transparency index (0–10)                                       | 10                     |
| ~ | Paying taxes (rank)   | 54                     |
|   | DTF score for paying taxes (0-100)  | 78.55                  |
|   | Payments (number per year)  | 9                      |
|   | Time (hours per year)<br>Total tax and contribution rate (% of profit)              | 139<br>62.2            |
|   | Postfiling index (0–100)  | 92.40                  |
|   | 5   |                        |
|   |   |                        |
|   |   |                        |
|   |   |                        |
|   | Sub-Saharan Africa  |                        |
|   | Overall distance to frontier (DTF) score (0–100)                                    | 46.19                  |
|   | Getting credit (rank)   | 122                    |
|   | DTF score for getting credit (0–100)  | 40.00                  |
|   | Strength of legal rights index (0-12)   | 6                      |
|   | Depth of credit information index (0–8)   | 2                      |
|   | Credit bureau coverage (% of adults)<br>Credit registry coverage (% of adults)      | 0.0<br>28.9            |
|   | Credit registry coverage ( % of addits)   | 20.9                   |
|   | Protecting minority investors (rank)  | 160                    |
|   | DTF score for protecting minority investors (0–100)                                 | 38.33                  |
|   | Extent of disclosure index (0–10)<br>Extent of director liability index (0–10)      | 7                      |
|   | Ease of shareholder suits index (0–10)  | 4                      |
|   | Extent of shareholder rights index (0–10)   | 4                      |
|   | Extent of ownership and control index (0–10)  | 3<br>4                 |
|   | Extent of corporate transparency index (0–10)                                       | 4                      |
|   | Paying taxes (rank)   | 165                    |
|   | DTF score for paying taxes (0–100)  | 51.64                  |
|   | Payments (number per year)  | 26<br>488              |
|   | Time (hours per year)<br>Total tax and contribution rate (% of profit)              | 488<br>46.8            |
|   | Postfiling index (0–100)  | 42.47                  |
|   |   |                        |
|   |   |                        |
|   |   |                        |

| sie | er to do business $oldsymbol{X}$ Change making it more difficult                                       | to do business          |
|-----|--|-------------------------|
|     | GNI per capita (US\$)<br>Population  | 44,730<br>5,495,096     |
|     | Trading across borders (rank)<br>DTF score for trading across borders (0–100)                          | 34<br>92.44             |
|     | Time to export<br>Documentary compliance (hours)<br>Border compliance (hours)                          | 2<br>36                 |
|     | Cost to export<br>Documentary compliance (US\$)<br>Border compliance (US\$)<br>Time to import          | 70<br>213               |
|     | Documentary compliance (hours)<br>Border compliance (hours)<br>Cost to import                          | 1<br>2                  |
|     | Documentary compliance (US\$)<br>Border compliance (US\$)  | 0<br>0                  |
|     | Enforcing contracts (rank)<br>DTF score for enforcing contracts (0–100)                                | 46<br>66.40             |
|     | Time (days)<br>Cost (% of claim)   | 485<br>16.2             |
|     | Quality of judicial processes index (0–18)   | 8.5                     |
|     | Resolving insolvency (rank)<br>DTF score for resolving insolvency (0–100)                              | 2<br>92.82              |
|     | Time (years)<br>Cost (% of estate)   | 0.9<br>3.5              |
|     | Recovery rate (cents on the dollar)<br>Strength of insolvency framework index (0–16)                   | 88.3<br>14.5            |
| _   | GNI per capita (US\$)<br>Population  | 38,950<br>66,896,109    |
|     | Trading across borders (rank)  | 1                       |
|     | DTF score for trading across borders (0–100)<br>Time to export<br>Desumption (Desumption of the score) | 100.00                  |
|     | Documentary compliance (hours)<br>Border compliance (hours)<br><i>Cost to export</i>                   | 0                       |
|     | Documentary compliance (US\$)<br>Border compliance (US\$)  | 0<br>0                  |
|     | Time to import<br>Documentary compliance (hours)   | 1                       |
|     | Border compliance (hours)<br>Cost to import  | 0                       |
|     | Documentary compliance (US\$)<br>Border compliance (US\$)  | 0<br>0                  |
|     | Enforcing contracts (rank)<br>DTF score for enforcing contracts (0–100)                                | 15<br>73.04             |
|     | Time (days)<br>Cost (% of claim)<br>Quality of judicial processes index (0–18)                         | 395<br>17.4<br>11.0     |
|     | Resolving insolvency (rank)<br>DTF score for resolving insolvency (0–100)                              | 28<br>73.91             |
|     | Time (years)<br>Cost (% of estate)   | 1.9<br>9.0              |
|     | Recovery rate (cents on the dollar)<br>Strength of insolvency framework index (0–16)                   | 73.5<br>11.0            |
|     | GNI per capita (US\$)  | 7,210                   |
|     | Population Trading across borders (rank)   | <b>1,979,786</b><br>169 |
|     | DTF score for trading across borders (0–100)<br>Time to export   | 43.94                   |
|     | Documentary compliance (hours)<br>Border compliance (hours)<br><i>Cost to export</i>                   | 60<br>96                |
|     | Documentary compliance (US\$)<br>Border compliance (US\$)<br><i>Time to import</i>                     | 200<br>1,633            |
|     | Documentary compliance (hours)<br>Border compliance (hours)<br>Cost to import                          | 120<br>84               |
|     | Documentary compliance (US\$)<br>Border compliance (US\$)  | 170<br>1,320            |
|     | Enforcing contracts (rank) DTF score for enforcing contracts (0–100) True (dam)                        | 178<br>32.84            |
|     | Time (days)<br>Cost (% of claim)<br>Quality of judicial processes index (0–18)                         | 1,160<br>34.3<br>4.0    |
|     | Resolving insolvency (rank)<br>DTF score for resolving insolvency (0–100)                              | 126<br>36.11            |
|     | Time (years)<br>Cost (% of estate)   | 5.0<br>14.5             |
|     | Recovery rate (cents on the dollar)<br>Strength of insolvency framework index (0–16)                   | 14.8<br>9.0             |
| -   |  |                         |

| <br>GAMBIA, THE  |               |   | Sub-Saharan Africa  |
|--|---------------|---|---|
| Ease of doing business rank (1–190)  | 146           |   | Overall distance to frontier (DTF) score (  |
| Starting a business (rank)   | 171           |   | Getting credit (rank)   |
| DTF score for starting a business (0–100)                                      | 69.00         |   | DTF score for getting credit (0–100)  |
| Procedures (number)  | 7             |   | Strength of legal rights index (0-12)   |
| Time (days)  | 25            |   | Depth of credit information index (0–8)   |
| Cost (% of income per capita)<br>Minimum capital (% of income per capita)      | 128.2<br>0.0  |   | Credit bureau coverage (% of adults)<br>Credit registry coverage (% of adults)                |
| wining an expirat (% of meane per capita)                                      | 0.0           |   | creating stay coverage (10 of datats)   |
| Dealing with construction permits (rank)                                       | 118           |   | Protecting minority investors (rank)  |
| DTF score for dealing with construction permits (0–100)<br>Procedures (number) | 64.31<br>12   |   | DTF score for protecting minority investors (0-<br>Extent of disclosure index (0–10)          |
| Time (days)  | 144           |   | Extent of director liability index (0–10)   |
| Cost (% of warehouse value)  | 2.2           |   | Ease of shareholder suits index (0–10)  |
| Building quality control index (0–15)  | 4.5           |   | Extent of shareholder rights index (0–10)   |
| Getting electricity (rank)   | 156           |   | Extent of ownership and control index (0–10)<br>Extent of corporate transparency index (0–10) |
| DTF score for getting electricity (0-100)                                      | 49.29         |   |   |
| Procedures (number)  | 5             |   | Paying taxes (rank)   |
| Time (days)<br>Cost (% of income per capita)                                   | 78<br>3,517.9 |   | DTF score for paying taxes (0–100)<br>Payments (number per year)                              |
| Reliability of supply and transparency of tariffs index (0–8)                  | 0             |   | Time (hours per year)   |
|  | 120           |   | Total tax and contribution rate (% of profit)   |
| Registering property (rank)<br>DTF score for registering property (0–100)      | 129<br>53.28  |   | Postfiling index (0–100)  |
| Procedures (number)  | 5             |   |   |
| Time (days)  | 66            |   |   |
| Cost (% of property value)   | 7.6           |   |   |
| Quality of land administration index (0–30)                                    | 8.5           |   |   |
| GEORGIA  | 0             |   | Europe & Central Asia   |
| Ease of doing business rank (1–190)  | 9             |   | Overall distance to frontier (DTF) score (  |
| Starting a business (rank)   | 4<br>97.84    |   | Getting credit (rank)   |
| DTF score for starting a business (0–100)<br>Procedures (number)               | 97.84         |   | DTF score for getting credit (0–100)<br>Strength of legal rights index (0–12)                 |
| Time (days)  | 2             |   | Depth of credit information index (0–8)   |
| Cost (% of income per capita)  | 2.5           |   | Credit bureau coverage (% of adults)  |
| Minimum capital (% of income per capita)                                       | 0.0           |   | Credit registry coverage (% of adults)  |
| Dealing with construction permits (rank)                                       | 29            | V |   |
| DTF score for dealing with construction permits (0–100)                        | 77.57         |   | DTF score for protecting minority investors (0-   |
| Procedures (number)<br>Time (days)   | 11<br>63      |   | Extent of disclosure index (0–10)<br>Extent of director liability index (0–10)                |
| Cost (% of warehouse value)  | 0.3           |   | Ease of shareholder suits index (0–10)  |
| Building quality control index (0–15)  | 7.0           |   | Extent of shareholder rights index (0–10)   |
| <br>Getting electricity (rank)   | 30            |   | Extent of ownership and control index (0–10)<br>Extent of corporate transparency index (0–10) |
| DTF score for getting electricity (0–100)                                      | 84.32         |   | Extent of corporate autoparency mack to To  |
| Procedures (number)  | 3             |   | Paying taxes (rank)   |
| Time (days)<br>Cost (% of income per capita)                                   | 71<br>176.8   |   | DTF score for paying taxes (0–100)<br>Payments (number per year)                              |
| Reliability of supply and transparency of tariffs index (0–8)                  | 5             |   | Time (hours per year)   |
|  |               |   | Total tax and contribution rate (% of profit)   |
| Registering property (rank)<br>DTF score for registering property (0–100)      | 4<br>92.85    |   | Postfiling index (0–100)  |
| Procedures (number)  | 1             |   |   |
| Time (days)  | 1             |   |   |
| Cost (% of property value)<br>Quality of land administration index (0–30)      | 0.0<br>21.5   |   |   |
| · · · ·  | 21.5          |   | OFCD high in some   |
| GERMANY<br>Ease of doing business rank (1–190)                                 | 20            |   | OECD high income<br>Overall distance to frontier (DTF) score (                                |
| Starting a business (rank)   | 113           |   | Getting credit (rank)   |
| DTF score for starting a business (0–100)                                      | 83.46         |   | DTF score for getting credit (0-100)  |
| Procedures (number)  | 9             |   | Strength of legal rights index (0–12)   |
| Time (days)<br>Cost (% of income per capita)                                   | 10.5<br>1.9   |   | Depth of credit information index (0–8)<br>Credit bureau coverage (% of adults)               |
| Minimum capital (% of income per capita)                                       | 32.4          |   | Credit registry coverage (% of adults)  |
| Dealing with construction permits (rank)                                       | 24            |   | Protocting minority invoctors (ronk)  |
| DTF score for dealing with construction permits (0–100)                        | 78.16         |   | Protecting minority investors (rank)<br>DTF score for protecting minority investors (0-       |
| Procedures (number)  | 9             |   | Extent of disclosure index (0-10)   |
| Time (days)<br>Cost (% of warehouse value)                                     | 126           |   | Extent of director liability index (0–10)<br>Ease of shareholder suits index (0–10)           |
| Building quality control index (0–15)  | 1.2<br>9.5    |   | Extent of shareholder rights index (0–10)   |
|  |               |   | Extent of ownership and control index (0-10)  |
| Getting electricity (rank)   | 5             |   | Extent of corporate transparency index (0-10  |
| DTF score for getting electricity (0–100)<br>Procedures (number)               | 98.79<br>3    |   | Paying taxes (rank)   |
| Time (days)  | 28            |   | DTF score for paying taxes (0-100)  |
| Cost (% of income per capita)  | 40.2          |   | Payments (number per year)  |
| Reliability of supply and transparency of tariffs index (0-8)                  | 8             |   | Time (hours per year)<br>Total tax and contribution rate (% of profit)                        |
| Registering property (rank)  | 77            |   | Postfiling index (0–100)  |
| DTF score for registering property (0-100)                                     | 65.71         |   | - · ·   |
| Procedures (number)  | 6             |   |   |
| Time (days)  | 52            |   |   |

|   | Sub-Saharan Africa  |   | GNI per capita (US\$)  |
|---|---|---|--|
|   | Overall distance to frontier (DTF) score (0–100)  | 51.92   | Population   |
|   | Getting credit (rank)   | 122   | Trading across borders (   |
|   | DTF score for getting credit (0–100)  | 40.00   | DTF score for trading across   |
|   | Strength of legal rights index (0–12)<br>Depth of credit information index (0–8)  | 8<br>0  | Time to export<br>Documentary compliance (h  |
|   | Credit bureau coverage (% of adults)  | 0.0   | Border compliance (hours)  |
|   | Credit registry coverage (% of adults)  | 0.0   | Cost to export   |
|   |   |   | Documentary compliance (U  |
|   | Protecting minority investors (rank)  | 164   | Border compliance (US\$)   |
|   | DTF score for protecting minority investors (0–100)<br>Extent of disclosure index (0–10)  | 36.67<br>2  | Time to import<br>Documentary compliance (h  |
|   | Extent of disclosure index (o 10)<br>Extent of director liability index (0–10)  | 5   | Border compliance (hours)  |
|   | Ease of shareholder suits index (0-10)  | 5   | Cost to import   |
|   | Extent of shareholder rights index (0–10)   | 4   | Documentary compliance (U  |
|   | Extent of ownership and control index (0–10)<br>Extent of corporate transparency index (0–10)   | 1<br>5  | Border compliance (US\$)   |
|   | Extent of corporate autoparency mack (or 10)  | 5   | Enforcing contracts (rank  |
|   | Paying taxes (rank)   | 169   | DTF score for enforcing cont   |
|   | DTF score for paying taxes (0–100)  | 49.34   | Time (days)  |
|   | Payments (number per year)<br>Time (hours per year)   | 49<br>326   | Cost (% of claim)<br>Quality of judicial processes   |
|   | Total tax and contribution rate (% of profit)   | 520   | Quality of Judicial processes  |
|   | Postfiling index (0–100)  | 53.46   | Resolving insolvency (ran  |
|   |   |   | DTF score for resolving insol  |
|   |   |   | Time (years)   |
|   |   |   | Cost (% of estate)<br>Recovery rate (cents on the  |
|   |   |   | Strength of insolvency frame   |
|   | Europe & Central Asia   |   | GNI per capita (US\$)  |
|   | Overall distance to frontier (DTF) score (0–100)  | 82.04   | Population   |
|   | Getting credit (rank)   | 12  | Trading across borders (   |
|   | DTF score for getting credit (0-100)  | 85.00   | DTF score for trading across   |
|   | Strength of legal rights index (0–12)   | 9   | Time to export   |
|   | Depth of credit information index (0–8)<br>Credit bureau coverage (% of adults)   | 8<br>95.7   | Documentary compliance (h<br>Border compliance (hours)   |
|   | Credit registry coverage (% of adults)  | 0.0   | Cost to export   |
|   | 5, 5, ,   |   | Documentary compliance (U  |
| ~ | Protecting minority investors (rank)  | 2   | Border compliance (US\$)   |
|   | DTF score for protecting minority investors (0–100)<br>Extent of disclosure index (0–10)  | 81.67<br>9  | Time to import<br>Documentary compliance (h  |
|   | Extent of director liability index (0–10)   | 6   | Border compliance (hours)  |
|   | Ease of shareholder suits index (0–10)  | 9   | Cost to import   |
|   | Extent of shareholder rights index (0–10)   | 7   | Documentary compliance (U  |
|   | Extent of ownership and control index (0–10)<br>Extent of corporate transparency index (0–10)   | 9<br>9  | Border compliance (US\$)   |
|   | Excent of colporate datispatcing matrix (or 10)   | 5   | Enforcing contracts (rank  |
|   | Paying taxes (rank)   | 22  | DTF score for enforcing cont   |
|   | DTF score for paying taxes (0–100)  | 87.14   | Time (days)  |
|   | Payments (number per year)<br>Time (hours per year)   | 5<br>269  | Cost (% of claim)<br>Quality of judicial processes   |
|   | Total tax and contribution rate (% of profit)   | 16.4  | quality of Judicial processes  |
|   | Postfiling index (0–100)  | 85.89   | Resolving insolvency (rar  |
|   |   |   | DTF score for resolving insol<br>Time (years)  |
|   |   |   | Cost (% of estate)   |
|   |   |   | Recovery rate (cents on the  |
|   |   |   | Strength of insolvency frame   |
|   | OECD high income  | 70.00   | GNI per capita (US\$)  |
|   | Overall distance to frontier (DTF) score (0–100)  | 79.00   | Population   |
|   |   |   |  |
|   | Getting credit (rank)   | 42  | Trading across borders (   |
|   | Getting credit (rank)<br>DTF score for getting credit (0–100)   | 70.00   | DTF score for trading across   |
|   | Getting credit (rank)<br>DTF score for getting credit (0–100)<br>Strength of legal rights index (0–12)  |   | DTF score for trading across<br>Time to export   |
|   | Getting credit (rank)<br>DTF score for getting credit (0–100)<br>Strength of legal rights index (0–12)<br>Depth of credit information index (0–8)<br>Credit bureau coverage (% of adults)   | 70.00<br>6<br>8<br>100.0  | DTF score for trading across<br>Time to export<br>Documentary compliance (h<br>Border compliance (hours)   |
|   | Getting credit (rank)<br>DTF score for getting credit (0–100)<br>Strength of legal rights index (0–12)<br>Depth of credit information index (0–8)   | 70.00<br>6<br>8   | DTF score for trading across<br>Time to export<br>Documentary compliance (h<br>Border compliance (hours)<br>Cost to export   |
|   | Getting credit (rank)<br>DTF score for getting credit (0–100)<br>Strength of legal rights index (0–12)<br>Depth of credit information index (0–8)<br>Credit bureau coverage (% of adults)<br>Credit registry coverage (% of adults)   | 70.00<br>6<br>8<br>100.0<br>1.9   | DTF score for trading across<br>Time to export<br>Documentary compliance (h<br>Border compliance (hours)<br>Cost to export<br>Documentary compliance (U  |
|   | Getting credit (rank)<br>DTF score for getting credit (0–100)<br>Strength of legal rights index (0–12)<br>Depth of credit information index (0–8)<br>Credit bureau coverage (% of adults)   | 70.00<br>6<br>8<br>100.0  | DTF score for trading across<br>Time to export<br>Documentary compliance (h<br>Border compliance (hours)<br>Cost to export   |
|   | Getting credit (rank)         DTF score for getting credit (0–100)         Strength of legal rights index (0–12)         Depth of credit information index (0–8)         Credit bureau coverage (% of adults)         Credit registry coverage (% of adults)         Protecting minority investors (rank)         DTF score for protecting minority investors (0–100)         Extent of disclosure index (0–10)   | 70.00<br>6<br>8<br>100.0<br>1.9<br>62<br>58.33<br>5                     | DTF score for trading across<br>Time to export<br>Documentary compliance (h<br>Border compliance (hours)<br>Cost to export<br>Documentary compliance (US\$)<br>Time to import<br>Documentary compliance (h   |
|   | Getting credit (rank)         DTF score for getting credit (0–100)         Strength of legal rights index (0–12)         Depth of credit information index (0–8)         Credit bureau coverage (% of adults)         Credit registry coverage (% of adults)         Protecting minority investors (rank)         DTF score for protecting minority investors (0–100)         Extent of director liability index (0–10)   | 70.00<br>6<br>8<br>100.0<br>1.9<br>62<br>58.33<br>5<br>5<br>5           | DTF score for trading across<br>Time to export<br>Documentary compliance (h<br>Border compliance (hours)<br>Cost to export<br>Documentary compliance (L<br>Border compliance (US\$)<br>Time to import<br>Documentary compliance (hours)  |
|   | Getting credit (rank)         DTF score for getting credit (0–100)         Strength of legal rights index (0–12)         Depth of credit information index (0–8)         Credit bureau coverage (% of adults)         Credit registry coverage (% of adults)         Protecting minority investors (rank)         DTF score for protecting minority investors (0–100)         Extent of disclosure index (0–10)         Ease of shareholder suits index (0–10)  | 70.00<br>6<br>8<br>100.0<br>1.9<br>62<br>58.33<br>5<br>5<br>5<br>5<br>5 | DTF score for trading across<br>Time to export<br>Documentary compliance (h<br>Border compliance (hours)<br>Cost to export<br>Documentary compliance (U<br>Border compliance (US\$)<br>Time to import<br>Documentary compliance (h<br>Border compliance (hours)<br>Cost to import    |
|   | Getting credit (rank)         DTF score for getting credit (0–100)         Strength of legal rights index (0–12)         Depth of credit information index (0–8)         Credit bureau coverage (% of adults)         Credit registry coverage (% of adults)         Protecting minority investors (rank)         DTF score for protecting minority investors (0–100)         Extent of director liability index (0–10)   | 70.00<br>6<br>8<br>100.0<br>1.9<br>62<br>58.33<br>5<br>5<br>5           | DTF score for trading across<br>Time to export<br>Documentary compliance (h<br>Border compliance (hours)<br>Cost to export<br>Documentary compliance (L<br>Border compliance (US\$)<br>Time to import<br>Documentary compliance (hours)  |
|   | Getting credit (rank)         D1F score for getting credit (0-100)         Strength of legal rights index (0-12)         Depth of credit information index (0-8)         Credit bureau coverage (% of adults)         Credit registry coverage (% of adults)         Protecting minority investors (rank)         D1F score for protecting minority investors (0-100)         Extent of disclosure index (0-10)         Extent of director liability index (0-10)         Extent of shareholder rights index (0-10) | 70.00<br>6<br>8<br>100.0<br>1.9<br>62<br>58.33<br>5<br>5<br>5<br>5<br>7 | DTF score for trading across<br>Time to export<br>Documentary compliance (h<br>Border compliance (hours)<br>Cost to export<br>Documentary compliance (USS)<br>Time to import<br>Documentary compliance (hours)<br>Cost to import<br>Documentary compliance (hours)<br>Cost to import |

| 0.0           |   | Cost to export<br>Documentary compliance (US\$)                           | 133          |
|---------------|---|---|--------------|
| 164           |   | Border compliance (US\$)  | 381          |
| 36.67         |   | Time to import  |              |
| 2             |   | Documentary compliance (hours)  | 32           |
| 5<br>5        |   | Border compliance (hours)   | 87           |
| 4             |   | Cost to import<br>Documentary compliance (US\$)                           | 152          |
| 1             |   | Border compliance (US\$)  | 326          |
| 5             |   |   |              |
| 169           |   | Enforcing contracts (rank)  | 107<br>54.84 |
| 49.34         |   | DTF score for enforcing contracts (0–100)<br>Time (days)                  | 407          |
| 49            |   | Cost (% of claim)   | 37.9         |
| 326           |   | Quality of judicial processes index (0-18)                                | 5.5          |
| 51.3<br>53.46 |   | Beechving incolution at (real)  | 130          |
| 35.40         |   | Resolving insolvency (rank)<br>DTF score for resolving insolvency (0–100) | 34.71        |
|               |   | Time (years)  | 2.0          |
|               |   | Cost (% of estate)  | 14.5         |
|               |   | Recovery rate (cents on the dollar)                                       | 26.8         |
|               |   | Strength of insolvency framework index (0–16)                             | 6.5          |
|               |   | GNI per capita (US\$)   | 3,810        |
| 82.04         |   | Population  | 3,719,300    |
| 12            |   | Trading across borders (rank)   | 62           |
| 85.00         |   | DTF score for trading across borders (0–100)                              | 82.43        |
| 9             |   | Time to export  | 2            |
| 8<br>95.7     |   | Documentary compliance (hours)<br>Border compliance (hours)               | 2<br>48      |
| 0.0           |   | Cost to export  | 40           |
|               |   | Documentary compliance (US\$)   | 35           |
| 2             |   | Border compliance (US\$)  | 383          |
| 81.67<br>9    |   | Time to import<br>Documentary compliance (hours)                          | 2            |
| 6             |   | Border compliance (hours)   | 15           |
| 9             |   | Cost to import  |              |
| 7             |   | Documentary compliance (US\$)   | 189          |
| 9<br>9        |   | Border compliance (US\$)  | 396          |
|               |   | Enforcing contracts (rank)  | 7            |
| 22            |   | DTF score for enforcing contracts (0–100)                                 | 75.97        |
| 87.14<br>5    |   | Time (days)   | 285<br>25.0  |
| 269           |   | Cost (% of claim)<br>Quality of judicial processes index (0–18)           | 12.5         |
| 16.4          |   | <pre></pre>   |              |
| 85.89         | ~ | Resolving insolvency (rank)   | 57           |
|               |   | DTF score for resolving insolvency (0–100)<br>Time (years)                | 55.59<br>2.0 |
|               |   | Cost (% of estate)  | 10.0         |
|               |   | Recovery rate (cents on the dollar)                                       | 39.4         |
|               |   | Strength of insolvency framework index (0–16)                             | 11.0         |
|               |   | GNI per capita (US\$)   | 43,660       |
| 79.00         |   | Population  | 82,667,685   |
| 42            |   | Trading across borders (rank)   | 39           |
| 70.00         |   | DTF score for trading across borders (0–100)                              | 91.77        |
| 6             |   | Time to export  | 1            |
| 8<br>100.0    |   | Documentary compliance (hours)<br>Border compliance (hours)               | 1<br>36      |
| 1.9           |   | Cost to export  | 50           |
|               |   | Documentary compliance (US\$)   | 45           |
| 62<br>58 22   |   | Border compliance (US\$)  | 345          |
| 58.33<br>5    |   | Time to import<br>Documentary compliance (hours)                          | 1            |
| 5             |   | Border compliance (hours)   | 0            |
| 5             |   | Cost to import  |              |
| 7             |   | Documentary compliance (US\$)<br>Border compliance (US\$)                 | 0            |
| 6<br>7        |   | border compliance (039)   | U            |
|               |   | Enforcing contracts (rank)  | 22           |
| 41            |   | DTF score for enforcing contracts (0–100)                                 | 71.32        |
| 82.14<br>9    |   | Time (days)<br>Cost (% of claim)  | 499<br>14.4  |
| 218           |   | Quality of judicial processes index (0–18)                                | 14.4         |
|               |   |   |              |

X Change making it more difficult to do business

Trading across borders (rank)

Documentary compliance (hours) Border compliance (hours)

DTF score for trading across borders (0-100)

440

105

48 109

67.81

2,038,501

| 48.9  |   |       |
|-------|---|-------|
| 97.67 | Resolving insolvency (rank)                   | 4     |
|       | DTF score for resolving insolvency (0-100)    | 90.27 |
|       | Time (years)                                  | 1.2   |
|       | Cost (% of estate)                            | 8.0   |
|       | Recovery rate (cents on the dollar)           | 80.6  |
|       | Strength of insolvency framework index (0–16) | 15.0  |
|       |   |       |

Note: Most indicator sets refer to a case scenario in the largest business city of an economy, though for 11 economies the data are a population-weighted average for the two largest business cities. For some indicators a result of "no practice" may be recorded for an economy; see the data notes for more details. In starting a business, procedures (number), time (days) and cost (% of income per capita) are calculated as the average of both men and women. For the postfiling index, a result of "not applicable" may be recorded for an economy.

52 6.7

22.0

Time (days) Cost (% of property value) Quality of land administration index (0-30)

✓ Reform making it easier to do business
✗ Change making it more difficult to do business

|   | GHANA<br>Ease of doing business rank (1–190)  | 120          |   |
|---|---|--------------|---|
|   | Starting a business (rank)  | 110          |   |
|   | DTF score for starting a business (0–100)<br>Procedures (number)                                    | 84.02<br>8   |   |
|   | Time (days)<br>Cost (% of income per capita)  | 14<br>17.5   |   |
|   | Minimum capital (% of income per capita)  | 1.7          |   |
| • | Dealing with construction permits (rank)  | 131          |   |
|   | DTF score for dealing with construction permits (0–100)<br>Procedures (number)                      | 61.90<br>16  |   |
|   | Time (days)<br>Cost (% of warehouse value)  | 170<br>5.4   |   |
|   | Building quality control index (0–15)   | 9.0          |   |
|   | Getting electricity (rank)<br>DTF score for getting electricity (0–100)                             | 136<br>56.81 |   |
|   | Procedures (number)<br>Time (days)  | 5<br>78      |   |
|   | Cost (% of income per capita)<br>Reliability of supply and transparency of tariffs index (0–8)      | 1,080.5<br>0 |   |
|   | Registering property (rank)   | 119          |   |
|   | DTF score for registering property (0–100)<br>Procedures (number)                                   | 55.50<br>6   |   |
|   | Time (days)<br>Cost (% of property value)   | 47<br>6.2    |   |
|   | Quality of land administration index (0-30)   | 8.0          |   |
|   | GREECE<br>Ease of doing business rank (1–190)   | 67           |   |
| • | Starting a business (rank)  | 37           |   |
|   | DTF score for starting a business (0–100)<br>Procedures (number)                                    | 92.30<br>4   |   |
|   | Time (days)<br>Cost (% of income per capita)  | 12.5<br>2.2  |   |
|   | Minimum capital (% of income per capita)  | 0.0          |   |
|   | Dealing with construction permits (rank)<br>DTF score for dealing with construction permits (0–100) | 58<br>72.48  |   |
|   | Procedures (number)<br>Time (days)  | 18<br>124    |   |
|   | Cost (% of warehouse value)<br>Building quality control index (0–15)                                | 2.0<br>12.0  |   |
|   | Getting electricity (rank)  | 76           |   |
|   | DTF score for getting electricity (0–100)<br>Procedures (number)                                    | 75.97<br>7   |   |
|   | Time (days)<br>Cost (% of income per capita)  | 55<br>70.1   |   |
|   | Reliability of supply and transparency of tariffs index (0–8)                                       | 7            |   |
|   | Registering property (rank)<br>DTF score for registering property (0–100)                           | 145<br>49.67 |   |
|   | Procedures (number)<br>Time (days)  | 10<br>20     |   |
|   | Cost (% of property value)  | 4.8<br>4.5   |   |
|   | Quality of land administration index (0–30)<br>GRENADA  | 4.5          |   |
|   | Ease of doing business rank (1–190)   | 142          |   |
|   | Starting a business (rank)<br>DTF score for starting a business (0–100)                             | 82<br>87.09  |   |
|   | Procedures (number)<br>Time (days)  | 6<br>15      |   |
|   | Cost (% of income per capita)<br>Minimum capital (% of income per capita)                           | 15.3<br>0.0  |   |
|   | Dealing with construction permits (rank)  | 128          |   |
|   | DTF score for dealing with construction permits (0–100)<br>Procedures (number)                      | 62.22<br>15  |   |
|   | Time (days)<br>Cost (% of warehouse value)  | 146<br>2.0   |   |
|   | Building quality control index (0–15)   | 5.0          |   |
|   | Getting electricity (rank)<br>DTF score for getting electricity (0–100)                             | 73<br>76.41  |   |
|   | Procedures (number)<br>Time (days)  | 5<br>38      | × |
|   | Cost (% of income per capita)<br>Reliability of supply and transparency of tariffs index (0–8)      | 187.8<br>4   |   |
|   | Registering property (rank)   | 141          |   |
|   | DTF score for registering property (0–100)<br>Procedures (number)                                   | 50.15<br>8   |   |
|   | Time (days)   | 32           |   |
|   | Cost (% of property value)<br>Quality of land administration index (0–30)                           | 7.4<br>7.0   |   |
| - |   |              |   |

|   |   | m making it e |   |
|---|---|---------------|---|
|   | Sub-Saharan Africa<br>Overall distance to frontier (DTF) score (0–100)                        | 57.24         |   |
|   | Getting credit (rank)   | 55            |   |
|   | DTF score for getting credit (0-100)  | 65.00         |   |
|   | Strength of legal rights index (0–12)<br>Depth of credit information index (0–8)              | 7             |   |
|   | Credit bureau coverage (% of adults)  | 16.5          |   |
|   | Credit registry coverage (% of adults)  | 0.0           |   |
|   | Protecting minority investors (rank)  | 96            |   |
|   | DTF score for protecting minority investors (0–100)<br>Extent of disclosure index (0–10)      | 51.67<br>7    |   |
|   | Extent of director liability index (0-10)   | 5             |   |
|   | Ease of shareholder suits index (0–10)<br>Extent of shareholder rights index (0–10)           | 7<br>6        |   |
|   | Extent of smaleholder rights index (0–10)<br>Extent of ownership and control index (0–10)     | 3             |   |
|   | Extent of corporate transparency index (0–10)   | 3             |   |
|   | Paying taxes (rank)   | 116           |   |
|   | DTF score for paying taxes (0–100)  | 66.47         |   |
|   | Payments (number per year)<br>Time (hours per year)   | 31<br>224     |   |
|   | Total tax and contribution rate (% of profit)   | 33.2          |   |
|   | Postfiling index (0–100)  | 49.54         |   |
|   |   |               |   |
|   |   |               |   |
|   |   |               |   |
|   | OECD high income  |               |   |
|   | Overall distance to frontier (DTF) score (0–100)  | 68.02         |   |
|   | Getting credit (rank)   | 90            |   |
|   | DTF score for getting credit (0–100)<br>Strength of legal rights index (0–12)                 | 50.00<br>3    |   |
|   | Depth of credit information index (0–8)   | 7             |   |
|   | Credit bureau coverage (% of adults)<br>Credit registry coverage (% of adults)                | 78.3<br>0.0   |   |
|   |   | 12            |   |
|   | Protecting minority investors (rank)<br>DTF score for protecting minority investors (0–100)   | 43<br>63.33   |   |
|   | Extent of disclosure index (0-10)   | 7             |   |
|   | Extent of director liability index (0–10)<br>Ease of shareholder suits index (0–10)           | 4<br>5        |   |
|   | Extent of shareholder rights index (0–10)   | 7             |   |
|   | Extent of ownership and control index (0–10)<br>Extent of corporate transparency index (0–10) | 7<br>8        |   |
|   | Extent of corporate transparency index (0-10)   | 0             |   |
|   | Paying taxes (rank)<br>DTF score for paying taxes (0–100)                                     | 65<br>76.97   |   |
|   | Payments (number per year)  | 8             |   |
|   | Time (hours per year)   | 193<br>51.7   |   |
|   | Total tax and contribution rate (% of profit)<br>Postfiling index (0–100)                     | 75.70         |   |
|   |   |               |   |
|   |   |               |   |
|   |   |               |   |
|   | Latin America & Caribbean   |               |   |
|   | Overall distance to frontier (DTF) score (0–100)  | 52.94         |   |
|   | Getting credit (rank)   | 142           |   |
|   | DTF score for getting credit (0–100)<br>Strength of legal rights index (0–12)                 | 30.00<br>6    |   |
|   | Depth of credit information index (0–12)  | 0             |   |
|   | Credit bureau coverage (% of adults)  | 0.0           |   |
|   | Credit registry coverage (% of adults)  | 0.0           |   |
|   | Protecting minority investors (rank)  | 132           |   |
|   | DTF score for protecting minority investors (0–100)<br>Extent of disclosure index (0–10)      | 43.33<br>4    |   |
|   | Extent of director liability index (0-10)   | 8             |   |
|   | Ease of shareholder suits index (0–10)<br>Extent of shareholder rights index (0–10)           | 8<br>3        |   |
|   | Extent of ownership and control index (0–10)  | 2             |   |
|   | Extent of corporate transparency index (0–10)   | 1             |   |
| ٢ | Paying taxes (rank)   | 141           |   |
|   | DTF score for paying taxes (0–100)<br>Payments (number per year)                              | 59.39<br>42   |   |
|   | Time (hours per year)   | 140           |   |
|   | Total tax and contribution rate (% of profit)<br>Postfiling index (0–100)                     | 48.4<br>48.85 | ~ |
|   |   | -10.05        | Ĩ |
|   |   |               |   |

| easie | r to do business X Change making it more difficult                                   | t to do business           |
|-------|--|----------------------------|
|       | GNI per capita (US\$) Population   | 1,380<br>28,206,728        |
|       | Trading across borders (rank)  | 158                        |
|       | DTF score for trading across borders (allk)<br>Time to export                        | 52.32                      |
|       | Documentary compliance (hours)<br>Border compliance (hours)<br><i>Cost to export</i> | 89<br>108                  |
|       | Documentary compliance (US\$)<br>Border compliance (US\$)<br>Time to import          | 155<br>490                 |
|       | Documentary compliance (hours)<br>Border compliance (hours)                          | 76<br>89                   |
|       | Cost to import<br>Documentary compliance (US\$)<br>Border compliance (US\$)          | 474<br>553                 |
|       | Enforcing contracts (rank)   | 116                        |
|       | DTF score for enforcing contracts (0–100)  | 54.00<br>710               |
|       | Time (days)<br>Cost (% of claim)<br>Quality of judicial processes index (0–18)       | 23.0<br>6.5                |
|       | Resolving insolvency (rank)  | 158                        |
|       | DTF score for resolving insolvency (0–100)   | 24.77                      |
|       | Time (years)<br>Cost (% of estate)   | 1.9<br>22.0                |
|       | Recovery rate (cents on the dollar)<br>Strength of insolvency framework index (0–16) | 22.8<br>4.0                |
|       | GNI per capita (US\$)  | 18,960                     |
|       | Population   | 10,746,740                 |
|       | Trading across borders (rank)<br>DTF score for trading across borders (0–100)        | 29<br>93.72                |
|       | Time to export<br>Documentary compliance (hours)<br>Border compliance (hours)        | 1<br>24                    |
|       | Cost to export   | 30                         |
|       | Documentary compliance (US\$)<br>Border compliance (US\$)<br>Time to import          | 300                        |
|       | Documentary compliance (hours)<br>Border compliance (hours)<br><i>Cost to import</i> | 1<br>1                     |
|       | Documentary compliance (US\$)<br>Border compliance (US\$)                            | 0<br>0                     |
|       | Enforcing contracts (rank)<br>DTF score for enforcing contracts (0–100)              | 131<br>50.19               |
|       | Time (days)<br>Cost (% of claim)<br>Quality of judicial processes index (0–18)       | 1,580<br>14.4<br>12.0      |
|       | Resolving insolvency (rank)<br>DTF score for resolving insolvency (0–100)            | 57<br>55.59                |
|       | Time (years)<br>Cost (% of estate)   | 3.5<br>9.0                 |
|       | Recovery rate (cents on the dollar)  | 33.6                       |
|       | Strength of insolvency framework index (0–16)  | 12.0                       |
|       | GNI per capita (US\$) Population   | 8,830<br>107,317           |
|       | Trading across borders (rank)  | 131                        |
|       | DTF score for trading across borders (0–100)<br>Time to export                       | 61.52                      |
|       | Documentary compliance (hours)<br>Border compliance (hours)<br><i>Cost to export</i> | 13<br>101                  |
|       | Documentary compliance (US\$)<br>Border compliance (US\$)<br><i>Time to import</i>   | 40<br>1,034                |
|       | Documentary compliance (hours)<br>Border compliance (hours)<br>Cost to import        | 24<br>37                   |
|       | Documentary compliance (US\$)<br>Border compliance (US\$)                            | 50<br>1,745                |
|       | Enforcing contracts (rank)<br>DTF score for enforcing contracts (0–100)              | 76<br>59.33                |
|       | Time (days)<br>Cost (% of claim)   | 688<br>32.6                |
|       | Quality of judicial processes index (0–18)   | 11.0                       |
| ~     | Resolving insolvency (rank)<br>DTF score for resolving insolvency (0–100)            | 168<br>0.00                |
|       | Time (years)<br>Cost (% of estate)   | no practice<br>no practice |
|       | Recovery rate (cents on the dollar)  | 0.0                        |
|       | Strength of insolvency framework index (0–16)  | 0.0                        |

I

I

I

|   | GUATEMALA<br>Ease of doing business rank (1–190)  | 97                      | La<br>Ov              |
|---|---|-------------------------|-----------------------|
|   | Starting a business (rank)<br>DTF score for starting a business (0–100)                                       | 139<br>79.30            | Ge                    |
|   | Procedures (number)<br>Time (days)  | 8<br>26.5               | Sti<br>De             |
|   | Cost (% of income per capita)<br>Minimum capital (% of income per capita)                                     | 22.9<br>16.3            | Cr<br>Cr              |
| × | Dealing with construction permits (rank)<br>DTF score for dealing with construction permits (0–100)           | 116<br>64.63            | Pr<br>DT              |
|   | Procedures (number)<br>Time (days)  | 12<br>205               | Ex<br>Ex              |
|   | Cost (% of warehouse value)<br>Building quality control index (0–15)  | 7.0<br>11.0             | Ea<br>Ex<br>Ex        |
|   | Getting electricity (rank)<br>DTF score for getting electricity (0–100)<br>Procedures (number)                | 36<br><u>84.02</u><br>5 | Ex<br>Pa              |
|   | Time (days)<br>Cost (% of income per capita)<br>Reliability of supply and transparency of tariffs index (0–8) | 44<br>550.6<br>7        | DT<br>Pa<br>Tir<br>To |
|   | Registering property (rank)<br>DTF score for registering property (0–100)<br>Procedures (number)              | 85<br>64.44<br>7        | Po                    |
|   | Time (days)<br>Cost (% of property value)<br>Quality of land administration index (0–30)                      | 24<br>3.7<br>13.0       |                       |
|   | GUINEA<br>Ease of doing business rank (1–190)   | 153                     | Su<br>0\              |
|   | Starting a business (rank)  | 125                     | G                     |
|   | DTF score for starting a business (0–100)<br>Procedures (number)  | 81.77<br>6              | DT<br>Str             |
|   | Time (days)<br>Cost (% of income per capita)<br>Minimum capital (% of income per capita)                      | 8<br>67.5<br>8.9        | De<br>Cr<br>Cr        |
| × | Dealing with construction permits (rank)<br>DTF score for dealing with construction permits (0–100)           | 75<br>69.92             | Pr                    |
|   | Procedures (number)<br>Time (days)  | 15<br>161               | Ex<br>Ex              |
|   | Cost (% of warehouse value)<br>Building quality control index (0–15)  | 4.3<br>12.0             | Ea<br>Ex              |
|   | Getting electricity (rank)<br>DTF score for getting electricity (0–100)                                       | 158<br>47.88            | Ex<br>Ex              |
|   | Procedures (number)<br>Time (days)  | 4                       | Pa                    |
|   | Cost (% of income per capita)<br>Reliability of supply and transparency of tariffs index (0–8)                | 5,639.8<br>0            | Pa<br>Tir<br>To       |
|   | Registering property (rank)<br>DTF score for registering property (0–100)                                     | 143<br>50.07            | Po                    |
|   | Procedures (number)<br>Time (days)  | 6<br>44                 |                       |
|   | Cost (% of property value)<br>Quality of land administration index (0–30)                                     | 8.9<br>6.5              |                       |
|   | GUINEA-BISSAU   |                         | Su                    |
|   | Ease of doing business rank (1–190)   | 176                     | 0\<br>🖌 Ge            |
|   | Starting a business (rank)<br>DTF score for starting a business (0–100)                                       | 178<br>63.76            | DT                    |
|   | Procedures (number)<br>Time (days)  | 8.5<br>8.5              | Sti<br>De             |
|   | Cost (% of income per capita)<br>Minimum capital (% of income per capita)                                     | 48.9<br>273.4           | Cr<br>Cr              |
|   | Dealing with construction permits (rank)<br>DTF score for dealing with construction permits (0–100)           | 176<br>44.40            | Pr<br>DT              |
|   | Procedures (number)<br>Time (days)  | 13<br>143               | Ex<br>Ex              |
|   | Cost (% of warehouse value)<br>Building quality control index (0–15)  | 28.2<br>6.5             | Ea<br>Ex<br>Ex        |
|   | Getting electricity (rank)<br>DTF score for getting electricity (0–100)<br>Procedures (number)                | 180<br>29.01<br>7       | Ex                    |
|   | Time (days)<br>Cost (% of income per capita)  | ,<br>257<br>1,399.8     | DT                    |
|   | Reliability of supply and transparency of tariffs index (0–8)   | 0                       | Tir<br>To             |
|   | Registering property (rank)<br>DTF score for registering property (0–100)<br>Procedures (number)              | 126<br>54.41<br>5       | Po                    |
|   | Time (days)<br>Cost (% of property value)   | 48<br>5.5               |                       |
|   | Quality of land administration index (0–30)   | 3.0                     |                       |
|   |   |                         |                       |

| registering property (rank)                 |   |
|---|---|
| DTF score for registering property (0-100)  | 1 |
| Procedures (number)                         |   |
| Time (days)                                 |   |
| Cost (% of property value)                  |   |
| Quality of land administration index (0–30) |   |
|   |   |

|   | 🗸 Reform making it e                       |
|---|--|
| Latin America & Caribbean<br>Overall distance to frontier (DTF) score   | (0–100) 61.18                              |
| Getting credit (rank)<br>DTF score for getting credit (0–100)<br>Strength of legal rights index (0–12)<br>Depth of credit information index (0–8)<br>Credit bureau coverage (% of adults)<br>Credit registry coverage (% of adults)   | 20<br>80.00<br>9<br>7<br>7.4<br>17.5       |
| Protecting minority investors (rank)<br>DTF score for protecting minority investors (<br>Extent of disclosure index (0–10)<br>Extent of director liability index (0–10)<br>Ease of shareholder suits index (0–10)<br>Extent of shareholder rights index (0–10)<br>Extent of ownership and control index (0–10)<br>Extent of corporate transparency index (0–10)   | 3<br>2<br>5<br>5<br>0) 1                   |
| Paying taxes (rank)<br>DTF score for paying taxes (0–100)<br>Payments (number per year)<br>Time (hours per year)<br>Total tax and contribution rate (% of profit)<br>Postfiling index (0–100)   | 100<br>70.30<br>8<br>248<br>35.2<br>33.04  |
| Sub-Saharan Africa<br>Overall distance to frontier (DTF) score  | (0–100) 49.80                              |
| Getting credit (rank)           DTF score for getting credit (0–100)           Strength of legal rights index (0–12)           Depth of credit information index (0–8)           Credit bureau coverage (% of adults)           Credit registry coverage (% of adults)           Credit of protecting minority investors (rank)           DTF score for protecting minority investors (0–10)           Extent of director liability index (0–10)           Ease of shareholder suits index (0–10)           Extent of shareholder rights index (0–10) | 7<br>1<br>5<br>4                           |
| Extent of ownership and control index (0–1<br>Extent of corporate transparency index (0–1<br>Paying taxes (rank)<br>DTF score for paying taxes (0–100)<br>Payments (number per year)<br>Time (hours per year)<br>Total tax and contribution rate (% of profit)  |  |
| Postfiling index (0–100)<br>Sub-Saharan Africa  | 12.77                                      |
| Overall distance to frontier (DTF) score  |  |
| ✓ Getting credit (rank)<br>DTF score for getting credit (0−100)<br>Strength of legal rights index (0−12)<br>Depth of credit information index (0−8)<br>Credit bureau coverage (% of adults)<br>Credit registry coverage (% of adults)   | 142<br>30.00<br>6<br>0.3<br>0.1            |
| Protecting minority investors (rank)<br>DTF score for protecting minority investors (<br>Extent of disclosure index (0–10)<br>Extent of director liability index (0–10)<br>Ease of shareholder suits index (0–10)<br>Extent of shareholder rights index (0–10)<br>Extent of ownership and control index (0–10)<br>Extent of corporate transparency index (0–10)   | 7<br>1<br>6<br>4<br>0) 3                   |
| Paying taxes (rank)<br>DTF score for paying taxes (0–100)<br>Payments (number per year)<br>Time (hours per year)<br>Total tax and contribution rate (% of profit)<br>Postfiling index (0–100)   | 155<br>54.93<br>46<br>218<br>45.5<br>45.34 |

| -                 | sier to do business X Change making it more diff<br>GNI per capita (US\$)                 | 3,790                      |
|-------------------|---|----------------------------|
| 61.18             | Population  | 16,582,469                 |
| 20<br>80.00       | Trading across borders (rank)<br>DTF score for trading across borders (0–100)             | 79<br>75.31                |
| 9<br>7<br>7.4     | <i>Time to export</i><br>Documentary compliance (hours)<br>Border compliance (hours)      | 48<br>36                   |
| 17.5<br>172       | Cost to export<br>Documentary compliance (US\$)<br>Border compliance (US\$)               | 105<br>310                 |
| 31.67<br>3        | Time to import<br>Documentary compliance (hours)  | 32                         |
| 2<br>5<br>5       | Border compliance (hours)<br>Cost to import<br>Documentary compliance (US\$)              | 72<br>140                  |
| 1<br>3            | Border compliance (US\$) Enforcing contracts (rank)                                       | 405<br>176                 |
| 100               | DTF score for enforcing contracts (0–100)   | 34.55                      |
| 8                 | Time (days)<br>Cost (% of claim)  | 1,402<br>26.5              |
| 248<br>35.2       | Quality of judicial processes index (0–18)  | 6.0                        |
| 33.04             | Resolving insolvency (rank)<br>DTF score for resolving insolvency (0–100)                 | 153<br>27.57               |
|                   | Time (years)<br>Cost (% of estate)  | 3.0<br>14.5                |
|                   | Recovery rate (cents on the dollar)<br>Strength of insolvency framework index (0–16)      | 28.0<br>4.0                |
|                   | GNI per capita (US\$)   | 490                        |
| 49.80             | Population  | 12,395,924                 |
| 142<br>30.00<br>6 | Trading across borders (rank)<br>DTF score for trading across borders (0–100)             | 165<br>46.24               |
| 0<br>0.0          | <i>Time to export</i><br>Documentary compliance (hours)<br>Border compliance (hours)<br>~ | 139<br>72                  |
| 0.0<br>146        | Cost to export<br>Documentary compliance (US\$)<br>Border compliance (US\$)               | 128<br>778                 |
| 40.00<br>7<br>1   | <i>Time to import</i><br>Documentary compliance (hours)<br>Border compliance (hours)      | 156<br>91                  |
| 5                 | Cost to import<br>Documentary compliance (US\$)   | 180                        |
| 3<br>4            | Border compliance (US\$)  | 909                        |
| 182               | Enforcing contracts (rank)<br>DTF score for enforcing contracts (0–100)                   | 117<br>53.87               |
| 38.93<br>33       | Time (days)<br>Cost (% of claim)  | 311<br>45.0                |
| 400<br>61.4       | Quality of judicial processes index (0–18)  | 5.0                        |
| 12.77             | Resolving insolvency (rank)<br>DTF score for resolving insolvency (0–100)                 | 111<br>39.27               |
|                   | Time (years)  | 3.8                        |
|                   | Cost (% of estate)<br>Recovery rate (cents on the dollar)                                 | 8.0<br>20.7                |
|                   | Strength of insolvency framework index (0–16)   | 9.0                        |
| 41.45             | GNI per capita (US\$) Population  | 620<br>1,815,698           |
| 142               | Trading across borders (rank)   | 141                        |
| 30.00<br>6        | DTF score for trading across borders (0–100)<br>Time to export                            | 59.60                      |
| 0<br>0.3<br>0.1   | Documentary compliance (hours)<br>Border compliance (hours)<br>Cost to export             | 60<br>118                  |
| 138               | Documentary compliance (US\$)<br>Border compliance (US\$)                                 | 160<br>585                 |
| 41.67<br>7<br>1   | <i>Time to import</i><br>Documentary compliance (hours)<br>Border compliance (hours)      | 36<br>84                   |
| 6<br>4<br>3       | Cost to import<br>Documentary compliance (US\$)<br>Border compliance (US\$)               | 205<br>550                 |
| 4                 | Enforcing contracts (rank)  | 168                        |
| 155<br>54.93      | DTF score for enforcing contracts (0–100)<br>Time (days)                                  | 36.76<br>1,785             |
| 46<br>218<br>45.5 | Cost (% of claim)<br>Quality of judicial processes index (0–18)                           | 28.0<br>7.5                |
| 45.34             | Resolving insolvency (rank)<br>DTF score for resolving insolvency (0–100)                 | 168<br>0.00                |
|                   |   |                            |
|                   | Time (years)<br>Cost (% of estate)  | no practice<br>no practice |

✓ Reform making it easier to do business **X** Change making it more difficult to do busin

|   | GUYANA   | 120  | Latin America & Caribb  |  |
|---|--|--|---|--|
|   | Ease of doing business rank (1–190)  | 126  | Overall distance to frontie   | r (DH  |
|   | Starting a business (rank)<br>DTF score for starting a business (0–100)  | 92<br>85.55  | Getting credit (rank)<br>DTF score for getting credit (0  | -100)  |
|   | Procedures (number)  | 7  | Strength of legal rights index  | (0-12  |
|   | Time (days)<br>Cost (% of income per capita)   | 18<br>9.8  | Depth of credit information in<br>Credit bureau coverage (% of  |  |
|   | Minimum capital (% of income per capita)   | 0.0  | Credit registry coverage (% of  |  |
|   | Dealing with construction permits (rank)   | 163  | Protecting minority invest  |  |
|   | DTF score for dealing with construction permits (0–100)<br>Procedures (number)   | 54.66<br>17  | DTF score for protecting mino<br>Extent of disclosure index (0–   |  |
|   | Time (days)  | 208  | Extent of director liability inde   | ex (0-1  |
|   | Cost (% of warehouse value)<br>Building quality control index (0–15)   | 1.5<br>4.0   | Ease of shareholder suits inde<br>Extent of shareholder rights ir<br>Extent of ownership and cont   | ndex (C  |
|   | Getting electricity (rank)<br>DTF score for getting electricity (0–100)  | 132<br>58.35   | Extent of corporate transparer  |  |
|   | Procedures (number)  | 8  | Paying taxes (rank)   |  |
|   | Time (days)  | 82   | DTF score for paying taxes (0-  | -100)  |
|   | Cost (% of income per capita)<br>Reliability of supply and transparency of tariffs index (0–8)   | 441.7<br>4   | Payments (number per year)<br>Time (hours per year)<br>Total tax and contribution rate  | e (% o   |
| v | Registering property (rank)  | 110  | Postfiling index (0–100)  | - (/   |
|   | DTF score for registering property (0–100)   | 57.90  |   |  |
|   | Procedures (number)<br>Time (days)   | 6<br>45  |   |  |
|   | Cost (% of property value)   | 4.6  |   |  |
|   | Quality of land administration index (0–30)  | 7.5  |   |  |
|   | HAITI<br>Ease of doing business rank (1–190)   | 181  | Latin America & Caribb<br>Overall distance to frontie   |  |
|   | Starting a business (rank)   | 189  | Getting credit (rank)   |  |
|   | DTF score for starting a business (0–100)  | 33.70  | DTF score for getting credit (0   |  |
|   | Procedures (number)<br>Time (days)   | 12<br>97   | Strength of legal rights index<br>Depth of credit information in  |  |
|   | Cost (% of income per capita)  | 200.2  | Credit bureau coverage (% of  |  |
|   | Minimum capital (% of income per capita)   | 14.0   | Credit registry coverage (% of  | raduit   |
|   | Dealing with construction permits (rank)<br>DTF score for dealing with construction permits (0–100)  | 177<br>44.15   | Protecting minority invest<br>DTF score for protecting mino   |  |
|   | Procedures (number)  | 14   | Extent of disclosure index (0-  |  |
|   | Time (days)<br>Cost (% of warehouse value)   | 98<br>21.6   | Extent of director liability inde<br>Ease of shareholder suits inde   |  |
|   | Building quality control index (0–15)  | 5.0  | Extent of shareholder rights in<br>Extent of ownership and cont   | ndex (C  |
|   | Getting electricity (rank)   | 138  | Extent of corporate transparer  |  |
|   | DTF score for getting electricity (0–100)<br>Procedures (number)   | 55.40<br>4   | <b>X</b> Paying taxes (rank)  |  |
|   | Time (days)  | 60   | DTF score for paying taxes (0-  | -100)  |
|   | Cost (% of income per capita)<br>Reliability of supply and transparency of tariffs index (0–8)   | 3,522.0<br>0   | Payments (number per year)<br>Time (hours per year)   |  |
|   |  |  | Total tax and contribution rate   | e (% o   |
|   | Registering property (rank)<br>DTF score for registering property (0–100)  | 180<br>32.22   | Postfiling index (0–100)  |  |
|   | bit score for registering property (0 100)   | JZ.22  |   |  |
|   | Procedures (number)  | 5  |   |  |
|   | Procedures (number)<br>Time (days)   | 312  |   |  |
|   | Procedures (number)  |  |   |  |
|   | Procedures (number)<br>Time (days)<br>Cost (% of property value)<br>Quality of land administration index (0–30)<br>HONDURAS  | 312<br>6.9<br>2.5  | Latin America & Caribb  |  |
|   | Procedures (number)<br>Time (days)<br>Cost (% of property value)<br>Quality of land administration index (0–30)  | 312<br>6.9   | Overall distance to frontie   |  |
|   | Procedures (number)<br>Time (days)<br>Cost (% of property value)<br>Quality of land administration index (0–30)<br>HONDURAS<br>Ease of doing business rank (1–190)<br>Starting a business (rank)   | 312<br>6.9<br>2.5<br><b>115</b><br>150   | Overall distance to frontie<br>Getting credit (rank)  | r (DTF   |
|   | Procedures (number)<br>Time (days)<br>Cost (% of property value)<br>Quality of land administration index (0–30)<br>HONDURAS<br>Ease of doing business rank (1–190)   | 312<br>6.9<br>2.5<br><b>115</b>  | Overall distance to frontie   | r (DTF<br>   |
|   | Procedures (number)<br>Time (days)<br>Cost (% of property value)<br>Quality of land administration index (0–30)<br>HONDURAS<br>Ease of doing business rank (1–190)<br>Starting a business (rank)<br>DTF score for starting a business (0–100)<br>Procedures (number)<br>Time (days)  | 312<br>6.9<br>2.5<br><b>115</b><br><b>150</b><br><b>76.98</b><br>11<br>13  | Overall distance to frontie<br>Getting credit (rank)<br>DTF score for getting credit (0<br>Strength of legal rights index<br>Depth of credit information in   | r (DTF<br>   |
|   | Procedures (number)<br>Time (days)<br>Cost (% of property value)<br>Quality of land administration index (0–30)<br>HONDURAS<br>Ease of doing business rank (1–190)<br>Starting a business (rank)<br>DTF score for starting a business (0–100)<br>Procedures (number)<br>Time (days)<br>Cost (% of income per capita)   | 312<br>6.9<br>2.5<br><b>115</b><br><b>150</b><br><b>76.98</b><br>11<br>13<br>41.3  | Overall distance to frontie<br>Getting credit (rank)<br>DTF score for getting credit (0<br>Strength of legal rights index<br>Depth of credit information in<br>Credit bureau coverage (% of   | r (DTF<br>   |
|   | Procedures (number)<br>Time (days)<br>Cost (% of property value)<br>Quality of land administration index (0–30)<br>HONDURAS<br>Ease of doing business rank (1–190)<br>Starting a business (rank)<br>DTF score for starting a business (0–100)<br>Procedures (number)<br>Time (days)<br>Cost (% of income per capita)<br>Minimum capital (% of income per capita)   | 312<br>6.9<br>2.5<br><b>115</b><br><b>150</b><br><b>76.98</b><br>11<br>13<br>41.3<br>0.0   | Overall distance to frontie<br>Getting credit (rank)<br>DTF score for getting credit (0<br>Strength of legal rights index<br>Depth of credit information in<br>Credit bureau coverage (% of<br>Credit registry coverage (% of   | r (DTF<br>   |
|   | Procedures (number)<br>Time (days)<br>Cost (% of property value)<br>Quality of land administration index (0–30)<br>HONDURAS<br>Ease of doing business rank (1–190)<br>Starting a business (rank)<br>DTF score for starting a business (0–100)<br>Procedures (number)<br>Time (days)<br>Cost (% of income per capita)<br>Minimum capital (% of income per capita)<br>Dealing with construction permits (rank)   | 312<br>6.9<br>2.5<br><b>115</b><br><b>150</b><br><b>76.98</b><br>11<br>13<br>41.3<br>0.0   | Overall distance to frontie<br>Getting credit (rank)<br>DTF score for getting credit (0<br>Strength of legal rights index<br>Depth of credit information in<br>Credit bureau coverage (% of<br>Credit registry coverage (% of<br>Protecting minority invest   | r (DTF<br>   |
|   | Procedures (number)<br>Time (days)<br>Cost (% of property value)<br>Quality of land administration index (0–30)<br>HONDURAS<br>Ease of doing business rank (1–190)<br>Starting a business (rank)<br>DTF score for starting a business (0–100)<br>Procedures (number)<br>Time (days)<br>Cost (% of income per capita)<br>Minimum capital (% of income per capita)<br>DEaling with construction permits (rank)<br>DTF score for dealing with construction permits (0–100)<br>Procedures (number)   | 312<br>6.9<br>2.5<br><b>115</b><br><b>76.98</b><br>11<br>3<br>41.3<br>0.0<br><b>113</b><br><b>65.44</b><br>17  | Overall distance to frontie<br>Getting credit (rank)<br>DTF score for getting credit (0<br>Strength of legal rights index<br>Depth of credit information in<br>Credit bureau coverage (% of<br>Credit registry coverage (% of<br>Protecting minority invest<br>DTF score for protecting mino<br>Extent of disclosure index (0–  | r (DTF<br>-100)<br>(0–12)<br>dex (0<br>adults<br>f adults<br>f adults<br>tors (r<br>rity inv<br>10)  |
|   | Procedures (number)<br>Time (days)<br>Cost (% of property value)<br>Quality of land administration index (0–30)<br><b>HONDURAS</b><br>Ease of doing business rank (1–190)<br>Starting a business (rank)<br>DTF score for starting a business (0–100)<br>Procedures (number)<br>Time (days)<br>Cost (% of income per capita)<br>Minimum capital (% of income per capita)<br>DEALING with construction permits (rank)<br>DTF score for dealing with construction permits (0–100)<br>Procedures (number)<br>Time (days)   | 312<br>6.9<br>2.5<br><b>115</b><br><b>76.98</b><br>11<br>3<br>41.3<br>0.0<br><b>113</b><br><b>65.44</b><br>17<br>94  | Overall distance to frontie<br>Getting credit (rank)<br>DTF score for getting credit (0)<br>Strength of legal rights index<br>Depth of credit information in<br>Credit bureau coverage (% of<br>Credit registry coverage (% of<br>Protecting minority invest<br>DTF score for protecting mino<br>Extent of disclosure index (0–<br>Extent of director liability inde  | r (DTF<br>-100)<br>(0–12)<br>dex (0<br>adults<br>f adults<br>f adults<br>tors (r<br>rity inv<br>10)<br>ex (0–1   |
|   | Procedures (number)<br>Time (days)<br>Cost (% of property value)<br>Quality of land administration index (0–30)<br>HONDURAS<br>Ease of doing business rank (1–190)<br>Starting a business (rank)<br>DTF score for starting a business (0–100)<br>Procedures (number)<br>Time (days)<br>Cost (% of income per capita)<br>Minimum capital (% of income per capita)<br>DEaling with construction permits (rank)<br>DTF score for dealing with construction permits (0–100)<br>Procedures (number)   | 312<br>6.9<br>2.5<br><b>115</b><br><b>76.98</b><br>11<br>3<br>41.3<br>0.0<br><b>113</b><br><b>65.44</b><br>17  | Overall distance to frontie<br>Getting credit (rank)<br>DTF score for getting credit (0<br>Strength of legal rights index<br>Depth of credit information in<br>Credit bureau coverage (% of<br>Credit registry coverage (% of<br>Protecting minority invest<br>DTF score for protecting mino<br>Extent of disclosure index (0-<br>Extent of director liability inde<br>Ease of shareholder suits inde<br>Extent of shareholder rights ir  | r (DTF<br>-100)<br>(0-12)<br>dex (0<br>dex (0<br>dex (0<br>dex (0<br>rity inv<br>rity inv<br>10)<br>ex (0-1<br>ex (0-1<br>ex (0-1<br>ex (0-1)<br>ex (0-1)  |
|   | Procedures (number)<br>Time (days)<br>Cost (% of property value)<br>Quality of land administration index (0–30)<br>HONDURAS<br>Ease of doing business rank (1–190)<br>Starting a business (rank)<br>DTF score for starting a business (0–100)<br>Procedures (number)<br>Time (days)<br>Cost (% of income per capita)<br>Minimum capital (% of income per capita)<br>Dealing with construction permits (rank)<br>DTF score for dealing with construction permits (0–100)<br>Procedures (number)<br>Time (days)<br>Cost (% of warehouse value)<br>Building quality control index (0–15)<br>Getting electricity (rank)  | 312<br>6.9<br>2.5<br><b>115</b><br><b>76.98</b><br>11<br>13<br>41.3<br>0.0<br><b>113</b><br><b>65.44</b><br>17<br>94<br>7.5<br>10.0<br><b>114</b>  | Overall distance to frontie<br>Getting credit (rank)<br>DTF score for getting credit (0<br>Strength of legal rights index<br>Depth of credit information in<br>Credit bureau coverage (% of<br>Credit registry coverage (% of<br>Protecting minority invest<br>DTF score for protecting mino<br>Extent of disclosure index (0–<br>Extent of director liability inde<br>Ease of shareholder suits inde   | r (DTF<br>-100)<br>(0-12)<br>dex (0<br>adults<br>f adults<br>f adults<br>tors (r<br>rity inv<br>10)<br>ex (0-1<br>ex (0-1<br>ndex (0<br>rol ind  |
|   | Procedures (number)<br>Time (days)<br>Cost (% of property value)<br>Quality of land administration index (0–30)<br>HONDURAS<br>Ease of doing business rank (1–190)<br>Starting a business (rank)<br>DTF score for starting a business (0–100)<br>Procedures (number)<br>Time (days)<br>Cost (% of income per capita)<br>Minimum capital (% of income per capita)<br>Dealing with construction permits (rank)<br>DTF score for dealing with construction permits (0–100)<br>Procedures (number)<br>Time (days)<br>Cost (% of warehouse value)<br>Building quality control index (0–15)<br>Getting electricity (rank)<br>DTF score for getting electricity (0–100)   | 312<br>6.9<br>2.5<br><b>115</b><br><b>150</b><br><b>76.98</b><br>11<br>13<br>41.3<br>0.0<br><b>113</b><br><b>65.44</b><br>17<br>94<br>7.5<br>10.0  | Overall distance to frontie<br>Getting credit (rank)<br>DTF score for getting credit (0<br>Strength of legal rights index<br>Depth of credit information in<br>Credit bureau coverage (% of<br>Credit registry coverage (% of<br>Protecting minority invest<br>DTF score for protecting mino<br>Extent of disclosure index (0)<br>Extent of director liability inde<br>Ease of shareholder suits inde<br>Extent of shareholder rights in<br>Extent of ownership and cont<br>Extent of corporate transparent   | r (DTF<br>-100)<br>(0-12)<br>dex (0<br>adults<br>f adults<br>f adults<br>tors (r<br>rity inv<br>10)<br>ex (0-1<br>ex (0-1<br>ndex (0<br>rol ind  |
|   | Procedures (number)<br>Time (days)<br>Cost (% of property value)<br>Quality of land administration index (0–30)<br>HONDURAS<br>Ease of doing business rank (1–190)<br>Starting a business (rank)<br>DTF score for starting a business (0–100)<br>Procedures (number)<br>Time (days)<br>Cost (% of income per capita)<br>Minimum capital (% of income per capita)<br>DTF score for dealing with construction permits (rank)<br>DTF score for dealing with construction permits (0–100)<br>Procedures (number)<br>Time (days)<br>Cost (% of warehouse value)<br>Building quality control index (0–15)<br>Getting electricity (rank)<br>DTF score for getting electricity (0–100)<br>Procedures (number)<br>Time (days)   | 312<br>6.9<br>2.5<br><b>115</b><br><b>150</b><br><b>76.98</b><br>11<br>3<br>41.3<br>0.0<br><b>113</b><br><b>65.44</b><br>17<br>94<br>7.5<br>10.0<br><b>114</b><br><b>53.61</b><br><b>7</b><br>39   | Overall distance to frontie<br>Getting credit (rank)<br>DTF score for getting credit (0)<br>Strength of legal rights index<br>Depth of credit information in<br>Credit bureau coverage (% of<br>Credit registry coverage (% of<br>Protecting minority invest<br>DTF score for protecting mino<br>Extent of disclosure index (0–<br>Extent of disclosure index (0–<br>Extent of director liability inde<br>Ease of shareholder suits inde<br>Extent of shareholder rights in<br>Extent of cownership and cont<br>Extent of corporate transparel<br>Paying taxes (rank)<br>DTF score for paying taxes (0-   | <pre>L=100)<br/>(0-12)<br/>(0-12)<br/>(0-12)<br/>(0-12)<br/>(0-12)<br/>(0-12)<br/>(0-12)<br/>(0-12)<br/>(0-12)<br/>(0-12)<br/>(0-12)<br/>(0-12)<br/>(0-12)<br/>(0-12)<br/>(0-12)<br/>(0-12)<br/>(0-12)<br/>(0-12)<br/>(0-12)<br/>(0-12)<br/>(0-12)<br/>(0-12)<br/>(0-12)<br/>(0-12)<br/>(0-12)<br/>(0-12)<br/>(0-12)<br/>(0-12)<br/>(0-12)<br/>(0-12)<br/>(0-12)<br/>(0-12)<br/>(0-12)<br/>(0-12)<br/>(0-12)<br/>(0-12)<br/>(0-12)<br/>(0-12)<br/>(0-12)<br/>(0-12)<br/>(0-12)<br/>(0-12)<br/>(0-12)<br/>(0-12)<br/>(0-12)<br/>(0-12)<br/>(0-12)<br/>(0-12)<br/>(0-12)<br/>(0-12)<br/>(0-12)<br/>(0-12)<br/>(0-12)<br/>(0-12)<br/>(0-12)<br/>(0-12)<br/>(0-12)<br/>(0-12)<br/>(0-12)<br/>(0-12)<br/>(0-12)<br/>(0-12)<br/>(0-12)<br/>(0-12)<br/>(0-12)<br/>(0-12)<br/>(0-12)<br/>(0-12)<br/>(0-12)<br/>(0-12)<br/>(0-12)<br/>(0-12)<br/>(0-12)<br/>(0-12)<br/>(0-12)<br/>(0-12)<br/>(0-12)<br/>(0-12)<br/>(0-12)<br/>(0-12)<br/>(0-12)<br/>(0-12)<br/>(0-12)<br/>(0-12)<br/>(0-12)<br/>(0-12)<br/>(0-12)<br/>(0-12)<br/>(0-12)<br/>(0-12)<br/>(0-12)<br/>(0-12)<br/>(0-12)<br/>(0-12)<br/>(0-12)<br/>(0-12)<br/>(0-12)<br/>(0-12)<br/>(0-12)<br/>(0-12)<br/>(0-12)<br/>(0-12)<br/>(0-12)<br/>(0-12)<br/>(0-12)<br/>(0-12)<br/>(0-12)<br/>(0-12)<br/>(0-12)<br/>(0-12)<br/>(0-12)<br/>(0-12)<br/>(0-12)<br/>(0-12)<br/>(0-12)<br/>(0-12)<br/>(0-12)<br/>(0-12)<br/>(0-12)<br/>(0-12)<br/>(0-12)<br/>(0-12)<br/>(0-12)<br/>(0-12)<br/>(0-12)<br/>(0-12)<br/>(0-12)<br/>(0-12)<br/>(0-12)<br/>(0-12)<br/>(0-12)<br/>(0-12)<br/>(0-12)<br/>(0-12)<br/>(0-12)<br/>(0-12)<br/>(0-12)<br/>(0-12)<br/>(0-12)<br/>(0-12)<br/>(0-12)<br/>(0-12)<br/>(0-12)<br/>(0-12)<br/>(0-12)<br/>(0-12)<br/>(0-12)<br/>(0-12)<br/>(0-12)<br/>(0-12)<br/>(0-12)<br/>(0-12)<br/>(0-12)<br/>(0-12)<br/>(0-12)<br/>(0-12)<br/>(0-12)<br/>(0-12)<br/>(0-12)<br/>(0-12)<br/>(0-12)<br/>(0-12)<br/>(0-12)<br/>(0-12)<br/>(0-12)<br/>(0-12)<br/>(0-12)<br/>(0-12)<br/>(0-12)<br/>(0-12)<br/>(0-12)<br/>(0-12)<br/>(0-12)<br/>(0-12)<br/>(0-12)<br/>(0-12)<br/>(0-12)<br/>(0-12)<br/>(0-12)<br/>(0-12)<br/>(0-12)<br/>(0-12)<br/>(0-12)<br/>(0-12)<br/>(0-12)<br/>(0-12)<br/>(0-12)<br/>(0-12)<br/>(0-12)<br/>(0-12)<br/>(0-12)<br/>(0-12)<br/>(0-12)<br/>(0-12)<br/>(0-12)<br/>(0-12)<br/>(0-12)<br/>(0-12)<br/>(0-12)<br/>(0-12)<br/>(0-12)<br/>(0-12)<br/>(0-12)<br/>(0-12)<br/>(0-12)<br/>(0-12)<br/>(0-12)<br/>(0-12)<br/>(0-12)<br/>(0-12)<br/>(0-12)<br/>(0-12)<br/>(0-12)<br/>(0-12)<br/>(0-12)<br/>(0-12)<br/>(0-12)<br/>(0-12)<br/>(0-12)<br/>(0-12)<br/>(0-12)<br/>(0-12)<br/>(0-12)<br/>(0-12)<br/>(0-12)<br/>(0-12)<br/>(0-12)<br/>(0-12)<br/>(0-12)<br/>(0-12)<br/>(0-12)<br/>(0-12)<br/>(0-12)<br/>(0-12)<br/>(0-12)<br/>(0-12)<br/>(0-12)<br/>(0-12)<br/>(0-12)<br/>(0-12)<br/>(0-12)<br/>(0-12)<br/>(0-12)<br/>(0-12)<br/>(0-12)<br/>(0-12)<br/>(0-12)<br/>(0-12)<br/>(0-12)<br/>(0-12)<br/>(0-12)<br/>(0-12)<br/>(0-12)<br/>(0-12)<br/>(0-12)<br/>(0-12)<br/>(0-12)<br/>(0-12)<br/>(0-12)<br/>(0-12)<br/>(0-12)<br/>(0-12)<br/>(0-12)<br/>(0-12)<br/>(0-12)<br/>(0-12)<br/>(0-12)<br/>(0-12)<br/>(0-12)<br/>(0-12)<br/>(0-12)<br/>(0-12)<br/>(0-12)<br/>(0-12)<br/>(0-12)<br/>(0-12)<br/>(0-12)<br/>(0-12)<br/>(0-12)<br/>(0-12)<br/>(0-12)<br/>(0-12)<br/>(0-12)<br/>(0-12)<br/>(0-12)<br/>(0-12)<br/>(0-12)<br/>(0-12)<br/>(0-12)<br/>(0-12)<br/>(0-1</pre> |
|   | Procedures (number)<br>Time (days)<br>Cost (% of property value)<br>Quality of land administration index (0–30)<br>HONDURAS<br>Ease of doing business rank (1–190)<br>Starting a business (rank)<br>DTF score for starting a business (0–100)<br>Procedures (number)<br>Time (days)<br>Cost (% of income per capita)<br>Minimum capital (% of income per capita)<br>DTF score for dealing with construction permits (vank)<br>DTF score for dealing with (vants)<br>Cost (% of warehouse value)<br>Building quality control index (va-15)<br>Getting electricity (rank)<br>DTF score for getting electricity (vank)<br>DTF score for getting electricity (vank)<br>DTF score for getting electricity (vank)<br>DTF score for mether) | 312<br>6.9<br>2.5<br>115<br>76.98<br>11<br>3<br>41.3<br>0.0<br>113<br>65.44<br>7.5<br>10.0<br>144<br>53.61<br>7  | Overall distance to frontie<br>Getting credit (rank)<br>DTF score for getting credit (0)<br>Strength of legal rights index<br>Depth of credit information in<br>Credit bureau coverage (% of<br>Credit registry coverage (% of<br>Protecting minority invest<br>DTF score for protecting mino<br>Extent of disclosure index (0-<br>Extent of disclosure index (0-<br>Extent of disclosure index (0-<br>Extent of disclosure index (0-<br>Extent of shareholder suits inde<br>Extent of shareholder rights in<br>Extent of corporate transparent<br>Paying taxes (rank)<br>DTF score for paying taxes (0-<br>Payments (number per year)<br>Time (hours per year)                                   | r (DTF<br>(0-12)<br>(0-12)<br>(0-12)<br>(0-12)<br>(0-12)<br>(0-12)<br>(0-12)<br>(0-12)<br>(0-12)<br>(0-12)<br>(0-12)<br>(0-12)<br>(0-12)<br>(0-12)<br>(0-12)<br>(0-12)<br>(0-12)<br>(0-12)<br>(0-12)<br>(0-12)<br>(0-12)<br>(0-12)<br>(0-12)<br>(0-12)<br>(0-12)<br>(0-12)<br>(0-12)<br>(0-12)<br>(0-12)<br>(0-12)<br>(0-12)<br>(0-12)<br>(0-12)<br>(0-12)<br>(0-12)<br>(0-12)<br>(0-12)<br>(0-12)<br>(0-12)<br>(0-12)<br>(0-12)<br>(0-12)<br>(0-12)<br>(0-12)<br>(0-12)<br>(0-12)<br>(0-12)<br>(0-12)<br>(0-12)<br>(0-12)<br>(0-12)<br>(0-12)<br>(0-12)<br>(0-12)<br>(0-12)<br>(0-12)<br>(0-12)<br>(0-12)<br>(0-12)<br>(0-12)<br>(0-12)<br>(0-12)<br>(0-12)<br>(0-12)<br>(0-12)<br>(0-12)<br>(0-12)<br>(0-12)<br>(0-12)<br>(0-12)<br>(0-12)<br>(0-12)<br>(0-12)<br>(0-12)<br>(0-12)<br>(0-12)<br>(0-12)<br>(0-12)<br>(0-12)<br>(0-12)<br>(0-12)<br>(0-12)<br>(0-12)<br>(0-12)<br>(0-12)<br>(0-12)<br>(0-12)<br>(0-12)<br>(0-12)<br>(0-12)<br>(0-12)<br>(0-12)<br>(0-12)<br>(0-12)<br>(0-12)<br>(0-12)<br>(0-12)<br>(0-12)<br>(0-12)<br>(0-12)<br>(0-12)<br>(0-12)<br>(0-12)<br>(0-12)<br>(0-12)<br>(0-12)<br>(0-12)<br>(0-12)<br>(0-12)<br>(0-12)<br>(0-12)<br>(0-12)<br>(0-12)<br>(0-12)<br>(0-12)<br>(0-12)<br>(0-12)<br>(0-12)<br>(0-12)<br>(0-12)<br>(0-12)<br>(0-12)<br>(0-12)<br>(0-12)<br>(0-12)<br>(0-12)<br>(0-12)<br>(0-12)<br>(0-12)<br>(0-12)<br>(0-12)<br>(0-12)<br>(0-12)<br>(0-12)<br>(0-12)<br>(0-12)<br>(0-12)<br>(0-12)<br>(0-12)<br>(0-12)<br>(0-12)<br>(0-12)<br>(0-12)<br>(0-12)<br>(0-12)<br>(0-12)<br>(0-12)<br>(0-12)<br>(0-12)<br>(0-12)<br>(0-12)<br>(0-12)<br>(0-12)<br>(0-12)<br>(0-12)<br>(0-12)<br>(0-12)<br>(0-12)<br>(0-12)<br>(0-12)<br>(0-12)<br>(0-12)<br>(0-12)<br>(0-12)<br>(0-12)<br>(0-12)<br>(0-12)<br>(0-12)<br>(0-12)<br>(0-12)<br>(0-12)<br>(0-12)<br>(0-12)<br>(0-12)<br>(0-12)<br>(0-12)<br>(0-12)<br>(0-12)<br>(0-12)<br>(0-12)<br>(0-12)<br>(0-12)<br>(0-12)<br>(0-12)<br>(0-12)<br>(0-12)<br>(0-12)<br>(0-12)<br>(0-12)<br>(0-12)<br>(0-12)<br>(0-12)<br>(0-12)<br>(0-12)<br>(0-12)<br>(0-12)<br>(0-12)<br>(0-12)<br>(0-12)<br>(0-12)<br>(0-12)<br>(0-12)<br>(0-12)<br>(0-12)<br>(0-12)<br>(0-12)<br>(0-12)<br>(0-12)<br>(0-12)<br>(0-12)<br>(0-12)<br>(0-12)<br>(0-12)<br>(0-12)<br>(0-12)<br>(0-12)<br>(0-12)<br>(0-12)<br>(0-12)<br>(0-12)<br>(0-12)<br>(0-12)<br>(0-12)<br>(0-12)<br>(0-12)<br>(0-12)<br>(0-12)<br>(0-12)<br>(0-12)<br>(0-12)<br>(0-12)<br>(0-12)<br>(0-12)<br>(0-12)<br>(0-12)<br>(0-12)<br>(0-12)<br>(0-12)<br>(0-12)<br>(0-12)<br>(0-12)<br>(0-12)<br>(0-12)<br>(0-12)<br>(0-12)<br>(0-12)<br>(0-12)<br>(0-12)<br>(0-12)<br>(0-12)<br>(0-12)<br>(0-12)<br>(0-12)<br>(0-12)<br>(0-12)<br>(0-12)<br>(0-12)<br>(0-12)<br>(0-12)<br>(0-12)<br>(0-12)<br>(0-12)<br>(0-12)<br>(0-12)<br>(0-12)<br>(0-12)<br>(0-12)<br>(0-12)<br>(0-12)<br>(0-12)<br>(0-12)<br>(0-12)<br>(0-12)<br>(0-12)<br>(0-12)<br>(0-12)<br>(0-12)<br>(0-12)<br>(0-12)<br>(0-12)<br>(0-12)<br>(0-12)<br>(0-12)<br>(0-12)<br>(0-12)<br>(0-12)<br>(0-12)<br>(0-12)<br>(0-12)<br>(0-12)<br>(0-12)<br>(0   |
| × | Procedures (number)<br>Time (days)<br>Cost (% of property value)<br>Quality of land administration index (0–30)<br>HONDURAS<br>Ease of doing business rank (1–190)<br>Starting a business (rank)<br>DTF score for starting a business (0–100)<br>Procedures (number)<br>Time (days)<br>Cost (% of income per capita)<br>Minimum capital (% of income per capita)<br>DE score for dealing with construction permits (rank)<br>DTF score for dealing with construction permits (0–100)<br>Procedures (number)<br>Time (days)<br>Cost (% of warehouse value)<br>Building quality control index (0–15)<br>Getting electricity (rank)<br>DTF score for getting electricity (0–100)<br>Procedures (number)<br>Time (days)<br>Cost (% of income per capita)<br>Reliability of supply and transparency of tariffs index (0–8)<br>Registering property (rank)   | 312<br>6.9<br>2.5<br><b>115</b><br><b>76.98</b><br>11<br>3<br>41.3<br>0.0<br><b>113</b><br><b>65.44</b><br>17<br>94<br>47.5<br>10.0<br><b>114</b><br><b>53.61</b><br>7<br>39<br><b>9</b><br>790.8<br>0   | Overall distance to frontie<br>Getting credit (rank)<br>DTF score for getting credit (0<br>Strength of legal rights index<br>Depth of credit information in<br>Credit bureau coverage (% of<br>Credit registry coverage (% of<br>Protecting minority invest<br>DTF score for protecting mino<br>Extent of disclosure index (0-<br>Extent of disclosure index (0-<br>Extent of shareholder suits inde<br>Extent of shareholder rights in<br>Extent of ownership and cont<br>Extent of ownership and cont<br>Extent of corporate transparer<br>Paying taxes (rank)<br>DTF score for paying taxes (0-<br>Payments (number per year)  | r (DTF<br>(0-12)<br>(0-12)<br>(0-12)<br>(0-12)<br>(0-12)<br>(0-12)<br>(0-12)<br>(0-12)<br>(0-12)<br>(0-12)<br>(0-12)<br>(0-12)<br>(0-12)<br>(0-12)<br>(0-12)<br>(0-12)<br>(0-12)<br>(0-12)<br>(0-12)<br>(0-12)<br>(0-12)<br>(0-12)<br>(0-12)<br>(0-12)<br>(0-12)<br>(0-12)<br>(0-12)<br>(0-12)<br>(0-12)<br>(0-12)<br>(0-12)<br>(0-12)<br>(0-12)<br>(0-12)<br>(0-12)<br>(0-12)<br>(0-12)<br>(0-12)<br>(0-12)<br>(0-12)<br>(0-12)<br>(0-12)<br>(0-12)<br>(0-12)<br>(0-12)<br>(0-12)<br>(0-12)<br>(0-12)<br>(0-12)<br>(0-12)<br>(0-12)<br>(0-12)<br>(0-12)<br>(0-12)<br>(0-12)<br>(0-12)<br>(0-12)<br>(0-12)<br>(0-12)<br>(0-12)<br>(0-12)<br>(0-12)<br>(0-12)<br>(0-12)<br>(0-12)<br>(0-12)<br>(0-12)<br>(0-12)<br>(0-12)<br>(0-12)<br>(0-12)<br>(0-12)<br>(0-12)<br>(0-12)<br>(0-12)<br>(0-12)<br>(0-12)<br>(0-12)<br>(0-12)<br>(0-12)<br>(0-12)<br>(0-12)<br>(0-12)<br>(0-12)<br>(0-12)<br>(0-12)<br>(0-12)<br>(0-12)<br>(0-12)<br>(0-12)<br>(0-12)<br>(0-12)<br>(0-12)<br>(0-12)<br>(0-12)<br>(0-12)<br>(0-12)<br>(0-12)<br>(0-12)<br>(0-12)<br>(0-12)<br>(0-12)<br>(0-12)<br>(0-12)<br>(0-12)<br>(0-12)<br>(0-12)<br>(0-12)<br>(0-12)<br>(0-12)<br>(0-12)<br>(0-12)<br>(0-12)<br>(0-12)<br>(0-12)<br>(0-12)<br>(0-12)<br>(0-12)<br>(0-12)<br>(0-12)<br>(0-12)<br>(0-12)<br>(0-12)<br>(0-12)<br>(0-12)<br>(0-12)<br>(0-12)<br>(0-12)<br>(0-12)<br>(0-12)<br>(0-12)<br>(0-12)<br>(0-12)<br>(0-12)<br>(0-12)<br>(0-12)<br>(0-12)<br>(0-12)<br>(0-12)<br>(0-12)<br>(0-12)<br>(0-12)<br>(0-12)<br>(0-12)<br>(0-12)<br>(0-12)<br>(0-12)<br>(0-12)<br>(0-12)<br>(0-12)<br>(0-12)<br>(0-12)<br>(0-12)<br>(0-12)<br>(0-12)<br>(0-12)<br>(0-12)<br>(0-12)<br>(0-12)<br>(0-12)<br>(0-12)<br>(0-12)<br>(0-12)<br>(0-12)<br>(0-12)<br>(0-12)<br>(0-12)<br>(0-12)<br>(0-12)<br>(0-12)<br>(0-12)<br>(0-12)<br>(0-12)<br>(0-12)<br>(0-12)<br>(0-12)<br>(0-12)<br>(0-12)<br>(0-12)<br>(0-12)<br>(0-12)<br>(0-12)<br>(0-12)<br>(0-12)<br>(0-12)<br>(0-12)<br>(0-12)<br>(0-12)<br>(0-12)<br>(0-12)<br>(0-12)<br>(0-12)<br>(0-12)<br>(0-12)<br>(0-12)<br>(0-12)<br>(0-12)<br>(0-12)<br>(0-12)<br>(0-12)<br>(0-12)<br>(0-12)<br>(0-12)<br>(0-12)<br>(0-12)<br>(0-12)<br>(0-12)<br>(0-12)<br>(0-12)<br>(0-12)<br>(0-12)<br>(0-12)<br>(0-12)<br>(0-12)<br>(0-12)<br>(0-12)<br>(0-12)<br>(0-12)<br>(0-12)<br>(0-12)<br>(0-12)<br>(0-12)<br>(0-12)<br>(0-12)<br>(0-12)<br>(0-12)<br>(0-12)<br>(0-12)<br>(0-12)<br>(0-12)<br>(0-12)<br>(0-12)<br>(0-12)<br>(0-12)<br>(0-12)<br>(0-12)<br>(0-12)<br>(0-12)<br>(0-12)<br>(0-12)<br>(0-12)<br>(0-12)<br>(0-12)<br>(0-12)<br>(0-12)<br>(0-12)<br>(0-12)<br>(0-12)<br>(0-12)<br>(0-12)<br>(0-12)<br>(0-12)<br>(0-12)<br>(0-12)<br>(0-12)<br>(0-12)<br>(0-12)<br>(0-12)<br>(0-12)<br>(0-12)<br>(0-12)<br>(0-12)<br>(0-12)<br>(0-12)<br>(0-12)<br>(0-12)<br>(0-12)<br>(0-12)<br>(0-12)<br>(0-12)<br>(0-12)<br>(0-12)<br>(0-12)<br>(0-12)<br>(0-12)<br>(0-12)<br>(0-12)<br>(0-12)<br>(0-12)<br>(0-12)<br>(0-12)<br>(0-12)<br>(0-12)<br>(0-12)<br>(0-12)<br>(0-12)<br>(0-12)<br>(0-12)<br>(0-12)<br>(0-12)<br>(0-12)<br>(0   |
| × | Procedures (number)<br>Time (days)<br>Quality of land administration index (0–30)<br>HONDURAS<br>Ease of doing business rank (1–190)<br>Starting a business (rank)<br>DTF score for starting a business (0–100)<br>Procedures (number)<br>Time (days)<br>Cost (% of income per capita)<br>Minimum capital (% of income per capita)<br>DTF score for dealing with construction permits (0–100)<br>Procedures (number)<br>Time (days)<br>Cost (% of warehouse value)<br>Building quality control index (0–15)<br>Getting electricity (rank)<br>DTF score for getting electricity (0–100)<br>Procedures (number)<br>Time (days)<br>Cost (% of income per capita)<br>Reliability of supply and transparency of tariffs index (0–8)   | 312<br>6.9<br>2.5<br><b>115</b><br><b>76.98</b><br>11<br>13<br>41.3<br>0.0<br><b>113</b><br><b>65.44</b><br>7.5<br>10.0<br><b>113</b><br><b>65.44</b><br>7.5<br>10.0<br><b>114</b><br><b>7.5</b><br>94<br><b>7.5</b><br>10.0<br><b>114</b><br><b>7.5</b><br><b>10.0</b><br><b>11.5</b><br><b>11.5</b><br><b>11.5</b><br><b>11.5</b><br><b>11.5</b><br><b>11.5</b><br><b>11.5</b><br><b>11.5</b><br><b>11.5</b><br><b>11.5</b><br><b>11.5</b><br><b>11.5</b><br><b>11.5</b><br><b>11.5</b><br><b>11.5</b><br><b>11.5</b><br><b>11.5</b><br><b>11.5</b><br><b>11.5</b><br><b>11.5</b><br><b>11.5</b><br><b>11.5</b><br><b>11.5</b><br><b>11.5</b><br><b>11.5</b><br><b>11.5</b><br><b>11.5</b><br><b>11.5</b><br><b>11.5</b><br><b>11.5</b><br><b>11.5</b><br><b>11.5</b><br><b>11.5</b><br><b>11.5</b><br><b>11.5</b><br><b>11.5</b><br><b>11.5</b><br><b>11.5</b><br><b>11.5</b><br><b>11.5</b><br><b>11.5</b><br><b>11.5</b><br><b>11.5</b><br><b>11.5</b><br><b>11.5</b><br><b>11.5</b><br><b>11.5</b><br><b>11.5</b><br><b>11.5</b><br><b>11.5</b><br><b>11.5</b><br><b>11.5</b><br><b>11.5</b><br><b>11.5</b><br><b>11.5</b><br><b>11.5</b><br><b>11.5</b><br><b>11.5</b><br><b>11.5</b><br><b>11.5</b><br><b>11.5</b><br><b>11.5</b><br><b>11.5</b><br><b>11.5</b><br><b>11.5</b><br><b>11.5</b><br><b>11.5</b><br><b>11.5</b><br><b>11.5</b><br><b>11.5</b><br><b>11.5</b><br><b>11.5</b><br><b>11.5</b><br><b>11.5</b><br><b>11.5</b><br><b>11.5</b><br><b>11.5</b><br><b>11.5</b><br><b>11.5</b><br><b>11.5</b><br><b>11.5</b><br><b>11.5</b><br><b>11.5</b><br><b>11.5</b><br><b>11.5</b><br><b>11.5</b><br><b>11.5</b><br><b>11.5</b><br><b>11.5</b><br><b>11.5</b><br><b>11.5</b><br><b>11.5</b><br><b>11.5</b><br><b>11.5</b><br><b>11.5</b><br><b>11.5</b><br><b>11.5</b><br><b>11.5</b><br><b>11.5</b><br><b>11.5</b><br><b>11.5</b><br><b>11.5</b><br><b>11.5</b><br><b>11.5</b><br><b>11.5</b><br><b>11.5</b><br><b>11.5</b><br><b>11.5</b><br><b>11.5</b><br><b>11.5</b><br><b>11.5</b><br><b>11.5</b><br><b>11.5</b><br><b>11.5</b><br><b>11.5</b><br><b>11.5</b><br><b>11.5</b><br><b>11.5</b><br><b>11.5</b><br><b>11.5</b><br><b>11.5</b><br><b>11.5</b><br><b>11.5</b><br><b>11.5</b><br><b>11.5</b><br><b>11.5</b><br><b>11.5</b><br><b>11.5</b><br><b>11.5</b><br><b>11.5</b><br><b>11.5</b><br><b>11.5</b><br><b>11.5</b><br><b>11.5</b><br><b>11.5</b><br><b>11.5</b><br><b>11.5</b><br><b>11.5</b><br><b>11.5</b><br><b>11.5</b><br><b>11.5</b><br><b>11.5</b><br><b>11.5</b><br><b>11.5</b><br><b>11.5</b><br><b>11.5</b><br><b>11.5</b><br><b>11.5</b><br><b>11.5</b><br><b>11.5</b><br><b>11.5</b><br><b>11.5</b><br><b>11.5</b><br><b>11.5</b><br><b>11.5</b><br><b>11.5</b><br><b>11.5</b><br><b>11.5</b><br><b>11.5</b><br><b>11.5</b><br><b>11.5</b><br><b>11.5</b><br><b>11.5</b><br><b>11.5</b><br><b>11.5</b><br><b>11.5</b><br><b>11.5</b><br><b>11.5</b><br><b>11.5</b><br><b>11.5</b><br><b>11.5</b><br><b>11.5</b><br><b>11.5</b><br><b>11.5</b><br><b>11.5</b><br><b>11.5</b><br><b>11.5</b><br><b>11.5</b><br><b>11.5</b><br><b>11.5</b><br><b>11.5</b><br><b>11.5</b><br><b>11.5</b><br><b>11.5</b><br><b>11.5</b><br><b>11.5</b><br><b>11.5</b><br><b>11.5</b><br><b>11.5</b><br><b>11.5</b><br><b>11.5</b><br><b>11.5</b><br><b>11.5</b><br><b>11.5</b><br><b>11.5</b><br><b>11.5</b><br><b>11.5</b><br><b>11.5</b><br><b>11.5</b><br><b>11.5</b><br><b>11.5</b><br><b>11.5</b><br><b>11.5</b><br><b>11.5</b><br><b>11.5</b><br><b>11.5</b><br><b>11.5</b><br><b>11.5</b><br><b>11.5</b><br><b>11.5</b><br><b>11.5</b><br><b>11.5</b><br><b>11.5</b><br><b>11.5</b><br><b>11.5</b><br><b>11.5</b><br><b>11.5</b><br><b>11.5</b><br><b>11.5</b><br><b>11.5</b><br><b>11.5</b><br><b>11.5</b><br><b>11.5</b><br><b>11.5</b><br><b>11.5</b><br><b>11.5</b><br><b>11.5</b><br><b>11.5</b><br><b>11.5</b><br><b>11.5</b><br><b>11.5</b><br><b>11.5</b><br><b>11.5</b><br><b>11.5</b><br><b>11.5</b><br><b>11.5</b><br><b>11.5</b><br><b>11.5</b><br><b>11.5</b><br><b>11.5</b><br><b>11.5</b><br><b>11.5</b><br><b>11.5</b><br><b>11.5</b><br><b>11.5</b><br><b>11.5</b><br><b>11.5</b><br><b>11.5</b><br><b>11.5</b><br><b>11.5</b><br><b>11.5</b><br><b>11.5</b><br><b>11.5</b><br><b>11.5</b><br><b>11.5</b><br><b>11.5</b><br><b>11.5</b><br><b>11.5</b><br><b>11.511.5</b><br><b>11.511.5</b><br><b>11.511.511.511.511.511.511.511.511.511.511.511.511.511</b> | Overall distance to frontie<br>Getting credit (rank)<br>DTF score for getting credit (0<br>Strength of legal rights index<br>Depth of credit information in<br>Credit bureau coverage (% of<br>Credit registry coverage (% of<br>Protecting minority invest<br>DTF score for protecting mino<br>Extent of disclosure index (0-<br>Extent of disclosure index (0-<br>Extent of disclosure index (0-<br>Extent of director liability inde<br>Ease of shareholder suits inde<br>Extent of shareholder rights in<br>Extent of corporate transpared<br>Paying taxes (rank)<br>DTF score for paying taxes (0-<br>Payments (number per year)<br>Time (hours per year)<br>Total tax and contribution rate | r (DTF<br>(0-12)<br>(0-12)<br>(0-12)<br>(0-12)<br>(0-12)<br>(0-12)<br>(0-12)<br>(0-12)<br>(0-12)<br>(0-12)<br>(0-12)<br>(0-12)<br>(0-12)<br>(0-12)<br>(0-12)<br>(0-12)<br>(0-12)<br>(0-12)<br>(0-12)<br>(0-12)<br>(0-12)<br>(0-12)<br>(0-12)<br>(0-12)<br>(0-12)<br>(0-12)<br>(0-12)<br>(0-12)<br>(0-12)<br>(0-12)<br>(0-12)<br>(0-12)<br>(0-12)<br>(0-12)<br>(0-12)<br>(0-12)<br>(0-12)<br>(0-12)<br>(0-12)<br>(0-12)<br>(0-12)<br>(0-12)<br>(0-12)<br>(0-12)<br>(0-12)<br>(0-12)<br>(0-12)<br>(0-12)<br>(0-12)<br>(0-12)<br>(0-12)<br>(0-12)<br>(0-12)<br>(0-12)<br>(0-12)<br>(0-12)<br>(0-12)<br>(0-12)<br>(0-12)<br>(0-12)<br>(0-12)<br>(0-12)<br>(0-12)<br>(0-12)<br>(0-12)<br>(0-12)<br>(0-12)<br>(0-12)<br>(0-12)<br>(0-12)<br>(0-12)<br>(0-12)<br>(0-12)<br>(0-12)<br>(0-12)<br>(0-12)<br>(0-12)<br>(0-12)<br>(0-12)<br>(0-12)<br>(0-12)<br>(0-12)<br>(0-12)<br>(0-12)<br>(0-12)<br>(0-12)<br>(0-12)<br>(0-12)<br>(0-12)<br>(0-12)<br>(0-12)<br>(0-12)<br>(0-12)<br>(0-12)<br>(0-12)<br>(0-12)<br>(0-12)<br>(0-12)<br>(0-12)<br>(0-12)<br>(0-12)<br>(0-12)<br>(0-12)<br>(0-12)<br>(0-12)<br>(0-12)<br>(0-12)<br>(0-12)<br>(0-12)<br>(0-12)<br>(0-12)<br>(0-12)<br>(0-12)<br>(0-12)<br>(0-12)<br>(0-12)<br>(0-12)<br>(0-12)<br>(0-12)<br>(0-12)<br>(0-12)<br>(0-12)<br>(0-12)<br>(0-12)<br>(0-12)<br>(0-12)<br>(0-12)<br>(0-12)<br>(0-12)<br>(0-12)<br>(0-12)<br>(0-12)<br>(0-12)<br>(0-12)<br>(0-12)<br>(0-12)<br>(0-12)<br>(0-12)<br>(0-12)<br>(0-12)<br>(0-12)<br>(0-12)<br>(0-12)<br>(0-12)<br>(0-12)<br>(0-12)<br>(0-12)<br>(0-12)<br>(0-12)<br>(0-12)<br>(0-12)<br>(0-12)<br>(0-12)<br>(0-12)<br>(0-12)<br>(0-12)<br>(0-12)<br>(0-12)<br>(0-12)<br>(0-12)<br>(0-12)<br>(0-12)<br>(0-12)<br>(0-12)<br>(0-12)<br>(0-12)<br>(0-12)<br>(0-12)<br>(0-12)<br>(0-12)<br>(0-12)<br>(0-12)<br>(0-12)<br>(0-12)<br>(0-12)<br>(0-12)<br>(0-12)<br>(0-12)<br>(0-12)<br>(0-12)<br>(0-12)<br>(0-12)<br>(0-12)<br>(0-12)<br>(0-12)<br>(0-12)<br>(0-12)<br>(0-12)<br>(0-12)<br>(0-12)<br>(0-12)<br>(0-12)<br>(0-12)<br>(0-12)<br>(0-12)<br>(0-12)<br>(0-12)<br>(0-12)<br>(0-12)<br>(0-12)<br>(0-12)<br>(0-12)<br>(0-12)<br>(0-12)<br>(0-12)<br>(0-12)<br>(0-12)<br>(0-12)<br>(0-12)<br>(0-12)<br>(0-12)<br>(0-12)<br>(0-12)<br>(0-12)<br>(0-12)<br>(0-12)<br>(0-12)<br>(0-12)<br>(0-12)<br>(0-12)<br>(0-12)<br>(0-12)<br>(0-12)<br>(0-12)<br>(0-12)<br>(0-12)<br>(0-12)<br>(0-12)<br>(0-12)<br>(0-12)<br>(0-12)<br>(0-12)<br>(0-12)<br>(0-12)<br>(0-12)<br>(0-12)<br>(0-12)<br>(0-12)<br>(0-12)<br>(0-12)<br>(0-12)<br>(0-12)<br>(0-12)<br>(0-12)<br>(0-12)<br>(0-12)<br>(0-12)<br>(0-12)<br>(0-12)<br>(0-12)<br>(0-12)<br>(0-12)<br>(0-12)<br>(0-12)<br>(0-12)<br>(0-12)<br>(0-12)<br>(0-12)<br>(0-12)<br>(0-12)<br>(0-12)<br>(0-12)<br>(0-12)<br>(0-12)<br>(0-12)<br>(0-12)<br>(0-12)<br>(0-12)<br>(0-12)<br>(0-12)<br>(0-12)<br>(0-12)<br>(0-12)<br>(0-12)<br>(0-12)<br>(0-12)<br>(0-12)<br>(0-12)<br>(0-12)<br>(0-12)<br>(0-12)<br>(0-12)<br>(0-12)<br>(0-12)<br>(0-12)<br>(0-12)<br>(0-12)<br>(0-12)<br>(0-12)<br>(0-12)<br>(0-12)<br>(0   |
| × | Procedures (number)<br>Time (days)<br>Cost (% of property value)<br>Quality of land administration index (0–30)<br>HONDURAS<br>Ease of doing business rank (1–190)<br>Starting a business (rank)<br>DTF score for starting a business (0–100)<br>Procedures (number)<br>Time (days)<br>Cost (% of income per capita)<br>Minimum capital (% of income per capita)<br>Dealing with construction permits (rank)<br>DTF score for dealing with construction permits (0–100)<br>Procedures (number)<br>Time (days)<br>Cost (% of warehouse value)<br>Building quality control index (0–15)<br>Getting electricity (rank)<br>DTF score for getting electricity (0–100)<br>Procedures (number)<br>Time (days)<br>Cost (% of income per capita)<br>Reliability of supply and transparency of tariffs index (0–8)<br>Registering property (rank)<br>DTF score for registering property (0–100)<br>Procedures (number)<br>Time (days)  | 312<br>6.9<br>2.5<br>115<br>76.98<br>11<br>3<br>41.3<br>0.0<br>113<br>65.44<br>17<br>94<br>7.5<br>10.0<br>144<br>53.61<br>7<br>39<br>9<br>790.8<br>0<br>91<br>63.42<br>63.42<br>63.42<br>99  | Overall distance to frontie<br>Getting credit (rank)<br>DTF score for getting credit (0<br>Strength of legal rights index<br>Depth of credit information in<br>Credit bureau coverage (% of<br>Credit registry coverage (% of<br>Protecting minority invest<br>DTF score for protecting mino<br>Extent of disclosure index (0-<br>Extent of disclosure index (0-<br>Extent of disclosure index (0-<br>Extent of director liability inde<br>Ease of shareholder suits inde<br>Extent of shareholder rights in<br>Extent of corporate transpared<br>Paying taxes (rank)<br>DTF score for paying taxes (0-<br>Payments (number per year)<br>Time (hours per year)<br>Total tax and contribution rate | r (DTF<br>(0-12)<br>(0-12)<br>(0-12)<br>(0-12)<br>(0-12)<br>(0-12)<br>(0-12)<br>(0-12)<br>(0-12)<br>(0-12)<br>(0-12)<br>(0-12)<br>(0-12)<br>(0-12)<br>(0-12)<br>(0-12)<br>(0-12)<br>(0-12)<br>(0-12)<br>(0-12)<br>(0-12)<br>(0-12)<br>(0-12)<br>(0-12)<br>(0-12)<br>(0-12)<br>(0-12)<br>(0-12)<br>(0-12)<br>(0-12)<br>(0-12)<br>(0-12)<br>(0-12)<br>(0-12)<br>(0-12)<br>(0-12)<br>(0-12)<br>(0-12)<br>(0-12)<br>(0-12)<br>(0-12)<br>(0-12)<br>(0-12)<br>(0-12)<br>(0-12)<br>(0-12)<br>(0-12)<br>(0-12)<br>(0-12)<br>(0-12)<br>(0-12)<br>(0-12)<br>(0-12)<br>(0-12)<br>(0-12)<br>(0-12)<br>(0-12)<br>(0-12)<br>(0-12)<br>(0-12)<br>(0-12)<br>(0-12)<br>(0-12)<br>(0-12)<br>(0-12)<br>(0-12)<br>(0-12)<br>(0-12)<br>(0-12)<br>(0-12)<br>(0-12)<br>(0-12)<br>(0-12)<br>(0-12)<br>(0-12)<br>(0-12)<br>(0-12)<br>(0-12)<br>(0-12)<br>(0-12)<br>(0-12)<br>(0-12)<br>(0-12)<br>(0-12)<br>(0-12)<br>(0-12)<br>(0-12)<br>(0-12)<br>(0-12)<br>(0-12)<br>(0-12)<br>(0-12)<br>(0-12)<br>(0-12)<br>(0-12)<br>(0-12)<br>(0-12)<br>(0-12)<br>(0-12)<br>(0-12)<br>(0-12)<br>(0-12)<br>(0-12)<br>(0-12)<br>(0-12)<br>(0-12)<br>(0-12)<br>(0-12)<br>(0-12)<br>(0-12)<br>(0-12)<br>(0-12)<br>(0-12)<br>(0-12)<br>(0-12)<br>(0-12)<br>(0-12)<br>(0-12)<br>(0-12)<br>(0-12)<br>(0-12)<br>(0-12)<br>(0-12)<br>(0-12)<br>(0-12)<br>(0-12)<br>(0-12)<br>(0-12)<br>(0-12)<br>(0-12)<br>(0-12)<br>(0-12)<br>(0-12)<br>(0-12)<br>(0-12)<br>(0-12)<br>(0-12)<br>(0-12)<br>(0-12)<br>(0-12)<br>(0-12)<br>(0-12)<br>(0-12)<br>(0-12)<br>(0-12)<br>(0-12)<br>(0-12)<br>(0-12)<br>(0-12)<br>(0-12)<br>(0-12)<br>(0-12)<br>(0-12)<br>(0-12)<br>(0-12)<br>(0-12)<br>(0-12)<br>(0-12)<br>(0-12)<br>(0-12)<br>(0-12)<br>(0-12)<br>(0-12)<br>(0-12)<br>(0-12)<br>(0-12)<br>(0-12)<br>(0-12)<br>(0-12)<br>(0-12)<br>(0-12)<br>(0-12)<br>(0-12)<br>(0-12)<br>(0-12)<br>(0-12)<br>(0-12)<br>(0-12)<br>(0-12)<br>(0-12)<br>(0-12)<br>(0-12)<br>(0-12)<br>(0-12)<br>(0-12)<br>(0-12)<br>(0-12)<br>(0-12)<br>(0-12)<br>(0-12)<br>(0-12)<br>(0-12)<br>(0-12)<br>(0-12)<br>(0-12)<br>(0-12)<br>(0-12)<br>(0-12)<br>(0-12)<br>(0-12)<br>(0-12)<br>(0-12)<br>(0-12)<br>(0-12)<br>(0-12)<br>(0-12)<br>(0-12)<br>(0-12)<br>(0-12)<br>(0-12)<br>(0-12)<br>(0-12)<br>(0-12)<br>(0-12)<br>(0-12)<br>(0-12)<br>(0-12)<br>(0-12)<br>(0-12)<br>(0-12)<br>(0-12)<br>(0-12)<br>(0-12)<br>(0-12)<br>(0-12)<br>(0-12)<br>(0-12)<br>(0-12)<br>(0-12)<br>(0-12)<br>(0-12)<br>(0-12)<br>(0-12)<br>(0-12)<br>(0-12)<br>(0-12)<br>(0-12)<br>(0-12)<br>(0-12)<br>(0-12)<br>(0-12)<br>(0-12)<br>(0-12)<br>(0-12)<br>(0-12)<br>(0-12)<br>(0-12)<br>(0-12)<br>(0-12)<br>(0-12)<br>(0-12)<br>(0-12)<br>(0-12)<br>(0-12)<br>(0-12)<br>(0-12)<br>(0-12)<br>(0-12)<br>(0-12)<br>(0-12)<br>(0-12)<br>(0-12)<br>(0-12)<br>(0-12)<br>(0-12)<br>(0-12)<br>(0-12)<br>(0-12)<br>(0-12)<br>(0-12)<br>(0-12)<br>(0-12)<br>(0-12)<br>(0-12)<br>(0-12)<br>(0-12)<br>(0-12)<br>(0-12)<br>(0-12)<br>(0-12)<br>(0-12)<br>(0-12)<br>(0-12)<br>(0-12)<br>(0-12)<br>(0-12)<br>(0-12)<br>(0-12)<br>(0-12)<br>(0-12)<br>(0-12)<br>(0   |
| × | Procedures (number)<br>Time (days)<br>Cost (% of property value)<br>Quality of land administration index (0–30)<br>HONDURAS<br>Ease of doing business rank (1–190)<br>Starting a business (rank)<br>DTF score for starting a business (0–100)<br>Procedures (number)<br>Time (days)<br>Cost (% of income per capita)<br>Minimum capital (% of income per capita)<br>DTF score for dealing with construction permits (0–100)<br>Procedures (number)<br>Time (days)<br>Cost (% of warehouse value)<br>Building quality control index (0–15)<br>Getting electricity (rank)<br>DTF score for getting electricity (0–100)<br>Procedures (number)<br>Time (days)<br>Cost (% of income per capita)<br>Reliability of supply and transparency of tariffs index (0–8)<br>Registering property (rank)<br>DTF score for getsing property (0–100)<br>Procedures (number)   | 312<br>6.9<br>2.5<br>115<br>76.98<br>11<br>341.3<br>0.0<br>113<br>65.44<br>17<br>94<br>7.5<br>10.0<br>144<br>53.61<br>7<br>99<br>790.8<br>0<br>91<br>63.42<br>6  | Overall distance to frontie<br>Getting credit (rank)<br>DTF score for getting credit (0<br>Strength of legal rights index<br>Depth of credit information in<br>Credit bureau coverage (% of<br>Credit registry coverage (% of<br>Protecting minority invest<br>DTF score for protecting mino<br>Extent of disclosure index (0-<br>Extent of disclosure index (0-<br>Extent of disclosure index (0-<br>Extent of director liability inde<br>Ease of shareholder suits inde<br>Extent of shareholder rights in<br>Extent of corporate transpared<br>Paying taxes (rank)<br>DTF score for paying taxes (0-<br>Payments (number per year)<br>Time (hours per year)<br>Total tax and contribution rate | r (DTF<br>(0-12)<br>(0-12)<br>(0-12)<br>(0-12)<br>(0-12)<br>(0-12)<br>(0-12)<br>(0-12)<br>(0-12)<br>(0-12)<br>(0-12)<br>(0-12)<br>(0-12)<br>(0-12)<br>(0-12)<br>(0-12)<br>(0-12)<br>(0-12)<br>(0-12)<br>(0-12)<br>(0-12)<br>(0-12)<br>(0-12)<br>(0-12)<br>(0-12)<br>(0-12)<br>(0-12)<br>(0-12)<br>(0-12)<br>(0-12)<br>(0-12)<br>(0-12)<br>(0-12)<br>(0-12)<br>(0-12)<br>(0-12)<br>(0-12)<br>(0-12)<br>(0-12)<br>(0-12)<br>(0-12)<br>(0-12)<br>(0-12)<br>(0-12)<br>(0-12)<br>(0-12)<br>(0-12)<br>(0-12)<br>(0-12)<br>(0-12)<br>(0-12)<br>(0-12)<br>(0-12)<br>(0-12)<br>(0-12)<br>(0-12)<br>(0-12)<br>(0-12)<br>(0-12)<br>(0-12)<br>(0-12)<br>(0-12)<br>(0-12)<br>(0-12)<br>(0-12)<br>(0-12)<br>(0-12)<br>(0-12)<br>(0-12)<br>(0-12)<br>(0-12)<br>(0-12)<br>(0-12)<br>(0-12)<br>(0-12)<br>(0-12)<br>(0-12)<br>(0-12)<br>(0-12)<br>(0-12)<br>(0-12)<br>(0-12)<br>(0-12)<br>(0-12)<br>(0-12)<br>(0-12)<br>(0-12)<br>(0-12)<br>(0-12)<br>(0-12)<br>(0-12)<br>(0-12)<br>(0-12)<br>(0-12)<br>(0-12)<br>(0-12)<br>(0-12)<br>(0-12)<br>(0-12)<br>(0-12)<br>(0-12)<br>(0-12)<br>(0-12)<br>(0-12)<br>(0-12)<br>(0-12)<br>(0-12)<br>(0-12)<br>(0-12)<br>(0-12)<br>(0-12)<br>(0-12)<br>(0-12)<br>(0-12)<br>(0-12)<br>(0-12)<br>(0-12)<br>(0-12)<br>(0-12)<br>(0-12)<br>(0-12)<br>(0-12)<br>(0-12)<br>(0-12)<br>(0-12)<br>(0-12)<br>(0-12)<br>(0-12)<br>(0-12)<br>(0-12)<br>(0-12)<br>(0-12)<br>(0-12)<br>(0-12)<br>(0-12)<br>(0-12)<br>(0-12)<br>(0-12)<br>(0-12)<br>(0-12)<br>(0-12)<br>(0-12)<br>(0-12)<br>(0-12)<br>(0-12)<br>(0-12)<br>(0-12)<br>(0-12)<br>(0-12)<br>(0-12)<br>(0-12)<br>(0-12)<br>(0-12)<br>(0-12)<br>(0-12)<br>(0-12)<br>(0-12)<br>(0-12)<br>(0-12)<br>(0-12)<br>(0-12)<br>(0-12)<br>(0-12)<br>(0-12)<br>(0-12)<br>(0-12)<br>(0-12)<br>(0-12)<br>(0-12)<br>(0-12)<br>(0-12)<br>(0-12)<br>(0-12)<br>(0-12)<br>(0-12)<br>(0-12)<br>(0-12)<br>(0-12)<br>(0-12)<br>(0-12)<br>(0-12)<br>(0-12)<br>(0-12)<br>(0-12)<br>(0-12)<br>(0-12)<br>(0-12)<br>(0-12)<br>(0-12)<br>(0-12)<br>(0-12)<br>(0-12)<br>(0-12)<br>(0-12)<br>(0-12)<br>(0-12)<br>(0-12)<br>(0-12)<br>(0-12)<br>(0-12)<br>(0-12)<br>(0-12)<br>(0-12)<br>(0-12)<br>(0-12)<br>(0-12)<br>(0-12)<br>(0-12)<br>(0-12)<br>(0-12)<br>(0-12)<br>(0-12)<br>(0-12)<br>(0-12)<br>(0-12)<br>(0-12)<br>(0-12)<br>(0-12)<br>(0-12)<br>(0-12)<br>(0-12)<br>(0-12)<br>(0-12)<br>(0-12)<br>(0-12)<br>(0-12)<br>(0-12)<br>(0-12)<br>(0-12)<br>(0-12)<br>(0-12)<br>(0-12)<br>(0-12)<br>(0-12)<br>(0-12)<br>(0-12)<br>(0-12)<br>(0-12)<br>(0-12)<br>(0-12)<br>(0-12)<br>(0-12)<br>(0-12)<br>(0-12)<br>(0-12)<br>(0-12)<br>(0-12)<br>(0-12)<br>(0-12)<br>(0-12)<br>(0-12)<br>(0-12)<br>(0-12)<br>(0-12)<br>(0-12)<br>(0-12)<br>(0-12)<br>(0-12)<br>(0-12)<br>(0-12)<br>(0-12)<br>(0-12)<br>(0-12)<br>(0-12)<br>(0-12)<br>(0-12)<br>(0-12)<br>(0-12)<br>(0-12)<br>(0-12)<br>(0-12)<br>(0-12)<br>(0-12)<br>(0-12)<br>(0-12)<br>(0-12)<br>(0-12)<br>(0-12)<br>(0-12)<br>(0-12)<br>(0-12)<br>(0-12)<br>(0-12)<br>(0-12)<br>(0-12)<br>(0-12)<br>(0-12)<br>(0-12)<br>(0-12)<br>(0-12)<br>(0-12)<br>(0   |

|   | Latin America & Caribbean<br>Overall distance to frontier (DTF) score (0–100)  | 56.28  |   |
|---|--|--|---|
|   | Getting credit (rank)  | 90   |   |
|   | DTF score for getting credit (0-100)   | 50.00  |   |
|   | Strength of legal rights index (0–12)<br>Depth of credit information index (0–8)   | 3<br>7   |   |
|   | Credit bureau coverage (% of adults)   | 52.8   |   |
|   | Credit registry coverage (% of adults)   | 0.0  |   |
|   | Protecting minority investors (rank)   | 96   |   |
|   | DTF score for protecting minority investors (0-100)  | 51.67  |   |
|   | Extent of disclosure index (0–10)<br>Extent of director liability index (0–10)   | 5<br>5   |   |
|   | Ease of shareholder suits index (0–10)   | 8  |   |
|   | Extent of shareholder rights index (0–10)<br>Extent of ownership and control index (0–10)  | 6<br>2   |   |
|   | Extent of corporate transparency index (0–10)  | 5  |   |
|   | Paying taxes (rank)  | 123  | v |
|   | DTF score for paying taxes (0–100)   | 65.08  |   |
|   | Payments (number per year)   | 35   |   |
|   | Time (hours per year)<br>Total tax and contribution rate (% of profit)   | 256<br>32.3  |   |
|   | Postfiling index (0–100)   | 54.24  |   |
|   |  |  |   |
|   |  |  |   |
|   |  |  |   |
|   |  |  |   |
|   | Latin America & Caribbean<br>Overall distance to frontier (DTF) score (0–100)  | 38.24  |   |
|   |  |  |   |
|   | Getting credit (rank)<br>DTF score for getting credit (0–100)  | 177<br>10.00   |   |
|   | Strength of legal rights index (0–12)  | 2  |   |
|   | Depth of credit information index (0–8)<br>Credit bureau coverage (% of adults)  | 0<br>0.0   |   |
|   | Credit registry coverage (% of adults)   | 1.5  |   |
|   |  | 400  |   |
|   | Protecting minority investors (rank)<br>DTF score for protecting minority investors (0–100)  | 188 20.00  |   |
|   | Extent of disclosure index (0-10)  | 2  |   |
|   | Extent of director liability index (0–10)<br>Ease of shareholder suits index (0–10)  | 3<br>4   |   |
|   | Extent of shareholder rights index (0-10)  | 2  |   |
|   | Extent of ownership and control index (0–10)   | 1  |   |
|   | Extent of corporate transparency index (0–10)  | 0  |   |
| x |  | 147  |   |
|   | DTF score for paying taxes (0–100)<br>Payments (number per year)   | 57.55<br>47  |   |
|   | Time (hours per year)  | 184  |   |
|   | Total tax and contribution rate (% of profit)<br>Postfiling index (0–100)  | 42.8<br>48.17  |   |
|   |  | 40.17  |   |
|   |  |  |   |
|   |  |  |   |
|   |  |  |   |
|   | Latin America & Caribbean  |  |   |
|   | Overall distance to frontier (DTF) score (0–100)   | 58.46  |   |
|   | Getting credit (rank)  | 12   |   |
|   | DTF score for getting credit (0–100)<br>Strength of legal rights index (0–12)  | 85.00<br>9   |   |
|   | Depth of credit information index (0-8)  | 8  |   |
|   | Credit bureau coverage (% of adults)<br>Credit registry coverage (% of adults)   | 44.9<br>20.9   |   |
|   | creatingstry coverage (/o or addits/   | 20.5   |   |
|   |  |  |   |
|   | Protecting minority investors (rank)   | 129  |   |
|   | Protecting minority investors (rank)<br>DTF score for protecting minority investors (0–100)<br>Extent of disclosure index (0–10)   | 129<br>45.00<br>3  |   |
|   | DTF score for protecting minority investors (0–100)<br>Extent of disclosure index (0–10)<br>Extent of director liability index (0–10)  | 45.00<br>3<br>8  |   |
|   | DTF score for protecting minority investors (0–100)<br>Extent of disclosure index (0–10)   | 45.00<br>3   |   |
|   | DTF score for protecting minority investors (0–100)<br>Extent of disclosure index (0–10)<br>Extent of director liability index (0–10)<br>Ease of shareholder suits index (0–10)<br>Extent of shareholder rights index (0–10)<br>Extent of ownership and control index (0–10)   | 45.00<br>3<br>6<br>5<br>2  |   |
|   | DTF score for protecting minority investors (0–100)<br>Extent of disclosure index (0–10)<br>Extent of director liability index (0–10)<br>Ease of shareholder suits index (0–10)<br>Extent of shareholder rights index (0–10)   | 45.00<br>3<br>6<br>5   |   |
|   | DTF score for protecting minority investors (0–100)<br>Extent of disclosure index (0–10)<br>Extent of director liability index (0–10)<br>Ease of shareholder suits index (0–10)<br>Extent of shareholder rights index (0–10)<br>Extent of ownership and control index (0–10)<br>Extent of corporate transparency index (0–10)<br>Paying taxes (rank)   | 45.00<br>3<br>6<br>5<br>2<br>3<br>164                                    |   |
|   | DTF score for protecting minority investors (0–100)<br>Extent of disclosure index (0–10)<br>Extent of director liability index (0–10)<br>Ease of shareholder suits index (0–10)<br>Extent of shareholder rights index (0–10)<br>Extent of somership and control index (0–10)<br>Extent of corporate transparency index (0–10)<br>Paying taxes (rank)<br>DTF score for paying taxes (0–100)   | 45.00<br>3<br>8<br>6<br>5<br>2<br>3<br>164<br>51.74                      |   |
|   | DTF score for protecting minority investors (0–100)<br>Extent of disclosure index (0–10)<br>Extent of director liability index (0–10)<br>Ease of shareholder suits index (0–10)<br>Extent of shareholder rights index (0–10)<br>Extent of ownership and control index (0–10)<br>Extent of corporate transparency index (0–10)<br>Paying taxes (rank)   | 45.00<br>3<br>6<br>5<br>2<br>3<br>164                                    |   |
|   | DTF score for protecting minority investors (0–100)<br>Extent of disclosure index (0–10)<br>Extent of director liability index (0–10)<br>Ease of shareholder suits index (0–10)<br>Extent of shareholder rights index (0–10)<br>Extent of somership and control index (0–10)<br>Extent of corporate transparency index (0–10)<br>Paying taxes (rank)<br>DTF score for paying taxes (0–100)<br>Payments (number per year)<br>Time (hours per year)<br>Total tax and contribution rate (% of profit) | 45.00<br>3<br>8<br>6<br>5<br>2<br>3<br>164<br>51.74<br>48<br>224<br>44.4 |   |
|   | DTF score for protecting minority investors (0–100)<br>Extent of disclosure index (0–10)<br>Extent of director liability index (0–10)<br>Ease of shareholder suits index (0–10)<br>Extent of shareholder rights index (0–10)<br>Extent of ownership and control index (0–10)<br>Extent of corporate transparency index (0–10)<br><b>Paying taxes</b> (rank)<br>DTF score for paying taxes (0–100)<br>Payments (number per year)<br>Time (hours per year)   | 45.00<br>3<br>8<br>6<br>5<br>2<br>3<br>3<br>164<br>51.74<br>48<br>224    |   |
|   | DTF score for protecting minority investors (0–100)<br>Extent of disclosure index (0–10)<br>Extent of director liability index (0–10)<br>Ease of shareholder suits index (0–10)<br>Extent of shareholder rights index (0–10)<br>Extent of somership and control index (0–10)<br>Extent of corporate transparency index (0–10)<br>Paying taxes (rank)<br>DTF score for paying taxes (0–100)<br>Payments (number per year)<br>Time (hours per year)<br>Total tax and contribution rate (% of profit) | 45.00<br>3<br>8<br>6<br>5<br>2<br>3<br>164<br>51.74<br>48<br>224<br>44.4 |   |

| asie | r to do business $oldsymbol{\kappa}$ Change making it more difficul                  | t to do business    |
|------|--|---------------------|
|      | GNI per capita (US\$)  | 4,250               |
|      | Population   | 773,303             |
|      | Trading across borders (rank)<br>DTF score for trading across borders (0–100)        | 142<br>59.33        |
|      | Time to export<br>Documentary compliance (hours)<br>Border compliance (hours)        | 200<br>72           |
|      | Cost to export<br>Documentary compliance (US\$)                                      | 78                  |
|      | Border compliance (US\$)<br><i>Time to import</i>                                    | 378                 |
|      | Documentary compliance (hours)<br>Border compliance (hours)<br><i>Cost to import</i> | 156<br>84           |
|      | Documentary compliance (US\$)<br>Border compliance (US\$)                            | 63<br>265           |
| ~    | Enforcing contracts (rank)   | 93                  |
|      | DTF score for enforcing contracts (0–100)<br>Time (days)                             | 57.87<br>581        |
|      | Cost (% of claim)<br>Quality of judicial processes index (0–18)                      | 27.0<br>7.5         |
|      | Resolving insolvency (rank)  | 162                 |
|      | DTF score for resolving insolvency (0–100)<br>Time (years)                           | 22.38<br>3.0        |
|      | Cost (% of estate)   | 28.5                |
|      | Recovery rate (cents on the dollar)<br>Strength of insolvency framework index (0–16) | 18.4<br>4.0         |
|      | GNI per capita (US\$)  | 780                 |
|      | Population   | 10,847,334          |
|      | Trading across borders (rank)<br>DTF score for trading across borders (0–100)        | 77<br>76.90         |
|      | Time to export<br>Documentary compliance (hours)                                     | 22                  |
|      | Border compliance (hours)  | 28                  |
|      | Cost to export<br>Documentary compliance (US\$)                                      | 48                  |
|      | Border compliance (US\$)<br>Time to import   | 368                 |
|      | Documentary compliance (hours)<br>Border compliance (hours)                          | 28<br>83            |
|      | Cost to import   |                     |
|      | Documentary compliance (US\$)<br>Border compliance (US\$)                            | 150<br>563          |
|      | Enforcing contracts (rank)<br>DTF score for enforcing contracts (0–100)              | 125<br>52.49        |
|      | Time (days)  | 530                 |
|      | Cost (% of claim)<br>Quality of judicial processes index (0–18)                      | 42.6<br>7.0         |
|      | Resolving insolvency (rank)<br>DTF score for resolving insolvency (0–100)            | 168                 |
|      | Time (years)   | 0.00<br>no practice |
|      | Cost (% of estate)<br>Recovery rate (cents on the dollar)                            | no practice<br>0.0  |
|      | Strength of insolvency framework index (0–16)  | 0.0                 |
|      | GNI per capita (US\$)  | 2,150               |
|      | Population   | 9,112,867           |
|      | Trading across borders (rank)<br>DTF score for trading across borders (0–100)        | 115<br>65.85        |
|      | Time to export<br>Documentary compliance (hours)                                     | 48                  |
|      | Border compliance (hours)<br>Cost to export  | 88                  |
|      | Documentary compliance (US\$)<br>Border compliance (US\$)<br><i>Time to import</i>   | 80<br>601           |
|      | Documentary compliance (hours)<br>Border compliance (hours)                          | 72<br>96            |
|      | Cost to import<br>Documentary compliance (US\$)<br>Border compliance (US\$)          | 70<br>483           |
|      | Enforcing contracts (rank)   | 152                 |
|      | DTF score for enforcing contracts (0–100)<br>Time (days)                             | 45.54<br>920        |
|      | Cost (% of claim)  | 35.2                |
|      | Quality of judicial processes index (0–18)   | 7.5                 |
|      | Resolving insolvency (rank)<br>DTF score for resolving insolvency (0–100)            | 142<br>32.07        |
|      | Time (years)<br>Cost (% of estate)   | 3.8<br>14.5         |
|      | Recovery rate (cents on the dollar)  | 18.9                |
|      | Strength of insolvency framework index (0–16)  | 7.0                 |

| Ease of doing business rank (1–190)  | 5   | Ea<br>Ov  |
|--|---|---|
| <b>X</b> Starting a business (rank)  | 3   | Ge  |
| DTF score for starting a business (0–100)<br>Procedures (number)   | 98.14<br>2  | DT<br>Sti   |
| Time (days)<br>Cost (% of income per capita)   | 1.5<br>1.1  | De<br>Cr  |
| Minimum capital (% of income per capita)   | 0.0   | Cr  |
| Dealing with construction permits (rank)<br>DTF score for dealing with construction permits (0–100)  | 5<br>84.86  | Pr<br>DT  |
| Procedures (number)  | 11<br>72  | Ex  |
| Time (days)<br>Cost (% of warehouse value)   | 0.7   | Ex<br>Ea  |
| Building quality control index (0–15)  | 12.0  | Ex<br>Ex  |
| Getting electricity (rank)<br>DTF score for getting electricity (0–100)  | 4<br>99.02  | Ex  |
| Procedures (number)<br>Time (days)   | 3<br>27   | Pa<br>DT  |
| Cost (% of income per capita)<br>Reliability of supply and transparency of tariffs index (0–8)   | 1.4<br>8  | Pa<br>Tir   |
| <ul> <li>Registering property (rank)</li> </ul>  | 55  | To<br>Po  |
| DTF score for registering property (0-100)   | 73.54   | 10  |
| Procedures (number)<br>Time (days)   | 5<br>27.5   |   |
| Cost (% of property value)<br>Quality of land administration index (0–30)  | 7.7<br>27.5   |   |
| HUNGARY<br>Ease of doing business rank (1–190)   | 48  | 0<br>0\   |
| Starting a business (rank)   | <b>40</b><br>79   | Ge  |
| DTF score for starting a business (0–100)  | 87.60<br>6  | DT  |
| Procedures (number)<br>Time (days)   | 7   | De  |
| Cost (% of income per capita)<br>Minimum capital (% of income per capita)  | 5.4<br>43.8   | Cr<br>Cr  |
| Dealing with construction permits (rank)<br>DTF score for dealing with construction permits (0–100)  | 90<br>67.93   | Pr<br>DT  |
| Procedures (number)  | 20  | Ex  |
| Time (days)<br>Cost (% of warehouse value)   | 205.5<br>0.6  | Ex<br>Ea  |
| Building quality control index (0–15)  | 13.0  | Ex<br>Ex  |
| Getting electricity (rank)<br>DTF score for getting electricity (0–100)  | 110<br>63.26  | Ex  |
| Procedures (number)<br>Time (days)   | 5   | Pa  |
|  | 257   |   |
| Cost (% of income per capita)<br>Reliability of supply and transparency of tariffs index (0–8)   | 257<br>90.3<br>7  | DT<br>Pa<br>Tir   |
| Cost (% of income per capita)  | 90.3  | Pa  |
| Cost (% of income per capita)<br>Reliability of supply and transparency of tariffs index (0–8)   | 90.3<br>7   | Pa<br>Tir<br>To   |
| Cost (% of income per capita)<br>Reliability of supply and transparency of tariffs index (0–8)<br>Registering property (rank)<br>DTF score for registering property (0–100)<br>Procedures (number)<br>Time (days)  | 90.3<br>7<br>29<br>80.09<br>4<br>17.5   | Pa<br>Tir<br>To   |
| Cost (% of income per capita)<br>Reliability of supply and transparency of tariffs index (0–8)<br><b>Registering property</b> (rank)<br>DTF score for registering property (0–100)<br>Procedures (number)<br>Time (days)<br>Cost (% of property value)<br>Quality of land administration index (0–30)  | 90.3<br>7<br>29<br>80.09<br>4   | Pa<br>Tir<br>To<br>Po   |
| Cost (% of income per capita)<br>Reliability of supply and transparency of tariffs index (0–8)<br><b>Registering property</b> (rank)<br>DTF score for registering property (0–100)<br>Procedures (number)<br>Time (days)<br>Cost (% of property value)   | 90.3<br>7<br>29<br>80.09<br>4<br>17.5<br>5.0  | Pa<br>Tir<br>To   |
| Cost (% of income per capita)<br>Reliability of supply and transparency of tariffs index (0–8)<br><b>Registering property</b> (rank)<br><b>DTF score for registering property (0–100)</b><br>Procedures (number)<br>Time (days)<br>Cost (% of property value)<br>Quality of land administration index (0–30)<br><b>ICELAND</b><br>Ease of doing business rank (1–190)<br>Starting a business (rank)  | 90.3<br>7<br>29<br>80.09<br>4<br>17.5<br>5.0<br>26.0<br>26.0<br>23<br>55  | Pa<br>Tir<br>To<br>Po<br>O<br>O<br>G  |
| Cost (% of income per capita)<br>Reliability of supply and transparency of tariffs index (0–8)<br><b>Registering property</b> (rank)<br>DTF score for registering property (0–100)<br>Procedures (number)<br>Time (days)<br>Cost (% of property value)<br>Quality of land administration index (0–30)<br><b>ICELAND</b><br>Ease of doing business rank (1–190)   | 90.3<br>7<br>80.09<br>4<br>17.5<br>5.0<br>26.0<br>26.0<br>23<br>55<br>90.71<br>5  | Pa<br>Tir<br>To<br>Po<br>O  |
| Cost (% of income per capita)<br>Reliability of supply and transparency of tariffs index (0–8)<br><b>Registering property</b> (rank)<br>DTF score for registering property (0–100)<br>Procedures (number)<br>Time (days)<br>Cost (% of property value)<br>Quality of land administration index (0–30)<br><b>ICELAND</b><br>Ease of doing business rank (1–190)<br><b>Starting a business</b> (rank)<br>DTF score for starting a business (0–100)<br>Procedures (number)<br>Time (days)   | 90.3<br>7<br>80.09<br>4<br>17.5<br>5.0<br>26.0<br>23<br>23<br>55<br>90.71   | Pa<br>Tir<br>To<br>Po<br>O<br>O<br>O<br>O   |
| Cost (% of income per capita)<br>Reliability of supply and transparency of tariffs index (0–8)<br><b>Registering property</b> (rank)<br>DTF score for registering property (0–100)<br>Procedures (number)<br>Time (days)<br>Cost (% of property value)<br>Quality of land administration index (0–30)<br><b>ICELAND</b><br>Ease of doing business rank (1–190)<br>Starting a business (rank)<br>DTF score for starting a business (0–100)<br>Procedures (number)   | 90.3<br>7<br>29<br>80.09<br>4<br>17.5<br>5.0<br>26.0<br>26.0<br>23<br>55<br>90.71<br>5<br>11.5  | Pa<br>Tir<br>To<br>Po<br>O<br>O<br>O<br>O<br>Str<br>De  |
| Cost (% of income per capita)<br>Reliability of supply and transparency of tariffs index (0–8)<br><b>Registering property</b> (rank)<br>DTF score for registering property (0–100)<br>Procedures (number)<br>Time (days)<br>Cost (% of property value)<br>Quality of land administration index (0–30)<br><b>ICELAND</b><br><b>Ease of doing business rank (1–190)</b><br><b>Starting a business (rank)</b><br>DTF score for starting a business (0–100)<br>Procedures (number)<br>Time (days)<br>Cost (% of income per capita)<br>Minimum capital (% of income per capita)<br>Dealing with construction permits (rank)   | 90.3<br>7<br>29<br>80.09<br>4<br>17.5<br>5.0<br>26.0<br>26.0<br>26.0<br>26.0<br>5<br>5<br>90.71<br>5<br>11.5<br>1.8<br>6.8<br>64  | Pa<br>Tir<br>To<br>Po<br>O<br>O<br>O<br>O<br>O<br>O<br>O<br>O<br>O<br>O<br>O<br>O<br>O<br>O<br>O<br>O<br>O<br>O |
| Cost (% of income per capita)<br>Reliability of supply and transparency of tariffs index (0–8)<br><b>Registering property</b> (rank)<br>DTF score for registering property (0–100)<br>Procedures (number)<br>Time (days)<br>Cost (% of property value)<br>Quality of land administration index (0–30)<br><b>ICELAND</b><br>Ease of doing business rank (1–190)<br><b>Starting a business</b> (rank)<br>DTF score for starting a business (0–100)<br>Procedures (number)<br>Time (days)<br>Cost (% of income per capita)<br>Minimum capital (% of income per capita)<br>DEF score for dealing with construction permits (rank)<br>DTF score for dealing with construction permits (0–100)<br>Procedures (number)  | 90.3<br>7<br>29<br>80.09<br>4<br>17.5<br>5.0<br>26.0<br><b>23</b><br><b>55</b><br>90.71<br>5<br>11.5<br>1.8<br>6.8<br>6.8<br>6.4<br>71.72<br>17   | Pa<br>Tir<br>To<br>Po<br>O<br>O<br>O<br>O<br>O<br>O<br>O<br>O<br>O<br>O<br>O<br>O<br>O<br>O<br>O<br>O<br>O<br>O |
| Cost (% of income per capita)<br>Reliability of supply and transparency of tariffs index (0–8)<br>Registering property (rank)<br>DTF score for registering property (0–100)<br>Procedures (number)<br>Time (days)<br>Cost (% of property value)<br>Quality of land administration index (0–30)<br>ICELAND<br>Ease of doing business rank (1–190)<br>Starting a business (rank)<br>DTF score for starting a business (0–100)<br>Procedures (number)<br>Time (days)<br>Cost (% of income per capita)<br>Minimum capital (% of income per capita)<br>DE score for dealing with construction permits (0–100)<br>Procedures (number)<br>Time (days)<br>Cost (% of warehouse value)  | 90.3<br>7<br>29<br>80.09<br>4<br>17.5<br>5.0<br>26.0<br>23<br>55<br>90.71<br>5<br>11.5<br>1.8<br>6.8<br>64<br>71.72<br>17<br>8<br>4<br>0.3  | Pa<br>Tir<br>To<br>Po<br>O<br>O<br>O<br>O<br>O<br>O<br>O<br>O<br>O<br>O<br>O<br>O<br>O<br>O<br>O<br>O<br>O<br>O |
| Cost (% of income per capita)<br>Reliability of supply and transparency of tariffs index (0–8)<br><b>Registering property</b> (rank)<br>DTF score for registering property (0–100)<br>Procedures (number)<br>Time (days)<br>Cost (% of property value)<br>Quality of land administration index (0–30)<br><b>ICELAND</b><br>Ease of doing business rank (1–190)<br><b>Starting a business</b> (rank)<br>DTF score for starting a business (0–100)<br>Procedures (number)<br>Time (days)<br>Cost (% of income per capita)<br>Minimum capital (% of income per capita)<br>Dealing with construction permits (vank)<br>DTF score for dealing with construction permits (0–100)<br>Procedures (number)<br>Time (days)<br>Cost (% of warehouse value)<br>Building quality control index (0–15)   | 90.3<br>7<br>80.09<br>4<br>17.5<br>5.0<br>26.0<br>23<br>55<br>90.71<br>5<br>11.5<br>1.8<br>6.8<br>64<br>71.72<br>17<br>84<br>0.3<br>8.0   | Pa<br>Tir<br>To<br>Po<br>O<br>O<br>O<br>O<br>O<br>O<br>O<br>O<br>O<br>O<br>O<br>O<br>O<br>O<br>O<br>O<br>O<br>O |
| Cost (% of income per capita)<br>Reliability of supply and transparency of tariffs index (0–8)<br><b>Registering property</b> (rank)<br>DTF score for registering property (0–100)<br>Procedures (number)<br>Time (days)<br>Cost (% of property value)<br>Quality of land administration index (0–30)<br><b>ICELAND</b><br><b>Ease of doing business rank (1–190)</b><br><b>Starting a business (rank)</b><br>DTF score for starting a business (0–100)<br>Procedures (number)<br>Time (days)<br>Cost (% of income per capita)<br>Minimum capital (% of income per capita)<br><b>Dealing with construction permits</b> (rank)<br>DTF score for dealing with construction permits (0–100)<br>Procedures (number)<br>Time (days)<br>Cost (% of warehouse value)  | 90.3<br>7<br>29<br>80.09<br>4<br>17.5<br>5.0<br>26.0<br>23<br>55<br>90.71<br>5<br>11.5<br>1.8<br>6.8<br>64<br>71.72<br>17<br>8<br>4<br>0.3  | Pa<br>Tir<br>To<br>Po<br>O<br>O<br>O<br>O<br>O<br>O<br>O<br>O<br>O<br>O<br>O<br>O<br>O<br>O<br>O<br>O<br>O<br>O |
| Cost (% of income per capita)<br>Reliability of supply and transparency of tariffs index (0–8)<br><b>Registering property</b> (rank)<br>DTF score for registering property (0–100)<br>Procedures (number)<br>Time (days)<br>Cost (% of property value)<br>Quality of land administration index (0–30)<br><b>ICELAND</b><br>Ease of doing business rank (1–190)<br><b>Starting a business</b> (rank)<br>DTF score for starting a business (0–100)<br>Procedures (number)<br>Time (days)<br>Cost (% of income per capita)<br>Minimum capital (% of income per capita)<br>Dealing with construction permits (rank)<br>DTF score for dealing with construction permits (0–100)<br>Procedures (number)<br>Time (days)<br>Cost (% of warehouse value)<br>Building quality control index (0–15)<br><b>Getting electricity</b> (rank)<br>DTF score for getting electricity (0–100)<br>Procedures (number)  | 90.3<br>7<br>29<br>80.09<br>4<br>17.5<br>5.0<br>26.0<br>23<br>55<br>90.71<br>5<br>11.5<br>1.8<br>6.8<br>64<br>71.72<br>17<br>8<br>4<br>0.3<br>8.0<br>11   | Pa<br>Tir<br>To<br>Po<br>O<br>O<br>O<br>O<br>O<br>O<br>O<br>O<br>O<br>O<br>O<br>O<br>O<br>O<br>O<br>O<br>O<br>O |
| Cost (% of income per capita)<br>Reliability of supply and transparency of tariffs index (0–8)<br><b>Registering property</b> (rank)<br>DTF score for registering property (0–100)<br>Procedures (number)<br>Time (days)<br>Cost (% of property value)<br>Quality of land administration index (0–30)<br><b>ICELAND</b><br><b>Ease of doing business rank (1–190)</b><br><b>Starting a business (nank)</b><br>DTF score for starting a business (0–100)<br>Procedures (number)<br>Time (days)<br>Cost (% of income per capita)<br>Minimum capital (% of income per capita)<br>DTF score for dealing with construction permits (0–100)<br>Procedures (number)<br>Time (days)<br>Cost (% of warehouse value)<br>Building quality control index (0–15)<br><b>Getting electricity</b> (rank)<br>DTF score for getting electricity (0–100)  | 90.3<br>7<br>80.09<br>4<br>17.5<br>5.0<br>26.0<br>23<br>55<br>90.71<br>5<br>11.5<br>1.8<br>6.8<br>64<br>71.72<br>17<br>84<br>0.3<br>8.0<br>90.24<br>4   | Pa<br>Tir<br>To<br>Po<br>O<br>O<br>O<br>O<br>O<br>O<br>O<br>O<br>O<br>O<br>O<br>O<br>O<br>O<br>O<br>O<br>O<br>O |
| Cost (% of income per capita)<br>Reliability of supply and transparency of tariffs index (0–8)<br><b>Registering property</b> (rank)<br>DTF score for registering property (0–100)<br>Procedures (number)<br>Time (days)<br>Cost (% of property value)<br>Quality of land administration index (0–30)<br><b>ICELAND</b><br>Ease of doing business rank (1–190)<br>Starting a business (rank)<br>DTF score for starting a business (0–100)<br>Procedures (number)<br>Time (days)<br>Cost (% of income per capita)<br>Minimum capital (% of income per capita)<br>DE acting a business (rank)<br>DTF score for dealing with construction permits (0–100)<br>Procedures (number)<br>Time (days)<br>Cost (% of warehouse value)<br>Building quality control index (0–15)<br><b>Getting electricity</b> (rank)<br>DTF score for getting electricity (0–100)<br>Procedures (number)<br>Time (days)<br>Cost (% of income per capita)<br>Reliability of supply and transparency of tariffs index (0–8)<br><b>Registering property</b> (rank)   | 90.3<br>7<br>29<br>80.09<br>4<br>17.5<br>5.0<br>26.0<br>23<br>5<br>5<br>5<br>1.5<br>1.8<br>6.8<br>64<br>71.72<br>17<br>8<br>4.0<br>3<br>8.0<br>11<br>92.24<br>4<br>2<br>2.9.4<br>7<br>15                        | Pa<br>Tir<br>Po<br>O<br>O<br>O<br>O<br>O<br>O<br>O<br>O<br>O<br>O<br>O<br>O<br>O<br>O<br>O<br>O<br>O<br>O       |
| Cost (% of income per capita)<br>Reliability of supply and transparency of tariffs index (0–8)<br><b>Registering property (rank)</b><br>DTF score for registering property (0–100)<br>Procedures (number)<br>Time (days)<br>Cost (% of property value)<br>Quality of land administration index (0–30)<br><b>ICELAND</b><br><b>Ease of doing business rank (1–190)</b><br><b>Starting a business (rank)</b><br>DTF score for starting a business (0–100)<br>Procedures (number)<br>Time (days)<br>Cost (% of income per capita)<br>Minimum capital (% of income per capita)<br>Dealing with construction permits (rank)<br>DTF score for dealing with construction permits (0–100)<br>Procedures (number)<br>Time (days)<br>Cost (% of warehouse value)<br>Building quality control index (0–15)<br><b>Getting electricity (rank)</b><br>DTF score for getting electricity (0–100)<br>Procedures (number)<br>Time (days)<br>Cost (% of income per capita)<br>Registering property (rank)<br>DTF score for registering property (0–100)<br>Procedures (number)   | 90.3<br>7<br>80.09<br>4<br>17.5<br>5.0<br>26.0<br>23<br>55<br>90.71<br>5<br>11.5<br>5<br>1.8<br>6.8<br>64<br>71.72<br>17<br>84<br>0.3<br>8.0<br>91<br>1<br>92.24<br>4<br>22<br>9.4<br>7<br>7<br>8<br>8.661<br>3 | Pa<br>Tir<br>To<br>Po<br>O<br>O<br>O<br>O<br>O<br>O<br>O<br>O<br>O<br>O<br>O<br>O<br>O<br>O<br>O<br>O<br>O<br>O |
| Cost (% of income per capita)<br>Reliability of supply and transparency of tariffs index (0–8)<br><b>Registering property</b> (rank)<br>DTF score for registering property (0–100)<br>Procedures (number)<br>Time (days)<br>Cost (% of property value)<br>Quality of land administration index (0–30)<br><b>ICELAND</b><br>Ease of doing business rank (1–190)<br><b>Starting a business</b> (rank)<br>DTF score for starting a business (0–100)<br>Procedures (number)<br>Time (days)<br>Cost (% of income per capita)<br>Minimum capital (% of income per capita)<br>Dealing with construction permits (vank)<br>DTF score for dealing with construction permits (0–100)<br>Procedures (number)<br>Time (days)<br>Cost (% of warehouse value)<br>Building quality control index (0–15)<br><b>Getting electricity</b> (rank)<br>DTF score for getting electricity (0–100)<br>Procedures (number)<br>Time (days)<br>Cost (% of income per capita)<br><b>Registering property</b> (rank)<br>DTF score for getting electricity (0–100)<br>Procedures (number)<br>Time (days)<br>Cost (% of income per capita)<br>Reliability of supply and transparency of tariffs index (0–8)<br><b>Registering property</b> (rank)<br>DTF score for registering property (0–100) | 90.3<br>7<br>80.09<br>4<br>17.5<br>5.0<br>26.0<br>23<br>55<br>90.71<br>5<br>11.5<br>5<br>11.5<br>1.8<br>6.8<br>64<br>71.72<br>17<br>84<br>0.3<br>8.0<br>911<br>92.24<br>4<br>22<br>92.4<br>7<br>15<br>86.61     | Pa<br>Tir<br>To<br>Po<br>O<br>O<br>O<br>O<br>O<br>O<br>O<br>O<br>O<br>O<br>O<br>O<br>O<br>O<br>O<br>O<br>O<br>O |

|   | 🗸 Reform making  | it e   |
|---|------------------|--------|
| East Asia & Pacific<br>Overall distance to frontier (DTF) score (0-                       | -100) 83.44      | 4      |
| Getting credit (rank)   | 29               | 9      |
| DTF score for getting credit (0–100)  | 75.00            |        |
| Strength of legal rights index (0–12)<br>Depth of credit information index (0–8)          |                  | B<br>7 |
| Credit bureau coverage (% of adults)  | 100.0            | D      |
| Credit registry coverage (% of adults)  | 0.0              | 0      |
| Protecting minority investors (rank)  |                  | 9      |
| DTF score for protecting minority investors (0–<br>Extent of disclosure index (0–10)      | 100) 76.61<br>10 |        |
| Extent of director liability index (0–10)   |                  | B      |
| Ease of shareholder suits index (0–10)  |                  | 9      |
| Extent of shareholder rights index (0–10)<br>Extent of ownership and control index (0–10) |                  | 7<br>4 |
| Extent of corporate transparency index (0–10)   |                  | B      |
| Paying taxes (rank)   |                  | 3      |
| DTF score for paying taxes (0–100)  | 98.82            |        |
| Payments (number per year)<br>Time (hours per year)                                       | 72               | 3      |
| Total tax and contribution rate (% of profit)   | 22.9             |        |
| Postfiling index (0–100)  | 98.8             | 5      |
|   |                  |        |
|   |                  |        |
|   |                  |        |
| OECD high income  |                  |        |
| Overall distance to frontier (DTF) score (0-  | -100) 72.39      | 9      |
| Getting credit (rank)<br>DTF score for getting credit (0–100)                             | 29               |        |
| Strength of legal rights index (0–12)   | 10               |        |
| Depth of credit information index (0-8)   |                  | 5      |
| Credit bureau coverage (% of adults)<br>Credit registry coverage (% of adults)            | 89.8<br>0.0      |        |
| Credit registry coverage (% of addits)  | 0.0              | J      |
| Protecting minority investors (rank)  | 108              |        |
| DTF score for protecting minority investors (0–<br>Extent of disclosure index (0–10)      |                  | 2      |
| Extent of director liability index (0–10)   |                  | 4      |
| Ease of shareholder suits index (0-10)  |                  | 6      |
| Extent of shareholder rights index (0–10)<br>Extent of ownership and control index (0–10) |                  | 6<br>5 |
| Extent of corporate transparency index (0–10)   |                  | 7      |
| Paying taxes (rank)   | 93               | 3      |
| DTF score for paying taxes (0–100)  | 71.49            |        |
| Payments (number per year)<br>Time (hours per year)                                       | 1<br>27:         |        |
| Total tax and contribution rate (% of profit)   | 46.5             |        |
| Postfiling index (0–100)  | 63.94            | 4      |
|   |                  |        |
|   |                  |        |
|   |                  |        |
| OECD high income  | 400) 70.54       | 0      |
| Overall distance to frontier (DTF) score (0   |                  |        |
| Getting credit (rank)<br>DTF score for getting credit (0–100)                             | 68<br>60.00      | -      |
| Strength of legal rights index (0–12)   |                  | 5      |
| Depth of credit information index (0–8)   |                  | 7      |
| Credit bureau coverage (% of adults)<br>Credit registry coverage (% of adults)            | 100.0<br>0.0     |        |
|   | 20               | n      |
| Protecting minority investors (rank)<br>DTF score for protecting minority investors (0–   | 29<br>100) 68.33 |        |
| Extent of disclosure index (0-10)   | 1                | 7      |
| Extent of director liability index (0–10)<br>Ease of shareholder suits index (0–10)       |                  | 5<br>B |
| Extent of shareholder rights index (0–10)   |                  | 5      |
| Extent of ownership and control index (0-10)  | :                | 7      |
| Extent of corporate transparency index (0–10)   | 8                | 8      |
| Paying taxes (rank)   | 33               |        |
| DTF score for paying taxes (0–100)<br>Payments (number per year)                          | 84.54<br>2       |        |
| Time (hours per year)   | 140              | D      |
| Total tax and contribution rate (% of profit)   | 29.7             |        |
| Postfiling index (0–100)  | 87.20            | J      |

| 00) | 83.44         | GNI per capita (US\$)<br>Population  | 43,240<br>7,346,700 |
|-----|---------------|--|---------------------|
|     | 29            | Trading across borders (rank)  | 3                   |
|     | 75.00<br>8    | DTF score for trading across borders (0–100)<br>Time to export                       | 93.56               |
|     | 7             | Documentary compliance (hours)   |                     |
|     | 100.0<br>0.0  | Border compliance (hours)<br>Cost to export  | 1                   |
|     |               | Documentary compliance (US\$)  | 57                  |
| ))  | 9<br>76.67    | Border compliance (US\$)<br>Time to import   | (                   |
| ,   | 10            | Documentary compliance (hours)   |                     |
|     | 8<br>9        | Border compliance (hours)<br>Cost to import  | 19                  |
|     | 7             | Documentary compliance (US\$)  | 57                  |
|     | 4<br>8        | Border compliance (US\$)   | 266                 |
|     | 3             | Enforcing contracts (rank)   | 28<br>69.13         |
|     | 98.82         | DTF score for enforcing contracts (0–100)<br>Time (days)                             | 385                 |
|     | 3<br>72       | Cost (% of claim)<br>Quality of judicial processes index (0–18)                      | 23.6<br>10.0        |
|     | 22.9          |  |                     |
|     | 98.85         | Resolving insolvency (rank)  | 43<br>65.69         |
|     |               | DTF score for resolving insolvency (0–100)<br>Time (years)                           | 0.00                |
|     |               | Cost (% of estate)<br>Recovery rate (cents on the dollar)                            | 5.0<br>87.2         |
|     |               | Strength of insolvency framework index (0–16)  | 6.0                 |
|     |               | GNI per capita (US\$)  | 12,57(              |
| 00) | 72.39         | Population   | 9,817,958           |
|     | 29<br>75.00   | Trading across borders (rank)<br>DTF score for trading across borders (0–100)        | 100.00              |
|     | 10            | Time to export   |                     |
|     | 5<br>89.8     | Documentary compliance (hours)<br>Border compliance (hours)                          |                     |
|     | 0.0           | Cost to export   |                     |
|     | 108           | Documentary compliance (US\$)<br>Border compliance (US\$)                            | (                   |
| ))  | 50.00         | Time to import   |                     |
|     | 2<br>4        | Documentary compliance (hours)<br>Border compliance (hours)                          |                     |
|     | 6<br>6        | Cost to import   | (                   |
|     | 5             | Documentary compliance (US\$)<br>Border compliance (US\$)                            | (                   |
|     | 7             | <ul> <li>Enforcing contracts (rank)</li> </ul>                                       | 13                  |
|     | 93            | DTF score for enforcing contracts (0–100)  | 73.75               |
|     | 71.49         | Time (days)<br>Cost (% of claim)   | 605<br>15.0         |
|     | 277           | Quality of judicial processes index (0-18)   | 14.0                |
|     | 46.5<br>63.94 | Resolving insolvency (rank)  | 62                  |
|     |               | DTF score for resolving insolvency (0–100)<br>Time (years)                           | 54.75<br>2.0        |
|     |               | Cost (% of estate)   | 14.5                |
|     |               | Recovery rate (cents on the dollar)<br>Strength of insolvency framework index (0–16) | 43.1<br>10.0        |
|     |               | GNI per capita (US\$)  | 56,990              |
| 00) | 78.50         | Population   | 334,252             |
|     | 68            | Trading across borders (rank)  | 69                  |
|     | 60.00<br>5    | DTF score for trading across borders (0–100)<br>Time to export                       | 80.23               |
|     | 7             | Documentary compliance (hours)   |                     |
|     | 100.0<br>0.0  | Border compliance (hours)<br>Cost to export  | 36                  |
|     | 29            | Documentary compliance (US\$)  | 40<br>655           |
| D)  | 68.33         | Border compliance (US\$)<br>Time to import   |                     |
|     | 7<br>5        | Documentary compliance (hours)<br>Border compliance (hours)                          | 24                  |
|     | 8             | Cost to import   |                     |
|     | 6<br>7        | Documentary compliance (US\$)<br>Border compliance (US\$)                            | (<br>655            |
|     | 8             | •  |                     |
|     | 33            | Enforcing contracts (rank)<br>DTF score for enforcing contracts (0–100)              | 29<br>69.10         |
|     | 84.54         | Time (days)  | 41                  |
|     | 21<br>140     | Cost (% of claim)<br>Quality of judicial processes index (0–18)                      | 9.0<br>7.5          |
|     | 29.7          |  | 13                  |
|     | 87.20         | Resolving insolvency (rank)  |                     |
|     |               | DTF score for resolving insolvency (0–100)   | 81.44               |
|     |               | DTF score for resolving insolvency (U=100)<br>Time (years)<br>Cost (% of estate)     | 81.44<br>1.(<br>3.5 |

| INDIA  |               |   | South Asia  |               | GNI per capita                             | (US\$)                               | 1,680         |
|--|---------------|---|---|---------------|--|--------------------------------------|---------------|
| Ease of doing business rank (1–190)  | 100           |   | Overall distance to frontier (DTF) score (0–100)  | 60.76         | Population                                 |                                      | 1,324,171,354 |
| Starting a business (rank)   | 156           | ~ | Getting credit (rank)   | 29            | <ul> <li>Trading across bo</li> </ul>      |                                      | 146           |
| DTF score for starting a business (0–100)                                      | 75.40         |   | DTF score for getting credit (0–100)  | 75.00         |  | g across borders (0–100)             | 58.56         |
| Procedures (number)<br>Time (days)   | 11.5<br>29.8  |   | Strength of legal rights index (0–12)<br>Depth of credit information index (0–8)              | 8<br>7        | Time to export<br>Documentary comp         | liance (hours)                       | 38.4          |
| Cost (% of income per capita)  | 14.8          |   | Credit bureau coverage (% of adults)  | 43.5          | Border compliance                          |                                      | 106.1         |
| Minimum capital (% of income per capita)                                       | 0.0           |   | Credit registry coverage (% of adults)  | 0.0           | Cost to export<br>Documentary comp         | liance (LIC¢)                        | 91.9          |
| Dealing with construction permits (rank)                                       | 181           | ~ | Protecting minority investors (rank)  | 4             | Border compliance                          |                                      | 382.4         |
| DTF score for dealing with construction permits (0-100)                        | 38.80         |   | DTF score for protecting minority investors (0-100)   | 80.00         | Time to import                             |                                      |               |
| Procedures (number)<br>Time (days)   | 30.1<br>143.9 |   | Extent of disclosure index (0–10)<br>Extent of director liability index (0–10)                | 8<br>7        | Documentary comp<br>Border compliance      |                                      | 61.3<br>264.5 |
| Cost (% of warehouse value)  | 23.2          |   | Ease of shareholder suits index (0–10)  | 7             | Cost to import                             | (10013)                              | 204.5         |
| Building quality control index (0-15)  | 11.5          |   | Extent of shareholder rights index (0–10)   | 10            | Documentary comp                           |                                      | 134.8         |
| Getting electricity (rank)   | 29            |   | Extent of ownership and control index (0–10)<br>Extent of corporate transparency index (0–10) | 8<br>8        | Border compliance                          | (US\$)                               | 543.2         |
| DTF score for getting electricity (0-100)                                      | 85.21         |   |   |               | <ul> <li>Enforcing contract</li> </ul>     |                                      | 164           |
| Procedures (number)<br>Time (days)   | 5<br>45.9     | ~ | Paying taxes (rank)<br>DTF score for paying taxes (0–100)                                     | 119<br>66.06  | DTF score for enfore<br>Time (days)        | cing contracts (0–100)               | 40.76         |
| Cost (% of income per capita)  | 96.7          |   | Payments (number per year)  | 13            | Cost (% of claim)                          |                                      | 31.0          |
| Reliability of supply and transparency of tariffs index (0-8)                  | 7             |   | Time (hours per year)   | 214           | Quality of judicial p                      | rocesses index (0–18)                | 10.3          |
| Registering property (rank)  | 154           |   | Total tax and contribution rate (% of profit)<br>Postfiling index (0–100)                     | 55.3<br>49.31 | <ul> <li>Resolving insolve</li> </ul>      | ency (rank)                          | 103           |
| DTF score for registering property (0–100)                                     | 47.08         |   | rostining index (o roo)   | 15151         |  | ing insolvency (0–100)               | 40.75         |
| Procedures (number)  | 8             |   |   |               | Time (years)                               |                                      | 4.3           |
| Time (days)<br>Cost (% of property value)                                      | 53<br>8.4     |   |   |               | Cost (% of estate)<br>Recovery rate (cents | on the dollar)                       | 9.0<br>26.4   |
| Quality of land administration index (0–30)                                    | 8.2           |   |   |               |  | cy framework index (0–16)            | 8.5           |
| INDONESIA  |               |   | East Asia & Pacific   |               | GNI per capita                             | (US\$)                               | 3,400         |
| Ease of doing business rank (1–190)  | 72            |   | Overall distance to frontier (DTF) score (0–100)  | 66.47         | Population                                 |                                      | 261,115,456   |
| Starting a business (rank)   | 144           | V | Getting credit (rank)   | 55            | <ul> <li>Trading across bo</li> </ul>      |                                      | 112           |
| DTF score for starting a business (0–100)<br>Procedures (number)               | 77.93         |   | DTF score for getting credit (0–100)  | 65.00         |  | g across borders (0–100)             | 66.59         |
| Time (days)  | 11.2<br>23.1  |   | Strength of legal rights index (0–12)<br>Depth of credit information index (0–8)              | 6<br>7        | Time to export<br>Documentary comp         | liance (hours)                       | 61.3          |
| Cost (% of income per capita)  | 10.9          |   | Credit bureau coverage (% of adults)  | 18.3          | Border compliance                          |                                      | 53.3          |
| Minimum capital (% of income per capita)                                       | 0.0           |   | Credit registry coverage (% of adults)  | 55.3          | Cost to export<br>Documentary comp         | lianco (US\$)                        | 138.8         |
| Dealing with construction permits (rank)                                       | 108           | ~ | Protecting minority investors (rank)  | 43            | Border compliance                          |                                      | 253.7         |
| DTF score for dealing with construction permits (0-100)                        | 66.08         |   | DTF score for protecting minority investors (0-100)   | 63.33         | Time to import                             |                                      |               |
| Procedures (number)<br>Time (days)   | 17<br>200.2   |   | Extent of disclosure index (0–10)<br>Extent of director liability index (0–10)                | 10<br>5       | Documentary comp<br>Border compliance      | liance (hours)<br>(hours)            | 119.2<br>99.4 |
| Cost (% of warehouse value)  | 4.8           |   | Ease of shareholder suits index (0–10)  | 2             | Cost to import                             |                                      | 55.           |
| Building quality control index (0–15)  | 13.0          |   | Extent of shareholder rights index (0–10)   | 7<br>7        | Documentary comp                           |                                      | 164.4         |
| Getting electricity (rank)   | 38            |   | Extent of ownership and control index (0–10)<br>Extent of corporate transparency index (0–10) | 7             | Border compliance                          | (US\$)                               | 382.6         |
| DTF score for getting electricity (0-100)                                      | 83.87         |   |   |               | Enforcing contra                           |                                      | 145           |
| Procedures (number)<br>Time (days)   | 4<br>34       | ~ | Paying taxes (rank)<br>DTF score for paying taxes (0–100)                                     | 114<br>68.04  | DIF score for enfore<br>Time (days)        | cing contracts (0–100)               | 47.23<br>403  |
| Cost (% of income per capita)  | 276.1         |   | Payments (number per year)  | 43            | Cost (% of claim)                          |                                      | 70.3          |
| Reliability of supply and transparency of tariffs index (0-8)                  | 5             |   | Time (hours per year)<br>Total tax and contribution rate (% of profit)                        | 207.5<br>30.0 | Quality of judicial p                      | rocesses index (0–18)                | 7.9           |
| Registering property (rank)  | 106           |   | Postfiling index (0–100)  | 68.82         | Resolving insolve                          | ency (rank)                          | 38            |
| DTF score for registering property (0-100)                                     | 59.01         |   |   |               |  | ing insolvency (0–100)               | 67.61         |
| Procedures (number)<br>Time (days)   | 5<br>27.6     |   |   |               | Time (years)<br>Cost (% of estate)         |                                      | 1.1<br>21.6   |
| Cost (% of property value)   | 8.3           |   |   |               | Recovery rate (cents                       |                                      | 64.7          |
| Quality of land administration index (0–30)                                    | 11.3          |   |   |               | Strength of insolver                       | ncy framework index (0–16)           | 10.5          |
| IRAN, ISLAMIC REP.   |               |   | Middle East & North Africa  |               | GNI per capita                             | (US\$)                               | 4,683         |
| Ease of doing business rank (1–190)  | 124           |   | Overall distance to frontier (DTF) score (0–100)  | 56.48         | Population                                 |                                      | 80,277,428    |
| Starting a business (rank)<br>DTF score for starting a business (0–100)        | 97            | V | Getting credit (rank)<br>DTF score for getting credit (0–100)                                 | 90            | Trading across bo                          |                                      | 166           |
| Procedures (number)  | 85.16<br>8.5  |   | Strength of legal rights index (0–10)   | 50.00<br>2    | Time to export                             | g across borders (0–100)             | 46.11         |
| Time (days)  | 15            |   | Depth of credit information index (0-8)   | 8             | Documentary comp                           |                                      | 120           |
| Cost (% of income per capita)<br>Minimum capital (% of income per capita)      | 1.4<br>0.0    |   | Credit bureau coverage (% of adults)<br>Credit registry coverage (% of adults)                | 55.8<br>54.7  | Border compliance<br>Cost to export        | (hours)                              | 101           |
| Minimum capital ( % of income per capita)                                      | 0.0           |   | Credit registry coverage ( /o or addits)  | J4.7          | Documentary comp                           | liance (US\$)                        | 125           |
| Dealing with construction permits (rank)                                       | 25            |   | Protecting minority investors (rank)  | 170           | Border compliance                          | (US\$)                               | 565           |
| DTF score for dealing with construction permits (0–100)<br>Procedures (number) | 78.07<br>15   |   | DTF score for protecting minority investors (0–100)<br>Extent of disclosure index (0–10)      | 33.33<br>7    | Time to import<br>Documentary comp         | liance (hours)                       | 192           |
| Time (days)  | 99            |   | Extent of director liability index (0-10)   | 4             | Border compliance                          |                                      | 141           |
| Cost (% of warehouse value)  | 2.0           |   | Ease of shareholder suits index (0–10)<br>Extent of shareholder rights index (0–10)           | 1             | Cost to import                             | liener (UC¢)                         | 10            |
| Building quality control index (0–15)  | 12.5          |   | Extent of ownership and control index (0–10)  | 3<br>3        | Documentary comp<br>Border compliance      |                                      | 197<br>660    |
| Getting electricity (rank)   | 99            |   | Extent of corporate transparency index (0–10)   | 2             |  |                                      |               |
| DTF score for getting electricity (0–100)<br>Procedures (number)               | 68.43<br>6    |   | Paying taxes (rank)   | 150           | Enforcing contract                         | cts (rank)<br>cing contracts (0–100) | 80<br>59.07   |
| Time (days)  | 77            |   | DTF score for paying taxes (0-100)  | 56.57         | Time (days)                                | ang contracts (0=100)                | 59.0          |
| Cost (% of income per capita)  | 1,064.9       |   | Payments (number per year)  | 20            | Cost (% of claim)                          |                                      | 17.           |
| Reliability of supply and transparency of tariffs index (0–8)                  | 5             |   | Time (hours per year)<br>Total tax and contribution rate (% of profit)                        | 344<br>44.7   | Quality of judicial p                      | rocesses index (0–18)                | 5.0           |
| Registering property (rank)  | 87            |   | Postfiling index (0–100)  | 26.88         | Resolving insolve                          |                                      | 160           |
| DTF score for registering property (0–100)                                     | 64.16         |   |   |               |  | ing insolvency (0-100)               | 23.93         |
| Procedures (number)<br>Time (days)   | 7<br>12       |   |   |               | Time (years)<br>Cost (% of estate)         |                                      | 4.5<br>15.0   |
| Cost (% of property value)   | 5.7           |   |   |               | Recovery rate (cents                       |                                      | 15.4          |
| Quality of land administration index (0–30)                                    | 15.0          |   |   |               | Strength of insolver                       | cy framework index (0–16)            | 5.0           |

| RAQ<br>ase of doing business rank (1–190)                              | 168          | Middle East & North Africa<br>Overall distance to frontier (DTF) score (0–100)            | 44.87         | GNI per capita (US\$) Population  | 5,4<br>37,202,   |
|--|--------------|---|---------------|---|------------------|
|  |              |   |               |   |                  |
| tarting a business (rank)<br>ITF score for starting a business (0–100) | 154<br>75.87 | ✓ Getting credit (rank)<br>DTF score for getting credit (0−100)                           | 186<br>0.00   | Trading across borders (rank)<br>DTF score for trading across borders (0–100) | 25               |
| rocedures (number)   | 8.5          | Strength of legal rights index (0–10)   | 0.00          | Time to export  | 2.               |
| ime (days)   | 26.5         | Depth of credit information index (0–12)  | 0             | Documentary compliance (hours)  |                  |
| ost (% of income per capita)   | 43.3         | Credit bureau coverage (% of adults)  | 0.0           | Border compliance (hours)   |                  |
| linimum capital (% of income per capita)                               | 18.5         | Credit registry coverage (% of adults)  | 1.2           | Cost to export  |                  |
|  |              |   |               | Documentary compliance (US\$)   | 1,               |
| ealing with construction permits (rank)                                | 93           | Protecting minority investors (rank)  | 124           | Border compliance (US\$)  | 1,               |
| TF score for dealing with construction permits (0–100)                 | 67.66        | DTF score for protecting minority investors (0–100)<br>Extent of disclosure index (0–10)  | 46.67         | Time to import  |                  |
| rocedures (number)<br>me (days)  | 11<br>167    | Extent of disclosure index (0–10)<br>Extent of director liability index (0–10)            | 4<br>5        | Documentary compliance (hours)<br>Border compliance (hours)                   |                  |
| ost (% of warehouse value)   | 0.3          | Ease of shareholder suits index (0–10)  | 5             | Cost to import  |                  |
| uilding guality control index (0–15)                                   | 5.5          | Extent of shareholder rights index (0–10)   | 8             | Documentary compliance (US\$)   |                  |
| ananig quanty control mack (o 10)                                      | 5.5          | Extent of ownership and control index (0–10)  | 3             | Border compliance (US\$)  |                  |
| etting electricity (rank)  | 116          | Extent of corporate transparency index (0-10)   | 3             |   |                  |
| TF score for getting electricity (0–100)                               | 61.64        |   |               | Enforcing contracts (rank)  |                  |
| rocedures (number)   | 5            | Paying taxes (rank)   | 129           | DTF score for enforcing contracts (0–100)                                     | 4                |
| me (days)  | 51           | DTF score for paying taxes (0–100)  | 63.55         | Time (days)   |                  |
| ost (% of income per capita)   | 466.6        | Payments (number per year)  | 15            | Cost (% of claim)   |                  |
| eliability of supply and transparency of tariffs index (0–8)           | 0            | Time (hours per year)   | 312           | Quality of judicial processes index (0–18)                                    |                  |
| egistering property (rank)   | 101          | Total tax and contribution rate (% of profit)<br>Postfiling index (0–100)                 | 30.8<br>21.43 | Resolving insolvency (rank)   |                  |
|  | 59.97        | Postning index (0-100)  | 21.45         | DTF score for resolving insolvency (0–100)                                    |                  |
| IF score for registering property (0–100)                              | 59.97        |   |               |   | 00 pr            |
| rocedures (number)<br>me (days)  | 5<br>51      |   |               | Time (years)<br>Cost (% of estate)  | no pra<br>no pra |
| me (days)<br>ost (% of property value)                                 | 51           |   |               | Cost (% of estate)<br>Recovery rate (cents on the dollar)                     | no hts           |
| uality of land administration index (0–30)                             | 10.5         |   |               | Strength of insolvency framework index (0–16)                                 |                  |
| RELAND   |              | OECD high income  |               | GNI per capita (US\$)   | 52,              |
| ase of doing business rank (1–190)                                     | 17           | Overall distance to frontier (DTF) score (0–100)  | 79.51         | Population  | 4,773            |
| tarting a business (rank)  | 8            | Getting credit (rank)   | 42            | Trading across borders (rank)   |                  |
| TF score for starting a business (0–100)                               | 95.91        | DTF score for getting credit (0–100)  | 70.00         | DTF score for trading across borders (0-100)                                  | 8                |
| ocedures (number)  | 3            | Strength of legal rights index (0–12)   | 7             | Time to export  |                  |
| me (days)  | 5            | Depth of credit information index (0–8)   | 7             | Documentary compliance (hours)  |                  |
| ost (% of income per capita)   | 0.2          | Credit bureau coverage (% of adults)  | 100.0         | Border compliance (hours)   |                  |
| inimum capital (% of income per capita)                                | 0.0          | Credit registry coverage (% of adults)  | 0.0           | Cost to export  |                  |
|  |              |   |               | Documentary compliance (US\$)   |                  |
| ealing with construction permits (rank)                                | 30           | Protecting minority investors (rank)  | 10            | Border compliance (US\$)  |                  |
| TF score for dealing with construction permits (0–100)                 | 76.99        | DTF score for protecting minority investors (0–100)                                       | 75.00         | Time to import  |                  |
| rocedures (number)   | 10           | Extent of disclosure index (0–10)   | 9             | Documentary compliance (hours)  |                  |
| me (days)  | 149.5        | Extent of director liability index (0–10)   | 8             | Border compliance (hours)   |                  |
| ost (% of warehouse value)<br>uilding quality control index (0—15)     | 4.6<br>13.0  | Ease of shareholder suits index (0–10)<br>Extent of shareholder rights index (0–10)       | 9<br>7        | Cost to import<br>Documentary compliance (US\$)                               |                  |
| anang quality control lines (0=15)                                     | 0.01         | Extent of smareholder rights index (0–10)<br>Extent of ownership and control index (0–10) | 4             | Border compliance (US\$)  |                  |
| etting electricity (rank)  | 35           | Extent of corporate transparency index (0–10)   | 8             | Server compliance (054)   |                  |
| TF score for getting electricity (0–100)                               | 84.22        |   |               | Enforcing contracts (rank)  |                  |
| rocedures (number)   | 5            | Paying taxes (rank)   | 4             | DTF score for enforcing contracts (0–100)                                     | 5                |
| me (days)  | 85           | DTF score for paying taxes (0–100)  | 94.46         | Time (days)   |                  |
| ost (% of income per capita)   | 52.8         | Payments (number per year)  | 9             | Cost (% of claim)   |                  |
| eliability of supply and transparency of tariffs index (0–8)           | 8            | Time (hours per year)   | 82            | Quality of judicial processes index (0–18)                                    |                  |
|  | 40           | Total tax and contribution rate (% of profit)   | 26.0          |   |                  |
| egistering property (rank)   | 40           | Postfiling index (0–100)  | 92.93         | Resolving insolvency (rank)   | -                |
| TF score for registering property (0–100) rocedures (number)           | 76.29        |   |               | DTF score for resolving insolvency (0–100)                                    | 7                |
| me (days)  | 5<br>31.5    |   |               | Time (years)<br>Cost (% of estate)  |                  |
| ost (% of property value)  | 2.5          |   |               | Recovery rate (cents on the dollar)   |                  |
| uality of land administration index (0–30)                             | 21.0         |   |               | Strength of insolvency framework index (0–16)                                 |                  |
|  | 2110         |   |               |   |                  |
| SRAEL<br>ase of doing business rank (1–190)                            | 54           | OECD high income<br>Overall distance to frontier (DTF) score (0–100)                      | 71.42         | GNI per capita (US\$) Population  | 36,<br>8,547     |
|  |              | , , , , , ,   |               | •   | -,,              |
| arting a business (rank)<br>F score for starting a business (0–100)    | 37<br>92.30  | Getting credit (rank)<br>DTF score for getting credit (0–100)                             | 55<br>65.00   | Trading across borders (rank)<br>DTF score for trading across borders (0–100) | 8                |
| ocedures (number)  | 92.50        | Strength of legal rights index (0–12)   | 6             | Time to export  | 0                |
| me (days)  | 12           | Depth of credit information index (0–8)   | 7             | Documentary compliance (hours)  |                  |
| ost (% of income per capita)   | 3.2          | Credit bureau coverage (% of adults)  | 71.4          | Border compliance (hours)   |                  |
| inimum capital (% of income per capita)                                | 0.0          | Credit registry coverage (% of adults)  | 0.0           | Cost to export  |                  |
|  |              | 5, 5, .   |               | Documentary compliance (US\$)   |                  |
| ealing with construction permits (rank)                                | 65           | Protecting minority investors (rank)  | 16            | Border compliance (US\$)  |                  |
| F score for dealing with construction permits (0–100)                  | 71.69        | DTF score for protecting minority investors (0–100)                                       | 73.33         | Time to import  |                  |
| ocedures (number)  | 15           | Extent of disclosure index (0–10)   | 7             | Documentary compliance (hours)  |                  |
| me (days)  | 209          | Extent of director liability index (0–10)   | 9             | Border compliance (hours)   |                  |
| ost (% of warehouse value)   | 1.4          | Ease of shareholder suits index (0–10)  | 9             | Cost to import  |                  |
| uilding quality control index (0–15)                                   | 13.0         | Extent of shareholder rights index (0–10)<br>Extent of ownership and control index (0–10) | 7<br>3        | Documentary compliance (US\$)<br>Border compliance (US\$)                     |                  |
| etting electricity (rank)  | 77           | Extent of corporate transparency index (0–10)   | 9             | Source compliance (03#)   |                  |
| TF score for getting electricity (0–100)                               | 75.20        | index (or ro)   | 2             | Enforcing contracts (rank)  |                  |
| ocedures (number)  | 6            | Paying taxes (rank)   | 99            | DTF score for enforcing contracts (0–100)                                     | 5                |
| me (days)  | 102          | DTF score for paying taxes (0–100)  | 70.35         | Time (days)   |                  |
| ost (% of income per capita)   | 14.1         | Payments (number per year)  | 33            | Cost (% of claim)   |                  |
| eliability of supply and transparency of tariffs index (0–8)           | 7            | Time (hours per year)   | 235           | Quality of judicial processes index (0–18)                                    |                  |
|  |              | Total tax and contribution rate (% of profit)   | 27.0          |   |                  |
| egistering property (rank)   | 130          | Postfiling index (0–100)  | 61.36         | Resolving insolvency (rank)   | _                |
| TF score for registering property (0–100)                              | 52.84        |   |               | DTF score for resolving insolvency (0–100)                                    | 7                |
|  |              |   |               | Time (years)  |                  |
| rocedures (number)   | 6            |   |               |   |                  |
|  | 81<br>8.3    |   |               | Cost (% of estate)<br>Recovery rate (cents on the dollar)                     |                  |

✓ Reform making it easier to do business
★ Change making it more difficult to do business

|   | ITALY   | 10   | OE  |
|---|---|--|---|
|   | Ease of doing business rank (1–190)   | 46   | Ove   |
|   | Starting a business (rank)<br>DTF score for starting a business (0–100)   | 66<br>89.42  | Get<br>DTF  |
|   | Procedures (number)<br>Time (days)  | 6<br>6.5   | Stre<br>Dep   |
|   | Cost (% of income per capita)   | 13.7   | Cred  |
|   | Minimum capital (% of income per capita)  | 0.0  | Crea  |
|   | Dealing with construction permits (rank)<br>DTF score for dealing with construction permits (0–100)   | 96<br>67.26  | Pro<br>DTF  |
|   | Procedures (number)   | 12   | Exte  |
|   | Time (days)<br>Cost (% of warehouse value)  | 227.5<br>3.6   | Exte<br>Ease  |
|   | Building quality control index (0-15)   | 11.0   | Exte  |
| / | Getting electricity (rank)  | 28   | Exte<br>Exte  |
|   | DTF score for getting electricity (0–100)<br>Procedures (number)  | 85.27<br>4   | 🖌 Pay   |
|   | Time (days)   | 82   | DTF   |
|   | Cost (% of income per capita)<br>Reliability of supply and transparency of tariffs index (0–8)  | 156.5<br>7   | Payr<br>Time  |
|   |   | 22   | Tota  |
|   | Registering property (rank)<br>DTF score for registering property (0–100)   | 23<br>81.70  | Post  |
|   | Procedures (number)   | 4  |   |
|   | Time (days)<br>Cost (% of property value)   | 16<br>4.4  |   |
|   | Quality of land administration index (0–30)   | 26.5   |   |
| _ | JAMAICA<br>Ease of doing business rank (1–190)  | 70   | Lat<br>Ove  |
| / | Starting a business (rank)  | 5  | Get   |
|   | DTF score for starting a business (0–100)   | 97.30  | DTF   |
|   | Procedures (number)<br>Time (days)  | 2  | Stre<br>Dep   |
|   | Cost (% of income per capita)   | 4.8  | Cred  |
|   | Minimum capital (% of income per capita)  | 0.0  | Crea  |
|   | Dealing with construction permits (rank)<br>DTF score for dealing with construction permits (0–100)   | 98<br>67.22  | Pro<br>DTF  |
|   | Procedures (number)   | 19   | Exte  |
|   | Time (days)<br>Cost (% of warehouse value)  | 141.5<br>1.7   | Exte<br>Ease  |
|   | Building quality control index (0-15)   | 10.0   | Exte<br>Exte  |
| / | Getting electricity (rank)  | 91   | Exte  |
|   | DTF score for getting electricity (0–100)<br>Procedures (number)  | 71.11  | Pay   |
|   | Time (days)   | 95   | DTF   |
|   | Cost (% of income per capita)<br>Reliability of supply and transparency of tariffs index (0–8)  | 237.3<br>7   | Payr<br>Time  |
|   | Registering property (rank)   | 128  | Tota<br>Post  |
|   | DTF score for registering property (0–100)  | 53.70  | 1030  |
|   |   |  |   |
|   | Procedures (number)<br>Time (days)  | 8<br>18  |   |
|   | Time (days)<br>Cost (% of property value)   | 18<br>9.8  |   |
|   | Time (days)<br>Cost (% of property value)<br>Quality of land administration index (0–30)  | 18   | 05  |
|   | Time (days)<br>Cost (% of property value)   | 18<br>9.8  | OE<br>Ove   |
|   | Time (days)<br>Cost (% of property value)<br>Quality of land administration index (0–30)<br>JAPAN<br>Ease of doing business rank (1–190)<br>Starting a business (rank)  | 18<br>9.8<br>14.0  | Ove<br>Get  |
|   | Time (days)<br>Cost (% of property value)<br>Quality of land administration index (0–30)<br>JAPAN<br>Ease of doing business rank (1–190)<br>Starting a business (rank)<br>DTF score for starting a business (0–100)   | 18<br>9.8<br>14.0<br><b>34</b><br>106<br>84.37   | Ove<br>Get<br>DTF   |
|   | Time (days)<br>Cost (% of property value)<br>Quality of land administration index (0–30)<br>JAPAN<br>Ease of doing business rank (1–190)<br>Starting a business (rank)<br>DTF score for starting a business (0–100)<br>Procedures (number)<br>Time (days)   | 18<br>9.8<br>14.0<br><b>34</b><br>106<br>84.37<br>9<br>12.2  | Ove<br>Get<br>DTF<br>Stree<br>Dep   |
|   | Time (days) Cost (% of property value) Quality of land administration index (0–30) JAPAN Ease of doing business rank (1–190) Starting a business (rank) DTF score for starting a business (0–100) Procedures (number) Time (days) Cost (% of income per capita)   | 18<br>9.8<br>14.0<br><b>34</b><br>106<br><b>84.37</b><br>9   | Ove<br>Get<br>DTF<br>Stree  |
|   | Time (days)<br>Cost (% of property value)<br>Quality of land administration index (0–30)<br>JAPAN<br>Ease of doing business rank (1–190)<br>Starting a business (rank)<br>DTF score for starting a business (0–100)<br>Procedures (number)<br>Time (days)<br>Cost (% of income per capita)<br>Minimum capital (% of income per capita)  | 18<br>9.8<br>14.0<br><b>34</b><br>106<br>84.37<br>9<br>12.2<br>7.5<br>0.0  | Ove<br>Get<br>DTF<br>Stree<br>Dep<br>Cree<br>Cree   |
|   | Time (days)<br>Cost (% of property value)<br>Quality of land administration index (0-30)<br>JAPAN<br>Ease of doing business rank (1-190)<br>Starting a business (rank)<br>DTF score for starting a business (0-100)<br>Procedures (number)<br>Time (days)<br>Cost (% of income per capita)<br>Minimum capital (% of income per capita)<br>Dealing with construction permits (rank)<br>DTF score for dealing with construction permits (0-100)   | 18<br>9.8<br>14.0<br><b>34</b><br>106<br><b>84.37</b><br>9<br>12.2<br>7.5<br>0.0<br>50<br>73.36  | Ove<br>Get<br>DTF<br>Stree<br>Cree<br>Cree<br>Pro<br>DTF  |
|   | Time (days)<br>Cost (% of property value)<br>Quality of land administration index (0–30)<br>JAPAN<br>Ease of doing business rank (1–190)<br>Starting a business (rank)<br>DTF score for starting a business (0–100)<br>Procedures (number)<br>Time (days)<br>Cost (% of income per capita)<br>Minimum capital (% of income per capita)<br>Dealing with construction permits (rank)<br>DTF score for dealing with construction permits (0–100)<br>Procedures (number)  | 18<br>9.8<br>14.0<br><b>34</b><br>106<br>84.37<br>9<br>12.2<br>7.5<br>0.0<br>72.36<br>73.36<br>12  | Ove<br>Get<br>DTF<br>Stree<br>Dep<br>Crec<br>Crec<br>Pro<br>DTF<br>Exte   |
|   | Time (days)<br>Cost (% of property value)<br>Quality of land administration index (0-30)<br>JAPAN<br>Ease of doing business rank (1-190)<br>Starting a business (rank)<br>DTF score for starting a business (0-100)<br>Procedures (number)<br>Time (days)<br>Cost (% of income per capita)<br>Minimum capital (% of income per capita)<br>Dealing with construction permits (rank)<br>DTF score for dealing with construction permits (0-100)<br>Procedures (number)<br>Time (days)<br>Cost (% of warehouse value)  | 18<br>9.8<br>14.0<br><b>34</b><br>106<br>84.37<br>9<br>12.2<br>7.5<br>0.0<br><b>50</b><br><b>73.36</b><br>127<br>197<br>0.5  | Ove<br>Get<br>DTF<br>Strei<br>Dep<br>Crec<br>Crec<br>Crec<br>DTF<br>Exte<br>Exte<br>Exte<br>Ease  |
|   | Time (days)<br>Cost (% of property value)<br>Quality of land administration index (0–30)<br>JAPAN<br>Ease of doing business rank (1–190)<br>Starting a business (rank)<br>DTF score for starting a business (0–100)<br>Procedures (number)<br>Time (days)<br>Cost (% of income per capita)<br>Minimum capital (% of income per capita)<br>Dealing with construction permits (rank)<br>DTF score for dealing with construction permits (0–100)<br>Procedures (number)<br>Time (days)   | 18<br>9.8<br>14.0<br><b>34</b><br>106<br>84.37<br>9<br>12.2<br>7.5<br>0.0<br><b>50</b><br><b>73.36</b><br>12<br>197  | Ove<br>Get<br>DTF<br>Strei<br>Dep<br>Crec<br>Crec<br>Crec<br>DTF<br>Exte<br>Exte  |
|   | Time (days)<br>Cost (% of property value)<br>Quality of land administration index (0–30)<br>JAPAN<br>Ease of doing business rank (1–190)<br>Starting a business (rank)<br>DTF score for starting a business (0–100)<br>Procedures (number)<br>Time (days)<br>Cost (% of income per capita)<br>Dealing with construction permits (rank)<br>DTF score for dealing with construction permits (0–100)<br>Procedures (number)<br>Time (days)<br>Cost (% of warehouse value)<br>Building quality control index (0–15)<br>Getting electricity (rank)   | 18<br>9.8<br>14.0<br><b>34</b><br>106<br>84.37<br>9<br>12.2<br>7.5<br>0.0<br><b>50</b><br><b>73.36</b><br>12<br>197<br>0.5<br>11.0<br>17   | Get<br>DTF<br>Strei<br>Dep<br>Crec<br>Crec<br>DTF<br>Exte<br>Exte<br>Ease<br>Exte   |
|   | Time (days)<br>Cost (% of property value)<br>Quality of land administration index (0–30)<br>JAPAN<br>Ease of doing business rank (1–190)<br>Starting a business (rank)<br>DTF score for starting a business (0–100)<br>Procedures (number)<br>Time (days)<br>Cost (% of income per capita)<br>Dealing with construction permits (rank)<br>DTF score for dealing with construction permits (0–100)<br>Procedures (number)<br>Time (days)<br>Cost (% of warehouse value)<br>Building quality control index (0–15)<br>Getting electricity (rank)<br>DTF score for getting electricity (0–100)<br>Procedures (number)   | 18<br>9.8<br>14.0<br><b>34</b><br>106<br>84.37<br>9<br>12.2<br>7.5<br>0.0<br><b>73.36</b><br>12<br>197<br>0.5<br>11.0<br><b>50</b><br><b>73.36</b><br>12<br>197<br>0.5<br>11.0   | Ove<br>Get<br>DTF<br>Strei<br>Dep<br>Crec<br>Crec<br>Pro<br>DTF<br>Exte<br>Exte<br>Exte<br>Exte<br>Exte<br>Exte   |
|   | Time (days)<br>Cost (% of property value)<br>Quality of land administration index (0–30)<br>JAPAN<br>Ease of doing business rank (1–190)<br>Starting a business (rank)<br>DTF score for starting a business (0–100)<br>Procedures (number)<br>Time (days)<br>Cost (% of income per capita)<br>Minimum capital (% of income per capita)<br>Dealing with construction permits (rank)<br>DTF score for dealing with construction permits (0–100)<br>Procedures (number)<br>Time (days)<br>Cost (% of warehouse value)<br>Building quality control index (0–15)<br>Getting electricity (rank)<br>DTF score for getting electricity (0–100)<br>Procedures (number)<br>Time (days)  | 18<br>9.8<br>14.0<br><b>34</b><br>106<br>84.37<br>9<br>12.2<br>7.5<br>0.0<br><b>50</b><br><b>73.36</b><br>12<br>197<br>0.5<br>11.0<br><b>17</b><br>89.88   | Ove<br>Get<br>DTF<br>Strei<br>Dep<br>Crec<br>Crec<br>Pro<br>DTF<br>Exte<br>Eass<br>Exte<br>Exte<br>Exte<br>Exte<br>Exte<br>Exte<br>Exte<br>Exte<br>Exte<br>Exte<br>Exte<br>Exte<br>Exte<br>Exte<br>Exte<br>Exte<br>Exte<br>Exte<br>Exte<br>Exte<br>Exte<br>Exte<br>Exte<br>Exte<br>Exte<br>Exte<br>Exte<br>Exte<br>Exte<br>Exte<br>Exte<br>Exte<br>Exte<br>Exte<br>Exte<br>Exte<br>Exte<br>Exte<br>Exte<br>Exte<br>Exte<br>Exte<br>Exte<br>Exte<br>Exte<br>Exte<br>Exte<br>Exte<br>Exte<br>Exte<br>Exte<br>Exte<br>Exte<br>Exte<br>Exte<br>Exte<br>Exte<br>Exte<br>Exte<br>Exte<br>Exte<br>Exte<br>Exte<br>Exte<br>Exte<br>Exte<br>Exte<br>Exte<br>Exte<br>Exte<br>Exte<br>Exte<br>Exte<br>Exte<br>Exte<br>Exte<br>Exte<br>Exte<br>Exte<br>Exte<br>Exte<br>Exte<br>Exte<br>Exte<br>Exte<br>Exte<br>Exte<br>Exte<br>Exte<br>Exte<br>Exte<br>Exte<br>Exte<br>Exte<br>Exte<br>Exte<br>Exte<br>Exte<br>Exte<br>Exte<br>Exte<br>Exte<br>Exte<br>Exte<br>Exte<br>Exte<br>Exte<br>Exte<br>Exte<br>Exte<br>Exte<br>Exte<br>Exte<br>Exte<br>Exte<br>Exte<br>Exte<br>Exte<br>Exte<br>Exte<br>Exte<br>Exte<br>Exte<br>Exte<br>Exte<br>Exte<br>Exte<br>Exte<br>Exte<br>Exte<br>Exte<br>Exte<br>Exte<br>Exte<br>Exte<br>Exte<br>Exte<br>Exte<br>Exte<br>Exte<br>Exte<br>Exte<br>Exte<br>Exte<br>Exte<br>Exte<br>Exte<br>Exte<br>Exte<br>Exte<br>Exte<br>Exte<br>Exte<br>Exte<br>Exte<br>Exte<br>Exte<br>Exte<br>Exte<br>Exte<br>Exte<br>Exte<br>Exte<br>Exte<br>Exte<br>Exte<br>Exte<br>Exte<br>Exte<br>Exte<br>Exte<br>Exte<br>Exte<br>Exte<br>Exte<br>Exte<br>Exte<br>Exte<br>Exte<br>Exte<br>Exte<br>Exte<br>Exte<br>Exte<br>Exte<br>Exte<br>Exte<br>Exte<br>Exte<br>Exte<br>Exte<br>Exte<br>Exte<br>Exte<br>Exte<br>Exte<br>Exte<br>Exte<br>Exte<br>Exte<br>Exte<br>Exte<br>Exte<br>Exte<br>Exte<br>Exte<br>Exte<br>Exte<br>Exte<br>Exte<br>Exte<br>Exte<br>Exte<br>Exte<br>Exte<br>Exte<br>Exte<br>Exte<br>Exte<br>Exte<br>Exte<br>Exte<br>Exte<br>Exte<br>Exte<br>Exte<br>Exte<br>Exte<br>Exte<br>Exte<br>Exte<br>Exte<br>Exte<br>Exte<br>Exte<br>Exte<br>Exte<br>Exte<br>Exte<br>Exte<br>Exte<br>Exte<br>Exte<br>Exte<br>Exte<br>Exte<br>Exte<br>Exte<br>Exte<br>Exte<br>Exte<br>Exte<br>Exte<br>Exte<br>Exte<br>Exte<br>Exte<br>Exte<br>Exte<br>Exte<br>Exte<br>Exte<br>Exte<br>Exte<br>Exte<br>Exte<br>Exte<br>Exte<br>Exte<br>Exte<br>Exte<br>Exte<br>Exte<br>Exte<br>Exte<br>Exte<br>Exte<br>Exte<br>Exte<br>Exte<br>Exte<br>Exte<br>Exte<br>Exte<br>Exte<br>Exte<br>Exte<br>Exte<br>Exte<br>Exte<br>Exte<br>Exte<br>Exte<br>Exte<br>Exte<br>Exte<br>Exte<br>Exte<br>Exte<br>Exte<br>Exte<br>Exte<br>Exte<br>Exte<br>Exte<br>Exte<br>Exte<br>Exte<br>Exte<br>Exte<br>Exte<br>Exte<br>Exte<br>Exte<br>Exte<br>Exte<br>Exte<br>Exte<br>Exte<br>Exte<br>Exte<br>Exte<br>Exte<br>Exte<br>Exte<br>Exte<br>Exte<br>Exte<br>Exte<br>Exte<br>Exte |
|   | Time (days)<br>Cost (% of property value)<br>Quality of land administration index (0–30)<br>JAPAN<br>Ease of doing business rank (1–190)<br>Starting a business (rank)<br>DTF score for starting a business (0–100)<br>Procedures (number)<br>Time (days)<br>Cost (% of income per capita)<br>Dealing with construction permits (rank)<br>DTF score for dealing with construction permits (0–100)<br>Procedures (number)<br>Time (days)<br>Cost (% of warehouse value)<br>Building quality control index (0–15)<br>Getting electricity (rank)<br>DTF score for getting electricity (0–100)<br>Procedures (number)   | 18<br>9.8<br>14.0<br><b>34</b><br>106<br>84.37<br>9<br>12.2<br>7.5<br>0.0<br>73.36<br>12<br>197<br>0.5<br>11.0<br><b>50</b><br>73.36<br>12<br>197<br>0.5<br>11.0<br><b>50</b><br>73.36<br>3.4<br>97.7  | Ove<br>Get<br>DTF<br>Strei<br>Dep<br>Crec<br>Crec<br>Pro<br>DTF<br>Exte<br>Exte<br>Exte<br>Exte<br>Exte<br>Exte<br>Exte<br>Fre<br>Strei<br>Crec<br>Crec<br>Crec<br>Crec<br>Crec<br>Crec<br>Crec<br>Crec   |
|   | Time (days)<br>Cost (% of property value)<br>Quality of land administration index (0–30)<br>JAPAN<br>Ease of doing business rank (1–190)<br>Starting a business (rank)<br>DTF score for starting a business (0–100)<br>Procedures (number)<br>Time (days)<br>Cost (% of income per capita)<br>Minimum capital (% of income per capita)<br>Dealing with construction permits (rank)<br>DTF score for dealing with construction permits (0–100)<br>Procedures (number)<br>Time (days)<br>Cost (% of warehouse value)<br>Building quality control index (0–15)<br>Getting electricity (rank)<br>DTF score for getting electricity (0–100)<br>Procedures (number)<br>Time (days)<br>Cost (% of income per capita)   | 18<br>9.8<br>14.0<br><b>34</b><br>106<br>84.37<br>9<br>12.2<br>7.5<br>0.0<br><b>73.36</b><br>12<br>197<br>0.5<br>11.0<br><b>73.36</b><br>12<br>197<br>0.5<br>11.0<br><b>73.36</b><br>12<br>197<br>0.5<br>11.0  | Ove<br>Get<br>DTF<br>Strei<br>Dep<br>Crec<br>Crec<br>Pro<br>DTF<br>Exte<br>Exte<br>Exte<br>Exte<br>Exte<br>Exte<br>Exte<br>Exte<br>Exte<br>Dep<br>DTF<br>Dep<br>Dep<br>Dep<br>Dep<br>Dep<br>Dep<br>Dep<br>Dep   |
|   | Time (days)<br>Cost (% of property value)<br>Quality of land administration index (0–30)<br>JAPAN<br>Ease of doing business rank (1–190)<br>Starting a business (rank)<br>DTF score for starting a business (0–100)<br>Procedures (number)<br>Time (days)<br>Cost (% of income per capita)<br>Dealing with construction permits (rank)<br>DTF score for dealing with construction permits (0–100)<br>Procedures (number)<br>Time (days)<br>Cost (% of warehouse value)<br>Building quality control index (0–15)<br>Getting electricity (rank)<br>DTF score for getting electricity (0–100)<br>Procedures (number)<br>Time (days)<br>Cost (% of income per capita)<br>Registering property (rank)<br>DTF score for getting electricity (0–100)   | 18<br>9.8<br>14.0<br><b>34</b><br>106<br><b>84.37</b><br>9<br>12.2<br>7.5<br>0.0<br><b>73.36</b><br>197<br>0.5<br>11.0<br><b>73.36</b><br>197<br>0.5<br>11.0<br><b>89.88</b><br>3.4<br>97.7<br>0.8<br><b>8</b><br><b>3.4</b><br>97.7<br>0.8  | Ove<br>Get<br>DTF<br>Strei<br>Dep<br>Crecc<br>Crec<br>DTF<br>Exte<br>Exte<br>Exte<br>Exte<br>Exte<br>Exte<br>Exter<br>Exter<br>Exter<br>Pro<br>DTF<br>Pro<br>DTF<br>Pro<br>TF<br>Pro<br>DTF<br>Exter<br>Exter<br>Exter<br>Exter<br>Exter<br>Exter<br>Exter<br>Exter<br>Exter<br>Exter<br>Exter<br>Exter<br>Exter<br>Exter<br>Exter<br>Exter<br>Exter<br>Exter<br>Exter<br>Exter<br>Exter<br>Exter<br>Exter<br>Exter<br>Exter<br>Exter<br>Exter<br>Exter<br>Exter<br>Exter<br>Exter<br>Exter<br>Exter<br>Exter<br>Exter<br>Exter<br>Exter<br>Exter<br>Exter<br>Exter<br>Exter<br>Exter<br>Exter<br>Exter<br>Exter<br>Exter<br>Exter<br>Exter<br>Exter<br>Exter<br>Exter<br>Exter<br>Exter<br>Exter<br>Exter<br>Exter<br>Exter<br>Exter<br>Exter<br>Exter<br>Exter<br>Exter<br>Exter<br>Exter<br>Exter<br>Exter<br>Exter<br>Exter<br>Exter<br>Exter<br>Exter<br>Exter<br>Exter<br>Exter<br>Exter<br>Exter<br>Exter<br>Exter<br>Exter<br>Exter<br>Exter<br>Exter<br>Exter<br>Exter<br>Exter<br>Exter<br>Exter<br>Exter<br>Exter<br>Exter<br>Exter<br>Exter<br>Exter<br>Exter<br>Exter<br>Exter<br>Exter<br>Exter<br>Exter<br>Exter<br>Exter<br>Exter<br>Exter<br>Exter<br>Exter<br>Exter<br>Exter<br>Exter<br>Exter<br>Exter<br>Exter<br>Exter<br>Exter<br>Exter<br>Exter<br>Exter<br>Exter<br>Exter<br>Exter<br>Exter<br>Exter<br>Exter<br>Exter<br>Exter<br>Exter<br>Exter<br>Exter<br>Exter<br>Exter<br>Exter<br>Exter<br>Exter<br>Exter<br>Exter<br>Exter<br>Exter<br>Exter<br>Exter<br>Exter<br>Exter<br>Exter<br>Exter<br>Exter<br>Exter<br>Exter<br>Exter<br>Exter<br>Exter<br>Exter<br>Exter<br>Exter<br>Exter<br>Exter<br>Exter<br>Exter<br>Exter<br>Exter<br>Exter<br>Exter<br>Exter<br>Exter<br>Exter<br>Exter<br>Exter<br>Exter<br>Exter<br>Exter<br>Exter<br>Exter<br>Exter<br>Exter<br>Exter<br>Exter<br>Exter<br>Exter<br>Exter<br>Exter<br>Exter<br>Exter<br>Exter<br>Exter<br>Exter<br>Exter<br>Exter<br>Exter<br>Exter<br>Exter<br>Exter<br>Exter<br>Exter<br>Exter<br>Exter<br>Exter<br>Exter<br>Exter<br>Exter<br>Exter<br>Exter<br>Exter<br>Exter<br>Exter<br>Exter<br>Exter<br>Exter<br>Exter<br>Exter<br>Exter<br>Exter<br>Exter<br>Exter<br>Exter<br>Exter<br>Exter<br>Exter<br>Exter<br>Exter<br>Exter<br>Exter<br>Exter<br>Exter<br>Exter<br>Exter<br>Exter<br>Exter<br>Exter<br>Exter<br>Exter<br>Exter<br>Exter<br>Exter<br>Exter<br>Exter<br>Exter<br>Exter<br>Exter<br>Exter<br>Exter<br>Exter<br>Exter<br>Exter<br>Exter<br>Exter<br>Exter<br>Exter<br>Exter<br>Exter<br>Exter<br>Exter<br>Exter<br>Exter<br>Exter<br>Exter<br>Exter<br>Exter<br>Exter<br>Exter<br>Exter<br>Exter<br>Exter<br>Exter<br>Exter<br>Exter<br>Exter<br>Exter<br>Exter<br>Exter<br>Exter<br>Exter<br>Exter<br>Exter<br>Exter<br>Exter   |
|   | Time (days)<br>Cost (% of property value)<br>Quality of land administration index (0–30)<br>JAPAN<br>Ease of doing business rank (1–190)<br>Starting a business (rank)<br>DTF score for starting a business (0–100)<br>Procedures (number)<br>Time (days)<br>Cost (% of income per capita)<br>Dealing with construction permits (rank)<br>DTF score for dealing with construction permits (0–100)<br>Procedures (number)<br>Time (days)<br>Cost (% of warehouse value)<br>Building quality control index (0–15)<br>Getting electricity (rank)<br>DTF score for getting electricity (0–100)<br>Procedures (number)<br>Time (days)<br>Cost (% of income per capita)<br>Reliability of supply and transparency of tariffs index (0–8)<br>Registering property (rank)<br>DTF score for registering property (0–100)<br>Procedures (number)<br>Time (days) | 18<br>9.8<br>14.0<br><b>34</b><br>106<br>84.37<br>9<br>12.2<br>7.5<br>0.0<br><b>73.36</b><br>12<br>12<br>12<br>7.5<br>0.0<br><b>73.36</b><br>12<br>19<br>7<br>0.5<br>11.0<br><b>73.36</b><br>12<br>19<br>7<br>9.8<br>8<br>8.3<br>4<br>9<br>9.2<br>2<br>7.5<br>0.5<br>11.0<br>8<br>9.8<br>12.2<br>7.5<br>0.0<br><b>73.36</b><br>12<br>12<br>12<br>7.5<br>7.5<br>0.0<br><b>73.36</b><br>12<br>12<br>7.5<br>7.5<br>0.0<br><b>73.36</b><br>12<br>12<br>7.5<br>7.5<br>0.0<br><b>73.36</b><br>12<br>12<br>7.5<br>7.5<br>0.0<br><b>73.36</b><br>12<br>12<br>7.5<br>7.5<br>0.0<br><b>73.36</b><br>12<br>12<br>7.5<br>7.5<br>0.0<br><b>73.36</b><br>12<br>12<br>7.5<br>7.5<br>0.0<br><b>73.36</b><br>12<br>12<br>7.5<br>7.5<br>0.0<br><b>73.36</b><br>12<br>12<br>7.5<br>7.5<br>0.5<br>11.0<br>10<br>12<br>12<br>7.5<br>7.5<br>12<br>12<br>12<br>12<br>12<br>12<br>12<br>12<br>10<br>12<br>12<br>12<br>12<br>12<br>12<br>12<br>12<br>12<br>12<br>12<br>10<br>12<br>12<br>12<br>10<br>12<br>12<br>12<br>12<br>12<br>12<br>10<br>10<br>12<br>12<br>12<br>12<br>12<br>10<br>10<br>10<br>10<br>12<br>12<br>12<br>12<br>12<br>12<br>12<br>12<br>12<br>12<br>12<br>12<br>12 | Ove<br>Get<br>DTF<br>Strei<br>Dep<br>Crecc<br>Crec<br>DTF<br>Exte<br>Exte<br>Exte<br>Exte<br>Exte<br>Exte<br>Exter<br>Exter<br>Exter<br>Pro<br>DTF<br>Pro<br>DTF<br>Pro<br>TF<br>Pro<br>DTF<br>Exter<br>Exter<br>Exter<br>Exter<br>Exter<br>Exter<br>Exter<br>Exter<br>Exter<br>Exter<br>Exter<br>Exter<br>Exter<br>Exter<br>Exter<br>Exter<br>Exter<br>Exter<br>Exter<br>Exter<br>Exter<br>Exter<br>Exter<br>Exter<br>Exter<br>Exter<br>Exter<br>Exter<br>Exter<br>Exter<br>Exter<br>Exter<br>Exter<br>Exter<br>Exter<br>Exter<br>Exter<br>Exter<br>Exter<br>Exter<br>Exter<br>Exter<br>Exter<br>Exter<br>Exter<br>Exter<br>Exter<br>Exter<br>Exter<br>Exter<br>Exter<br>Exter<br>Exter<br>Exter<br>Exter<br>Exter<br>Exter<br>Exter<br>Exter<br>Exter<br>Exter<br>Exter<br>Exter<br>Exter<br>Exter<br>Exter<br>Exter<br>Exter<br>Exter<br>Exter<br>Exter<br>Exter<br>Exter<br>Exter<br>Exter<br>Exter<br>Exter<br>Exter<br>Exter<br>Exter<br>Exter<br>Exter<br>Exter<br>Exter<br>Exter<br>Exter<br>Exter<br>Exter<br>Exter<br>Exter<br>Exter<br>Exter<br>Exter<br>Exter<br>Exter<br>Exter<br>Exter<br>Exter<br>Exter<br>Exter<br>Exter<br>Exter<br>Exter<br>Exter<br>Exter<br>Exter<br>Exter<br>Exter<br>Exter<br>Exter<br>Exter<br>Exter<br>Exter<br>Exter<br>Exter<br>Exter<br>Exter<br>Exter<br>Exter<br>Exter<br>Exter<br>Exter<br>Exter<br>Exter<br>Exter<br>Exter<br>Exter<br>Exter<br>Exter<br>Exter<br>Exter<br>Exter<br>Exter<br>Exter<br>Exter<br>Exter<br>Exter<br>Exter<br>Exter<br>Exter<br>Exter<br>Exter<br>Exter<br>Exter<br>Exter<br>Exter<br>Exter<br>Exter<br>Exter<br>Exter<br>Exter<br>Exter<br>Exter<br>Exter<br>Exter<br>Exter<br>Exter<br>Exter<br>Exter<br>Exter<br>Exter<br>Exter<br>Exter<br>Exter<br>Exter<br>Exter<br>Exter<br>Exter<br>Exter<br>Exter<br>Exter<br>Exter<br>Exter<br>Exter<br>Exter<br>Exter<br>Exter<br>Exter<br>Exter<br>Exter<br>Exter<br>Exter<br>Exter<br>Exter<br>Exter<br>Exter<br>Exter<br>Exter<br>Exter<br>Exter<br>Exter<br>Exter<br>Exter<br>Exter<br>Exter<br>Exter<br>Exter<br>Exter<br>Exter<br>Exter<br>Exter<br>Exter<br>Exter<br>Exter<br>Exter<br>Exter<br>Exter<br>Exter<br>Exter<br>Exter<br>Exter<br>Exter<br>Exter<br>Exter<br>Exter<br>Exter<br>Exter<br>Exter<br>Exter<br>Exter<br>Exter<br>Exter<br>Exter<br>Exter<br>Exter<br>Exter<br>Exter<br>Exter<br>Exter<br>Exter<br>Exter<br>Exter<br>Exter<br>Exter<br>Exter<br>Exter<br>Exter<br>Exter<br>Exter<br>Exter<br>Exter<br>Exter<br>Exter<br>Exter<br>Exter<br>Exter<br>Exter<br>Exter<br>Exter<br>Exter<br>Exter<br>Exter<br>Exter<br>Exter<br>Exter<br>Exter<br>Exter<br>Exter<br>Exter<br>Exter<br>Exter<br>Exter<br>Exter<br>Exter<br>Exter<br>Exter<br>Exter<br>Exter<br>Exter<br>Exter<br>Exter<br>Exter   |
|   | Time (days)<br>Cost (% of property value)<br>Quality of land administration index (0–30)<br>JAPAN<br>Ease of doing business rank (1–190)<br>Starting a business (rank)<br>DTF score for starting a business (0–100)<br>Procedures (number)<br>Time (days)<br>Cost (% of income per capita)<br>Dealing with construction permits (rank)<br>DTF score for dealing with construction permits (0–100)<br>Procedures (number)<br>Time (days)<br>Cost (% of warehouse value)<br>Building quality control index (0–15)<br>Getting electricity (rank)<br>DTF score for getting electricity (0–100)<br>Procedures (number)<br>Time (days)<br>Cost (% of income per capita)<br>Reliability of supply and transparency of tariffs index (0–8)<br>Registering property (rank)<br>DTF score for registering property (0–100)<br>Procedures (number)                | 18<br>9.8<br>14.0<br><b>34</b><br>106<br>84.37<br>9<br>12.2<br>7.5<br>0.0<br><b>73.36</b><br>12<br>197<br>0.5<br>11.0<br><b>73.36</b><br>12<br>197<br>0.5<br>11.0<br><b>73.36</b><br>12<br>197<br>0.5<br>11.0<br><b>8</b><br>8.3<br>4<br>97.7<br>0.0<br>8<br><b>8</b><br>4<br>97.7<br>2<br>7.5<br>2<br>73.26<br>6  | Ove<br>Get<br>DTF<br>Strei<br>Dep<br>Crecc<br>Crec<br>DTF<br>Exte<br>Exte<br>Exte<br>Exte<br>Exte<br>Exte<br>Exter<br>Exter<br>Exter<br>Pro<br>DTF<br>Pro<br>DTF<br>Pro<br>TF<br>Pro<br>DTF<br>Exter<br>Exter<br>Exter<br>Exter<br>Exter<br>Exter<br>Exter<br>Exter<br>Exter<br>Exter<br>Exter<br>Exter<br>Exter<br>Exter<br>Exter<br>Exter<br>Exter<br>Exter<br>Exter<br>Exter<br>Exter<br>Exter<br>Exter<br>Exter<br>Exter<br>Exter<br>Exter<br>Exter<br>Exter<br>Exter<br>Exter<br>Exter<br>Exter<br>Exter<br>Exter<br>Exter<br>Exter<br>Exter<br>Exter<br>Exter<br>Exter<br>Exter<br>Exter<br>Exter<br>Exter<br>Exter<br>Exter<br>Exter<br>Exter<br>Exter<br>Exter<br>Exter<br>Exter<br>Exter<br>Exter<br>Exter<br>Exter<br>Exter<br>Exter<br>Exter<br>Exter<br>Exter<br>Exter<br>Exter<br>Exter<br>Exter<br>Exter<br>Exter<br>Exter<br>Exter<br>Exter<br>Exter<br>Exter<br>Exter<br>Exter<br>Exter<br>Exter<br>Exter<br>Exter<br>Exter<br>Exter<br>Exter<br>Exter<br>Exter<br>Exter<br>Exter<br>Exter<br>Exter<br>Exter<br>Exter<br>Exter<br>Exter<br>Exter<br>Exter<br>Exter<br>Exter<br>Exter<br>Exter<br>Exter<br>Exter<br>Exter<br>Exter<br>Exter<br>Exter<br>Exter<br>Exter<br>Exter<br>Exter<br>Exter<br>Exter<br>Exter<br>Exter<br>Exter<br>Exter<br>Exter<br>Exter<br>Exter<br>Exter<br>Exter<br>Exter<br>Exter<br>Exter<br>Exter<br>Exter<br>Exter<br>Exter<br>Exter<br>Exter<br>Exter<br>Exter<br>Exter<br>Exter<br>Exter<br>Exter<br>Exter<br>Exter<br>Exter<br>Exter<br>Exter<br>Exter<br>Exter<br>Exter<br>Exter<br>Exter<br>Exter<br>Exter<br>Exter<br>Exter<br>Exter<br>Exter<br>Exter<br>Exter<br>Exter<br>Exter<br>Exter<br>Exter<br>Exter<br>Exter<br>Exter<br>Exter<br>Exter<br>Exter<br>Exter<br>Exter<br>Exter<br>Exter<br>Exter<br>Exter<br>Exter<br>Exter<br>Exter<br>Exter<br>Exter<br>Exter<br>Exter<br>Exter<br>Exter<br>Exter<br>Exter<br>Exter<br>Exter<br>Exter<br>Exter<br>Exter<br>Exter<br>Exter<br>Exter<br>Exter<br>Exter<br>Exter<br>Exter<br>Exter<br>Exter<br>Exter<br>Exter<br>Exter<br>Exter<br>Exter<br>Exter<br>Exter<br>Exter<br>Exter<br>Exter<br>Exter<br>Exter<br>Exter<br>Exter<br>Exter<br>Exter<br>Exter<br>Exter<br>Exter<br>Exter<br>Exter<br>Exter<br>Exter<br>Exter<br>Exter<br>Exter<br>Exter<br>Exter<br>Exter<br>Exter<br>Exter<br>Exter<br>Exter<br>Exter<br>Exter<br>Exter<br>Exter<br>Exter<br>Exter<br>Exter<br>Exter<br>Exter<br>Exter<br>Exter<br>Exter<br>Exter<br>Exter<br>Exter<br>Exter<br>Exter<br>Exter<br>Exter<br>Exter<br>Exter<br>Exter<br>Exter<br>Exter<br>Exter<br>Exter<br>Exter<br>Exter<br>Exter<br>Exter<br>Exter<br>Exter<br>Exter<br>Exter<br>Exter<br>Exter<br>Exter<br>Exter<br>Exter<br>Exter<br>Exter<br>Exter<br>Exter<br>Exter<br>Exter<br>Exter   |

|   | OECD high income  |             |    |
|---|---|-------------|----|
|   | Overall distance to frontier (DTF) score (0–100)  | 72.70       |    |
|   | Getting credit (rank)   | 105         |    |
|   | DTF score for getting credit (0–100)  | 45.00       |    |
|   | Strength of legal rights index (0–12)   | 2           |    |
|   | Depth of credit information index (0–8)   | 7           |    |
|   | Credit bureau coverage (% of adults)  | 100.0       |    |
|   | Credit registry coverage (% of adults)  | 30.1        |    |
|   | Protecting minority investors (rank)  | 62          |    |
|   | DTF score for protecting minority investors (0–100)                                       | 58.33       |    |
|   | Extent of disclosure index (0–10)   | 7           |    |
|   | Extent of director liability index (0-10)   | 4           |    |
|   | Ease of shareholder suits index (0–10)  | 6           |    |
|   | Extent of shareholder rights index (0–10)<br>Extent of ownership and control index (0–10) | 6<br>4      |    |
|   | Extent of corporate transparency index (0–10)   | 8           |    |
|   |   |             |    |
| 1 | Paying taxes (rank)   | 112         |    |
|   | DTF score for paying taxes (0–100)  | 68.29       |    |
|   | Payments (number per year)  | 14<br>238   |    |
|   | Time (hours per year)<br>Total tax and contribution rate (% of profit)                    | 48.0        |    |
|   | Postfiling index (0–100)  | 52.39       |    |
|   | 5   |             |    |
|   |   |             |    |
|   |   |             |    |
|   |   |             |    |
|   |   |             |    |
|   | Latin America & Caribbean   |             |    |
|   | Overall distance to frontier (DTF) score (0–100)  | 67.27       |    |
|   | Getting credit (rank)   | 20          | ~  |
|   | DTF score for getting credit (0–100)  | 80.00       | Ť. |
|   | Strength of legal rights index (0-12)   | 9           |    |
|   | Depth of credit information index (0-8)   | 7           |    |
|   | Credit bureau coverage (% of adults)  | 24.1        |    |
|   | Credit registry coverage (% of adults)  | 0.0         |    |
|   | Protecting minority investors (rank)  | 81          |    |
|   | DTF score for protecting minority investors (0–100)                                       | 55.00       |    |
|   | Extent of disclosure index (0–10)   | 4           |    |
|   | Extent of director liability index (0–10)   | 8           |    |
|   | Ease of shareholder suits index (0–10)  | 5           |    |
|   | Extent of shareholder rights index (0–10)<br>Extent of ownership and control index (0–10) | 6<br>4      |    |
|   | Extent of corporate transparency index (0–10)   | - 6         |    |
|   |   | -           |    |
|   | Paying taxes (rank)   | 122         |    |
|   | DTF score for paying taxes (0–100)  | 65.67       |    |
|   | Payments (number per year)  | 11<br>268   |    |
|   | Time (hours per year)<br>Total tax and contribution rate (% of profit)                    | 33.1        |    |
|   | Postfiling index (0–100)  | 19.68       |    |
|   | 5   |             |    |
|   |   |             |    |
|   |   |             |    |
|   |   |             |    |
|   |   |             |    |
|   | OECD high income  | 75.00       |    |
|   | Overall distance to frontier (DTF) score (0–100)  | 75.68       |    |
|   | Getting credit (rank)   | 77          |    |
|   | DTF score for getting credit (0–100)  | 55.00       |    |
|   | Strength of legal rights index (0–12)   | 5           |    |
|   | Depth of credit information index (0–8)<br>Credit bureau coverage (% of adults)           | 6<br>100.0  |    |
|   | Credit registry coverage (% of adults)  | 0.0         |    |
|   |   |             |    |
|   | Protecting minority investors (rank)  | 62          |    |
|   | DTF score for protecting minority investors (0–100)                                       | 58.33       |    |
|   | Extent of disclosure index (0–10)<br>Extent of director liability index (0–10)            | 7<br>6      |    |
|   | Ease of shareholder suits index (0–10)  | 8           |    |
|   | Extent of shareholder rights index (0–10)   | 6           |    |
|   | Extent of ownership and control index (0-10)  | 3           |    |
|   | Extent of corporate transparency index (0–10)   | 5           |    |
| , | Paving taxes (rank)   | 60          |    |
| 1 | Paying taxes (rank)<br>DTF score for paying taxes (0–100)                                 | 68<br>76.71 |    |
|   | Payments (number per year)  | 14          |    |
|   | Time (hours per year)   | 151         |    |
|   | Total tax and contribution rate (% of profit)   | 47.4        |    |
|   | Postfiling index (0–100)  | 71.69       |    |
|   |   |             |    |
|   |   |             |    |

| sier | to do business 🛛 🗶 Change making it more difficu  | lt to do business   |
|------|---|---------------------|
|      | GNI per capita (US\$)   | 31,590              |
|      | Population  | 60,600,590          |
|      | Trading across borders (rank) DTF score for trading across borders (0–100) Time to export               | 1<br>100.00         |
|      | Documentary compliance (hours)<br>Border compliance (hours)<br><i>Cost to export</i>                    | 1<br>0              |
|      | Documentary compliance (US\$)<br>Border compliance (US\$)<br>Time to import                             | 0<br>0              |
|      | Documentary compliance (hours)<br>Border compliance (hours)   | 1<br>0              |
|      | Cost to import<br>Documentary compliance (US\$)<br>Border compliance (US\$)                             | 0<br>0              |
|      | Enforcing contracts (rank)  | 108                 |
|      | DTF score for enforcing contracts (0–100)<br>Time (days)  | 54.79<br>1,120      |
|      | Cost (% of claim)<br>Quality of judicial processes index (0–18)   | 23.1<br>13.0        |
|      | Resolving insolvency (rank)   | 24                  |
|      | DTF score for resolving insolvency (0–100)  | 76.97<br>1.8        |
|      | Time (years)<br>Cost (% of estate)  | 22.0                |
|      | Recovery rate (cents on the dollar)<br>Strength of insolvency framework index (0–16)                    | 64.6<br>13.5        |
|      | GNI per capita (US\$)   | 4.660               |
|      | Population  | 2,881,355           |
| 2    | Trading across borders (rank)<br>DTF score for trading across borders (0–100)                           | 130<br>61.54        |
|      | <i>Time to export</i><br>Documentary compliance (hours)<br>Border compliance (hours)                    | 47<br>58            |
|      | Cost to export<br>Documentary compliance (US\$)<br>Border compliance (US\$)                             | 90<br>876           |
|      | Time to import<br>Documentary compliance (hours)<br>Border compliance (hours)                           | 56<br>80            |
|      | Cost to import<br>Documentary compliance (US\$)<br>Border compliance (US\$)                             | 90<br>906           |
|      | Enforcing contracts (rank)<br>DTF score for enforcing contracts (0–100)<br>Time (days)                  | 127<br>51.87<br>550 |
|      | Cost (% of claim)<br>Quality of judicial processes index (0–18)   | 50.2<br>8.5         |
|      | Resolving insolvency (rank)<br>DTF score for resolving insolvency (0–100)                               | 35<br>69.31         |
|      | Time (years)<br>Cost (% of estate)  | 1.1<br>18.0         |
|      | Recovery rate (cents on the dollar)   | 64.9                |
|      | Strength of insolvency framework index (0–16) GNI per capita (US\$)                                     | 11.0<br>38.000      |
|      |   | 126,994,511         |
|      | Trading across borders (rank)   | 51                  |
|      | DTF score for trading across borders (0–100)<br><i>Time to export</i><br>Documentary compliance (hours) | 86.51<br>2.4        |
|      | Border compliance (hours)<br>Cost to export<br>Documentary compliance (US\$)                            | 22.6<br>54          |
|      | Time to import<br>Documentary compliance (US\$)   | 264.9               |
|      | Border compliance (hours)<br>Cost to import   | 39.6                |
|      | Documentary compliance (US\$)<br>Border compliance (US\$)   | 107<br>299.2        |
|      | Enforcing contracts (rank)<br>DTF score for enforcing contracts (0–100)                                 | 51<br>65.26         |
|      | Time (days)   | 360                 |
|      | Cost (% of claim)<br>Quality of judicial processes index (0–18)   | 23.4<br>7.5         |
|      | Resolving insolvency (rank)<br>DTF score for resolving insolvency (0–100)                               | 1<br>93.44          |
|      | Time (years)<br>Cost (% of estate)  | 0.6<br>4.2          |
|      | Recovery rate (cents on the dollar)   | 92.4                |
|      | Strength of insolvency framework index (0–16)   | 14.0                |

| ORDAN<br>ase of doing business rank (1–190)                              | 103          | Middle East & North Africa<br>Overall distance to frontier (DTF) score (0–100)      | 60.58         | GNI per capita (US\$) Population   | 3,'<br>9,455, |
|--|--------------|---|---------------|--|---------------|
|  |              |   |               |  | 5,.55,        |
| starting a business (rank)<br>DTF score for starting a business (0–100)  |              | ✓ Getting credit (rank)<br>DTF score for getting credit (0−100)                     | 159<br>25.00  | Trading across borders (rank)<br>DTF score for trading across borders (0–100)        | 8             |
| rocedures (number)   | 84.40<br>7.5 | Strength of legal rights index (0–10)   | 23.00         | Time to export   | 0.            |
| ime (days)   | 12.5         | Depth of credit information index (0–8)   | 5             | Documentary compliance (hours)   |               |
| Cost (% of income per capita)  | 24.2         | Credit bureau coverage (% of adults)  | 15.3          | Border compliance (hours)  |               |
| /inimum capital (% of income per capita)                                 | 0.1          | Credit registry coverage (% of adults)  | 2.2           | Cost to export   |               |
|  |              |   |               | Documentary compliance (US\$)  |               |
| Dealing with construction permits (rank)                                 | 110          | Protecting minority investors (rank)  | 146           | Border compliance (US\$)   |               |
| TF score for dealing with construction permits (0–100)                   | 65.74        | DTF score for protecting minority investors (0–100)                                 | 40.00         | Time to import   |               |
| rocedures (number)   | 15<br>62     | Extent of disclosure index (0–10)   | 4<br>4        | Documentary compliance (hours)   |               |
| ime (days)<br>ost (% of warehouse value)                                 | 12.0         | Extent of director liability index (0–10)<br>Ease of shareholder suits index (0–10) | 4             | Border compliance (hours)<br>Cost to import  |               |
| uilding quality control index (0–15)                                     | 12.0         | Extent of shareholder rights index (0–10)   | 2             | Documentary compliance (US\$)  |               |
| anding quality control index (o 15)                                      | 11.0         | Extent of ownership and control index (0–10)  | 5             | Border compliance (US\$)   |               |
| Getting electricity (rank)   | 40           | Extent of corporate transparency index (0-10)                                       | 7             |  |               |
| OTF score for getting electricity (0–100)                                | 83.33        |   |               | Enforcing contracts (rank)   |               |
| rocedures (number)   | 5            | Paying taxes (rank)   | 97            | DTF score for enforcing contracts (0–100)  | 53            |
| ime (days)   | 55           | DTF score for paying taxes (0–100)  | 70.75         | Time (days)  |               |
| iost (% of income per capita)  | 384.1        | Payments (number per year)  | 25            | Cost (% of claim)  |               |
| teliability of supply and transparency of tariffs index (0–8)            | 7            | Time (hours per year)   | 128.5         | Quality of judicial processes index (0–18)   |               |
| Registering property (rank)  | 72           | Total tax and contribution rate (% of profit)<br>Postfiling index (0–100)           | 28.1<br>34.69 | Resolving insolvency (rank)  |               |
|  |              | Postning index (0–100)  | 54.69         |  |               |
| DTF score for registering property (0–100)                               | 66.40        |   |               | DTF score for resolving insolvency (0–100)   | 31            |
| rocedures (number)   | 6<br>17      |   |               | Time (years)   | :             |
| ime (days)<br>Tost (% of property value)                                 | 9.0          |   |               | Cost (% of estate)<br>Recovery rate (cents on the dollar)                            |               |
| Quality of land administration index (0–30)                              | 22.5         |   |               | Strength of insolvency framework index (0–16)  |               |
|  | 22.5         |   |               |  |               |
| <b>KAZAKHSTAN</b>  | 26           | Europe & Central Asia   | 75.44         | GNI per capita (US\$)  | 8,            |
| ase of doing business rank (1–190)                                       | 36           | Overall distance to frontier (DTF) score (0–100)                                    | 75.44         | Population   | 17,797,       |
| tarting a business (rank)  | 41           | Getting credit (rank)   | 77            | Trading across borders (rank)  |               |
| TF score for starting a business (0–100)                                 | 91.95        | DTF score for getting credit (0-100)  | 55.00         | DTF score for trading across borders (0-100)   | 6             |
| rocedures (number)   | 5            | Strength of legal rights index (0–12)   | 4             | Time to export   |               |
| ime (days)   | 9            | Depth of credit information index (0–8)   | 7             | Documentary compliance (hours)   |               |
| ost (% of income per capita)   | 0.3          | Credit bureau coverage (% of adults)  | 54.4          | Border compliance (hours)  |               |
| /inimum capital (% of income per capita)                                 | 0.0          | Credit registry coverage (% of adults)  | 0.0           | Cost to export   |               |
|  |              |   |               | Documentary compliance (US\$)  |               |
| Dealing with construction permits (rank)                                 |              | <ul> <li>Protecting minority investors (rank)</li> </ul>                            | 1             | Border compliance (US\$)   |               |
| TF score for dealing with construction permits (0–100)                   | 73.30        | DTF score for protecting minority investors (0–100)                                 | 85.00         | Time to import   |               |
| rocedures (number)   | 19<br>123    | Extent of disclosure index (0–10)   | 9<br>6        | Documentary compliance (hours)   |               |
| ime (days)<br>ost (% of warehouse value)                                 | 123          | Extent of director liability index (0–10)<br>Ease of shareholder suits index (0–10) | 9             | Border compliance (hours)<br>Cost to import  |               |
| uilding quality control index (0–15)                                     | 13.0         | Extent of shareholder rights index (0–10)   | 10            | Documentary compliance (US\$)  |               |
| unuing quality control index (0-15)                                      | 15.0         | Extent of ownership and control index (0–10)  | 8             | Border compliance (US\$)   |               |
| Getting electricity (rank)   | 70           | Extent of corporate transparency index (0–10)                                       | 9             | border compliance (05\$)   |               |
| TF score for getting electricity (0–100)                                 | 76.77        | Extent of corporate dansparency mack (or roy  | 5             | <ul> <li>Enforcing contracts (rank)</li> </ul>                                       |               |
| rocedures (number)   | 7            | Paying taxes (rank)   | 50            | DTF score for enforcing contracts (0–100)  | 7             |
| ime (days)   | 77           | DTF score for paying taxes (0–100)  | 79.47         | Time (days)  |               |
| ost (% of income per capita)   | 47.4         | Payments (number per year)  | 7             | Cost (% of claim)  |               |
| eliability of supply and transparency of tariffs index (0–8)             | 8            | Time (hours per year)   | 178           | Quality of judicial processes index (0–18)   |               |
|  |              | Total tax and contribution rate (% of profit)                                       | 29.2          |  |               |
| egistering property (rank)   | 17           | Postfiling index (0–100)  | 48.85         | Resolving insolvency (rank)  |               |
| TF score for registering property (0–100)                                | 84.61        |   |               | DTF score for resolving insolvency (0–100)   | 6             |
| rocedures (number)   | 3            |   |               | Time (years)   |               |
| ime (days)   | 3.5          |   |               | Cost (% of estate)   |               |
| ost (% of property value)<br>Quality of land administration index (0–30) | 0.1<br>17.0  |   |               | Recovery rate (cents on the dollar)<br>Strength of insolvency framework index (0–16) |               |
|  | 17.0         |   |               |  |               |
| All                                  |              | Sub-Saharan Africa  | 65.45         | GNI per capita (US\$)  | 1,<br>48,461  |
| ase of doing business rank (1–190)                                       | 80           | Overall distance to frontier (DTF) score (0–100)                                    | 65.15         | Population   | 48,401        |
| tarting a business (rank)  |              | <ul> <li>Getting credit (rank)</li> </ul>   | 29            | <ul> <li>Trading across borders (rank)</li> </ul>                                    |               |
| TF score for starting a business (0–100)                                 | 83.20        | DTF score for getting credit (0–100)  | 75.00         | DTF score for trading across borders (0–100)   | 6             |
| rocedures (number)   | 6            | Strength of legal rights index (0–12)   | 7             | Time to export   |               |
| ime (days)   | 25           | Depth of credit information index (0–8)   | 8             | Documentary compliance (hours)   |               |
| iost (% of income per capita)  | 26.3         | Credit bureau coverage (% of adults)  | 30.4          | Border compliance (hours)  |               |
| linimum capital (% of income per capita)                                 | 0.0          | Credit registry coverage (% of adults)  | 0.0           | Cost to export<br>Documentary compliance (US\$)                                      |               |
| ealing with construction permits (rank)                                  | 124          | Protecting minority investors (rank)  | 62            | Border compliance (US\$)   |               |
| TF score for dealing with construction permits (0–100)                   | 63.16        | DTF score for protecting minority investors (0–100)                                 | 58.33         | Time to import   |               |
| rocedures (number)   | 16           | Extent of disclosure index (0–10)   | 6             | Documentary compliance (hours)   |               |
| ime (days)   | 159          | Extent of director liability index (0–10)   | 5             | Border compliance (hours)  |               |
| ost (% of warehouse value)   | 5.0          | Ease of shareholder suits index (0–10)  | 9             | Cost to import   |               |
| uilding quality control index (0-15)                                     | 9.0          | Extent of shareholder rights index (0-10)   | 5             | Documentary compliance (US\$)  |               |
|  |              | Extent of ownership and control index (0–10)  | 6             | Border compliance (US\$)   |               |
| etting electricity (rank)  | 71           | Extent of corporate transparency index (0–10)                                       | 4             |  |               |
| ITF score for getting electricity (0–100)                                | 76.68        |   |               | Enforcing contracts (rank)   |               |
| rocedures (number)   | 3            | <ul> <li>Paying taxes (rank)</li> </ul>   | 92            | DTF score for enforcing contracts (0–100)  | 5             |
| ime (days)   | 97           | DTF score for paying taxes (0–100)  | 71.67         | Time (days)  |               |
| Cost (% of income per capita)  | 724.7        | Payments (number per year)  | 26            | Cost (% of claim)  |               |
| teliability of supply and transparency of tariffs index (0–8)            | 4            | Time (hours per year)   | 185.5         | Quality of judicial processes index (0–18)   |               |
| Registering property (rank)  | 125          | Total tax and contribution rate (% of profit)<br>Postfiling index (0–100)           | 37.4<br>62.03 | Resolving insolvency (rank)  |               |
| registering property (rank)  | 54.49        |   | 02.03         | DTF score for resolving insolvency (0–100)   | 4             |
| TE score for registering property (0, 100)                               | J4.49        |   |               |  | 4             |
| TF score for registering property (0–100)<br>procedures (number)         |              |   |               |  |               |
| rocedures (number)   | 9            |   |               | Time (years)<br>Cost (% of estate)   |               |
|  |              |   |               | Time (years)<br>Cost (% of estate)<br>Recovery rate (cents on the dollar)            |               |

✓ Reform making it easier to do business
★ Change making it more difficult to do business

| KIRIBATI<br>Ease of doing business rank (1–190)   | 157           | Ea<br>Ov    |
|---|---------------|-------------|
| Starting a business (rank)  | 147           | Ge          |
| DTF score for starting a business (0–100)   | 77.47         | DTI         |
| Procedures (number)<br>Time (days)  | 31            | Stre<br>Dep |
| Cost (% of income per capita)<br>Minimum capital (% of income per capita)                           | 40.2<br>16.2  | Cre<br>Cre  |
| Dealing with construction permits (rank)  | 111           | Pro         |
| DTF score for dealing with construction permits (0–100)<br>Procedures (number)                      | 65.72<br>15   | DTE         |
| Time (days)<br>Cost (% of warehouse value)  | 150<br>0.3    | Ext<br>Eas  |
| Building quality control index (0–15)   | 6.0           | Ext         |
| Getting electricity (rank)  | 168           | Ext         |
| DTF score for getting electricity (0–100)<br>Procedures (number)                                    | 41.50<br>6    | Pay         |
| Time (days)<br>Cost (% of income per capita)  | 97<br>4,022.3 | DTI<br>Pay  |
| Reliability of supply and transparency of tariffs index (0-8)                                       | 0             | Tim<br>Tot  |
| Registering property (rank)<br>DTF score for registering property (0–100)                           | 146<br>49.12  | Pos         |
| Procedures (number)   | 5             |             |
| Time (days)<br>Cost (% of property value)   | 0.0           |             |
| Quality of land administration index (0–30)<br>KOREA, REP.  | 9.0           | OE          |
| Ease of doing business rank (1–190)   | 4             | Ov          |
| Starting a business (rank)<br>DTF score for starting a business (0–100)                             | 9<br>95.83    | Ge          |
| Procedures (number)   | 2             | Stre        |
| Time (days)<br>Cost (% of income per capita)  | 14.6          | Dep<br>Cre  |
| Minimum capital (% of income per capita)  | 0.0           | Cre         |
| Dealing with construction permits (rank)<br>DTF score for dealing with construction permits (0–100) | 28<br>77.74   | DT          |
| Procedures (number)<br>Time (days)  | 10<br>27.5    | Ext<br>Ext  |
| Cost (% of warehouse value)<br>Building quality control index (0–15)                                | 4.4<br>8.0    | Eas<br>Ext  |
| Getting electricity (rank)  | 2             | Ext         |
| DTF score for getting electricity (0-100)   | 99.89         |             |
| Procedures (number)<br>Time (days)  | 3<br>13       | Pay<br>DTI  |
| Cost (% of income per capita)<br>Reliability of supply and transparency of tariffs index (0–8)      | 37.0<br>8     | Pay<br>Tim  |
| Registering property (rank)   | 39            | Tot<br>Pos  |
| DTF score for registering property (0–100)<br>Procedures (number)                                   | 76.34<br>7    |             |
| Time (days)<br>Cost (% of property value)   | 5.5<br>5.1    |             |
| Quality of land administration index (0-30)   | 27.5          |             |
| KOSOVO<br>Ease of doing business rank (1–190)   | 40            | Eu<br>Ov    |
| Starting a business (rank)  | 10            | 🖌 Ge        |
| DTF score for starting a business (0–100)<br>Procedures (number)                                    | 95.67<br>3    | DTE         |
| Time (days)<br>Cost (% of income per capita)  | 5.5<br>1.0    | Dep<br>Cre  |
| Minimum capital (% of income per capita)  | 0.0           | Cre         |
| Dealing with construction permits (rank)<br>DTF score for dealing with construction permits (0–100) | 122           | Pro         |
| Procedures (number)   | 63.72<br>15   | DTI         |
| Time (days)<br>Cost (% of warehouse value)  | 152<br>5.8    | Ext<br>Eas  |
| Building quality control index (0–15)   | 9.0           | Ext<br>Ext  |
| Getting electricity (rank)<br>DTF score for getting electricity (0–100)                             | 106<br>66.12  | Ext         |
| Procedures (number)<br>Time (days)  | 6<br>36       | Pay         |
| Cost (% of income per capita)   | 219.1         | Pay         |
| Reliability of supply and transparency of tariffs index (0–8)                                       | 2             | Tim<br>Tot  |
| Registering property (rank)<br>DTF score for registering property (0–100)                           | 34<br>78.12   | Pos         |
| Procedures (number)<br>Time (days)  | 6<br>27       |             |
| Cost (% of property value)<br>Quality of land administration index (0–30)                           | 0.3<br>20.5   |             |
| . ,   |               |             |

|   | ~   | Reform making it | eas |
|---|---|------------------|-----|
|   | East Asia & Pacific<br>Overall distance to frontier (DTF) score (0–10                         | 00) 48.74        |     |
|   | Getting credit (rank)   | 170              |     |
|   | DTF score for getting credit (0–100)  | 20.00            |     |
|   | Strength of legal rights index (0–12)   | 4                |     |
|   | Depth of credit information index (0–8)<br>Credit bureau coverage (% of adults)               | 0<br>0.0         |     |
|   | Credit registry coverage (% of adults)  | 0.0              |     |
|   | Protecting minority investors (rank)  | 124              |     |
|   | DTF score for protecting minority investors (0–100<br>Extent of disclosure index (0–10)       | l) 46.67<br>6    |     |
|   | Extent of director liability index (0–10)   | 5                |     |
|   | Ease of shareholder suits index (0–10)  | 8<br>5           |     |
|   | Extent of shareholder rights index (0–10)<br>Extent of ownership and control index (0–10)     | 2                |     |
|   | Extent of corporate transparency index (0-10)   | 2                |     |
|   | Paying taxes (rank)   | 94               |     |
|   | DTF score for paying taxes (0–100)<br>Payments (number per year)                              | 71.42            |     |
|   | Time (hours per year)   | 168              |     |
|   | Total tax and contribution rate (% of profit)<br>Postfiling index (0–100)                     | 32.7<br>26.68    |     |
|   | rostning index (o 100)  | 20.00            |     |
|   |   |                  |     |
|   |   |                  |     |
|   |   |                  |     |
|   | OECD high income<br>Overall distance to frontier (DTF) score (0–10                            | 00) 83.92        |     |
|   | Getting credit (rank)   | 55               |     |
|   | DTF score for getting credit (0–100)  | 65.00            |     |
|   | Strength of legal rights index (0–12)<br>Depth of credit information index (0–8)              | 5                |     |
|   | Credit bureau coverage (% of adults)  | 100.0            |     |
|   | Credit registry coverage (% of adults)  | 0.0              |     |
|   | Protecting minority investors (rank)  | 20               |     |
|   | DTF score for protecting minority investors (0-100  |                  |     |
|   | Extent of disclosure index (0–10)<br>Extent of director liability index (0–10)                | 7                |     |
|   | Ease of shareholder suits index (0–10)  | 8                |     |
|   | Extent of shareholder rights index (0–10)   | 7                |     |
|   | Extent of ownership and control index (0–10)<br>Extent of corporate transparency index (0–10) | 6<br>9           |     |
|   |   |                  |     |
|   | Paying taxes (rank)<br>DTF score for paying taxes (0–100)                                     | 24<br>86.69      |     |
|   | Payments (number per year)  | 12               |     |
|   | Time (hours per year)<br>Total tax and contribution rate (% of profit)                        | 188<br>33.1      |     |
|   | Postfiling index (0–100)  | 93.04            |     |
|   |   |                  |     |
|   |   |                  |     |
|   |   |                  |     |
|   | Europe & Central Asia   |                  |     |
|   | Overall distance to frontier (DTF) score (0–10  |                  |     |
| 1 | Getting credit (rank)<br>DTF score for getting credit (0–100)                                 | 12<br>85.00      |     |
|   | Strength of legal rights index (0–12)   | 11               |     |
|   | Depth of credit information index (0–8)   | 6                |     |
|   | Credit bureau coverage (% of adults)<br>Credit registry coverage (% of adults)                | 0.0<br>40.5      |     |
|   |   | 89               |     |
|   | Protecting minority investors (rank)<br>DTF score for protecting minority investors (0–100    |                  |     |
|   | Extent of disclosure index (0-10)   | 6                |     |
|   | Extent of director liability index (0–10)<br>Ease of shareholder suits index (0–10)           | 6<br>4           |     |
|   | Extent of shareholder rights index (0–10)   | 4                |     |
|   | Extent of ownership and control index (0–10)  | 2                |     |
|   | Extent of corporate transparency index (0–10)   | 5                |     |
|   | Paying taxes (rank)   | 45               |     |
|   | DTF score for paying taxes (0–100)<br>Payments (number per year)                              | 80.28<br>10      |     |
|   | Time (hours per year)   | 155              |     |
|   | Total tax and contribution rate (% of profit)<br>Postfiling index (0–100)                     | 15.2<br>49.16    |     |
|   | Postfiling index (0–100)  | 49.10            |     |

| GNJ per capita (USS)2,380Population114,395Trading across borders (rank)127DTF score for trading across borders (0-100)62.08Time to export24Documentary compliance (hours)24Border compliance (USS)310Border compliance (USS)420Time to import96Documentary compliance (USS)120Border compliance (Nours)685Enforcing contracts (nank)121Dorumentary compliance (USS)120Border compliance (USS)685Enforcing contracts (nank)53.39Time (days)660Cost (% of clain)25.3Quality of judicial processes index (0-18)6.0Dart (ens) for tensoring insolvency (ank)168DTF score for resolving insolvency (ank)0.0Time (pars)no practiceCost (% of estate)no practiceResolving insolvency (rank)0.0Strength of insolvency framework index (0-16)0.0Strength of insolvency framework index (0-16)0.0Strength of insolvency framework index (0-16)13Cost to support27,600Population51,245,707Trading across borders (rank)1Border compliance (hours)1Border compliance (hours)1Border compliance (hours)1Border compliance (hours)1Border compliance (hours)1Border compliance (hours)1Border compliance (hours)1 <td< th=""><th>easie</th><th>r to do business X Change making it more diffi</th><th>icult to do business</th></td<>                             | easie | r to do business X Change making it more diffi              | icult to do business |
|---|-------|---|----------------------|
| DTF score for trading across borders (0-100)62.08Time to export24Border compliance (hours)72Cost to export310Border compliance (USS)310Border compliance (USS)420Time to import20Documentary compliance (hours)48Border compliance (hours)96Cost to import20Documentary compliance (hours)665Enforcing contracts (rank)121Dort score for enforcing contracts (0-100)53.39Time (days)660Cost (% of claim)25.8Quality of judical processes index (0-18)6.0Cost (% of claim)25.8Quality of judical processes index (0-16)0.00Time (years)no practiceResolving insolvency (rank)0.6Diff score for resolving insolvency (0-100)0.02Strength of insolvency framework index (0-16)0.0Strength of insolvency framework index (0-16)0.0Strength of insolvency framework index (0-16)11Border compliance (hours)1Border compliance (hours)1Documentary compliance (hours)1 <th></th> <th></th> <th></th>  |       |   |                      |
| The to export       24         Documentary compliance (hours)       72         Cost to export       20         Documentary compliance (USS)       310         Border compliance (hours)       420         Time to import       96         Documentary compliance (USS)       120         Border compliance (USS)       120         Border compliance (USS)       121         Diff score for enforcing contracts (0–100)       53.39         Time (days)       660         Cost (% of clain)       25.8         Quality of judicial processes index (0–18)       6.0         Pite score for resolving insolvency (0–100)       0.00         Time (days)       no practice         Cost (% of estate)       no practice         Cost (% of estate)       no practice         Cost (% of estate)       0.10         Decumentary compliance (hours)       1         Border compliance (hours)       1         Documentary compliance (hours)       1  |       |   |                      |
| Border compliance (hours)       72         Cost to export       310         Border compliance (US\$)       420         Jime to import       420         Documentary compliance (hours)       48         Border compliance (hours)       96         Cost to import       96         Documentary compliance (US\$)       120         Decumentary compliance (US\$)       605         Border compliance (US\$)       625         Enforcing contracts (ank)       121         DTF score for enforcing contracts (0–100)       53.39         Time (days)       606         Cost (% of claim)       25.8         Quality of judicial processes index (0–18)       0.0         Time (days)       no practice         Cost (% of estate)       no practice         Recovery rate (cents on the dollar)       0.0         Strength of insolvency framework index (0–16)       31         Documentary compliance (hours)       1         Border compliance (hours)       <  |       | Time to export  | 62.08                |
| Border compliance (US\$)420Time to importDocumentary compliance (hours)96Cost to importDocumentary compliance (US\$)120Border compliance (US\$)120Border compliance (US\$)685Enforcing contracts (rank)121DTF score for enforcing contracts (0-100)53.39Time (days)660Cost (% of clain)25.8Quality of judicial processes index (0-18)6.0Time (years)no practiceResolving insolvency (rank)168DTF score for resolving insolvency (0-100)0.00Time (years)no practiceRecovery rate (cents on the dollar)0.0Strength of insolvency framework index (0-16)0.0Strength of insolvency framework index (0-16)33DTF score for trading across borders (n-100)92.52Time to export0Documentary compliance (hours)1Border compliance (hours)1Border compliance (hours)1Border compliance (hours)1Documentary compliance (hours)3DTF score for resolving insolvency (n-16)14.15 <td></td> <td>Border compliance (hours)</td> <td></td>                                     |       | Border compliance (hours)                                   |                      |
| Documentary compliance (hours)       48         Border compliance (US\$)       120         Border compliance (US\$)       120         Border compliance (US\$)       685         Enforcing contracts (rank)       121         DIF score for enforcing contracts (0–100)       53.33         Time (days)       660         Cost (% of daim)       25.8         Quality of judicial processes index (0–18)       6.0         Resolving insolvency (rank)       168         DIF score for resolving insolvency (0–100)       0.00         Time (years)       no practice         Cost (% of estate)       no practice         Recovery rate (cents on the dollar)       0.0         Strength of insolvency framework index (0–16)       0.0         Filt score for trading across borders (rank)       33         DF score for trading across borders (rank)       33         Dif score for trading across borders (0–100)       92.52         Time to export       0         Documentary compliance (hours)       1         Border compliance (hours)       1         Border compliance (hours)       1         Border compliance (hours)       1         Documentary compliance (hours)       1         Border compliance                            |       | Border compliance (US\$)                                    |                      |
| Documentary compliance (US\$)120Border compliance (US\$)685Enforcing contracts (rank)121DTF score for enforcing contracts (0-100)53.33Quality of judicial processes index (0-18)6.0Resolving insolvency (rank)168DTF score for resolving insolvency (rank)108DTF score for resolving insolvency (rank)0.00Time (years)no practiceRecovery rate (cents on the dollar)0.00Strength of insolvency framework index (0-16)0.0GNI per capita (US\$)27.600Population51,245,707Trading across borders (ank)33DTF score for trading across borders (0-100)92.52Time to export1Documentary compliance (hours)1Border compliance (Hours)1Documentary compliance (US\$)1Border compliance (hours)1Border compliance (hours)1Documentary compliance (US\$)27Border compliance (hours)1Dorder compliance (hours)1Dorder compliance (hours)2.77Border compliance (hours)1Dorder compliance (hours)1Dorder compliance (hours)1Dorder compliance (hours)1Dorder compliance (hours)1Dorder compliance (hours)3.15Enforcing contracts (rank)1DTF score for enforcing contracts (0-100)84.15Time (days)2.5Cost (% of daim)3.5 <trr>Population1.816</trr>  |       | Documentary compliance (hours)<br>Border compliance (hours) |                      |
| DTF score for enforcing contracts (0-100)53.39Time (days)660Cost (% of daim)25.8Quality of judicial processes index (0-18)6.0Resolving insolvency (rank)168DTF score for resolving insolvency (0-100)0.00Time (years)no practiceCost (% of estate)no practiceRecovery rate (cents on the dollar)0.0Strength of insolvency framework index (0-16)0.0OPpulation51,245,707Trading across borders (rank)33DTF score for trading across borders (0-100)92.52Time to export0Documentary compliance (hours)1Border compliance (hours)1Border compliance (hours)1Border compliance (hours)1Border compliance (hours)1Border compliance (hours)1Border compliance (hours)1Documentary compliance (US\$)27Border compliance (hours)1Dorder compliance (hours)1Dorder compliance (hours)1Dorder compliance (hours)290Cost (% of claim)12.7Quality of judicial processes index (0-18)14.5Resolving insolvency (rank)5DTF score for resolving insolvency (0-100)80.33Time (ears)1.5Cost (% of estate)3.5Recovery rate (cents on the dollar)84.7Strength of insolvency framework index (0-16)14.0Documentary compliance (hours)38Border comp  |       | Documentary compliance (US\$)                               |                      |
| Time (days)660<br>Cost (% of claim)25.8<br>Quality of judicial processes index (0–18)660Resolving insolvency (rank)168<br>DTF score for resolving insolvency (0–100)0.00Time (years)no practice<br>   |       |   |                      |
| Quality of judicial processes index (0–18)6.0Resolving insolvency (rank)168DTF score for resolving insolvency (0–100)0.00Time (years)no practiceCost (% of estate)no practiceRecovery rate (cents on the dollar)0.0Strength of insolvency framework index (0–16)0.0GN1 per capita (USS)27,600Population51,245,707Trading across borders (rank)33DTF score for trading across borders (0–100)92.52Time to export1Documentary compliance (hours)1Border compliance (hours)1Border compliance (lours)1Documentary compliance (USS)11Border compliance (lours)1Documentary compliance (USS)15Time to import0Documentary compliance (USS)315Enforcing contracts (rank)1DTF score for enforcing contracts (0–100)84.15Time (days)290Cost (% of daim)12.7Quality of judicial processes index (0–18)14.0GNI per capita (USS)35DTF score for resolving insolvency (0–100)89.33Time (years)1.5Cost (% of estate)35DTF score for trading across borders (0–100)86.387Time (years)1.5Cost (% of estate)35DTF score for trading across borders (0–100)86.387Time (years)1.5Cost (% of estate)38Border compliance (hours)28 </td <td></td> <td>Time (days)</td> <td>660</td>  |       | Time (days)   | 660                  |
| DTF score for resolving insolvency (0–100)0.00Time (years)no practiceCost (% of estate)no practiceRecovery rate (cents on the dollar)0.0Strength of insolvency framework index (0–16)0.0GNL per capita (USS)27,600Population51,245,707Trading across borders (rank)33DTF score for trading across borders (0–100)92,52Time to export0Documentary compliance (hours)1Border compliance (hours)1Border compliance (bours)185Time to import0Documentary compliance (USS)11Border compliance (hours)6Cost to import6Documentary compliance (USS)27Border compliance (hours)6Cost to import200Documentary compliance (USS)27Border compliance (USS)27Border compliance (USS)27Border compliance (USS)290Cost (% of daim)12.7Quality of judicial processes index (0–18)14.5Resolving insolvency (rank)5DTF score for resolving insolvency (0–100)89.33Time (years)1.5Cost (% of estate)3.5Recovery rate (cents on the dollar)84.75Strength of insolvency framework index (0–16)14.00GNL per capita (USS)127Border compliance (hours)38Border compliance (hours)38Border compliance (hours)38Border compl  |       |   |                      |
| Time (years)no practice<br>no practiceRecovery rate (cents on the dollar)0.0Strength of insolvency framework index (0–16)0.0 <b>GNI per capita (USS)27,600Population51,245,707Trading across borders</b> (rank)33DIF score for trading across borders (0–100)92.52 <i>Time to export</i> 0Documentary compliance (hours)1Border compliance (hours)11Border compliance (hours)185Time to export185Documentary compliance (USS)11Border compliance (hours)6Cost to export6Documentary compliance (hours)1Border compliance (hours)6Cost to import6Documentary compliance (loss)27Border compliance (loss)27Border compliance (USS)27Border compliance (USS)27Border compliance (USS)27Border compliance (USS)27Diff score for enforcing contracts (0–100)84.15Time (days)290Cost (% of estate)3.5DIF score for resolving insolvency (0–100)89.33Time (years)1.5Decovery rate (cents on the dollar)3.4.7Strength of insolvency framework index (0–16)14.0GNI percapita (USS)127Border compliance (hours)38Border compliance (hours)38Border compliance (hours)28Cost to export20Documentary compliance (h  |       |   |                      |
| Cost (% of estate)no practice<br>Recovery rate (cents on the dollar)0.0Strength of insolvency framework index (0–16)0.0GNI per capita (USS)27,600Population51,245,707Trading across borders (rank)33DTF score for trading across borders (0–100)92.52Time to export0Documentary compliance (hours)1Border compliance (hours)13Cost to export1Documentary compliance (lous)185Time to import1Documentary compliance (lous)1Border compliance (hours)1Border compliance (hours)1Documentary compliance (lous)6Cost to import0Documentary compliance (lous)315Enforcing contracts (rank)1DTF score for enforcing contracts (0–100)84.15Time (days)290Cost (% of claim)12.7Quality of judicial processes index (0–18)14.5Resolving insolvency (rank)5DTF score for resolving insolvency (0–100)89.33Time (years)1.5Cost (% of estate)3.5Recovery rate (cents on the dollar)84.7Strength of insolvency (rank)48DTF score for resolving insolvency (0–100)86.87Time to export28Cost (% of estate)3.8Documentary compliance (hours)38Border compliance (hours)28Cost to export28Documentary compliance (hours)38<  |       |   |                      |
| Strength of insolvency framework index (0–16)0.0GNI per capita (US\$)27,600Population51,245,707Trading across borders (rank)33DTF score for trading across borders (0–100)92.52Time to export0Documentary compliance (hours)1Border compliance (nours)1Border compliance (uS\$)11Border compliance (US\$)185Time to import0Documentary compliance (lours)6Cost to export27Border compliance (lours)6Cost to import27Border compliance (lours)1Documentary compliance (lours)20Cost to import27Border compliance (lours)21Diff score for enforcing contracts (0–100)84.15Time (days)200Cost (% of daim)12.7Quality of judicial processes index (0–18)14.5Resolving insolvency (rank)5DTF score for resolving insolvency (0–100)89.33Time (vers)1.816,200Trading across borders (rank)48DTF score for trading across borders (nank)48DT score for trading across borders (nank)12.77Border compliance (hours)38Border compliance (hours)38Documentary compliance (nours)38Dot (% of estate)3.55Cost (% of estate)3.60Population1.816,200Time to import20Documentary compliance (hours)38<   |       |   | no practice          |
| Population51,245,707Trading across borders (rank)33DTF score for trading across borders (0–100)92.52Time to export1Border compliance (hours)1Border compliance (hours)11Border compliance (hours)11Border compliance (USS)111Border compliance (USS)115Time to import0Documentary compliance (hours)1Border compliance (hours)1Border compliance (hours)6Cost to import0Documentary compliance (hours)1Documentary compliance (hours)1Documentary compliance (lUSS)27Border compliance (lUSS)27Border compliance (lUSS)315Enforcing contracts (rank)1DTF score for enforcing contracts (0–100)84.15Time (days)290Cost (% of claim)12.7Quality of judicial processes index (0–18)14.5DTF score for resolving insolvency (0–100)89.33Time (years)1.5Cost (% of estate)3.5Recovery rate (cents on the dollar)84.7Strength of insolvency framework index (0–16)14.0DTF score for trading across borders (0–100)86.87Time to export28Cost to export28Cost to export28Cost to export28Documentary compliance (hours)38Border compliance (hours)105Time to export28Documentary   |       | Strength of insolvency framework index (0–16)               | 0.0                  |
| DTF score for trading across borders (0–100)92.52Time to export1Documentary compliance (hours)1Border compliance (hours)13Cost to export1Documentary compliance (US\$)11Border compliance (US\$)185Time to import0Documentary compliance (hours)6Cost to import0Documentary compliance (hours)6Cost to import0Documentary compliance (US\$)315Enforcing contracts (rank)1DTF score for enforcing contracts (0–100)84.15Time (days)290Cost (% of claim)12.7Quality of judicial processes index (0–18)14.5DTF score for resolving insolvency (ank)5DTF score for resolving insolvency (0–100)89.33Time (years)1.5Cost (% of estate)3.5Recovery rate (cents on the dollar)84.7Strength of insolvency framework index (0–16)14.0GNI per capita (US\$)38Border compliance (hours)38Border compliance (hours)28Cost to export28Documentary compliance (hours)6Border compliance (hours)105Time to export105Documentary compliance (hours)128Der of trading across borders (0–100)65.66Time to export105Documentary compliance (hours)128Dot of condiance (hours)128Documentary compliance (hours)6<   |       |   |                      |
| Documentary compliance (hours)1Border compliance (hours)13Cost to export15Documentary compliance (USS)11Border compliance (USS)18Time to import6Documentary compliance (hours)6Cost to import77Border compliance (hours)78Documentary compliance (hours)77Border compliance (hours)77Border compliance (USS)77Border compliance (USS)77Border compliance (USS)77Border compliance (USS)77Border compliance (USS)77Documentary compliance (nors)84.15Time (days)200Cost (% of claim)12.7Quality of judicial processes index (0–18)14.5Resolving insolvency (rank)5DIT score for resolving insolvency (0–100)89.33Time (vears)1.5Cost (% of estate)3.5Recovery rate (cents on the dollar)84.7Strength of insolvency framework index (0–16)14.0GNI per capita (USS)3.850Population1.816,200Trading across borders (rank)48DTF score for trading across borders (0–100)86.87Time to export28Documentary compliance (hours)38Border compliance (hours)16Documentary compliance (hours)16Documentary compliance (hours)16Documentary compliance (hours)16Documentary compliance (hours)12<  |       | DTF score for trading across borders (0-100)                |                      |
| Documentary compliance (US\$)11Border compliance (US\$)185Time to import1Documentary compliance (hours)6Cost to import27Border compliance (hours)315Enforcing contracts (rank)1DT f score for enforcing contracts (0–100)84.15Time (days)290Cost (% of claim)12.7Quality of judicial processes index (0–18)14.5Resolving insolvency (rank)5DT ff score for enforcing contracts (0–100)89.33Time (days)5Cost (% of estate)3.5Cost (% of estate)3.5Recovery rate (cents on the dollar)84.7Strength of insolvency framework index (0–16)14.0GNI per capita (USS)3.850Population1.816,200Trading across borders (rank)48DTF score for trading across borders (0–100)86.87Time to export28Documentary compliance (hours)38Border compliance (hours)38Border compliance (hours)16Documentary compliance (hours)16Documentary compliance (hours)16Documentary compliance (hours)12Publicate (hours)12Border compliance (hours)12Border compliance (hours)14Documentary compliance (hours)16Cost to import20Documentary compliance (hours)12Border compliance (hours)12Border compliance (hours)12<   |       | Documentary compliance (hours)                              |                      |
| Time to importDocumentary compliance (hours)1Border compliance (hours)6Cost to import27Border compliance (US\$)315Enforcing contracts (rank)1DTF score for enforcing contracts (0–100)84.15Time (days)290Cost (% of claim)12.7Quality of judicial processes index (0–18)14.5Resolving insolvency (rank)5DTF score for resolving insolvency (0–100)89.33Time (days)1.5Cost (% of estate)3.5Recovery rate (cents on the dollar)84.7Strength of insolvency framework index (0–16)14.0GNI per capita (US\$)3.850Population1,816,200Trading across borders (rank)48DTF score for trading across borders (0–100)86.87Time to export38Documentary compliance (hours)38Border compliance (hours)28Cost to export20Documentary compliance (US\$)127Border compliance (US\$)127Border compliance (bours)6Border compliance (US\$)128Enforcing contracts (rank)49DTF score for rendoring contracts (0–100)65.66Time (days)333Cost to import334Documentary compliance (US\$)128Enforcing contracts (rank)49DTF score for enforcing contracts (0–100)65.66Time (days)334Cost (% of claim)34.4Qualit  |       | Documentary compliance (US\$)                               |                      |
| Border compliance (hours)       6         Cost to import       27         Border compliance (USS)       27         Border compliance (USS)       315         Enforcing contracts (rank)       1         DTF score for enforcing contracts (0–100)       84.15         Time (days)       290         Cost (% of claim)       12.7         Quality of judicial processes index (0–18)       14.5         Resolving insolvency (rank)       5         DTF score for resolving insolvency (0–100)       89.33         Time (years)       1.5         Cost (% of estate)       3.5         Recovery rate (cents on the dollar)       84.7         Strength of insolvency framework index (0–16)       14.0         GNI per capita (USS)       3,850         Population       1,816,200         Trading across borders (nank)       48         DTF score for trading across borders (0–100)       86.87         Time to export       28         Documentary compliance (hours)       28         Cost to export       20         Documentary compliance (hours)       105         Time to export       205         Documentary compliance (hours)       6         Border compliance (USS) </td <td></td> <td>Time to import</td> <td></td>                 |       | Time to import  |                      |
| Border compliance (US\$)       315         Enforcing contracts (rank)       1         DTF score for enforcing contracts (0–100)       84.15         Time (days)       290         Cost (% of claim)       12.7         Quality of judicial processes index (0–18)       14.5         Resolving insolvency (rank)       5         DTF score for resolving insolvency (0–100)       89.33         Time (years)       1.5         Cost (% of estate)       3.5         Recovery rate (cents on the dollar)       84.7         Strength of insolvency framework index (0–16)       14.0         GNI per capita (USS)       3.850         Population       1.816,200         Time to export       86.87         Documentary compliance (hours)       38         Border compliance (hours)       38         Border compliance (hours)       28         Cost to export       105         Documentary compliance (hours)       6         Border compliance (hours)       6         Border compliance (hours)       16         Cost to export       105         Documentary compliance (hours)       6         Border compliance (hours)       16         Cost to export       105 <td></td> <td>Border compliance (hours)<br/>Cost to import</td> <td></td> |       | Border compliance (hours)<br>Cost to import                 |                      |
| DTF score for enforcing contracts (0–100)84.15Time (days)290Cost (% of claim)12.7Quality of judicial processes index (0–18)14.5Resolving insolvency (rank)5DTF score for resolving insolvency (0–100)89.33Time (years)1.5Cost (% of estate)3.5Recovery rate (cents on the dollar)84.7Strength of insolvency framework index (0–16)14.0GNI per capita (USS)3.850Population1.816,200Trading across borders (rank)48DTF score for trading across borders (0–100)86.87Time to export0Documentary compliance (hours)38Border compliance (hours)28Cost to export0Documentary compliance (hours)105Time to import0Documentary compliance (bours)6Border compliance (hours)6Border compliance (hours)16Cost to import0Documentary compliance (hours)42Border compliance (lUSS)128Enforcing contracts (rank)49DTF score for enforcing contracts (0–100)65.66Time (days)330Cost (% of claim)34.4Quality of judicial processes index (0–18)9.5VResolving insolvency (rank)49DTF score for resolving insolvency (0–100)60.13Time (years)2.0Cost (% of estate)15.0Recovery rate (cents on the dollar)39.1 <td></td> <td></td> <td></td>  |       |   |                      |
| Cost (% of daim)12.7Quality of judicial processes index (0–18)14.5Resolving insolvency (rank)5DTF score for resolving insolvency (0–100)89.33Time (vears)1.5Cost (% of estate)3.5Recovery rate (cents on the dollar)84.7Strength of insolvency framework index (0–16)14.0GNI per capita (USS)3.850Population1,816,200Trading across borders (rank)48DTF score for trading across borders (o–100)86.87Time to export28Documentary compliance (hours)38Border compliance (hours)28Cost to export20Documentary compliance (hours)105Time to import105Documentary compliance (luS\$)105Time to import10Documentary compliance (hours)6Border compliance (hours)16Cost to import10Documentary compliance (luS\$)128Enforcing contracts (rank)49DTF score for enforcing contracts (0–100)65.66Time (days)330Cost (% of daim)34.4Quality of judicial processes index (0–18)9.5VResolving insolvency (rank)49DTF score for resolving insolvency (0–100)60.13Time (years)2.0Cost (% of estate)15.0Recovery rate (cents on the dollar)39.1  |       |   |                      |
| DTF score for resolving insolvency (0–100)89.33Time (years)1.5Cost (% of estate)3.5Recovery rate (cents on the dollar)84.7Strength of insolvency framework index (0–16)14.0GNI per capita (USS)3.850Population1.816,200Trading across borders (rank)48DTF score for trading across borders (0–100)86.87Time to export0Documentary compliance (hours)38Border compliance (hours)28Cost to export0Documentary compliance (hours)105Time to export0Documentary compliance (US\$)105Time to export0Documentary compliance (lours)6Border compliance (lours)6Border compliance (hours)16Cost to import0Documentary compliance (lours)16Cost to import128Enforcing contracts (rank)49DTF score for enforcing contracts (0–100)65.66Time (days)330Cost (go f caim)34.4Quality of judicial processes index (0–18)9.5VResolving insolvency (rank)49DTF score for resolving insolvency (0–100)60.13Time (years)2.0Cost (% of estate)15.0Recovery rate (cents on the dollar)39.1   |       | Cost (% of claim)   | 12.7                 |
| Time (years)1.5Cost (% of estate)3.5Recovery rate (cents on the dollar)84.7Strength of insolvency framework index (0–16)14.0GNI per capita (US\$)3,850Population1,816,200Trading across borders (rank)48DTF score for trading across borders (0–100)86.87Time to export0Documentary compliance (hours)38Border compliance (hours)28Cost to export105Documentary compliance (hours)105Time to export105Documentary compliance (US\$)105Time to import105Documentary compliance (hours)6Border compliance (hours)6Border compliance (hours)16Cost to import105Documentary compliance (hours)16Cost to import102Documentary compliance (US\$)128Enforcing contracts (rank)49DTF score for enforcing contracts (0–100)65.66Time (days)330Cost (% of claim)34.4Quality of judicial processes index (0–18)9.5VResolving insolvency (rank)49DTF score for resolving insolvency (0–100)60.13Time (years)2.0Cost (% of estate)15.0Recovery rate (cents on the dollar)39.1  |       |   |                      |
| Recovery rate (cents on the dollar)84.7<br>Strength of insolvency framework index (0–16)84.7<br>14.0GNI per capita (USS)3.850Population1.816,200Trading across borders (rank)48<br>DIF score for trading across borders (0–100)86.87<br>  |       | Time (years)  | 1.5                  |
| GNI per capita (USS)       3,850         Population       1,816,200         Trading across borders (rank)       48         DTF score for trading across borders (0–100)       86.87         Time to export       38         Documentary compliance (hours)       28         Cost to export       28         Documentary compliance (hours)       127         Border compliance (US\$)       127         Border compliance (US\$)       105         Time to import       105         Documentary compliance (hours)       6         Border compliance (hours)       16         Cost to import       105         Documentary compliance (hours)       16         Cost to import       100         Documentary compliance (luS\$)       128         Enforcing contracts (rank)       49         DTF score for enforcing contracts (0–100)       65.66         Time (days)       330         Cost (% of claim)       34.4         Quality of judicial processes index (0–18)       9.5         V       Resolving insolvency (rank)       49         DTF score for resolving insolvency (0–100)       60.13         Time (years)       2.0       2.0         Cost (% of es   |       |   |                      |
| Population     1,816,200       Trading across borders (rank)     48       DTF score for trading across borders (0–100)     86.87       Time to export     38       Documentary compliance (hours)     38       Border compliance (hours)     28       Cost to export     28       Documentary compliance (hours)     127       Border compliance (US\$)     127       Border compliance (US\$)     105       Time to import     105       Documentary compliance (hours)     6       Border compliance (hours)     16       Cost to import     105       Documentary compliance (US\$)     42       Border compliance (hours)     6       Border compliance (US\$)     128       Enforcing contracts (rank)     49       DTF score for enforcing contracts (0–100)     65.66       Time (days)     330       Cost (% of claim)     34.4       Quality of judicial processes index (0–18)     9.5       V     Resolving insolvency (rank)     49       DTF score for resolving insolvency (0–100)     60.13       Time (years)     2.0       Cost (% of estate)     15.0       Recovery rate (cents on the dollar)     39.1  |       |   |                      |
| DTF score for trading across borders (0–100)     86.87       Time to export     7       Documentary compliance (hours)     38       Border compliance (hours)     28       Cost to export     7       Documentary compliance (lours)     28       Cost to export     7       Documentary compliance (US\$)     127       Border compliance (US\$)     105       Time to import     7       Documentary compliance (hours)     6       Border compliance (hours)     16       Cost to import     7       Documentary compliance (hours)     16       Cost to import     7       Documentary compliance (US\$)     128       Enforcing contracts (rank)     49       DTF score for enforcing contracts (0–100)     65.66       Time (days)     330       Cost (% of claim)     34.4       Quality of judicial processes index (0–18)     9.5       V     Resolving insolvency (rank)     49       DTF score for resolving insolvency (0–100)     60.13       Time (years)     2.0       Cost (% of estate)     15.0       Recovery rate (cents on the dollar)     39.1  |       |   |                      |
| Documentary compliance (hours)       38         Border compliance (hours)       28         Cost to export       28         Documentary compliance (US\$)       127         Border compliance (US\$)       105         Time to import       0         Documentary compliance (hours)       6         Border compliance (hours)       16         Cost to import       0         Documentary compliance (hours)       42         Border compliance (hours)       42         Border compliance (US\$)       128         Enforcing contracts (rank)       49         DTF score for enforcing contracts (0–100)       65.66         Time (days)       330         Cost (% of claim)       34.4         Quality of judicial processes index (0–18)       9.5         V       Resolving insolvency (rank)       49         DTF score for resolving insolvency (0–100)       60.13         Time (years)       2.0       Cost (% of estate)         Cost (% of estate)       15.0         Recovery rate (cents on the dollar)       39.1  |       |   |                      |
| Documentary compliance (US\$)       127         Border compliance (US\$)       105         Time to import       105         Documentary compliance (hours)       6         Border compliance (hours)       16         Cost to import       105         Documentary compliance (US\$)       42         Border compliance (DUS\$)       128         Enforcing contracts (rank)       49         DTF score for enforcing contracts (0–100)       65.66         Time (days)       330         Cost (% of claim)       34.4         Quality of judicial processes index (0–18)       9.5         V       Resolving insolvency (rank)       49         DTF score for resolving insolvency (0–100)       60.13         Time (years)       2.0       2.0         Cost (% of estate)       15.0         Recovery rate (cents on the dollar)       39.1   |       | Time to export<br>Documentary compliance (hours)            |                      |
| Time to import       6         Documentary compliance (hours)       6         Gost to import       16         Documentary compliance (US\$)       42         Border compliance (US\$)       128         Enforcing contracts (rank)       49         DTF score for enforcing contracts (0–100)       65.66         Time (days)       330         Cost to judicial processes index (0–18)       9.5         V       Resolving insolvency (rank)       49         DTF score for resolving insolvency (0–100)       60.13         Time (years)       2.0       2.0         Cost (% of estate)       15.0         Recovery rate (cents on the dollar)       39.1   |       | Documentary compliance (US\$)                               |                      |
| Cost to import       42         Documentary compliance (US\$)       42         Border compliance (US\$)       128         Enforcing contracts (rank)       49         DTF score for enforcing contracts (0–100)       65.66         Time (days)       330         Cost (% of claim)       34.4         Quality of judicial processes index (0–18)       9.5         Resolving insolvency (rank)       49         DTF score for resolving insolvency (0–100)       60.13         Time (years)       2.0         Cost (% of estate)       15.0         Recovery rate (cents on the dollar)       39.1   |       | Time to import<br>Documentary compliance (hours)            | 6                    |
| Enforcing contracts (rank)       49         DTF score for enforcing contracts (0−100)       65.66         Time (days)       330         Cost (% of claim)       34.4         Quality of judicial processes index (0−18)       9.5         ✓       Resolving insolvency (rank)       49         DTF score for resolving insolvency (0−100)       60.13         Time (years)       2.0         Cost (% of estate)       15.0         Recovery rate (cents on the dollar)       39.1   |       | Cost to import<br>Documentary compliance (US\$)             | 42                   |
| Time (days)     330       Cost (% of claim)     34.4       Quality of judicial processes index (0–18)     9.5 <b>Resolving insolvency</b> (rank)            DTF score for resolving insolvency (0–100)         60.13           Time (years)         2.0           Cost (% of estate)         15.0           Recovery rate (cents on the dollar)         39.1  |       | Enforcing contracts (rank)                                  | 49                   |
| Quality of judicial processes index (0–18)     9.5 <b>Resolving insolvency</b> (rank) <b>DTF score for resolving insolvency</b> (0–100) <b>60.13</b> Time (years)               2.0                 Cost (% of estate)               15.0                 Recovery rate (cents on the dollar) <b>39.1</b>   |       | Time (days)   | 330                  |
| DTF score for resolving insolvency (0–100)         60.13           Time (years)         2.0           Cost (% of estate)         15.0           Recovery rate (cents on the dollar)         39.1  |       |   |                      |
| Cost (% of estate)15.0Recovery rate (cents on the dollar)39.1   | ~     | DTF score for resolving insolvency (0–100)                  | 60.13                |
|   |       | Cost (% of estate)  | 15.0                 |
|   |       |   |                      |

|   |   |  | ✓ R   |  |
|---|---|--|---|--|
|   | KUWAIT<br>Ease of doing business rank (1–190)   | 96   | Middle East & North Africa<br>Overall distance to frontier (DTF) score (0–100)  |  |
| 7 | Starting a business (rank)  | 149  | Getting credit (rank)   |  |
|   | DTF score for starting a business (0–100)   | 77.21  | DTF score for getting credit (0-100)  |  |
|   | Procedures (number)   | 9.5  | Strength of legal rights index $(0-12)$   |  |
|   | Time (days)<br>Cost (% of income per capita)  | 38.5<br>1.7  | Depth of credit information index (0–8)<br>Credit bureau coverage (% of adults)   |  |
|   | Minimum capital (% of income per capita)  | 8.5  | Credit registry coverage (% of adults)  |  |
|   | Dealing with construction permits (rank)  | 129  | Protecting minority investors (rank)  |  |
|   | DTF score for dealing with construction permits (0–100)<br>Procedures (number)  | 62.20<br>23  | DTF score for protecting minority investors (0–100)<br>Extent of disclosure index (0–10)  |  |
|   | Time (days)   | 236  | Extent of director liability index (0-10)   |  |
|   | Cost (% of warehouse value)<br>Building quality control index (0–15)  | 1.1<br>13.0  | Ease of shareholder suits index (0–10)<br>Extent of shareholder rights index (0–10)   |  |
|   |   |  | Extent of ownership and control index (0–10)<br>Extent of corporate transparency index (0–10)<br>Paying taxes (rank)  |  |
|   | Getting electricity (rank)<br>DTF score for getting electricity (0–100)   | 97<br>69.60  |   |  |
|   | Procedures (number)   | 7  |   |  |
|   | Time (days)<br>Cost (% of income per capita)  | 85<br>64.2   | DTF score for paying taxes (0–100)<br>Payments (number per year)  |  |
|   | Reliability of supply and transparency of tariffs index (0–8)   | 6  | Time (hours per year)   |  |
|   | Registering property (rank)   | 70   | Total tax and contribution rate (% of profit)<br>Postfiling index (0–100)   |  |
|   | DTF score for registering property (0–100)  | 67.55  |   |  |
|   | Procedures (number)   | 9  |   |  |
|   | Time (days)<br>Cost (% of property value)   | 35<br>0.5  |   |  |
|   | Quality of land administration index (0-30)   | 17.0   |   |  |
| _ | KYRGYZ REPUBLIC<br>Ease of doing business rank (1–190)  | 77   | Europe & Central Asia<br>Overall distance to frontier (DTF) score (0–100)   |  |
|   |   |  | · · · · ·   |  |
|   | Starting a business (rank)<br>DTF score for starting a business (0–100)   | 29<br>92.94  | <ul> <li>Getting credit (rank)</li> <li>DTF score for getting credit (0–100)</li> </ul>   |  |
|   | Procedures (number)   | 4  | Strength of legal rights index (0-12)   |  |
|   | Time (days)<br>Cost (% of income per capita)  | 10<br>2.1  | Depth of credit information index (0–8)<br>Credit bureau coverage (% of adults)   |  |
|   | Minimum capital (% of income per capita)  | 0.0  | Credit registry coverage (% of adults)  |  |
|   | Dealing with construction permits (rank)  | 31   | Protecting minority investors (rank)  |  |
|   | DTF score for dealing with construction permits (0–100)   | 76.85  | DTF score for protecting minority investors (0–100)   |  |
|   | Procedures (number)<br>Time (days)  | 11<br>142  | Extent of disclosure index (0–10)<br>Extent of director liability index (0–10)  |  |
|   | Cost (% of warehouse value)   | 1.7  | Ease of shareholder suits index (0–10)  |  |
|   | Building quality control index (0-15)   | 11.0   | Extent of shareholder rights index (0–10)   |  |
|   | Getting electricity (rank)  |  | Extent of ownership and control index (0–10)  |  |
|   |   | 164  | Extent of corporate transparency index (0–10)   |  |
|   | DTF score for getting electricity (0-100)   | 44.19  | Extent of corporate transparency index (0–10)   |  |
|   | DTF score for getting electricity (0–100)<br>Procedures (number)  |  | Paying taxes (rank)   |  |
|   | DTF score for getting electricity (0–100)<br>Procedures (number)<br>Time (days)<br>Cost (% of income per capita)  | 44.19<br>7<br>125<br>814.4   | Paying taxes (rank)<br>DTF score for paying taxes (0–100)<br>Payments (number per year)   |  |
|   | DTF score for getting electricity (0–100)<br>Procedures (number)<br>Time (days)   | 44.19<br>7<br>125  | Paying taxes (rank)<br>DTF score for paying taxes (0–100)<br>Payments (number per year)<br>Time (hours per year)  |  |
| × | DTF score for getting electricity (0–100)<br>Procedures (number)<br>Time (days)<br>Cost (% of income per capita)<br>Reliability of supply and transparency of tariffs index (0–8)<br>Registering property (rank)  | 44.19<br>7<br>125<br>814.4<br>0  | Paying taxes (rank)<br>DTF score for paying taxes (0–100)<br>Payments (number per year)   |  |
| × | DTF score for getting electricity (0–100)<br>Procedures (number)<br>Time (days)<br>Cost (% of income per capita)<br>Reliability of supply and transparency of tariffs index (0–8)<br><b>Registering property</b> (rank)<br>DTF score for registering property (0–100)   | 44.19<br>7<br>125<br>814.4<br>0<br>8<br>90.21  | Paying taxes (rank)<br>DTF score for paying taxes (0–100)<br>Payments (number per year)<br>Time (hours per year)<br>Total tax and contribution rate (% of profit)   |  |
| × | DTF score for getting electricity (0–100)<br>Procedures (number)<br>Time (days)<br>Cost (% of income per capita)<br>Reliability of supply and transparency of tariffs index (0–8)<br><b>Registering property</b> (rank)<br>DTF score for registering property (0–100)<br>Procedures (number)<br>Time (days)   | 44.19<br>7<br>125<br>814.4<br>0<br><b>8</b><br>90.21<br>3<br>3.5   | Paying taxes (rank)<br>DTF score for paying taxes (0–100)<br>Payments (number per year)<br>Time (hours per year)<br>Total tax and contribution rate (% of profit)   |  |
| × | DTF score for getting electricity (0–100)<br>Procedures (number)<br>Time (days)<br>Cost (% of income per capita)<br>Reliability of supply and transparency of tariffs index (0–8)<br><b>Registering property</b> (rank)<br>DTF score for registering property (0–100)<br>Procedures (number)<br>Time (days)<br>Cost (% of property value)   | 44.19<br>7<br>125<br>814.4<br>0<br><b>8</b><br>90.21<br>3<br>3.5<br>0.2  | Paying taxes (rank)<br>DTF score for paying taxes (0–100)<br>Payments (number per year)<br>Time (hours per year)<br>Total tax and contribution rate (% of profit)   |  |
| × | DTF score for getting electricity (0–100)<br>Procedures (number)<br>Time (days)<br>Cost (% of income per capita)<br>Reliability of supply and transparency of tariffs index (0–8)<br><b>Registering property</b> (rank)<br>DTF score for registering property (0–100)<br>Procedures (number)<br>Time (days)   | 44.19<br>7<br>125<br>814.4<br>0<br><b>8</b><br>90.21<br>3<br>3.5   | Paying taxes (rank)<br>DTF score for paying taxes (0–100)<br>Payments (number per year)<br>Time (hours per year)<br>Total tax and contribution rate (% of profit)<br>Postfiling index (0–100)   |  |
| × | DTF score for getting electricity (0–100)<br>Procedures (number)<br>Time (days)<br>Cost (% of income per capita)<br>Reliability of supply and transparency of tariffs index (0–8)<br><b>Registering property</b> (rank)<br>DTF score for registering property (0–100)<br>Procedures (number)<br>Time (days)<br>Cost (% of property value)   | 44.19<br>7<br>125<br>814.4<br>0<br><b>8</b><br>90.21<br>3<br>3.5<br>0.2  | Paying taxes (rank)         DTF score for paying taxes (0–100)         Payments (number per year)         Time (hours per year)         Total tax and contribution rate (% of profit)         Postfiling index (0–100)  |  |
| × | DTF score for getting electricity (0–100)<br>Procedures (number)<br>Time (days)<br>Cost (% of income per capita)<br>Reliability of supply and transparency of tariffs index (0–8)<br><b>Registering property</b> (rank)<br>DTF score for registering property (0–100)<br>Procedures (number)<br>Time (days)<br>Cost (% of property value)<br>Quality of land administration index (0–30)<br><b>LAO PDR</b><br>Ease of doing business rank (1–190)<br>Starting a business (rank)   | 44.19<br>7<br>125<br>814.4<br>0<br>8<br>90.21<br>3<br>3.5<br>0.2<br>24.0<br>141<br>164   | Paying taxes (rank)         DTF score for paying taxes (0–100)         Payments (number per year)         Time (hours per year)         Total tax and contribution rate (% of profit)         Postfiling index (0–100)         East Asia & Pacific         Overall distance to frontier (DTF) score (0–100)         Getting credit (rank)   |  |
| × | DTF score for getting electricity (0–100)<br>Procedures (number)<br>Time (days)<br>Cost (% of income per capita)<br>Reliability of supply and transparency of tariffs index (0–8)<br><b>Registering property</b> (rank)<br>DTF score for registering property (0–100)<br>Procedures (number)<br>Time (days)<br>Cost (% of property value)<br>Quality of land administration index (0–30)<br><b>LAO PDR</b><br>Ease of doing business rank (1–190)<br>Starting a business (rank)<br>DTF score for starting a business (0–100)  | 44.19<br>7<br>125<br>814.4<br>0<br>8<br>90.21<br>3<br>3.5<br>2<br>2.4.0<br>141<br>164<br>72.56   | Paying taxes (rank)         DTF score for paying taxes (0–100)         Payments (number per year)         Time (hours per year)         Total tax and contribution rate (% of profit)         Postfiling index (0–100)         East Asia & Pacific         Overall distance to frontier (DTF) score (0–100)         Getting credit (rank)         DTF score for getting credit (0–100)  |  |
| × | DTF score for getting electricity (0–100)<br>Procedures (number)<br>Time (days)<br>Cost (% of income per capita)<br>Reliability of supply and transparency of tariffs index (0–8)<br><b>Registering property</b> (rank)<br>DTF score for registering property (0–100)<br>Procedures (number)<br>Time (days)<br>Cost (% of property value)<br>Quality of land administration index (0–30)<br><b>LAO PDR</b><br>Ease of doing business rank (1–190)<br>Starting a business (rank)   | 44.19<br>7<br>125<br>814.4<br>0<br>8<br>90.21<br>3<br>3.5<br>0.2<br>24.0<br>141<br>164   | Paying taxes (rank)         DTF score for paying taxes (0–100)         Payments (number per year)         Time (hours per year)         Total tax and contribution rate (% of profit)         Postfiling index (0–100)         East Asia & Pacific         Overall distance to frontier (DTF) score (0–100)         Getting credit (rank)   |  |
| × | DTF score for getting electricity (0–100)<br>Procedures (number)<br>Time (days)<br>Cost (% of income per capita)<br>Reliability of supply and transparency of tariffs index (0–8)<br><b>Registering property</b> (rank)<br>DTF score for registering property (0–100)<br>Procedures (number)<br>Time (days)<br>Cost (% of property value)<br>Quality of land administration index (0–30)<br>LAO PDR<br>Ease of doing business rank (1–190)<br>Starting a business (rank)<br>DTF score for starting a business (0–100)<br>Procedures (number)<br>Time (days)<br>Cost (% of income per capita)  | 44.19<br>7<br>125<br>814.4<br>0<br>8<br>90.21<br>3<br>3.5<br>0.2<br>24.0<br>141<br>164<br>72.56<br>8<br>6<br>7<br>3.5  | Paying taxes (rank)         DTF score for paying taxes (0–100)         Payments (number per year)         Time (hours per year)         Total tax and contribution rate (% of profit)         Postfiling index (0–100)         East Asia & Pacific         Overall distance to frontier (DTF) score (0–100)         Getting credit (rank)         DTF score for getting credit (0–100)         Strength of legal rights index (0–12)         Depth of credit information index (0–8)         Credit bureau coverage (% of adults)   |  |
| × | DTF score for getting electricity (0–100)<br>Procedures (number)<br>Time (days)<br>Cost (% of income per capita)<br>Reliability of supply and transparency of tariffs index (0–8)<br><b>Registering property</b> (rank)<br>DTF score for registering property (0–100)<br>Procedures (number)<br>Time (days)<br>Cost (% of property value)<br>Quality of land administration index (0–30)<br><b>LAO PDR</b><br>Ease of doing business rank (1–190)<br><b>Starting a business</b> (rank)<br>DTF score for starting a business (0–100)<br>Procedures (number)<br>Time (days)<br>Cost (% of income per capita)<br>Minimum capital (% of income per capita)  | 44.19<br>7<br>125<br>814.4<br>0<br>8<br>90.21<br>3<br>3.5<br>0.2<br>24.0<br>141<br>164<br>72.56<br>8<br>67   | Paying taxes (rank)         DTF score for paying taxes (0–100)         Payments (number per year)         Time (hours per year)         Total tax and contribution rate (% of profit)         Postfiling index (0–100)         East Asia & Pacific         Overall distance to frontier (DTF) score (0–100)         Getting credit (rank)         DTF score for getting credit (0–100)         Strength of legal rights index (0–12)         Depth of credit information index (0–8)         Credit bureau coverage (% of adults)         Credit registry coverage (% of adults)  |  |
| × | DTF score for getting electricity (0–100)<br>Procedures (number)<br>Time (days)<br>Cost (% of income per capita)<br>Reliability of supply and transparency of tariffs index (0–8)<br><b>Registering property</b> (rank)<br>DTF score for registering property (0–100)<br>Procedures (number)<br>Time (days)<br>Cost (% of property value)<br>Quality of land administration index (0–30)<br><b>LAO PDR</b><br>Ease of doing business rank (1–190)<br><b>Starting a business</b> (rank)<br>DTF score for starting a business (0–100)<br>Procedures (number)<br>Time (days)<br>Cost (% of income per capita)<br>Minimum capital (% of income per capita)<br><b>Dealing with construction permits</b> (rank)   | 44.19<br>7<br>125<br>814.4<br>0<br>8<br>90.21<br>3<br>3.5<br>0.2<br>24.0<br>141<br>164<br>72.56<br>8<br>67<br>3.5<br>0.0<br>2<br>40  | Paying taxes (rank)         DTF score for paying taxes (0–100)         Payments (number per year)         Time (hours per year)         Total tax and contribution rate (% of profit)         Postfiling index (0–100)         East Asia & Pacific         Overall distance to frontier (DTF) score (0–100)         Getting credit (rank)         DTF score for getting credit (0–100)         Strength of legal rights index (0–12)         Depth of credit information index (0–8)         Credit bureau coverage (% of adults)         Credit registry coverage (% of adults)         Protecting minority investors (rank)   |  |
| × | DTF score for getting electricity (0–100)<br>Procedures (number)<br>Time (days)<br>Cost (% of income per capita)<br>Reliability of supply and transparency of tariffs index (0–8)<br><b>Registering property</b> (rank)<br>DTF score for registering property (0–100)<br>Procedures (number)<br>Time (days)<br>Cost (% of property value)<br>Quality of land administration index (0–30)<br><b>LAO PDR</b><br>Ease of doing business rank (1–190)<br><b>Starting a business</b> (rank)<br>DTF score for starting a business (0–100)<br>Procedures (number)<br>Time (days)<br>Cost (% of income per capita)<br>Minimum capital (% of income per capita)  | 44.19<br>7<br>125<br>814.4<br>0<br><b>8</b><br>90.21<br>3<br>3.55<br>0.2<br>24.0<br><b>141</b><br>164<br><b>72.56</b><br>8<br>67<br>3.5<br>0.0   | Paying taxes (rank)         DTF score for paying taxes (0–100)         Payments (number per year)         Time (hours per year)         Total tax and contribution rate (% of profit)         Postfiling index (0–100)         East Asia & Pacific         Overall distance to frontier (DTF) score (0–100)         Getting credit (rank)         DTF score for getting credit (0–100)         Strength of legal rights index (0–12)         Depth of credit information index (0–8)         Credit bureau coverage (% of adults)         Credit registry coverage (% of adults)  |  |
| × | DTF score for getting electricity (0–100)<br>Procedures (number)<br>Time (days)<br>Cost (% of income per capita)<br>Reliability of supply and transparency of tariffs index (0–8)<br><b>Registering property</b> (rank)<br>DTF score for registering property (0–100)<br>Procedures (number)<br>Time (days)<br>Cost (% of property value)<br>Quality of land administration index (0–30)<br><b>LAO PDR</b><br><b>Ease of doing business rank (1–190)</b><br><b>Starting a business (rank)</b><br>DTF score for starting a business (0–100)<br>Procedures (number)<br>Time (days)<br>Cost (% of income per capita)<br>Minimum capital (% of income per capita)<br>DTF score for dealing with construction permits (nank)<br>DTF score for dealing with construction permits (0–100)<br>Procedures (number)<br>Time (days)  | 44.19<br>7<br>125<br>814.4<br>0<br>8<br>90.21<br>3<br>3.5<br>0.2<br>24.0<br>141<br>164<br>72.56<br>8<br>67<br>3.5<br>0.0<br>40<br>75.25<br>11<br>83  | Paying taxes (rank)         DIF score for paying taxes (0–100)         Payments (number per year)         Time (hours per year)         Total tax and contribution rate (% of profit)         Postfiling index (0–100)         East Asia & Pacific         Overall distance to frontier (DTF) score (0–100)         Getting credit (rank)         DTF score for getting credit (0–100)         Strength of legal rights index (0–12)         Depth of credit information index (0–8)         Credit bureau coverage (% of adults)         Credit registry coverage (% of adults)         Protecting minority investors (rank)         DTF score for protecting minority investors (0–100)         Extent of disclosure index (0–10)   |  |
| × | DTF score for getting electricity (0–100)<br>Procedures (number)<br>Time (days)<br>Cost (% of income per capita)<br>Reliability of supply and transparency of tariffs index (0–8)<br><b>Registering property</b> (rank)<br>DTF score for registering property (0–100)<br>Procedures (number)<br>Time (days)<br>Cost (% of property value)<br>Quality of land administration index (0–30)<br><b>LAO PDR</b><br>Ease of doing business rank (1–190)<br><b>Starting a business</b> (rank)<br>DTF score for starting a business (0–100)<br>Procedures (number)<br>Time (days)<br>Cost (% of income per capita)<br>Minimum capital (% of income per capita)<br>DTF score for dealing with construction permits (rank)<br>DTF score for dealing with construction permits (value)<br>Procedures (number)  | 44.19<br>7<br>125<br>814.4<br>0<br>8<br>90.21<br>3<br>3.55<br>0.2<br>24.0<br>141<br>164<br>72.56<br>8<br>67<br>3.55<br>0.0<br>0<br>0<br>75.25<br>11  | Paying taxes (rank)         DTF score for paying taxes (0–100)         Payments (number per year)         Time (hours per year)         Total tax and contribution rate (% of profit)         Postfiling index (0–100)         East Asia & Pacific         Overall distance to frontier (DTF) score (0–100)         Getting credit (rank)         DTF score for getting credit (0–100)         Strength of legal rights index (0–12)         Depth of credit information index (0–8)         Credit bureau coverage (% of adults)         Credit registry coverage (% of adults)         Potecting minority investors (rank)         DTF score for protecting minority investors (0–100)         Extent of disclosure index (0–10)  |  |
| × | DTF score for getting electricity (0–100)<br>Procedures (number)<br>Time (days)<br>Cost (% of income per capita)<br>Reliability of supply and transparency of tariffs index (0–8)<br><b>Registering property</b> (rank)<br>DTF score for registering property (0–100)<br>Procedures (number)<br>Time (days)<br>Cost (% of property value)<br>Quality of land administration index (0–30)<br><b>LAO PDR</b><br>Ease of doing business rank (1–190)<br><b>Starting a business</b> (rank)<br>DTF score for starting a business (0–100)<br>Procedures (number)<br>Time (days)<br>Cost (% of income per capita)<br>Minimum capital (% of income per capita)<br>DTF score for dealing with construction permits (0–100)<br>Procedures (number)<br>Time (days)<br>Cost (% of warehouse value)<br>Building quality control index (0–15)   | 44.19<br>7<br>125<br>814.4<br>0<br>8<br>90.21<br>3<br>3.5<br>0.2<br>24.0<br>141<br>164<br>72.56<br>8<br>67<br>3.5<br>0.0<br>75.25<br>11<br>83<br>0.4<br>6.5  | Paying taxes (rank)         DIF score for paying taxes (0–100)         Payments (number per year)         Time (hours per year)         Total tax and contribution rate (% of profit)         Postfiling index (0–100)         East Asia & Pacific         Overall distance to frontier (DTF) score (0–100)         Getting credit (rank)         DIF score for getting credit (0–100)         Strength of legal rights index (0–12)         Depth of credit information index (0–8)         Credit bureau coverage (% of adults)         Credit registry coverage (% of adults)         Protecting minority investors (rank)         DIF score for protecting minority investors (0–100)         Extent of disclosure index (0–10)         Extent of director liability index (0–10)         Extent of director liability index (0–10)         Extent of ownership and control index (0–10)         Extent of ownership and control index (0–10)   |  |
| × | DTF score for getting electricity (0–100)<br>Procedures (number)<br>Time (days)<br>Cost (% of income per capita)<br>Reliability of supply and transparency of tariffs index (0–8)<br><b>Registering property</b> (rank)<br>DTF score for registering property (0–100)<br>Procedures (number)<br>Time (days)<br>Cost (% of property value)<br>Quality of land administration index (0–30)<br><b>LAO PDR</b><br>Ease of doing business rank (1–190)<br>Starting a business (nank)<br>DTF score for starting a business (0–100)<br>Procedures (number)<br>Time (days)<br>Cost (% of income per capita)<br>Minimum capital (% of income per capita)<br>DTF score for dealing with construction permits (0–100)<br>Procedures (number)<br>Time (days)<br>Cost (% of with construction permits (0–100)<br>Procedures (number)<br>Time (days)  | 44.19<br>7<br>125<br>814.4<br>0<br>8<br>90.21<br>3<br>3<br>5<br>0.2<br>24.0<br>141<br>164<br>72.56<br>8<br>67<br>3.5<br>0.0<br>111<br>164<br>72.55<br>11<br>13<br>8<br>0.4   | Paying taxes (rank)         DTF score for paying taxes (0–100)         Payments (number per year)         Time (hours per year)         Total tax and contribution rate (% of profit)         Postfiling index (0–100)         East Asia & Pacific         Overall distance to frontier (DTF) score (0–100)         Getting credit (rank)         DTF score for getting credit (0–100)         Strength of legal rights index (0–12)         Depth of credit information index (0–8)         Credit tregistry coverage (% of adults)         Protecting minority investors (rank)         DTF score for protecting minority investors (0–100)         Extent of disclosure index (0–10)         Extent of director liability index (0–10)         Extent of shareholder suits index (0–10)         Extent of shareholder suits index (0–10)   |  |
| × | DTF score for getting electricity (0–100)<br>Procedures (number)<br>Time (days)<br>Cost (% of income per capita)<br>Reliability of supply and transparency of tariffs index (0–8)<br><b>Registering property</b> (rank)<br>DTF score for registering property (0–100)<br>Procedures (number)<br>Time (days)<br>Cost (% of property value)<br>Quality of land administration index (0–30)<br><b>LAO PDR</b><br>Ease of doing business rank (1–190)<br><b>Starting a business</b> (rank)<br>DTF score for starting a business (0–100)<br>Procedures (number)<br>Time (days)<br>Cost (% of income per capita)<br>Minimum capital (% of income per capita)<br>DTF score for dealing with construction permits (rank)<br>DTF score for dealing with construction permits (0–100)<br>Procedures (number)<br>Time (days)<br>Cost (% of warehouse value)<br>Building quality control index (0–15)<br><b>Getting electricity</b> (rank)<br>DTF score for getting electricity (0–100)<br>Procedures (number)  | 44.19<br>7<br>125<br>814.4<br>0<br>8<br>90.21<br>3<br>3.5<br>0.2<br>24.0<br>141<br>164<br>72.56<br>8<br>67<br>3.5<br>0.0<br>75.25<br>118<br>83<br>0.4<br>6.59<br>149<br>52.65<br>6   | Paying taxes (rank)         DIF score for paying taxes (0–100)         Payments (number per year)         Time (hours per year)         Total tax and contribution rate (% of profit)         Postfiling index (0–100)         East Asia & Pacific         Overall distance to frontier (DTF) score (0–100)         Getting credit (rank)         DIF score for getting credit (0–100)         Strength of legal rights index (0–12)         Depth of credit information index (0–8)         Credit bureau coverage (% of adults)         Credit registry coverage (% of adults)         DIF score for protecting minority investors (rank)         DIF score for protecting minority investors (0–100)         Extent of disclosure index (0–10)         Extent of director liability index (0–10)         Extent of director liability index (0–10)         Extent of ownership and control index (0–10)         Extent of corporate transparency index (0–10)  |  |
| × | DTF score for getting electricity (0–100)<br>Procedures (number)<br>Time (days)<br>Cost (% of income per capita)<br>Reliability of supply and transparency of tariffs index (0–8)<br><b>Registering property</b> (rank)<br>DTF score for registering property (0–100)<br>Procedures (number)<br>Time (days)<br>Cost (% of property value)<br>Quality of land administration index (0–30)<br><b>LAO PDR</b><br>Ease of doing business rank (1–190)<br>Starting a business (rank)<br>DTF score for starting a business (0–100)<br>Procedures (number)<br>Time (days)<br>Cost (% of income per capita)<br>Minimum capital (% of income per capita)<br>DTF score for dealing with construction permits (0–100)<br>Procedures (number)<br>Time (days)<br>Cost (% of warehouse value)<br>Building quality control index (0–15)<br><b>Getting electricity</b> (rank)<br>DTF score for getting electricity (0–100)  | 44.19<br>7<br>125<br>814.4<br>0<br>8<br>90.21<br>3<br>3.5<br>0.2<br>24.0<br>141<br>164<br>72.56<br>8<br>67<br>3.5<br>0.0<br>75.25<br>11<br>8<br>0.0<br>75.25<br>11<br>8<br>3.0,4<br>6,5<br>149<br>52.65  | Paying taxes (rank)         DTF score for paying taxes (0–100)         Payments (number per year)         Time (hours per year)         Total tax and contribution rate (% of profit)         Postfiling index (0–100)         East Asia & Pacific         Overall distance to frontier (DTF) score (0–100)         Getting credit (rank)         DTF score for getting credit (0–100)         Strength of legal rights index (0–12)         Depth of credit information index (0–8)         Credit tregistry coverage (% of adults)         Protecting minority investors (rank)         DTF score for protecting minority investors (0–100)         Extent of disclosure index (0–10)         Extent of shareholder suits index (0–10)         Extent of shareholder suits index (0–10)         Extent of ownership and control index (0–10)         Extent of corporate transparency index (0–10)  |  |
| × | DTF score for getting electricity (0–100)<br>Procedures (number)<br>Time (days)<br>Cost (% of income per capita)<br>Reliability of supply and transparency of tariffs index (0–8)<br><b>Registering property</b> (rank)<br>DTF score for registering property (0–100)<br>Procedures (number)<br>Time (days)<br>Cost (% of property value)<br>Quality of land administration index (0–30)<br><b>LAO PDR</b><br>Ease of doing business rank (1–190)<br>Starting a business (rank)<br>DTF score for starting a business (0–100)<br>Procedures (number)<br>Time (days)<br>Cost (% of income per capita)<br>Minimum capital (% of income per capita)<br>DF score for dealing with construction permits (rank)<br>DTF score for dealing with construction permits (0–100)<br>Procedures (number)<br>Time (days)<br>Cost (% of warehouse value)<br>Building quality control index (0–15)<br><b>Getting electricity</b> (rank)<br>DTF score for getting electricity (0–100)<br>Procedures (number)<br>Time (days)   | 44.19<br>7<br>125<br>814.4<br>0<br>8<br>90.21<br>3<br>3.5<br>0.2<br>24.0<br>141<br>164<br>72.56<br>8<br>67<br>3.5<br>0.0<br>75.25<br>111<br>83<br>0.4<br>6.5<br>149<br>52.65<br>6<br>134   | Paying taxes (rank)         DIF score for paying taxes (0–100)         Payments (number per year)         Time (hours per year)         Total tax and contribution rate (% of profit)         Postfiling index (0–100)         East Asia & Pacific         Overall distance to frontier (DTF) score (0–100)         Getting credit (rank)         DTF score for getting credit (0–100)         Strength of legal rights index (0–12)         Depth of credit information index (0–8)         Credit bureau coverage (% of adults)         Credit bureau coverage (% of adults)         Credit of correcting minority investors (rank)         DTF score for protecting minority investors (0–100)         Extent of disclosure index (0–10)         Extent of director liability index (0–10)         Extent of downership and control index (0–10)         Extent of corporate transparency index (0–10) |  |
| × | DTF score for getting electricity (0–100)<br>Procedures (number)<br>Time (days)<br>Cost (% of income per capita)<br>Reliability of supply and transparency of tariffs index (0–8)<br><b>Registering property (rank)</b><br>DTF score for registering property (0–100)<br>Procedures (number)<br>Time (days)<br>Cost (% of property value)<br>Quality of land administration index (0–30)<br><b>LAO PDR</b><br>Ease of doing business rank (1–190)<br><b>Starting a business (rank)</b><br>DTF score for starting a business (0–100)<br>Procedures (number)<br>Time (days)<br>Cost (% of income per capita)<br>Minimum capital (% of income per capita)<br>DTF score for dealing with construction permits (rank)<br>DTF score for dealing with construction permits (0–100)<br>Procedures (number)<br>Time (days)<br>Cost (% of warehouse value)<br>Building quality control index (0–15)<br><b>Getting electricity (rank)</b><br>DTF score for getting electricity (0–100)<br>Procedures (number)<br>Time (days)<br>Cost (% of income per capita)<br>Reliability of supply and transparency of tariffs index (0–8)   | 44.19<br>7<br>125<br>814.4<br>0<br>8<br>90.21<br>3<br>3.5<br>0.2<br>24.0<br>141<br>72.56<br>8<br>67<br>3.5<br>0.0<br>75.25<br>111<br>8<br>3<br>0.4<br>6.5<br>149<br>52.65<br>6<br>134<br>1,132.5<br>2  | Paying taxes (rank)         DIF score for paying taxes (0–100)         Payments (number per year)         Time (hours per year)         Total tax and contribution rate (% of profit)         Postfiling index (0–100)         East Asia & Pacific         Overall distance to frontier (DTF) score (0–100)         Getting credit (rank)         DIF score for getting credit (0–100)         Strength of legal rights index (0–12)         Dept of credit information index (0–3)         Credit bureau coverage (% of adults)         Credit toureau coverage (% of adults)         Extent of disclosure index (0–10)         Extent of onvership and control index (0–10)         Extent of onvership and control index (0–10)         Extent of corporate transparency index (0–10)         Extent of inder per year)         DTF score for paying taxes (0–100)         Paying taxes (rank)         DTF score for paying taxes (0–100)         Paying taxe (r   |  |
| × | DTF score for getting electricity (0–100)<br>Procedures (number)<br>Time (days)<br>Cost (% of income per capita)<br>Reliability of supply and transparency of tariffs index (0–8)<br><b>Registering property</b> (rank)<br>DTF score for registering property (0–100)<br>Procedures (number)<br>Time (days)<br>Cost (% of property value)<br>Quality of land administration index (0–30)<br><b>LAO PDR</b><br>Ease of doing business rank (1–190)<br><b>Starting a business</b> (rank)<br>DTF score for starting a business (0–100)<br>Procedures (number)<br>Time (days)<br>Cost (% of income per capita)<br>Minimum capital (% of income per capita)<br>DTF score for dealing with construction permits (0–100)<br>Procedures (number)<br>Time (days)<br>Cost (% of warehouse value)<br>Building quality control index (0–15)<br><b>Getting electricity</b> (rank)<br>DTF score for getting electricity (0–100)<br>Procedures (number)<br>Time (days)<br>Cost (% of income per capita)<br>Reliability of supply and transparency of tariffs index (0–8)<br><b>Registering property</b> (rank)<br>DTF score for registering property (0–100)   | 44.19<br>7<br>125<br>814.4<br>0<br>8<br>90.21<br>3<br>3.5<br>0.2<br>24.0<br>141<br>164<br>72.56<br>8<br>6<br>7<br>3.5<br>0.0<br>40<br>75.25<br>11<br>83<br>0.4<br>6.5<br>134<br>9<br>52.65<br>6<br>134<br>1,132,5<br>2<br>65<br>69.55                                  | Paying taxes (rank)         DIF score for paying taxes (0–100)         Payments (number per year)         Time (hours per year)         Total tax and contribution rate (% of profit)         Postfiling index (0–100)         East Asia & Pacific         Overall distance to frontier (DTF) score (0–100)         Getting credit (rank)         DTF score for getting credit (0–100)         Strength of legal rights index (0–12)         Depth of credit information index (0–8)         Credit bureau coverage (% of adults)         Credit togistry coverage (% of adults)         Credit disclosure index (0–10)         Extent of disclosure index (0–10)         Extent of director liability index (0–10)         Extent of dorenship and control index (0–10)         Extent of corporate transparency index (0–10)         Extent of paynet (number per year)         Time (hours per year)   |  |
| × | DTF score for getting electricity (0–100)<br>Procedures (number)<br>Time (days)<br>Cost (% of income per capita)<br>Reliability of supply and transparency of tariffs index (0–8)<br><b>Registering property (rank)</b><br>DTF score for registering property (0–100)<br>Procedures (number)<br>Time (days)<br>Cost (% of property value)<br>Quality of land administration index (0–30)<br><b>LAO PDR</b><br><b>Ease of doing business rank (1–190)</b><br><b>Starting a business (rank)</b><br>DTF score for starting a business (0–100)<br>Procedures (number)<br>Time (days)<br>Cost (% of income per capita)<br>Minimum capital (% of income per capita)<br>DEF score for dealing with construction permits (rank)<br>DTF score for dealing with construction permits (0–100)<br>Procedures (number)<br>Time (days)<br>Cost (% of income per capita)<br>DEF score for getting electricity (0–100)<br>Procedures (number)<br>Time (days)<br>Cost (% of income per capita)<br>DTF score for getting electricity (0–100)<br>Procedures (number)<br>Time (days)<br>Cost (% of income per capita)<br>Reliability of supply and transparency of tariffs index (0–8)<br><b>Registering property</b> (rank)<br>DTF score for registering property (0–100)<br>Procedures (number) | 44.19<br>7<br>125<br>814.4<br>0<br>8<br>90.21<br>3<br>3.5<br>0.2<br>24.0<br>141<br>72.56<br>8<br>67<br>7.25<br>11<br>164<br>72.56<br>8<br>67<br>3.5<br>0.0<br>75.25<br>11<br>18<br>8<br>0.4<br>6.5<br>9<br>149<br>52.65<br>6<br>134<br>1,132.5<br>2<br>2<br>69.55<br>4 | Paying taxes (rank)         DIF score for paying taxes (0–100)         Payments (number per year)         Time (hours per year)         Total tax and contribution rate (% of profit)         Postfiling index (0–100)         East Asia & Pacific         Overall distance to frontier (DTF) score (0–100)         Getting credit (rank)         DIF score for getting credit (0–100)         Strength of legal rights index (0–12)         Dept of credit information index (0–8)         Credit bureau coverage (% of adults)         Credit tource index (0–10)         Extent of disclosure index (0–10)         Extent of overship and control index (0–10)         Extent of onvership and control index (0–10)         Extent of corporate transparency index (0–10)         Extent of the paying taxes (rank)         DTF score for paying taxes (0–100)         Paying taxes (rank)         DTF sco   |  |
| × | DTF score for getting electricity (0–100)<br>Procedures (number)<br>Time (days)<br>Cost (% of income per capita)<br>Reliability of supply and transparency of tariffs index (0–8)<br><b>Registering property</b> (rank)<br>DTF score for registering property (0–100)<br>Procedures (number)<br>Time (days)<br>Cost (% of property value)<br>Quality of land administration index (0–30)<br><b>LAO PDR</b><br>Ease of doing business rank (1–190)<br><b>Starting a business</b> (rank)<br>DTF score for starting a business (0–100)<br>Procedures (number)<br>Time (days)<br>Cost (% of income per capita)<br>Minimum capital (% of income per capita)<br>DTF score for dealing with construction permits (0–100)<br>Procedures (number)<br>Time (days)<br>Cost (% of warehouse value)<br>Building quality control index (0–15)<br><b>Getting electricity</b> (rank)<br>DTF score for getting electricity (0–100)<br>Procedures (number)<br>Time (days)<br>Cost (% of income per capita)<br>Reliability of supply and transparency of tariffs index (0–8)<br><b>Registering property</b> (rank)<br>DTF score for registering property (0–100)   | 44.19<br>7<br>125<br>814.4<br>0<br>8<br>90.21<br>3<br>3.5<br>0.2<br>24.0<br>141<br>164<br>72.56<br>8<br>6<br>7<br>3.5<br>0.0<br>40<br>75.25<br>11<br>83<br>0.4<br>6.5<br>134<br>9<br>52.65<br>6<br>134<br>1,132,5<br>2<br>65<br>69.55                                  | Paying taxes (rank)         DIF score for paying taxes (0–100)         Payments (number per year)         Time (hours per year)         Total tax and contribution rate (% of profit)         Postfiling index (0–100)         East Asia & Pacific         Overall distance to frontier (DTF) score (0–100)         Getting credit (rank)         DIF score for getting credit (0–100)         Strength of legal rights index (0–12)         Dept of credit information index (0–8)         Credit bureau coverage (% of adults)         Credit tource index (0–10)         Extent of disclosure index (0–10)         Extent of overship and control index (0–10)         Extent of onvership and control index (0–10)         Extent of corporate transparency index (0–10)         Extent of the paying taxes (rank)         DTF score for paying taxes (0–100)         Paying taxes (rank)         DTF sco   |  |

| 61.23         | GNI per capita (US\$)<br>Population   | 39,050<br>4,052,584 |
|---------------|---|---------------------|
| 133           | Trading across borders (rank)   | 154                 |
| 35.00         | DTF score for trading across borders (0–100)  | 54.24               |
| 1             | Time to export  |                     |
| 6<br>31.0     | Documentary compliance (hours)<br>Border compliance (hours)   | 72<br>96            |
| 15.0          | Cost to export  |                     |
| 0.4           | Documentary compliance (US\$)   | 191                 |
| 81<br>55.00   | Border compliance (US\$)<br>Time to import  | 602                 |
| 4             | Documentary compliance (hours)  | 96                  |
| 9             | Border compliance (hours)   | 89                  |
| 4             | Cost to import<br>Documentary compliance (US\$)   | 332                 |
| 5             | Border compliance (US\$)  | 491                 |
| 8             | For the second | 7                   |
| 6             | Enforcing contracts (rank)<br>DTF score for enforcing contracts (0–100)   | 73<br>59.58         |
| 92.48         | Time (days)   | 566                 |
| 12            | Cost (% of claim)   | 18.6                |
| 98<br>13.0    | Quality of judicial processes index (0–18)  | 6.5                 |
| t applicable  | Resolving insolvency (rank)   | 110                 |
|               | DTF score for resolving insolvency (0–100)  | 39.44               |
|               | Time (years)<br>Cost (% of estate)  | 4.2<br>10.0         |
|               | Recovery rate (cents on the dollar)   | 32.6                |
|               | Strength of insolvency framework index (0–16)   | 7.0                 |
|               | GNI per capita (US\$)   | 1,100               |
| 65.70         | Population  | 6,082,700           |
| 29            | Trading across borders (rank)   | 84                  |
| 75.00         | DTF score for trading across borders (0–100)  | 73.34               |
| 9<br>6        | Time to export<br>Documentary compliance (hours)  | 2                   |
| 37.0          | Border compliance (hours)   | 20                  |
| 0.0           | Cost to export  |                     |
| 51            | Documentary compliance (US\$)<br>Border compliance (US\$)   | 145<br>445          |
| 61.67         | Time to import  |                     |
| 7             | Documentary compliance (hours)  | 30                  |
| 5<br>8        | Border compliance (hours)<br>Cost to import   | 7.                  |
| 4             | Documentary compliance (US\$)   | 200                 |
| 6             | Border compliance (US\$)  | 512                 |
| 7             | Enforcing contracts (rank)  | 139                 |
| 151           | DTF score for enforcing contracts (0–100)   | 48.5                |
| 56.55         | Time (days)   | 410                 |
| 51<br>225     | Cost (% of claim)<br>Quality of judicial processes index (0–18)   | 47.0<br>4.0         |
| 29.0          |   |                     |
| 37.38         | Resolving insolvency (rank)   | 119<br>37.6         |
|               | DTF score for resolving insolvency (0–100)<br>Time (years)  | 57.0                |
|               | Cost (% of estate)  | 15.0                |
|               | Recovery rate (cents on the dollar)   | 35.2                |
|               | Strength of insolvency framework index (0–16)   | 6.0                 |
| 53.01         | GNI per capita (US\$) Population  | 2,150<br>6,758,353  |
|               |   |                     |
| 77<br>55.00   | Trading across borders (rank)<br>DTF score for trading across borders (0–100)   | 124<br>62.98        |
| 6             | Time to export  |                     |
| 5             | Documentary compliance (hours)  | 210                 |
| 0.0<br>11.2   | Border compliance (hours)<br>Cost to export   | 12                  |
|               | Documentary compliance (US\$)   | 23                  |
| 172           | Border compliance (US\$)  | 73                  |
| 31.67<br>6    | Time to import<br>Documentary compliance (hours)  | 216                 |
| 1             | Border compliance (hours)   | 14                  |
| 3<br>4        | Cost to import  | 11!                 |
| 4             | Documentary compliance (US\$)<br>Border compliance (US\$)   | 11:                 |
| 1             |   |                     |
| 150           | Enforcing contracts (rank)  | 9                   |
| 156<br>54.18  | DTF score for enforcing contracts (0–100)<br>Time (days)  | 56.22<br>443        |
| 35            | Cost (% of claim)   | 31.6                |
| 362           | Quality of judicial processes index (0–18)  | 5.5                 |
| 26.2<br>18.57 | Resolving insolvency (rank)   | 168                 |
| 10.57         | DTF score for resolving insolvency (0-100)  | 0.00                |
|               | Time (years)  | no practic          |
|               |   |                     |
|               | Cost (% of estate)<br>Recovery rate (cents on the dollar)   | no practice<br>0.0  |

🗸 Reform

Note: Most indicator sets refer to a case scenario in the largest business city of an economy, though for 11 economies the data are a population-weighted average for the two largest business cities. For some indicators a result of "no practice" may be recorded for an economy; see the data notes for more details. In starting a business, procedures (number), time (days) and cost (% of income per capita) are calculated as the average of both men and women. For the postfiling index, a result of "not applicable" may be recorded for an economy.

✓ Reform making it easier to do business
★ Change making it more difficult to do business

| LATVIA<br>Ease of doing business rank (1–190)   | 19                 |  |
|---|--------------------|--|
| Starting a business (rank)<br>DTF score for starting a business (0–100)                             | 21<br>94.11        |  |
| Procedures (number)<br>Time (days)  | 4<br>5.5           |  |
| Cost (% of income per capita)<br>Minimum capital (% of income per capita)                           | 1.8<br>0.0         |  |
| Dealing with construction permits (rank)<br>DTF score for dealing with construction permits (0–100) | 49<br>73.41        |  |
| Procedures (number)<br>Time (days)  | 14                 |  |
| Cost (% of warehouse value)<br>Building quality control index (0–15)                                | 0.5<br>12.0        |  |
| Getting electricity (rank)<br>DTF score for getting electricity (0–100)                             | 62<br>79.05        |  |
| Procedures (number)<br>Time (days)  | 4<br>107           |  |
| Cost (% of income per capita)<br>Reliability of supply and transparency of tariffs index (0–8)      | 278.1<br>6         |  |
| Registering property (rank)<br>DTF score for registering property (0–100)                           | 22<br>81.87        |  |
| Procedures (number)<br>Time (days)  | 4<br>16.5          |  |
| Cost (% of property value)<br>Quality of land administration index (0–30)                           | 2.0<br>22.0        |  |
| LEBANON<br>Ease of doing business rank (1–190)  | 133                |  |
| Starting a business (rank)  | 143                |  |
| DTF score for starting a business (0–100)<br>Procedures (number)                                    | 78.17<br>8         |  |
| Time (days)<br>Cost (% of income per capita)<br>Minimum capital (% of income per capita)            | 15<br>42.0<br>42.3 |  |
| Dealing with construction permits (rank)  | 142                |  |
| DTF score for dealing with construction permits (0–100)<br>Procedures (number)                      | 59.66<br>19        |  |
| Time (days)<br>Cost (% of warehouse value)  | 249<br>5.6         |  |
| Building quality control index (0-15)   | 13.0               |  |
| Getting electricity (rank)<br>DTF score for getting electricity (0–100)                             | 123<br>60.07       |  |
| Procedures (number)<br>Time (days)  | 5<br>75            |  |
| Cost (% of income per capita)<br>Reliability of supply and transparency of tariffs index (0–8)      | 130.2<br>0         |  |
| Registering property (rank)<br>DTF score for registering property (0–100)                           | 102<br>59.93       |  |
| Procedures (number)<br>Time (days)  | 8<br>34            |  |
| Cost (% of property value)<br>Quality of land administration index (0–30)                           | 5.9<br>16.0        |  |
| LESOTHO   | 101                |  |
| Ease of doing business rank (1–190) Starting a business (rank)                                      | <b>104</b><br>119  |  |
| DTF score for starting a business (0–100)<br>Procedures (number)                                    | 83.06<br>7         |  |
| Time (days)<br>Cost (% of income per capita)  | 29<br>7.7          |  |
| Minimum capital (% of income per capita)  | 0.0                |  |
| Dealing with construction permits (rank)<br>DTF score for dealing with construction permits (0–100) | 167<br>51.57       |  |
| Procedures (number)<br>Time (days)  | 10<br>183          |  |
| Cost (% of warehouse value)<br>Building quality control index (0–15)                                | 12.4<br>5.0        |  |
| Getting electricity (rank)<br>DTF score for getting electricity (0–100)                             | 152<br>52.09       |  |
| Procedures (number)<br>Time (days)  | 5<br>114           |  |
| Cost (% of income per capita)<br>Reliability of supply and transparency of tariffs index (0–8)      | 1,341.8<br>0       |  |
| Registering property (rank)<br>DTF score for registering property (0–100)                           | 109<br>58.12       |  |
| Procedures (number)<br>Time (days)  | 4<br>43            |  |
| Cost (% of property value)<br>Quality of land administration index (0–30)                           | 8.1<br>9.5         |  |
|   |                    |  |

|   | Reform making it ease |
|---|-----------------------|
| OECD high income<br>Overall distance to frontier (DTF) score (0-                              | -100) 79.26           |
| Getting credit (rank)   | 12                    |
| DTF score for getting credit (0-100)  | 85.00                 |
| Strength of legal rights index (0–12)<br>Depth of credit information index (0–8)              | 9<br>8                |
| Credit bureau coverage (% of adults)  | 43.1                  |
| Credit registry coverage (% of adults)  | 88.8                  |
| Protecting minority investors (rank)<br>DTF score for protecting minority investors (0–1      | 43<br>00) 63.33       |
| Extent of disclosure index (0–10)   | 5                     |
| Extent of director liability index (0–10)<br>Ease of shareholder suits index (0–10)           | 4                     |
| Extent of shareholder rights index (0-10)   | 7                     |
| Extent of ownership and control index (0–10)<br>Extent of corporate transparency index (0–10) | 5<br>8                |
| Paying taxes (rank)   | 13                    |
| DTF score for paying taxes (0–100)  | 89.79                 |
| Payments (number per year)<br>Time (hours per year)   | 7<br>168.5            |
| Total tax and contribution rate (% of profit)   | 35.9                  |
| Postfiling index (0–100)  | 98.11                 |
|   |                       |
|   |                       |
|   |                       |
| Middle East & North Africa  | -100) 54.67           |
| Overall distance to frontier (DTF) score (0-  |                       |
| Getting credit (rank)<br>DTF score for getting credit (0–100)                                 | 122<br>40.00          |
| Strength of legal rights index (0–12)<br>Depth of credit information index (0–8)              | 2<br>6                |
| Credit bureau coverage (% of adults)  | 0.0                   |
| Credit registry coverage (% of adults)  | 22.9                  |
| Protecting minority investors (rank)  | 138                   |
| DTF score for protecting minority investors (0–1<br>Extent of disclosure index (0–10)         | 00) 41.67<br>9        |
| Extent of director liability index (0-10)   | 1                     |
| Ease of shareholder suits index (0–10)<br>Extent of shareholder rights index (0–10)           | 5<br>4                |
| Extent of ownership and control index (0–10)  | 1                     |
| Extent of corporate transparency index (0–10)   | 5                     |
| Paying taxes (rank)<br>DTF score for paying taxes (0–100)                                     | 113<br>68.21          |
| Payments (number per year)  | 20                    |
| Time (hours per year)<br>Total tax and contribution rate (% of profit)                        | 181<br>30.3           |
| Postfiling index (0–100)  | 27.48                 |
|   |                       |
|   |                       |
|   |                       |
| Sub-Saharan Africa  |                       |
| Overall distance to frontier (DTF) score (0-  |                       |
| Getting credit (rank)<br>DTF score for getting credit (0–100)                                 | 77<br>55.00           |
| Strength of legal rights index (0–12)   | 5                     |
| Depth of credit information index (0–8)<br>Credit bureau coverage (% of adults)               | 6<br>7.5              |
| Credit registry coverage (% of adults)  | 0.0                   |
| Protecting minority investors (rank)  | 108                   |
| DTF score for protecting minority investors (0–1<br>Extent of disclosure index (0–10)         | 00) 50.00<br>3        |
| Extent of director liability index (0-10)   | 4                     |
| Ease of shareholder suits index (0–10)<br>Extent of shareholder rights index (0–10)           | 9<br>6                |
| Extent of ownership and control index (0-10)  | 3                     |
| Extent of corporate transparency index (0–10)   | 5                     |
| Paying taxes (rank)   | 111<br>68.68          |
| DTF score for paying taxes (0–100)<br>Payments (number per year)                              | 32                    |
| Time (hours per year)<br>Total tax and contribution rate (% of profit)                        | 333<br>13.6           |
| Postfiling index (0–100)  | 66.94                 |
|   |                       |
|   |                       |

| isier to  | o do business X Change making it more difficult                                  | to do business      |
|-----------|--|---------------------|
|           | NI per capita (US\$)<br>opulation  | 14,630<br>1,960,424 |
|           | ading across borders (rank)  | 25                  |
| Tii       | F score for trading across borders (0–100)<br>me to export                       | 95.26               |
| Bo        | ocumentary compliance (hours)<br>order compliance (hours)<br>ost to export       | 2<br>24             |
| Do<br>Bo  | ocumentary compliance (US\$)<br>order compliance (US\$)<br>me to import          | 35<br>150           |
| Do<br>Bo  | ocumentary compliance (hours)<br>order compliance (hours)<br>orst to import      | 1<br>0              |
| Do        | ocumentary compliance (US\$)<br>order compliance (US\$)                          | 0<br>0              |
|           | iforcing contracts (rank)  | 20                  |
|           | F score for enforcing contracts (0–100)<br>ne (days)                             | 71.66<br>469        |
|           | ost (% of claim)<br>Jality of judicial processes index (0–18)                    | 23.1<br>12.5        |
|           | esolving insolvency (rank)   | 53                  |
|           | F score for resolving insolvency (0–100)<br>ne (years)                           | 59.10<br>1.5        |
| Co        | ost (% of estate)  | 10.0                |
|           | covery rate (cents on the dollar)<br>rength of insolvency framework index (0–16) | 40.1<br>12.0        |
|           | NI per capita (US\$)<br>pulation   | 7,680<br>6,006,668  |
|           | ading across borders (rank)  | 140                 |
| DT        | F score for trading across borders (0–100)<br>me to export                       | 59.71               |
|           | ocumentary compliance (hours)<br>order compliance (hours)                        | 48<br>96            |
| Сс        | ost to export  | 100                 |
| Bo        | ocumentary compliance (US\$)<br>order compliance (US\$)                          | 410                 |
|           | <i>me to import</i><br>ocumentary compliance (hours)                             | 72                  |
| Bo        | order compliance (hours)   | 180                 |
| Do        | ocumentary compliance (US\$)<br>order compliance (US\$)                          | 135<br>695          |
|           | forcing contracts (rank)<br>F score for enforcing contracts (0–100)              | 134<br>49.85        |
| Tir       | ne (days)  | 721                 |
|           | ost (% of claim)<br>uality of judicial processes index (0–18)                    | 30.8<br>6.0         |
|           | esolving insolvency (rank)<br>F score for resolving insolvency (0–100)           | 147<br>29.42        |
|           | ne (years)<br>ost (% of estate)  | 3.0<br>15.0         |
| Re        | covery rate (cents on the dollar)  | 31.4                |
|           | rength of insolvency framework index (0–16) NI per capita (US\$)                 | 4.0<br><b>1,210</b> |
|           | pulation   | 2,203,821           |
| DT        | ading across borders (rank)<br>F score for trading across borders (0–100)        | 40<br>91.60         |
| Do        | <i>ne to export</i><br>ocumentary compliance (hours)<br>order compliance (hours) | 3<br>4              |
| Do        | ost to export<br>ocumentary compliance (US\$)<br>order compliance (US\$)         | 90<br>150           |
| Tiı<br>Do | me to import<br>ocumentary compliance (hours)                                    | 3                   |
|           | order compliance (hours)<br>ost to import  | 5                   |
| Do        | ocumentary compliance (US\$)<br>order compliance (US\$)                          | 90<br>150           |
|           | forcing contracts (rank)<br>F score for enforcing contracts (0–100)              | 95<br>57.18         |
| Tir       | ne (days)  | 615                 |
|           | ost (% of claim)<br>uality of judicial processes index (0–18)                    | 31.3<br>8.5         |
|           | esolving insolvency (rank)<br>F score for resolving insolvency (0–100)           | 124<br>36.91        |
| Tir       | ne (years)<br>ost (% of estate)  | 2.6<br>20.0         |
| Re        | covery rate (cents on the dollar)  | 27.9                |
| St        | rength of insolvency framework index (0–16)                                      | 7.0                 |

| LIBERIA  |  |        | Sub-Saharan Africa  |
|--|--|--------|---|
| Ease of doing business rank (1–190)  | 172  |        | Overall distance to frontier (DTF) score (0   |
|  | E 4  |        | Catting and it (carl)   |
| starting a business (rank)<br>DTF score for starting a business (0–100)  | 54<br>90.77  |        | Getting credit (rank)<br>DTF score for getting credit (0–100)   |
| ocedures (number)  | 50.77  |        | Strength of legal rights index (0–100)  |
| e (days)   | 6  |        | Depth of credit information index (0–12)  |
| st (% of income per capita)  | 15.7   |        | Credit bureau coverage (% of adults)  |
| inimum capital (% of income per capita)  | 0.0  |        | Credit registry coverage (% of adults)  |
| aling with construction permits (rank)   | 184  |        | Protecting minority investors (rank)  |
| core for dealing with construction permits (0–100)   | 28.94  |        | DTF score for protecting minority investors (0-   |
| cedures (number)   | 25   |        | Extent of disclosure index (0-10)   |
| ne (days)  | 87   |        | Extent of director liability index (0–10)   |
| ist (% of warehouse value)   | 39.1   |        | Ease of shareholder suits index (0–10)  |
| ilding quality control index (0–15)  | 2.0  |        | Extent of shareholder rights index (0–10)<br>Extent of ownership and control index (0–10)   |
| etting electricity (rank)  | 176  |        | Extent of corporate transparency index (0–10)   |
| F score for getting electricity (0–100)  | 32.95  |        |   |
| ocedures (number)  | 4  |        | Paying taxes (rank)   |
| me (days)  | 482  |        | DTF score for paying taxes (0–100)  |
| st (% of income per capita)  | 4,174.9  |        | Payments (number per year)  |
| liability of supply and transparency of tariffs index (0-8)  | 0  |        | Time (hours per year)<br>Total tax and contribution rate (% of profit)  |
| egistering property (rank)   | 183  |        | Postfiling index (0–100)  |
| IF score for registering property (0–100)  | 31.04  |        |   |
| ocedures (number)  | 10   |        |   |
| me (days)  | 44   |        |   |
| ost (% of property value)  | 13.8   |        |   |
| uality of land administration index (0–30)   | 3.5  |        |   |
| IBYA<br>ase of doing business rank (1–190)   | 185  |        | Middle East & North Africa<br>Overall distance to frontier (DTF) score (0   |
| <b>5</b> , , ,   |  |        |   |
| tarting a business (rank)  | 167<br>71.72   |        | Getting credit (rank)   |
| TF score for starting a business (0–100) ocedures (number)   | 10   |        | DTF score for getting credit (0–100)<br>Strength of legal rights index (0–12)   |
| ne (days)  | 35   |        | Depth of credit information index (0–12)  |
| est (% of income per capita)   | 30.3   |        | Credit bureau coverage (% of adults)  |
| nimum capital (% of income per capita)   | 41.5   |        | Credit registry coverage (% of adults)  |
| aling with construction permits (rank)   | 186  |        | Protecting minority investors (rank)  |
| F score for dealing with construction permits (0–100)  | 0.00   |        | DTF score for protecting minority investors (0–   |
| ocedures (number)  | no practice  |        | Extent of disclosure index (0–10)   |
| ne (days)  | no practice  |        | Extent of director liability index (0-10)   |
| ost (% of warehouse value)   | no practice  |        | Ease of shareholder suits index (0–10)  |
| ilding quality control index (0–15)  | 0.0  |        | Extent of shareholder rights index (0–10)   |
| etting electricity (rank)  | 130  |        | Extent of ownership and control index (0–10)<br>Extent of corporate transparency index (0–10)   |
| F score for getting electricity (0–100)  | 58.66  |        | Extent of corporate transparency index (o 10)   |
| ocedures (number)  | 4  |        | Paying taxes (rank)   |
| me (days)  | 118  |        | DTF score for paying taxes (0-100)  |
| ost (% of income per capita)   | 422.4  |        | Payments (number per year)  |
| eliability of supply and transparency of tariffs index (0–8)   | 0  |        | Time (hours per year)   |
| egistering property (rank)   | 187  |        | Total tax and contribution rate (% of profit)<br>Postfiling index (0–100)   |
| TF score for registering property (0-100)  | 0.00   |        | Postfiling index (0–100)  |
| rocedures (number)   | no practice  |        |   |
| me (days)  | no practice  |        |   |
| ost (% of property value)  | no practice  |        |   |
| uality of land administration index (0-30)   | 0.0  |        |   |
| ITHUANIA   |  |        | Europe & Central Asia   |
| ase of doing business rank (1–190)   | 16   |        | Overall distance to frontier (DTF) score (  |
| tarting a business (rank)  | 27   |        | Getting credit (rank)   |
| TF score for starting a business (0–100)<br>rocedures (number)   | 93.05  |        | DTF score for getting credit (0–100)  |
|  | 4  |        | Strength of legal rights index (0–12)   |
|  |  |        | Depth of credit information index (0–8)<br>Credit bureau coverage (% of adults)   |
| me (days)  | 5.5  |        |   |
| ne (days)<br>st (% of income per capita)   | 0.6  |        |   |
| ne (days)<br>ist (% of income per capita)<br>nimum capital (% of income per capita)  | 0.6<br>19.3  |        | Credit registry coverage (% of adults)  |
| me (days)<br>ost (% of income per capita)<br>inimum capital (% of income per capita)<br>ealing with construction permits (rank)  | 0.6<br>19.3<br>12  | ~      | Credit registry coverage (% of adults) Protecting minority investors (rank)   |
| me (days)<br>ost (% of income per capita)<br>inimum capital (% of income per capita)<br>ealing with construction permits (rank)<br>TF score for dealing with construction permits (0–100)  | 0.6<br>19.3<br>12<br>81.43   | ~      | Credit registry coverage (% of adults)<br><b>Protecting minority investors</b> (rank)<br>DTF score for protecting minority investors (O-  |
| me (days)<br>st (% of income per capita)<br>inimum capital (% of income per capita)<br>ealing with construction permits (rank)<br>IF score for dealing with construction permits (0–100)<br>ocedures (number)  | 0.6<br>19.3<br>12<br>81.43<br>13   | ~      | Credit registry coverage (% of adults)<br>Protecting minority investors (rank)<br>DTF score for protecting minority investors (0-<br>Extent of disclosure index (0-10)  |
| me (days)<br>ost (% of income per capita)<br>linimum capital (% of income per capita)<br><b>ealing with construction permits</b> (rank)<br><b>TF score for dealing with construction permits (0–100)</b><br>rocedures (number)<br>me (days)  | 0.6<br>19.3<br>12<br>81.43<br>13<br>75   | ~      | Credit registry coverage (% of adults)<br><b>Protecting minority investors</b> (rank)<br>DTF score for protecting minority investors (0-<br>Extent of disclosure index (0-10)<br>Extent of director liability index (0-10)  |
| me (days)<br>ost (% of income per capita)<br>linimum capital (% of income per capita)<br>ealing with construction permits (rank)<br>TF score for dealing with construction permits (0–100)<br>ocedures (number)<br>me (days)<br>st (% of warehouse value)  | 0.6<br>19.3<br>12<br>81.43<br>13   | ~      | Credit registry coverage (% of adults)<br><b>Protecting minority investors (</b> rank)<br>DTF score for protecting minority investors (0-<br>Extent of disclosure index (0-10)<br>Extent of director liability index (0-10)<br>Ease of shareholder suits index (0-10)<br>Extent of shareholder rights index (0-10)  |
| me (days)<br>st (% of income per capita)<br>inimum capital (% of income per capita)<br>ealing with construction permits (rank)<br>(F score for dealing with construction permits (0–100)<br>ocedures (number)<br>me (days)<br>st (% of warehouse value)<br>iliding quality control index (0–15)  | 0.6<br>19.3<br><b>81.43</b><br>13<br>75<br>0.3<br>11.0                                       | ~      | Credit registry coverage (% of adults)<br><b>Protecting minority investors (</b> rank)<br>DTF score for protecting minority investors (0-<br>Extent of disclosure index (0-10)<br>Extent of director liability index (0-10)<br>Extent of shareholder suits index (0-10)<br>Extent of shareholder rights index (0-10)<br>Extent of ownership and control index (0-10)  |
| me (days)<br>ost (% of income per capita)<br>linimum capital (% of income per capita)<br>ealing with construction permits (rank)<br>TF score for dealing with construction permits (0–100)<br>rocedures (number)<br>me (days)<br>ost (% of warehouse value)<br>uilding quality control index (0–15)<br>etting electricity (rank)   | 0.6<br>19.3<br>12<br>81.43<br>13<br>75<br>0.3<br>11.0<br>33                                  | ~      | Credit registry coverage (% of adults)<br><b>Protecting minority investors</b> (rank)<br>DTF score for protecting minority investors (0–<br>Extent of disclosure index (0–10)<br>Extent of director liability index (0–10)<br>Extent of shareholder suits index (0–10)<br>Extent of shareholder rights index (0–10)<br>Extent of ownership and control index (0–10)   |
| ime (days)<br>cost (% of income per capita)<br>linimum capital (% of income per capita)<br>Dealing with construction permits (rank)<br>TF score for dealing with construction permits (0–100)<br>rocedures (number)<br>ime (days)<br>cost (% of warehouse value)<br>uilding quality control index (0–15)<br>Setting electricity (rank)<br>TF score for getting electricity (0–100)   | 0.6<br>19.3<br>12<br>81.43<br>13<br>75<br>0.3<br>11.0<br>33<br>84.25                         | ~      | Credit registry coverage (% of adults)<br><b>Protecting minority investors</b> (rank)<br>DTF score for protecting minority investors (0–<br>Extent of disclosure index (0–10)<br>Extent of director liability index (0–10)<br>Ease of shareholder suits index (0–10)<br>Extent of shareholder rights index (0–10)<br>Extent of ownership and control index (0–10)<br>Extent of corporate transparency index (0–10)  |
| Indectations (namber)<br>Time (days)<br>Cost (% of income per capita)<br>Vinimum capital (% of income per capita)<br>Dealing with construction permits (rank)<br>DF score for dealing with construction permits (0–100)<br>Procedures (number)<br>Time (days)<br>Cost (% of warehouse value)<br>Suilding quality control index (0–15)<br>Getting electricity (rank)<br>DTF score for getting electricity (0–100)<br>Procedures (number)<br>Time (days)   | 0.6<br>19.3<br>12<br>81.43<br>13<br>75<br>0.3<br>11.0<br>33                                  | v      | Credit registry coverage (% of adults)<br><b>Protecting minority investors</b> (rank)<br>DTF score for protecting minority investors (0–<br>Extent of disclosure index (0–10)<br>Extent of director liability index (0–10)<br>Ease of shareholder suits index (0–10)<br>Extent of shareholder rights index (0–10)   |
| Time (days)<br>Cost (% of income per capita)<br>Winimum capital (% of income per capita)<br>Dealing with construction permits (rank)<br>DTF score for dealing with construction permits (0–100)<br>Procedures (number)<br>Time (days)<br>Cost (% of warehouse value)<br>Suiding quality control index (0–15)<br>Setting electricity (rank)<br>DTF score for getting electricity (0–100)<br>Procedures (number)<br>Time (days)<br>Cost (% of income per capita)   | 0.6<br>19.3<br>12<br>81.43<br>13<br>75<br>0.3<br>11.0<br>33<br>84.25<br>5<br>85<br>42.0      | v      | Credit registry coverage (% of adults)<br><b>Protecting minority investors</b> (rank)<br>DTF score for protecting minority investors (0–<br>Extent of disclosure index (0–10)<br>Extent of director liability index (0–10)<br>Extent of shareholder suits index (0–10)<br>Extent of shareholder rights index (0–10)<br>Extent of ownership and control index (0–10)<br>Extent of corporate transparency index (0–10)<br><b>Paying taxes</b> (rank)<br>DTF score for paying taxes (0–100)<br>Payments (number per year)  |
| ime (days)<br>cost (% of income per capita)<br>inimum capital (% of income per capita)<br><b>Dealing with construction permits</b> (rank)<br>DTF score for dealing with construction permits (0–100)<br>rocedures (number)<br>ime (days)<br>cost (% of warehouse value)<br>vuilding quality control index (0–15)<br><b>Setting electricity</b> (rank)<br>DTF score for getting electricity (0–100)<br>rocedures (number)<br>ime (days)   | 0.6<br>19.3<br>12<br>81.43<br>13<br>75<br>0.3<br>11.0<br>33<br>84.25<br>5<br>85              | v      | Credit registry coverage (% of adults)<br><b>Protecting minority investors (</b> rank)<br>DTF score for protecting minority investors (0–<br>Extent of disclosure index (0–10)<br>Extent of director liability index (0–10)<br>Extent of shareholder suits index (0–10)<br>Extent of shareholder rights index (0–10)<br>Extent of corporate transparency index (0–10)<br>Paying taxes (rank)<br>DTF score for paying taxes (0–100)<br>Payments (number per year)<br>Time (hours per year)   |
| ime (days)<br>ost (% of income per capita)<br>linimum capital (% of income per capita)<br><b>vealing with construction permits</b> (rank)<br>ITF score for dealing with construction permits (0–100)<br>rocedures (number)<br>ime (days)<br>ost (% of warehouse value)<br>uilding quality control index (0–15)<br><b>ietting electricity</b> (rank)<br>ITF score for getting electricity (0–100)<br>rocedures (number)<br>ime (days)<br>ost (% of income per capita)<br>eliability of supply and transparency of tariffs index (0–8) | 0.6<br>19.3<br>12<br>81.43<br>13<br>75<br>0.3<br>11.0<br>33<br>84.25<br>5<br>85<br>42.0<br>8 | ۲<br>۲ | Credit registry coverage (% of adults)<br><b>Protecting minority investors</b> (rank)<br>DTF score for protecting minority investors (0-<br>Extent of disclosure index (0-10)<br>Extent of score of shareholder rights index (0-10)<br>Extent of shareholder rights index (0-10)<br>Extent of somership and control index (0-10)<br>Extent of comporate transparency index (0-10)<br>Extent of corporate transparency index (0-10)<br>Paying taxes (rank)<br>DTF score for paying taxes (0-100)<br>Payments (number per year)<br>Time (hours per year)<br>Total tax and contribution rate (% of profit) |
| ime (days)<br>cost (% of income per capita)<br>linimum capital (% of income per capita)<br>Dealing with construction permits (rank)<br>ITF score for dealing with construction permits (0–100)<br>rocedures (number)<br>ime (days)<br>cost (% of warehouse value)<br>uilding quality control index (0–15)<br>Setting electricity (rank)<br>ITF score for getting electricity (0–100)<br>rocedures (number)<br>ime (days)<br>cost (% of income per capita)  | 0.6<br>19.3<br>12<br>81.43<br>13<br>75<br>0.3<br>11.0<br>33<br>84.25<br>5<br>85<br>42.0      | •      | Credit registry coverage (% of adults)<br><b>Protecting minority investors</b> (rank)<br>DTF score for protecting minority investors (0–<br>Extent of disclosure index (0–10)<br>Extent of director liability index (0–10)<br>Extent of shareholder suits index (0–10)<br>Extent of shareholder suits index (0–10)<br>Extent of corporate transparency index (0–10)<br>Paying taxes (rank)<br>DTF score for paying taxes (0–100)<br>Payments (number per year)<br>Time (hours per year)   |

| Registering property (rank)                 | 5     |
|---|-------|
| DTF score for registering property (0-100)  | 92.94 |
| Procedures (number)                         | 3     |
| Time (days)                                 | 3.5   |
| Cost (% of property value)                  | 0.8   |
| Quality of land administration index (0-30) | 28.5  |

|   | Reio  | rm making it ea |
|---|---|-----------------|
|   | Sub-Saharan Africa<br>Overall distance to frontier (DTF) score (0–100)                        | 43.55           |
|   |   |                 |
|   | Getting credit (rank)<br>DTF score for getting credit (0–100)                                 | 105<br>45.00    |
|   | Strength of legal rights index (0–12)   | 9               |
|   | Depth of credit information index (0-8)   | 0               |
|   | Credit bureau coverage (% of adults)  | 0.0             |
|   | Credit registry coverage (% of adults)  | 1.9             |
|   | Protecting minority investors (rank)  | 177             |
|   | DTF score for protecting minority investors (0–100)<br>Extent of disclosure index (0–10)      | 26.67<br>4      |
|   | Extent of director liability index (0–10)   | 1               |
|   | Ease of shareholder suits index (0–10)  | 6               |
|   | Extent of shareholder rights index (0–10)   | 3               |
|   | Extent of ownership and control index (0–10)<br>Extent of corporate transparency index (0–10) | 1               |
|   |   |                 |
|   | Paying taxes (rank)   | 69<br>76.70     |
|   | DTF score for paying taxes (0–100)<br>Payments (number per year)                              | 33              |
|   | Time (hours per year)   | 139.5           |
|   | Total tax and contribution rate (% of profit)   | 45.5            |
|   | Postfiling index (0–100)  | 98.62           |
|   |   |                 |
|   |   |                 |
|   |   |                 |
|   | Naiddle Fred O Nouth Africa   |                 |
|   | Middle East & North Africa<br>Overall distance to frontier (DTF) score (0–100)                | 33.21           |
|   |   | 100             |
|   | Getting credit (rank)<br>DTF score for getting credit (0–100)                                 | 186<br>0.00     |
|   | Strength of legal rights index (0–12)   | 0               |
|   | Depth of credit information index (0–8)   | 0               |
|   | Credit bureau coverage (% of adults)<br>Credit registry coverage (% of adults)                | 0.0<br>0.6      |
|   |   |                 |
|   | Protecting minority investors (rank)  | 183             |
|   | DTF score for protecting minority investors (0–100)<br>Extent of disclosure index (0–10)      | 25.00<br>4      |
|   | Extent of director liability index (0-10)   | 1               |
|   | Ease of shareholder suits index (0–10)  | 4               |
|   | Extent of shareholder rights index (0–10)<br>Extent of ownership and control index (0–10)     | 4               |
|   | Extent of corporate transparency index (0–10)   | 1               |
|   | Paying taxes (rank)   | 128             |
|   | DTF score for paying taxes (0–100)  | 63.61           |
|   | Payments (number per year)  | 19              |
|   | Time (hours per year)<br>Total tax and contribution rate (% of profit)                        | 889<br>32.6     |
|   | Postfiling index (0–100)  | 90.16           |
|   |   |                 |
|   |   |                 |
|   |   |                 |
|   |   |                 |
|   | Europe & Central Asia   |                 |
|   | Overall distance to frontier (DTF) score (0–100)  | 79.87           |
|   | Getting credit (rank)   | 42              |
|   | DTF score for getting credit (0–100)<br>Strength of legal rights index (0–12)                 | 70.00<br>6      |
|   | Depth of credit information index (0–12)  | 8               |
|   | Credit bureau coverage (% of adults)  | 100.0           |
|   | Credit registry coverage (% of adults)  | 45.3            |
| , | Protecting minority investors (rank)  | 43              |
|   | DTF score for protecting minority investors (0–100)   | 63.33           |
|   |   |                 |
|   | Extent of disclosure index (0–10)   | 7<br>4          |

Reform making it easier to do business

| 43.55         | cusic | r to do business X Change making it more diffic<br>GNI per capita (US\$)<br>Population | 370<br>4,613,823    |
|---------------|-------|--|---------------------|
| 105           |       | Trading across borders (rank)  | 177                 |
| 45.00         |       | DTF score for trading across borders (0-100)   | 27.77               |
| 0             |       | Time to export<br>Documentary compliance (hours)                                       | 144                 |
| 0.0<br>1.9    |       | Border compliance (hours)<br>Cost to export  | 193                 |
| 177           |       | Documentary compliance (US\$)<br>Border compliance (US\$)                              | 155<br>1113         |
| 26.67<br>4    |       | Time to import<br>Documentary compliance (hours)                                       | 144                 |
| 1             |       | Border compliance (hours)  | 217                 |
| 6<br>3        |       | Cost to import<br>Documentary compliance (US\$)  | 230                 |
| 1<br>1        |       | Border compliance (US\$)   | 1,013               |
| 69            |       | Enforcing contracts (rank)<br>DTF score for enforcing contracts (0–100)                | 174<br>35.23        |
| 76.70<br>33   |       | Time (days)  | 1,300<br>35.0       |
| 139.5         |       | Cost (% of claim)<br>Quality of judicial processes index (0–18)                        | 7.5                 |
| 45.5<br>98.62 | ~     | Resolving insolvency (rank)  | 106                 |
|               |       | DTF score for resolving insolvency (0–100)<br>Time (years)                             | 40.43<br>3.0        |
|               |       | Cost (% of estate)   | 30.0                |
|               |       | Recovery rate (cents on the dollar)<br>Strength of insolvency framework index (0–16)   | 17.1<br>10.0        |
|               |       | GNI per capita (US\$)  | 5,193               |
| 33.21         |       | Population   | 6,293,253           |
| 186<br>0.00   |       | Trading across borders (rank)<br>DTF score for trading across borders (0–100)          | 118<br>64.66        |
| 0<br>0        |       | Time to export<br>Documentary compliance (hours)                                       | 72                  |
| 0.0<br>0.6    |       | Border compliance (hours)<br>Cost to export  | 72                  |
|               |       | Documentary compliance (US\$)  | 50                  |
| 183<br>25.00  |       | Border compliance (US\$)<br>Time to import   | 575                 |
| 4             |       | Documentary compliance (hours)<br>Border compliance (hours)                            | 96<br>79            |
| 4<br>4        |       | Cost to import<br>Documentary compliance (US\$)  | 60                  |
| 1             |       | Border compliance (US\$)   | 637                 |
|               |       | Enforcing contracts (rank)   | 141                 |
| 128<br>63.61  |       | DTF score for enforcing contracts (0–100)<br>Time (days)                               | 48.41<br>690        |
| 19<br>889     |       | Cost (% of claim)<br>Quality of judicial processes index (0–18)                        | 27.0<br>4.0         |
| 32.6<br>90.16 |       | Resolving insolvency (rank)  | 168                 |
|               |       | DTF score for resolving insolvency (0–100)<br>Time (years)                             | 0.00<br>no practice |
|               |       | Cost (% of estate)   | no practice         |
|               |       | Recovery rate (cents on the dollar)<br>Strength of insolvency framework index (0–16)   | 0.0<br>0.0          |
|               |       | GNI per capita (US\$)  | 14,770              |
| 79.87         |       | Population   | 2,872,298           |
| 42<br>70.00   |       | Trading across borders (rank)<br>DTF score for trading across borders (0–100)          | 19<br>97.70         |
| 6<br>8        |       | Time to export<br>Documentary compliance (hours)                                       | 3                   |
| 100.0<br>45.3 |       | Border compliance (hours)<br>Cost to export  | 9                   |
|               |       | Documentary compliance (US\$)  | 28                  |
| 43<br>63.33   |       | Border compliance (US\$)<br>Time to import   | 58                  |
| 7             |       | Documentary compliance (hours)<br>Border compliance (hours)                            | 1<br>0              |
| 7<br>6        |       | Cost to import<br>Documentary compliance (US\$)  | 0                   |
| 6             |       | Border compliance (US\$)   | 0                   |
| 8             |       | Enforcing contracts (rank)   | 4                   |
| 18<br>87.81   |       | DTF score for enforcing contracts (0–100)<br>Time (days)                               | 78.80<br>370        |
| 11<br>109.3   |       | Cost (% of claim)<br>Quality of judicial processes index (0–18)                        | 23.6<br>15.0        |
| 42.7 97.52    |       |  | 70                  |
| 51.52         |       | Resolving insolvency (rank)<br>DTF score for resolving insolvency (0–100)              | 49.37               |
|               |       | Time (years)<br>Cost (% of estate)   | 2.3<br>10.0         |
|               |       | Recovery rate (cents on the dollar)<br>Strength of insolvency framework index (0–16)   | 45.3<br>8.0         |
|               |       |  |                     |

X Change making it more difficult to do business

Note: Most indicator sets refer to a case scenario in the largest business city of an economy, though for 11 economies the data are a population-weighted average for the two largest business cities. For some indicators a result of "no practice" may be recorded for an economy; see the data notes for more details. In starting a business, procedures (number), time (days) and cost (% of income per capita) are calculated as the average of both men and women. For the postfiling index, a result of "no applicable" may be recorded for an economy.

Reform making it eas

| LUXEMBOURG   |   |    | OECD hi  |
|--|---|----|--|
| Ease of doing business rank (1–190)  | 63  |    | Overall d  |
| Starting a business (rank)<br>DTF score for starting a business (0–100)  | 70<br>88.76   |    | Getting of DTF score   |
| Procedures (number)  | 5   |    | Strength o   |
| Time (days)<br>Cost (% of income per capita)   | 16.5<br>1.7   |    | Depth of c<br>Credit bur   |
| Minimum capital (% of income per capita)   | 18.0  |    | Credit regi  |
| Dealing with construction permits (rank)   | 7   | v  | Protectin  |
| DTF score for dealing with construction permits (0–100)<br>Procedures (number)   | 83.71<br>11   |    | DTF score<br>Extent of c   |
| Time (days)  | 157   |    | Extent of o  |
| Cost (% of warehouse value)<br>Building quality control index (0–15)   | 0.7<br>15.0   |    | Ease of sh<br>Extent of s  |
| Getting electricity (rank)   | 31  |    | Extent of o<br>Extent of o   |
| DTF score for getting electricity (0–100)  | 84.31   |    |  |
| Procedures (number)<br>Time (days)   | 5<br>56   |    | Paying ta<br>DTF score   |
| Cost (% of income per capita)  | 34.4<br>7   |    | Payments<br>Time (hou  |
| Reliability of supply and transparency of tariffs index (0–8)  |   |    | Total tax a  |
| Registering property (rank)<br>DTF score for registering property (0–100)  | 88<br>63.85   |    | Postfiling i   |
| Procedures (number)  | 7   |    |  |
| Time (days)<br>Cost (% of property value)  | 26.5<br>10.1  |    |  |
| Quality of land administration index (0–30)  | 25.5  |    |  |
| MACEDONIA, FYR<br>Ease of doing business rank (1–190)  | 11  | _  | Europe a   |
| Starting a business (rank)   | 22  |    | Getting o  |
| DTF score for starting a business (0–100)  | 93.94   |    | DTF score  |
| Procedures (number)<br>Time (days)   | 4<br>7  |    | Strength o<br>Depth of c   |
| Cost (% of income per capita)  | 0.1   |    | Credit bur   |
| Minimum capital (% of income per capita)   | 0.0   |    | Credit regi  |
| Dealing with construction permits (rank)<br>DTF score for dealing with construction permits (0–100)  | 26<br>78.01   |    | Protectin<br>DTF score   |
| Procedures (number)  | 11  |    | Extent of o  |
| Time (days)<br>Cost (% of warehouse value)   | 96<br>6.1   |    | Extent of o<br>Ease of sh  |
| Building quality control index (0–15)  | 13.0  |    | Extent of s  |
| Getting electricity (rank)   | 53  |    | Extent of o<br>Extent of o   |
| DTF score for getting electricity (0–100)  | 81.42   |    |  |
| Procedures (number)<br>Time (days)   | 3<br>97   |    | Paying ta<br>DTF score   |
| Cost (% of income per capita)  | 200.1   |    | Payments   |
| Reliability of supply and transparency of tariffs index (0–8)  | 5   |    | Time (hour<br>Total tax a  |
| Registering property (rank)<br>DTF score for registering property (0–100)  | 48<br>74.49   |    | Postfiling i   |
| Procedures (number)  | 7   |    |  |
| Time (days)<br>Cost (% of property value)  | 30<br>3.2   |    |  |
| Quality of land administration index (0-30)  | 25.0  |    |  |
| MADAGASCAR<br>Ease of doing business rank (1–190)  | 162   | _  | Sub-Sah<br>Overall d   |
| Starting a business (rank)   | 76  | 7  | Getting o  |
| DTF score for starting a business (0–100)  | 87.76   | Ť. | DTF score  |
| Procedures (number)<br>Time (days)   | 5<br>8  |    | Strength o<br>Depth of c   |
| Cost (% of income per capita)  | 35.8  |    | Credit bur   |
|  | 0.0   |    | Credit regi  |
| Minimum capital (% of income per capita)   |   |    | Protectin<br>DTF score   |
| Dealing with construction permits (rank)   | 183   |    |  |
| Dealing with construction permits (rank)<br>DTF score for dealing with construction permits (0–100)<br>Procedures (number)   | <mark>35.88</mark><br>16  |    | Extent of o  |
| Dealing with construction permits (rank)<br>DTF score for dealing with construction permits (0–100)<br>Procedures (number)<br>Time (days)  | 35.88<br>16<br>185  |    | Extent of o  |
| Dealing with construction permits (rank)<br>DTF score for dealing with construction permits (0–100)<br>Procedures (number)   | <mark>35.88</mark><br>16  |    | Extent of o<br>Ease of sh<br>Extent of s   |
| Dealing with construction permits (rank)<br>DTF score for dealing with construction permits (0–100)<br>Procedures (number)<br>Time (days)<br>Cost (% of warehouse value)<br>Building quality control index (0–15)  | 35.88<br>16<br>185<br>54.5<br>5.0   |    | Extent of o<br>Ease of sh<br>Extent of s<br>Extent of o  |
| Dealing with construction permits (rank)           DTF score for dealing with construction permits (0–100)           Procedures (number)           Time (days)           Cost (% of warehouse value)           Building quality control index (0–15)           Getting electricity (rank)           DTF score for getting electricity (0–100)  | 35.88<br>16<br>185<br>54.5<br>5.0<br>184<br>21.07   |    | Extent of o<br>Ease of sh<br>Extent of s<br>Extent of o<br>Extent of o   |
| Dealing with construction permits (rank)<br>DTF score for dealing with construction permits (0–100)<br>Procedures (number)<br>Time (days)<br>Cost (% of warehouse value)<br>Building quality control index (0–15)<br>Getting electricity (rank)  | 35.88<br>16<br>185<br>54.5<br>5.0<br>184  |    | Extent of o<br>Ease of sh<br>Extent of s<br>Extent of o  |
| Dealing with construction permits (rank)         DTF score for dealing with construction permits (0–100)         Procedures (number)         Time (days)         Cost (% of warehouse value)         Building quality control index (0–15)         Getting electricity (rank)         DTF score for getting electricity (0–100)         Procedures (number)         Time (days)         Cost (% of income per capita)  | 35.88<br>16<br>185<br>54.5<br>5.0<br>184<br>21.07<br>6<br>450<br>5,322.0                                  |    | Extent of c<br>Ease of sh<br>Extent of s<br>Extent of c<br>Extent of c<br>Extent of c<br><b>Paying ta</b><br>DTF score<br>Payments                                   |
| Dealing with construction permits (rank)         DIF score for dealing with construction permits (0–100)         Procedures (number)         Time (days)         Cost (% of warehouse value)         Building quality control index (0–15)         Getting electricity (rank)         DIF score for getting electricity (0–100)         Procedures (number)         Time (days)  | 35.88<br>16<br>185<br>54.5<br>5.0<br>184<br>21.07<br>6<br>450   |    | Extent of c<br>Ease of sh.<br>Extent of c<br>Extent of c<br>Extent of c<br>Paying ta<br>DTF score  |
| Dealing with construction permits (rank)         DTF score for dealing with construction permits (0–100)         Procedures (number)         Time (days)         Cost (% of warehouse value)         Building quality control index (0–15)         Getting electricity (rank)         DTF score for getting electricity (0–100)         Procedures (number)         Time (days)         Cost (% of income per capita)         Reliability of supply and transparency of tariffs index (0–8)         Registering property (rank)  | 35.88<br>16<br>185<br>54.5<br>5.0<br>184<br>21.07<br>6<br>450<br>5,322.0<br>0<br>161                      |    | Extent of c<br>Ease of sh<br>Extent of s<br>Extent of c<br>Extent of c<br>Extent of c<br><b>Paying ta</b><br>DTF score<br>Payments<br>Time (hour                     |
| Dealing with construction permits (rank)         DTF score for dealing with construction permits (0–100)         Procedures (number)         Time (days)         Cost (% of warehouse value)         Building quality control index (0–15)         Getting electricity (rank)         DTF score for getting electricity (0–100)         Procedures (number)         Time (days)         Cost (% of income per capita)         Reliability of supply and transparency of tariffs index (0–8)         Registering property (rank)         DTF score for registering property (0–100)         Procedures (number)                     | 35.88<br>16<br>185<br>54.5<br>5.0<br>184<br>21.07<br>6<br>450<br>5,322.0<br>0<br>161<br>44.63<br>6        |    | Extent of of<br>Ease of sh.<br>Extent of s<br>Extent of of<br>Extent of of<br>Extent of of<br><b>Paying ta</b><br>DTF score<br>Payments<br>Time (hour<br>Total tax a |
| Dealing with construction permits (rank)         DTF score for dealing with construction permits (0–100)         Procedures (number)         Time (days)         Cost (% of warehouse value)         Building quality control index (0–15)         Getting electricity (rank)         DTF score for getting electricity (0–100)         Procedures (number)         Time (days)         Cost (% of income per capita)         Reliability of supply and transparency of tariffs index (0–8)         Registering property (rank)         DTF score for registering property (0–100)         Procedures (number)         Time (days) | 35.88<br>16<br>185<br>54.5<br>5.0<br>184<br>21.07<br>6<br>450<br>5,322.0<br>0<br>161<br>44.63<br>6<br>100 |    | Extent of of<br>Ease of sh.<br>Extent of s<br>Extent of of<br>Extent of of<br>Extent of of<br><b>Paying ta</b><br>DTF score<br>Payments<br>Time (hour<br>Total tax a |
| Dealing with construction permits (rank)         DTF score for dealing with construction permits (0–100)         Procedures (number)         Time (days)         Cost (% of warehouse value)         Building quality control index (0–15)         Getting electricity (rank)         DTF score for getting electricity (0–100)         Procedures (number)         Time (days)         Cost (% of income per capita)         Reliability of supply and transparency of tariffs index (0–8)         Registering property (rank)         DTF score for registering property (0–100)         Procedures (number)                     | 35.88<br>16<br>185<br>54.5<br>5.0<br>184<br>21.07<br>6<br>450<br>5,322.0<br>0<br>161<br>44.63<br>6        |    | Extent of of<br>Ease of sh.<br>Extent of s<br>Extent of of<br>Extent of of<br>Extent of of<br><b>Paying ta</b><br>DTF score<br>Payments<br>Time (hour<br>Total tax a |

|   | OECD high income  | -             |
|---|---|---------------|
|   | Overall distance to frontier (DTF) score (0–100)  | 69.01         |
|   | Catting and it (mail)   | 170           |
|   | Getting credit (rank)<br>DTF score for getting credit (0–100)                                 | 173           |
|   | Strength of legal rights index (0–12)   | 3             |
|   | Depth of credit information index (0–8)   | 0             |
|   | Credit bureau coverage (% of adults)  | 0.0           |
|   | Credit registry coverage (% of adults)  | 0.0           |
|   |   | 110           |
| ~ | Protecting minority investors (rank)<br>DTF score for protecting minority investors (0–100)   | 119<br>48.33  |
|   | Extent of disclosure index (0–10)   | 6             |
|   | Extent of director liability index (0-10)   | 5             |
|   | Ease of shareholder suits index (0–10)  | 4             |
|   | Extent of shareholder rights index (0–10)   | 5             |
|   | Extent of ownership and control index (0–10)<br>Extent of corporate transparency index (0–10) | 2<br>7        |
|   | Extent of corporate transparency index (0-10)   | /             |
|   | Paying taxes (rank)   | 21            |
|   | DTF score for paying taxes (0-100)  | 87.37         |
|   | Payments (number per year)  | 23            |
|   | Time (hours per year)   | 55            |
|   | Total tax and contribution rate (% of profit)<br>Postfiling index (0–100)                     | 20.5<br>83.75 |
|   | Postilling index (0–100)  | 03.75         |
|   |   |               |
|   |   |               |
|   |   |               |
|   |   |               |
|   | Fundada & Control Asia  |               |
|   | Europe & Central Asia<br>Overall distance to frontier (DTF) score (0–100)                     | 81.18         |
|   |   | 01.10         |
|   | Getting credit (rank)   | 12            |
|   | DTF score for getting credit (0–100)  | 85.00         |
|   | Strength of legal rights index (0–12)   | 10            |
|   | Depth of credit information index (0–8)<br>Credit bureau coverage (% of adults)               | 7<br>100.0    |
|   | Credit registry coverage (% of adults)  | 39.7          |
|   | creat registry coverage (70 of addits)  | 55.7          |
|   | Protecting minority investors (rank)  | 4             |
|   | DTF score for protecting minority investors (0-100)   | 80.00         |
|   | Extent of disclosure index (0–10)   | 10            |
|   | Extent of director liability index (0–10)   | 9             |
|   | Ease of shareholder suits index (0–10)<br>Extent of shareholder rights index (0–10)           | 5<br>8        |
|   | Extent of ownership and control index (0–10)  | 7             |
|   | Extent of corporate transparency index (0–10)   | 9             |
|   |   |               |
|   | Paying taxes (rank)   | 29            |
|   | DTF score for paying taxes (0–100)  | 84.72         |
|   | Payments (number per year)  | 7<br>119      |
|   | Time (hours per year)<br>Total tax and contribution rate (% of profit)                        | 13.0          |
|   | Postfiling index (0–100)  | 56.36         |
|   | 5   |               |
|   |   |               |
|   |   |               |
|   |   |               |
|   |   |               |
|   | Sub-Saharan Africa  |               |
|   | Overall distance to frontier (DTF) score (0–100)  | 47.67         |
| ~ | Getting credit (rank)   | 133           |
|   | DTF score for getting credit (0-100)  | 35.00         |
|   | Strength of legal rights index (0-12)   | 2             |
|   | Depth of credit information index (0–8)   | 5             |
|   | Credit bureau coverage (% of adults)  | 0.0           |
|   | Credit registry coverage (% of adults)  | 5.1           |
|   | Protecting minority investors (rank)  | 96            |
|   | DTF score for protecting minority investors (0–100)   | 51.67         |
|   | Extent of disclosure index (0-10)   | 7             |
|   | Extent of director liability index (0-10)   | 6             |
|   | Ease of shareholder suits index (0–10)  | 5             |
|   | Extent of shareholder rights index (0–10)   | 4             |
|   | Extent of ownership and control index (0–10)<br>Extent of corporate transparency index (0–10) | 5             |
|   | exercer or corporate transparency index (o 10)  | -             |
|   | Paying taxes (rank)   | 131           |
|   | DTF score for paying taxes (0-100)  | 62.70         |
|   | Payments (number per year)  | 23            |
|   | Time (hours per year)   | 183           |
|   | Total tax and contribution rate (% of profit)<br>Postfiling index (0–100)                     | 38.1<br>21.84 |
|   |   |               |
|   | rostning index (o roo)  | 21.04         |

| sier to do business X Change making it more difficu<br>GNI per capita (US\$)  | 76,660                     |
|---|----------------------------|
| Population  | 582,972                    |
| Trading across borders (rank)<br>DTF score for trading across borders (0–100)   | 1<br>100.00                |
| <i>Time to export</i><br>Documentary compliance (hours)<br>Border compliance (hours)  | 1<br>0                     |
| Cost to export<br>Documentary compliance (US\$)<br>Border compliance (US\$)   | 0                          |
| Time to import<br>Documentary compliance (hours)  | - 1                        |
| Border compliance (hours)<br>Cost to import<br>Documentary compliance (US\$)  | 0                          |
| Border compliance (US\$) Enforcing contracts (rank)   | 0<br>14                    |
| DTF score for enforcing contracts (0–100)<br>Time (days)<br>Cost (% of claim)<br>Quality of judicial processes index (0–18) | 73.32<br>321<br>9.7<br>8.5 |
| Resolving insolvency (rank)<br>DTF score for resolving insolvency (0–100)   | 86<br>45.42                |
| Time (years)<br>Cost (% of estate)<br>Recovery rate (cents on the dollar)<br>Strength of inschunge (ramouverk index (0, 16) | 2.0<br>14.5<br>43.8<br>7.0 |
| Strength of insolvency framework index (0–16)<br>GNI per capita (US\$)  | 4,980                      |
| Population  | 2,081,206                  |
| Trading across borders (rank)<br>DTF score for trading across borders (0–100)<br>Time to export                             | 27<br>93.87                |
| Documentary compliance (hours)<br>Border compliance (hours)<br>Cost to export   | 2<br>9                     |
| Documentary compliance (US\$)<br>Border compliance (US\$)<br>Time to import   | 45<br>103                  |
| Documentary compliance (hours)<br>Border compliance (hours)   | 3<br>8                     |
| Cost to import<br>Documentary compliance (US\$)<br>Border compliance (US\$)   | 50<br>150                  |
| Enforcing contracts (rank)<br>DTF score for enforcing contracts (0–100)   | 35<br>67.79                |
| Time (days)<br>Cost (% of claim)<br>Quality of judicial processes index (0–18)  | 634<br>28.8<br>14.0        |
| Resolving insolvency (rank)<br>DTF score for resolving insolvency (0–100)   | 30<br>72.54                |
| Time (years)<br>Cost (% of estate)  | 1.5<br>10.0                |
| Recovery rate (cents on the dollar)<br>Strength of insolvency framework index (0–16)  | 47.7<br>15.0               |
| GNI per capita (US\$)<br>Population   | 400<br>24,894,551          |
| Trading across borders (rank)   | 134                        |
| DTF score for trading across borders (0–100)<br>Time to export<br>Documentary compliance (hours)                            | 60.95<br>49                |
| Border compliance (hours)<br><i>Cost to export</i><br>Documentary compliance (US\$)   | 70<br>117                  |
| Border compliance (US\$)<br><i>Time to import</i><br>Documentary compliance (hours)   | 868                        |
| Border compliance (hours)<br>Cost to import   | 99                         |
| Documentary compliance (US\$)<br>Border compliance (US\$)   | 150<br>595                 |
| Enforcing contracts (rank)<br>DTF score for enforcing contracts (0–100)   | 158<br>42.85               |
| Time (days)<br>Cost (% of claim)  | 871<br>33.6                |
| Quality of judicial processes index (0–18)  | 5.0                        |
| Resolving insolvency (rank)<br>DTF score for resolving insolvency (0–100)<br>Time (voars)                                   | 133<br>34.24               |
| Time (years)<br>Cost (% of estate)  | 3.0<br>8.5                 |
| Recovery rate (cents on the dollar)<br>Strength of insolvency framework index (0–16)  | 11.4<br>9.0                |

| MALAWI<br>Ease of doing business rank (1–190)  | 110  | Sub-Saharan Africa<br>Overall distance to frontier (DTF) score (0–100)  | 58.94  | GNI per capita (US\$)<br>Population  | 18,091,5 |
|--|--|---|--|--|----------|
| · · · ·  |  | , , , , ,   |  | · ·  |          |
| Starting a business (rank) DTF score for starting a business (0–100)   | 152<br>76.43   | <ul> <li>Getting credit (rank)</li> <li>DTF score for getting credit (0–100)</li> </ul>   | 6<br>90.00   | <ul> <li>Trading across borders (rank)</li> <li>DTF score for trading across borders (0–100)</li> </ul>  | 65       |
| Procedures (number)  | 7  | Strength of legal rights index (0–12)   | 11   | Time to export   |          |
| Time (days)  | 37   | Depth of credit information index (0-8)   | 7  | Documentary compliance (hours)   |          |
| Cost (% of income per capita)  | 44.6   | Credit bureau coverage (% of adults)  | 23.5   | Border compliance (hours)  |          |
| Minimum capital (% of income per capita)   | 0.0  | Credit registry coverage (% of adults)  | 0.0  | Cost to export<br>Documentary compliance (US\$)  |          |
| Dealing with construction permits (rank)   | 144  | Protecting minority investors (rank)  | 96   | Border compliance (US\$)   |          |
| DTF score for dealing with construction permits (0–100)  | 59.22  | DTF score for protecting minority investors (0-100)   | 51.67  | Time to import   |          |
| Procedures (number)  | 13   | Extent of disclosure index (0–10)   | 4  | Documentary compliance (hours)   |          |
| Time (days)  | 153  | Extent of director liability index (0–10)   | 7  | Border compliance (hours)  |          |
| Cost (% of warehouse value)<br>Building guality control index (0—15)   | 11.6<br>9.5  | Ease of shareholder suits index (0–10)<br>Extent of shareholder rights index (0–10)   | 7<br>7   | Cost to import<br>Documentary compliance (US\$)  |          |
| suiding quality control index (0–15)   | 9.5  | Extent of ownership and control index (0–10)  | 2  | Border compliance (US\$)   |          |
| Getting electricity (rank)   | 166  | Extent of corporate transparency index (0-10)   | 4  |  |          |
| DTF score for getting electricity (0–100)  | 43.43  |   |  | Enforcing contracts (rank)   |          |
| Procedures (number)  | 6  | Paying taxes (rank)   | 134  | DTF score for enforcing contracts (0–100)  | 45       |
| Time (days)<br>Cost (% of income per capita)   | 127<br>2,341.6   | DTF score for paying taxes (0–100)<br>Payments (number per year)  | 62.10<br>35  | Time (days)<br>Cost (% of claim)   | (        |
| Reliability of supply and transparency of tariffs index (0–8)  | 2,541.0  | Time (hours per year)   | 177.5  | Quality of judicial processes index (0–18)   |          |
| tendonicy of supply and transparency of tarms index (or of   |  | Total tax and contribution rate (% of profit)   | 34.5   | quality of judicial processes matrix (or 10)   |          |
| Registering property (rank)  | 96   | Postfiling index (0–100)  | 33.41  | <ul> <li>Resolving insolvency (rank)</li> </ul>  |          |
| DTF score for registering property (0–100)   | 62.45  |   |  | DTF score for resolving insolvency (0–100)   | 33       |
| Procedures (number)  | 6  |   |  | Time (years)   |          |
| Fime (days)  | 69<br>1.6  |   |  | Cost (% of estate)   | 1        |
| Cost (% of property value)<br>Quality of land administration index (0–30)  | 1.6<br>10.5  |   |  | Recovery rate (cents on the dollar)<br>Strength of insolvency framework index (0–16)   |          |
| MALAYSIA   | 1015   | East Asia & Pacific   |  | GNI per capita (US\$)  | 9,       |
| Ease of doing business rank (1–190)  | 24   | Overall distance to frontier (DTF) score (0–100)  | 78.43  | Population   | 31,187,  |
| Starting a business (rank)   | 111  | <ul> <li>Getting credit (rank)</li> </ul>   | 20   | <ul> <li>Trading across borders (rank)</li> </ul>  |          |
| OTF score for starting a business (0–100)  | 83.78  | DTF score for getting credit (0-100)  | 80.00  | DTF score for trading across borders (0-100)   | 8        |
| Procedures (number)  | 8.5  | Strength of legal rights index (0–12)   | 8  | Time to export   |          |
| ime (days)   | 18.5   | Depth of credit information index (0–8)   | 8  | Documentary compliance (hours)   |          |
| Cost (% of income per capita)<br>Ainimum capital (% of income per capita)  | 5.4<br>0.0   | Credit bureau coverage (% of adults)<br>Credit registry coverage (% of adults)  | 82.6<br>63.6   | Border compliance (hours)<br>Cost to export  |          |
| vinimum capital (% of income per capita)   | 0.0  | Credit registry coverage (% of aduits)  | 03.0   | Documentary compliance (US\$)  |          |
| Dealing with construction permits (rank)   | 11   | <ul> <li>Protecting minority investors (rank)</li> </ul>  | 4  | Border compliance (US\$)   |          |
| DTF score for dealing with construction permits (0–100)  | 82.19  | DTF score for protecting minority investors (0–100)   | 80.00  | Time to import   |          |
| Procedures (number)  | 14   | Extent of disclosure index (0–10)   | 10   | Documentary compliance (hours)   |          |
| lime (days)  | 78   | Extent of director liability index (0–10)   | 9  | Border compliance (hours)  |          |
| Cost (% of warehouse value)  | 1.4  | Ease of shareholder suits index (0–10)  | 7<br>8   | Cost to import   |          |
| Building quality control index (0–15)  | 13.0   | Extent of shareholder rights index (0–10)<br>Extent of ownership and control index (0–10)   | 8<br>6   | Documentary compliance (US\$)<br>Border compliance (US\$)  |          |
| Getting electricity (rank)   | 8  | Extent of corporate transparency index (0–10)   | 8  |  |          |
| DTF score for getting electricity (0–100)  | 94.33  |   |  | Enforcing contracts (rank)   |          |
| Procedures (number)  | 4  | Paying taxes (rank)   | 73   | DTF score for enforcing contracts (0–100)  | 6        |
| Fime (days)<br>Cost (% of income per capita)   | 31<br>28.0   | DTF score for paying taxes (0–100)<br>Payments (number per year)  | 76.07<br>8   | Time (days)<br>Cost (% of claim)   |          |
| Reliability of supply and transparency of tariffs index (0–8)  | 20.0   | Time (hours per year)   | 188  | Quality of judicial processes index (0–18)   |          |
|  |  | Total tax and contribution rate (% of profit)   | 39.2   | Quality of Judicial processes mack (o 10)  |          |
| Registering property (rank)  | 42   | Postfiling index (0–100)  | 52.65  | Resolving insolvency (rank)  |          |
| DTF score for registering property (0–100)   | 76.06  |   |  | DTF score for resolving insolvency (0–100)   | 6        |
| Procedures (number)  | 8  |   |  | Time (years)   |          |
| īime (days)<br>Cost (% of property value)  | 13<br>3.5  |   |  | Cost (% of estate)<br>Recovery rate (cents on the dollar)  |          |
| Lost (% of property value)<br>Quality of land administration index (0—30)  | 3.5<br>27.5  |   |  | Strength of insolvency framework index (0–16)  |          |
| MALDIVES   | 27.3   | South Asia  |  | GNI per capita (US\$)  | 7,       |
| ase of doing business rank (1–190)   | 136  | Overall distance to frontier (DTF) score (0–100)  | 54.42  | Population   | 417,     |
| tarting a business (rank)  | 68   | Getting credit (rank)   | 133  | Trading across borders (rank)  |          |
| TF score for starting a business (0–100)   | 89.06  | DTF score for getting credit (0–100)  | 35.00  | DTF score for trading across borders (0–100)   | 5        |
| rocedures (number)   | 6  | Strength of legal rights index (0–12)   | 2  | Time to export   |          |
| ime (days)   | 12   | Depth of credit information index (0–8)   | 5  | Documentary compliance (hours)   |          |
| ost (% of income per capita)   | 4.7  | Credit bureau coverage (% of adults)  | 0.0  | Border compliance (hours)  |          |
|  | 1.7  | Credit registry coverage (% of adults)  | 18.8   | Cost to export   |          |
|  |  |   | 132  | Documentary compliance (US\$)<br>Border compliance (US\$)  |          |
| /inimum capital (% of income per capita)   | 54   | Protecting minority investors (rank)  | 152  | Time to import   |          |
| Ainimum capital (% of income per capita) Dealing with construction permits (rank)  | 54<br>72.87  | Protecting minority investors (rank)<br>DTF score for protecting minority investors (0–100)   | 43.33  | nine to import   |          |
| Ainimum capital (% of income per capita)<br>Dealing with construction permits (rank)<br>TF score for dealing with construction permits (0–100)<br>rocedures (number)   | 72.87<br>10  | DTF score for protecting minority investors (0–100)<br>Extent of disclosure index (0–10)  | 0  | Documentary compliance (hours)   |          |
| Ainimum capital (% of income per capita)<br>Dealing with construction permits (rank)<br>TF score for dealing with construction permits (0–100)<br>Trocedures (number)<br>ime (days)  | 72.87<br>10<br>140   | DTF score for protecting minority investors (0–100)<br>Extent of disclosure index (0–10)<br>Extent of director liability index (0–10)   | 0<br>8   | Documentary compliance (hours)<br>Border compliance (hours)  |          |
| Ainimum capital (% of income per capita)<br>Dealing with construction permits (rank)<br>OTF score for dealing with construction permits (0–100)<br>trocedures (number)<br>trocedures (num | 72.87<br>10<br>140<br>0.5  | DTF score for protecting minority investors (0–100)<br>Extent of disclosure index (0–10)<br>Extent of director liability index (0–10)<br>Ease of shareholder suits index (0–10)   | 0<br>8<br>8  | Documentary compliance (hours)<br>Border compliance (hours)<br><i>Cost to import</i>   |          |
| Ainimum capital (% of income per capita)<br>Dealing with construction permits (rank)<br>OTF score for dealing with construction permits (0–100)<br>trocedures (number)<br>trocedures (num | 72.87<br>10<br>140   | DTF score for protecting minority investors (0–100)<br>Extent of disclosure index (0–10)<br>Extent of director liability index (0–10)   | 0<br>8   | Documentary compliance (hours)<br>Border compliance (hours)<br>Cost to import<br>Documentary compliance (US <b>\$</b> )  |          |
| Ainimum capital (% of income per capita)<br>Dealing with construction permits (rank)<br>TF score for dealing with construction permits (0–100)<br>rocedures (number)<br>ime (days)<br>icost (% of warehouse value)<br>uilding quality control index (0–15)   | 72.87<br>10<br>140<br>0.5  | DTF score for protecting minority investors (0–100)<br>Extent of disclosure index (0–10)<br>Extent of director liability index (0–10)<br>Ease of shareholder suits index (0–10)<br>Extent of shareholder rights index (0–10)  | 0<br>8<br>5  | Documentary compliance (hours)<br>Border compliance (hours)<br><i>Cost to import</i>   |          |
| Vinimum capital (% of income per capita)<br>Dealing with construction permits (rank)<br>DTF score for dealing with construction permits (0–100)<br>Procedures (number)<br>Time (days)<br>Cost (% of warehouse value)<br>Building quality control index (0–15)<br>Setting electricity (rank)<br>DTF score for getting electricity (0–100)   | 72.87<br>10<br>140<br>0.5<br>7.0<br>143<br>53.69   | DTF score for protecting minority investors (0–100)<br>Extent of disclosure index (0–10)<br>Extent of director liability index (0–10)<br>Ease of shareholder suits index (0–10)<br>Extent of shareholder rights index (0–10)<br>Extent of ownership and control index (0–10)<br>Extent of corporate transparency index (0–10)   | 0<br>8<br>5<br>1<br>4                                      | Documentary compliance (hours)<br>Border compliance (hours)<br>Cost to import<br>Documentary compliance (US\$)<br>Border compliance (US\$)<br>Enforcing contracts (rank)   |          |
| Vinimum capital (% of income per capita) Dealing with construction permits (rank) DTF score for dealing with construction permits (0–100) Procedures (number) Time (days) Cost (% of warehouse value) Suilding quality control index (0–15) Getting electricity (rank) DTF score for getting electricity (0–100) Tocedures (number)  | 72.87<br>10<br>140<br>0.5<br>7.0<br>143<br>53.69<br>6  | DTF score for protecting minority investors (0–100)<br>Extent of disclosure index (0–10)<br>Extent of director liability index (0–10)<br>Ease of shareholder suits index (0–10)<br>Extent of shareholder rights index (0–10)<br>Extent of ownership and control index (0–10)<br>Extent of corporate transparency index (0–10)<br><b>V</b> Paying taxes (rank)   | 0<br>8<br>5<br>1<br>4<br>118                               | Documentary compliance (hours)<br>Border compliance (hours)<br>Cost to import<br>Documentary compliance (US\$)<br>Border compliance (US\$)<br>Enforcing contracts (rank)<br>DTF score for enforcing contracts (0–100)  | 5        |
| Viinimum capital (% of income per capita) Dealing with construction permits (rank) DTF score for dealing with construction permits (0–100) Trocedures (number) Time (days) Cost (% of warehouse value) Suilding quality control index (0–15) Setting electricity (rank) DTF score for getting electricity (0–100) Procedures (number) Time (days)  | 72.87<br>10<br>140<br>0.5<br>7.0<br>143<br>53.69<br>6<br>91                                    | DTF score for protecting minority investors (0–100)<br>Extent of disclosure index (0–10)<br>Extent of director liability index (0–10)<br>Ease of shareholder suits index (0–10)<br>Extent of shareholder rights index (0–10)<br>Extent of comporate transparency index (0–10)<br>Extent of corporate transparency index (0–10)<br><b>✓</b> Paying taxes (rank)<br>DTF score for paying taxes (0–100)  | 0<br>8<br>5<br>1<br>4<br>118<br>66.08                      | Documentary compliance (hours)<br>Border compliance (hours)<br>Cost to import<br>Documentary compliance (US\$)<br>Border compliance (US\$)<br>Enforcing contracts (rank)<br>DTF score for enforcing contracts (0–100)<br>Time (days)   | 5        |
| Minimum capital (% of income per capita)  Dealing with construction permits (rank) DTF score for dealing with construction permits (0–100) Trocedures (number) Time (days) Cost (% of warehouse value) Setting electricity (rank) DTF score for getting electricity (0–100) Trocedures (number) Time (days) Cost (% of income per capita)  | 72.87<br>10<br>140<br>0.5<br>7.0<br>143<br>53.69<br>6<br>91<br>283.5                           | DTF score for protecting minority investors (0–100)         Extent of disclosure index (0–10)         Extent of director liability index (0–10)         Ease of shareholder suits index (0–10)         Extent of shareholder rights index (0–10)         Extent of ownership and control index (0–10)         Extent of corporate transparency index (0–10)         Paying taxes (rank)         DTF score for paying taxes (0–100)         Payments (number per year)                               | 0<br>8<br>5<br>1<br>4<br>118<br>66.08<br>17                | Documentary compliance (hours)<br>Border compliance (hours)<br>Cost to import<br>Documentary compliance (US\$)<br>Border compliance (US\$)<br>Enforcing contracts (rank)<br>DTF score for enforcing contracts (0–100)<br>Time (days)<br>Cost (% of claim)  | 5!       |
| Minimum capital (% of income per capita)  Dealing with construction permits (rank) DTF score for dealing with construction permits (0–100) Trocedures (number) Time (days) Cost (% of warehouse value) Setting electricity (rank) DTF score for getting electricity (0–100) Trocedures (number) Time (days) Cost (% of income per capita)  | 72.87<br>10<br>140<br>0.5<br>7.0<br>143<br>53.69<br>6<br>91                                    | DTF score for protecting minority investors (0–100)<br>Extent of disclosure index (0–10)<br>Extent of director liability index (0–10)<br>Ease of shareholder suits index (0–10)<br>Extent of shareholder rights index (0–10)<br>Extent of corporate transparency index (0–10)<br>Extent of corporate transparency index (0–10)<br><b>V</b> Paying taxes (rank)<br>DTF score for paying taxes (0–100)<br>Payments (number per year)<br>Time (hours per year)   | 0<br>8<br>5<br>1<br>4<br>118<br>66.08                      | Documentary compliance (hours)<br>Border compliance (hours)<br>Cost to import<br>Documentary compliance (US\$)<br>Border compliance (US\$)<br>Enforcing contracts (rank)<br>DTF score for enforcing contracts (0–100)<br>Time (days)   | 5!       |
| Minimum capital (% of income per capita) Pealing with construction permits (rank) DTF score for dealing with construction permits (0–100) Trocedures (number) Trocedures (number) Sott (% of warehouse value) Mulding quality control index (0–15) Setting electricity (rank) DTF score for getting electricity (0–100) Trocedures (number) Trocedures (number) Trocedures (number) Sott (% of income per capita) Eleilability of supply and transparency of tariffs index (0–8) Registering property (rank)   | 72.87<br>10<br>140<br>0.5<br>7.0<br>143<br>53.69<br>6<br>91<br>283.5<br>0<br>174               | DTF score for protecting minority investors (0–100)         Extent of disclosure index (0–10)         Extent of director liability index (0–10)         Ease of shareholder suits index (0–10)         Extent of shareholder rights index (0–10)         Extent of ownership and control index (0–10)         Extent of corporate transparency index (0–10)         Paying taxes (rank)         DTF score for paying taxes (0–100)         Payments (number per year)                               | 0<br>8<br>8<br>5<br>1<br>4<br>4<br>66.08<br>17<br>390.5    | Documentary compliance (hours)<br>Border compliance (hours)<br>Cost to import<br>Documentary compliance (US\$)<br>Border compliance (US\$)<br>Enforcing contracts (rank)<br>DTF score for enforcing contracts (0–100)<br>Time (days)<br>Cost (% of claim)<br>Quality of judicial processes index (0–18)<br>Resolving insolvency (rank)   | 5        |
| Winimum capital (% of income per capita)  Dealing with construction permits (rank) DTF score for dealing with construction permits (0–100) Procedures (number) Time (days) Cost (% of warehouse value) Building quality control index (0–15)  Setting electricity (rank) DTF score for getting electricity (0–100) Procedures (number) Time (days) Cost (% of income per capita) Reliability of supply and transparency of tariffs index (0–8) Registering property (rank) DTF score for registering property (0–100)  | 72.87<br>10<br>140<br>0.5<br>7.0<br>143<br>53.69<br>6<br>91<br>283.5<br>0<br>174<br>39.97      | DTF score for protecting minority investors (0–100)         Extent of disclosure index (0–10)         Extent of director liability index (0–10)         Ease of shareholder suits index (0–10)         Extent of shareholder rights index (0–10)         Extent of ownership and control index (0–10)         Extent of comporate transparency index (0–10)         Extent of corporate transparency index (0–10)         Extent of corporate transparency index (0–10)         Paying taxes (rank)         DTF score for paying taxes (0–100)         Payments (number per year)         Time (hours per year)         Total tax and contribution rate (% of profit) | 0<br>8<br>8<br>5<br>1<br>4<br>66.08<br>17<br>390.5<br>30.2 | Documentary compliance (hours)<br>Border compliance (hours)<br>Cost to import<br>Documentary compliance (US\$)<br>Border compliance (US\$)<br>Enforcing contracts (rank)<br>DTF score for enforcing contracts (0–100)<br>Time (days)<br>Cost (% of claim)<br>Quality of judicial processes index (0–18)<br>Resolving insolvency (rank)<br>DTF score for resolving insolvency (0–100)                 | 5        |
| Vinimum capital (% of income per capita) Dealing with construction permits (rank) DTF score for dealing with construction permits (0–100) Procedures (number) Time (days) Cost (% of warehouse value) Suilding quality control index (0–15) Getting electricity (rank) DTF score for getting electricity (0–100) Procedures (number) Time (days) Cost (% of income per capita) Reliability of supply and transparency of tariffs index (0–8) Registering property (rank) DTF score for registering property (0–100) Procedures (number)  | 72.87<br>10<br>140<br>0.5<br>7.0<br>143<br>53.69<br>6<br>91<br>283.5<br>0<br>174<br>39.97<br>6 | DTF score for protecting minority investors (0–100)         Extent of disclosure index (0–10)         Extent of director liability index (0–10)         Ease of shareholder suits index (0–10)         Extent of shareholder rights index (0–10)         Extent of ownership and control index (0–10)         Extent of comporate transparency index (0–10)         Extent of corporate transparency index (0–10)         Extent of corporate transparency index (0–10)         Paying taxes (rank)         DTF score for paying taxes (0–100)         Payments (number per year)         Time (hours per year)         Total tax and contribution rate (% of profit) | 0<br>8<br>8<br>5<br>1<br>4<br>66.08<br>17<br>390.5<br>30.2 | Documentary compliance (hours)<br>Border compliance (hours)<br>Cost to import<br>Documentary compliance (US\$)<br>Border compliance (US\$)<br>Enforcing contracts (rank)<br>DTF score for enforcing contracts (0–100)<br>Time (days)<br>Cost (% of claim)<br>Quality of judicial processes index (0–18)<br>Resolving insolvency (rank)<br>DTF score for resolving insolvency (0–100)<br>Time (years) | 5        |
| Winimum capital (% of income per capita)  Dealing with construction permits (rank) DTF score for dealing with construction permits (0–100) Procedures (number) Time (days) Cost (% of warehouse value) Building quality control index (0–15)  Setting electricity (rank) DTF score for getting electricity (0–100) Procedures (number) Time (days) Cost (% of income per capita) Reliability of supply and transparency of tariffs index (0–8) Registering property (rank) DTF score for registering property (0–100)  | 72.87<br>10<br>140<br>0.5<br>7.0<br>143<br>53.69<br>6<br>91<br>283.5<br>0<br>174<br>39.97      | DTF score for protecting minority investors (0–100)         Extent of disclosure index (0–10)         Extent of director liability index (0–10)         Ease of shareholder suits index (0–10)         Extent of shareholder rights index (0–10)         Extent of ownership and control index (0–10)         Extent of comporate transparency index (0–10)         Extent of corporate transparency index (0–10)         Extent of corporate transparency index (0–10)         Paying taxes (rank)         DTF score for paying taxes (0–100)         Payments (number per year)         Time (hours per year)         Total tax and contribution rate (% of profit) | 0<br>8<br>8<br>5<br>1<br>4<br>66.08<br>17<br>390.5<br>30.2 | Documentary compliance (hours)<br>Border compliance (hours)<br>Cost to import<br>Documentary compliance (US\$)<br>Border compliance (US\$)<br>Enforcing contracts (rank)<br>DTF score for enforcing contracts (0–100)<br>Time (days)<br>Cost (% of claim)<br>Quality of judicial processes index (0–18)<br>Resolving insolvency (rank)<br>DTF score for resolving insolvency (0–100)                 | 3:       |

Reform making it easier to do business

|   | MALI  |                            |   |
|---|---|----------------------------|---|
|   | Ease of doing business rank (1–190)   | 143                        |   |
|   | Starting a business (rank)<br>DTF score for starting a business (0–100)                             | 104<br><u>84.46</u><br>5   |   |
|   | Procedures (number)<br>Time (days)  | 8.5                        | i |
|   | Cost (% of income per capita)<br>Minimum capital (% of income per capita)                           | 58.4<br>5.6                |   |
|   | Dealing with construction permits (rank)<br>DTF score for dealing with construction permits (0–100) | 134<br>61.36               | 1 |
|   | Procedures (number)   | 13                         | 1 |
|   | Time (days)<br>Cost (% of warehouse value)  | 124<br>6.2                 |   |
|   | Building quality control index (0–15) Getting electricity (rank)                                    | 5.5<br>154                 |   |
|   | DTF score for getting electricity (0-100)   | 51.12                      |   |
|   | Procedures (number)<br>Time (days)  | 4<br>120                   |   |
|   | Cost (% of income per capita)<br>Reliability of supply and transparency of tariffs index (0–8)      | 2,794.6<br>0               | - |
|   | Registering property (rank)   | 137                        | I |
|   | DTF score for registering property (0–100)<br>Procedures (number)                                   | 51.43<br>5                 |   |
|   | Time (days)<br>Cost (% of property value)   | 29<br>11.1                 |   |
|   | Quality of land administration index (0-30)   | 8.0                        |   |
|   | MALTA<br>Ease of doing business rank (1–190)  | 84                         | ļ |
| , | Starting a business (rank)  | 102                        |   |
|   | DTF score for starting a business (0–100)<br>Procedures (number)                                    | 84.83<br>8                 |   |
|   | Time (days)   | 16                         | l |
|   | Cost (% of income per capita)<br>Minimum capital (% of income per capita)                           | 7.3<br>1.1                 |   |
|   | Dealing with construction permits (rank)<br>DTF score for dealing with construction permits (0–100) | 45<br>73.86                |   |
|   | Procedures (number)   | 15                         | l |
|   | Time (days)<br>Cost (% of warehouse value)  | 167<br>2.1                 |   |
|   | Building quality control index (0–15)   | 13.0                       |   |
|   | Getting electricity (rank)<br>DTF score for getting electricity (0–100)                             | 78<br>75.16                |   |
|   | Procedures (number)<br>Time (days)  | 5<br>106                   |   |
|   | Cost (% of income per capita)<br>Reliability of supply and transparency of tariffs index (0–8)      | 222.5<br>6                 | - |
|   | Registering property (rank)   | 147                        | I |
|   | DTF score for registering property (0–100)<br>Procedures (number)                                   | 48.86<br>7                 |   |
|   | Time (days)<br>Cost (% of property value)   | 15<br>13.4                 |   |
|   | Quality of land administration index (0–30)   | 12.5                       |   |
|   | MARSHALL ISLANDS<br>Ease of doing business rank (1–190)   | 149                        |   |
|   | Starting a business (rank)  | 72                         |   |
|   | DTF score for starting a business (0–100)<br>Procedures (number)                                    | 88.49<br>5                 |   |
|   | Time (days)   | 17                         | i |
|   | Cost (% of income per capita)<br>Minimum capital (% of income per capita)                           | 11.9<br>0.0                |   |
|   | Dealing with construction permits (rank)<br>DTF score for dealing with construction permits (0–100) | 71<br>70.93                |   |
|   | Procedures (number)   | 7                          | 1 |
|   | Time (days)<br>Cost (% of warehouse value)  | 38<br>2.3                  | l |
|   | Building quality control index (0–15)   | 1.0                        | l |
|   | Getting electricity (rank)<br>DTF score for getting electricity (0–100)                             | 126<br>59.26               |   |
|   | Procedures (number)   | 5                          |   |
|   | Time (days)<br>Cost (% of income per capita)  | 67<br>675.4                | l |
|   | Reliability of supply and transparency of tariffs index (0-8)                                       | 0                          | - |
|   | Registering property (rank)<br>DTF score for registering property (0–100)                           | 187<br>0.00                |   |
|   | Procedures (number)<br>Time (days)  | no practice<br>no practice |   |
|   | Cost (% of property value)<br>Quality of land administration index (0–30)                           | no practice<br>0.0         |   |
|   | Quality of Idnu duministration muex (0-30)  | 0.0                        |   |

| Sub-Saharan Africa   |  |
|--|--|
| Overall distance to frontier (DTF) score (0–100)   | 52.92  |
| Cotting and it (real)  | 142  |
| Getting credit (rank)<br>DTF score for getting credit (0–100)  | 30.00  |
| Strength of legal rights index (0–12)  | 6  |
| Depth of credit information index (0–8)  | 0  |
| Credit bureau coverage (% of adults)<br>Credit registry coverage (% of adults)   | 0.8<br>0.1   |
| ,  |  |
| Protecting minority investors (rank)   | 146  |
| DTF score for protecting minority investors (0–100)<br>Extent of disclosure index (0–10)   | 40.00<br>7   |
| Extent of director liability index (0–10)  | 1  |
| Ease of shareholder suits index (0–10)   | 5  |
| Extent of shareholder rights index (0–10)<br>Extent of ownership and control index (0–10)  | 4<br>3   |
| Extent of corporate transparency index (0–10)  | 4  |
|  |  |
| Paying taxes (rank)<br>DTF score for paying taxes (0–100)  | 166<br>51.55   |
| Payments (number per year)   | 35   |
| Time (hours per year)  | 270  |
| Total tax and contribution rate (% of profit)<br>Postfiling index (0–100)  | 48.3<br>25.71  |
| rostning index (0=100)   | 23.71  |
|  |  |
|  |  |
|  |  |
|  |  |
| Middle East & North Africa   |  |
| Overall distance to frontier (DTF) score (0–100)   | 64.72  |
| Getting credit (rank)  | 142  |
| DTF score for getting credit (0–100)   | 30.00  |
| Strength of legal rights index (0–12)<br>Depth of credit information index (0–8)   | 2  |
| Credit bureau coverage (% of adults)   | 0.0  |
| Credit registry coverage (% of adults)   | 53.6   |
| Protecting minority investors (rank)   | 51   |
| DTF score for protecting minority investors (0–100)  | 61.67  |
| Extent of disclosure index (0-10)  | 3  |
| Extent of director liability index (0–10)  | 6  |
| Ease of shareholder suits index (0–10)<br>Extent of shareholder rights index (0–10)  | 8<br>7   |
| Extent of ownership and control index (0–10)   | 4  |
| Extent of corporate transparency index (0-10)  | 9  |
| Paying taxes (rank)  | 71   |
| DTF score for paying taxes (0–100)   | 76.19  |
| Payments (number per year)   | 8  |
| Time (hours per year)  |  |
|  | 139  |
| Total tax and contribution rate (% of profit)<br>Postfiling index (0–100)  | 43.9   |
| Postfiling index (0–100)   |  |
|  | 43.9   |
|  | 43.9   |
|  | 43.9   |
| Postfiling index (0–100)   | 43.9   |
|  | 43.9   |
| Postfiling index (0–100)<br>East Asia & Pacific<br>Overall distance to frontier (DTF) score (0–100)  | 43.9<br>52.51<br><b>51.45</b>  |
| Postfiling index (0–100)<br>East Asia & Pacific<br>Overall distance to frontier (DTF) score (0–100)<br>Getting credit (rank)   | 43.9<br>52.51  |
| Postfiling index (0–100) East Asia & Pacific Overall distance to frontier (DTF) score (0–100) Getting credit (rank) DTF score for getting credit (0–100) Strength of legal rights index (0–12)   | 43.9<br>52.51<br><b>51.45</b><br>90<br>50.00<br>10   |
| Postfiling index (0–100)<br>East Asia & Pacific<br>Overall distance to frontier (DTF) score (0–100)<br>Getting credit (rank)<br>DTF score for getting credit (0–100)<br>Strength of legal rights index (0–12)<br>Depth of credit information index (0–8)   | 43.9<br>52.51<br><b>51.45</b><br>90<br>50.00<br>10<br>0  |
| Postfiling index (0–100) East Asia & Pacific Overall distance to frontier (DTF) score (0–100) Getting credit (rank) DTF score for getting credit (0–100) Strength of legal rights index (0–12) Depth of credit information index (0–8) Credit bureau coverage (% of adults)  | 43.9<br>52.51<br>51.45<br>90<br>50.00<br>10<br>0<br>0.0  |
| Postfiling index (0–100)<br>East Asia & Pacific<br>Overall distance to frontier (DTF) score (0–100)<br>Getting credit (rank)<br>DTF score for getting credit (0–100)<br>Strength of legal rights index (0–12)<br>Depth of credit information index (0–8)   | 43.9<br>52.51<br><b>51.45</b><br>90<br>50.00<br>10<br>0  |
| Postfiling index (0–100) East Asia & Pacific Overall distance to frontier (DTF) score (0–100) Getting credit (rank) DTF score for getting credit (0–100) Strength of legal rights index (0–12) Depth of credit information index (0–8) Credit bureau coverage (% of adults) Credit registry coverage (% of adults) Protecting minority investors (rank)  | 43.9<br>52.51<br>51.45<br>90<br>50.00<br>10<br>0<br>0.0<br>0.0<br>0.0<br>177   |
| Postfiling index (0–100) East Asia & Pacific Overall distance to frontier (DTF) score (0–100) Getting credit (rank) DTF score for getting credit (0–100) Strength of legal rights index (0–12) Depth of credit information index (0–8) Credit bureau coverage (% of adults) Credit registry coverage (% of adults) Protecting minority investors (rank) DTF score for protecting minority investors (0–100)  | 43.9<br>52.51<br><b>51.45</b><br>90<br>50.00<br>10<br>0<br>0.0<br>0.0<br>0.0<br>0.0<br>0.0<br>0.0  |
| Postfiling index (0–100) East Asia & Pacific Overall distance to frontier (DTF) score (0–100) Getting credit (rank) DTF score for getting credit (0–100) Strength of legal rights index (0–12) Depth of credit information index (0–8) Credit bureau coverage (% of adults) Credit registry coverage (% of adults) Protecting minority investors (rank)  | 43.9<br>52.51<br>51.45<br>90<br>50.00<br>10<br>0<br>0.0<br>0.0<br>0.0<br>177   |
| Postfiling index (0–100)  East Asia & Pacific Overall distance to frontier (DTF) score (0–100)  Getting credit (rank) DTF score for getting credit (0–100) Strength of legal rights index (0–12) Depth of credit information index (0–8) Credit bureau coverage (% of adults) Credit uregistry coverage (% of adults) Protecting minority investors (rank) DTF score for protecting minority investors (0–100) Extent of disclosure index (0–10) Extent of disclosure index (0–10) Ease of shareholder suits index (0–10)  | 43.9<br>52.51<br>51.45<br>90<br>50.00<br>10<br>0<br>0.0<br>0.0<br>0.0<br>0.0<br>0.0<br>0.0<br>8  |
| Postfiling index (0–100)  East Asia & Pacific Overall distance to frontier (DTF) score (0–100) Getting credit (rank) DTF score for getting credit (0–100) Strength of legal rights index (0–12) Depth of credit information index (0–8) Credit verse (% of adults) Credit registry coverage (% of adults) Protecting minority investors (rank) DTF score for protecting minority investors (0–100) Extent of disclosure index (0–10) Extent of director liability index (0–10) Extent of shareholder suits index (0–10) Extent of shareholder rights index (0–10) Extent of shareholder rights index (0–10)  | 43.9<br>52.51<br>51.45<br>90<br>50.00<br>10<br>0<br>0.0<br>0.0<br>0.0<br>0.0<br>0.0<br>0.0<br>0.0<br>0.  |
| Postfiling index (0–100) East Asia & Pacific Overall distance to frontier (DTF) score (0–100) Getting credit (rank) DTF score for getting credit (0–100) Strength of legal rights index (0–12) Depth of credit information index (0–8) Credit bureau coverage (% of adults) Credit registry coverage (% of adults) Protecting minority investors (rank) DTF score for protecting minority investors (0–100) Extent of disclosure index (0–10) Extent of disclosure index (0–10) Extent of shareholder rights index (0–10)  | 43.9<br>52.51<br>51.45<br>90<br>50.00<br>10<br>0<br>0.0<br>0.0<br>0.0<br>177<br>26.67<br>2<br>0<br>8<br>3<br>1   |
| Postfiling index (0–100)  East Asia & Pacific Overall distance to frontier (DTF) score (0–100) Getting credit (rank) DTF score for getting credit (0–100) Strength of legal rights index (0–12) Depth of credit information index (0–8) Credit verse (% of adults) Credit registry coverage (% of adults) Protecting minority investors (rank) DTF score for protecting minority investors (0–100) Extent of disclosure index (0–10) Extent of director liability index (0–10) Extent of shareholder suits index (0–10) Extent of shareholder rights index (0–10) Extent of shareholder rights index (0–10)  | 43.9<br>52.51<br>51.45<br>90<br>50.00<br>10<br>0<br>0.0<br>0.0<br>0.0<br>0.0<br>0.0<br>0.0<br>0.0<br>0.  |
| Postfiling index (0–100)  East Asia & Pacific Overall distance to frontier (DTF) score (0–100) Getting credit (rank) DTF score for getting credit (0–100) Strength of legal rights index (0–12) Depth of credit information index (0–8) Credit bureau coverage (% of adults) Credit registry coverage (% of adults) Protecting minority investors (rank) DTF score for protecting minority investors (0–100) Extent of disclosure index (0–10) Extent of disclosure index (0–10) Extent of shareholder rights index (0–10) Extent of covership and control index (0–10) Extent of corporate transparency index (0–10) Paying taxes (rank)   | 43.9<br>52.51<br>51.45<br>90<br>50.00<br>10<br>0<br>0.0<br>0.0<br>0.0<br>0.0<br>0.0<br>0.0<br>0.0<br>0.  |
| Postfiling index (0–100)  East Asia & Pacific Overall distance to frontier (DTF) score (0–100) Getting credit (rank) DTF score for getting credit (0–100) Strength of legal rights index (0–12) Depth of credit information index (0–8) Credit bureau coverage (% of adults) Credit preservers (rank) DTF score for protecting minority investors (0–100) Extent of disclosure index (0–10) Extent of disclosure index (0–10) Extent of shareholder rights index (0–10) Extent of shareholder rights index (0–10) Extent of ouroership and control index (0–10) Extent of combership and control index (0–10) Extent of compership and control index (0–10) Extent of comparise transparency index (0–10) Extent of corporate transparen | 43.9<br>52.51<br>51.45<br>90<br>50.00<br>10<br>0<br>0.0<br>0.0<br>0.0<br>0.0<br>0.0<br>0.0<br>0.0<br>0.  |
| Postfiling index (0–100)  East Asia & Pacific Overall distance to frontier (DTF) score (0–100)  Getting credit (rank) DTF score for getting credit (0–100) Strength of legal rights index (0–12) Depth of credit information index (0–8) Credit bureau coverage (% of adults) Credit uregistry coverage (% of adults) Protecting minority investors (rank) DTF score for protecting minority investors (0–100) Extent of disclosure index (0–10) Extent of disclosure index (0–10) Extent of shareholder rights index (0–10) Extent of shareholder rights index (0–10) Extent of corporate transparency index (0–10) Paying taxes (rank) DTF score for paying taxes (0–100) Payments (number per year)   | 43.9<br>52.51<br>51.45<br>90<br>50.00<br>10<br>0<br>0.0<br>0.0<br>0.0<br>0.0<br>0.0<br>0.0<br>0.0<br>0.  |
| Postfiling index (0–100)  East Asia & Pacific Overall distance to frontier (DTF) score (0–100)  Getting credit (rank) DTF score for getting credit (0–100) Strength of legal rights index (0–12) Depth of credit information index (0–8) Credit bureau coverage (% of adults) Credit bureau coverage (% of adults) Credit score for protecting minority investors (rank) DTF score for protecting minority investors (0–100) Extent of disclosure index (0–10) Extent of disclosure index (0–10) Extent of shareholder rights index (0–10) Extent of shareholder rights index (0–10) Extent of comporter transparency index (0–10) Extent of | 43.9<br>52.51<br>51.45<br>90<br>50.00<br>10<br>0<br>0.0<br>0.0<br>0.0<br>177<br>26.67<br>2<br>0<br>8<br>3<br>1<br>2<br>0<br>8<br>3<br>1<br>2<br>2<br>0<br>8<br>3<br>1<br>2<br>2<br>0<br>8<br>3<br>1<br>2<br>2<br>0<br>8<br>3<br>1<br>2<br>2<br>0<br>8<br>3<br>1<br>2<br>2<br>0<br>6.8<br>8<br>3<br>1<br>2<br>2<br>8<br>3<br>1<br>2<br>2<br>8<br>3<br>73.45 |
| Postfiling index (0–100) East Asia & Pacific Overall distance to frontier (DTF) score (0–100) Getting credit (rank) DTF score for getting credit (0–100) Strength of legal rights index (0–12) Depth of credit information index (0–8) Credit bureau coverage (% of adults) Credit registry coverage (% of adults) Protecting minority investors (rank) DTF score for protecting minority investors (0–100) Extent of disclosure index (0–10) Extent of director liability index (0–10) Extent of director liability index (0–10) Extent of director liability index (0–10) Extent of surbeholder rights index (0–10) Extent of score for paying taxes (0–100) Paying taxes (rank) DTF score for paying taxes (0–100) Payments (number per year) Time (hours per year)   | 43.9<br>52.51<br>90<br>50.00<br>10<br>0<br>0.0<br>0.0<br>0.0<br>0.0<br>0.0<br>0.0<br>0.0<br>0.   |

| GNI per capita (USS)750Population17,994,837Trading across borders (rank)97Diff score for tading across borders (0-100)73.30Time to export98Documentary compliance (hours)48Border compliance (hours)48Cost to export90Documentary compliance (hours)77Border compliance (hours)90Border compliance (hours)90Documentary compliance (hours)90Documentary compliance (hours)90Dorder compliance (hours)90Dorder compliance (hours)90Dorder compliance (hours)620Cost (% of claim)52.0Quality of judicial processes index (0-18)5.0Resolving insolvency (rank)94DFT score for resolving insolvency (0-100)43.22Time (veras)24.140Population436,947Trading across borders (rank)41DTF score for tading across borders (o-100)91.01Time to export25Border compliance (hours)3Border compliance (hours)3Documentary compliance (hours)21Documentary compliance (hours)22Documentary compliance (hours)23Documentary compliance (hours)  | sier   | to do business X Change making it more difficul             | t to do business |
|---|--------|---|------------------|
| Trading across borders (ank)85DF score for trading across borders (0-100)73.30 <i>Time to export</i> 73Documentary compliance (hours)48Border compliance (hours)48Border compliance (USS)33Border compliance (USS)242 <i>Time to import</i> 77Documentary compliance (hours)90Border compliance (hours)90Border compliance (USS)90Border compliance (USS)90Border compliance (USS)90Documentary compliance (USS)90Documentary compliance (USS)90Documentary compliance (USS)90Documentary compliance (USS)90Darder compliance (USS)90Der compliance (USS)90Der compliance (USS)90Darder compliance (USS)90Der compliance (USS)90Der compliance (USS)90Der compliance (USS)24,120Population436,947Tading across borders (rank)91Port compliance (hours)3Border compliance (hours)3Documentary compliance (hours)24Cost to export24Documentary compliance (hours)1Border compliance (hours)23Cost to import20Documentary compliance (hours)23Documentary compliance (hours)24Cost to export20Documentary compliance (hours)21Documentary compliance (hours)22 <td< th=""><th></th><th></th><th></th></td<>  |        |   |                  |
| DTF score for trading across borders (0-100)73.30Time to export48Documentary compliance (hours)48Border compliance (lours)48Cost to export242Documentary compliance (lours)33Border compliance (lours)77Documentary compliance (hours)77Documentary compliance (hours)90Border compliance (lours)90Border compliance (lours)90Border compliance (lours)90Border compliance (lours)90Border compliance (lours)90Dorumentary compliance (lours)90Dorumetary compliance (lours)90Dorumetary compliance (lours)620Cost (% of caling contracts (on-100)42.80Time (ears)3.6Cost (% of estate)18.0Population436.947Trading across borders (rank)41DTF score for trading across borders (on-100)91.01Time to export24Documentary compliance (hours)3Border compliance (hours)3Border compliance (hours)23Documentary compliance (hours)23Documentary compliance (hours)24Documentary compliance (hours)23Border compliance (hours)3Border compliance (hours)3Border compliance (hours)3Documentary compliance (hours)3Documentary compliance (hours)3Documentary compliance (hours)3Documentary compliance  |        |   |                  |
| Documentary compliance (hours)48Border compliance (hours)48Cost to export33Border compliance (bSS)242Time to import77Documentary compliance (hours)98Cost to import90Border compliance (hours)90Border compliance (hours)90Border compliance (bSS)545Enforcing contracts (rank)159DTF score for enforcing contracts (0–100)42.80Cost (% of claim)52.0Quality of judicial processes index (0–18)5.0PTF score for ensolving insolvency (1–100)43.22Time (dyas)6.620Cost (% of claim)5.0Quality of judicial processes index (0–18)5.0Resolving insolvency (rank)94DTF score for resolving insolvency (0–100)43.22Time (vears)24.140Recovery rate (cents on the dollar)28.0Strength of insolvency framework index (0–16)9.0GNI per capita (USS)24.140Documentary compliance (hours)3Border compliance (hours)3Documentary compliance (hours)24Cost to export25Documentary compliance (hours)25Border compliance (USS)250Border compliance (USS)230Enforcing contracts (rank)31Dorumentary compliance (hours)20Documentary compliance (USS)230Enforcing contracts (rank)37DTF score for ensolving insolvency (0–100)38.07  | C      | OTF score for trading across borders (0–100)                | 73.30            |
| Documentary compliance (US\$)33Border compliance (US\$)242Time to import242Documentary compliance (hours)97Border compliance (US\$)90Border compliance (US\$)90Documentary compliance (US\$)90Drescomentary compliance (US\$)90Diff score for enforcing contracts (0-100)42.80Time (days)620Cost (% of claim)52.0Quality of judicial processes index (0-18)5.0Resolving insolvency (ank)94Diff score for resolving insolvency (0-100)43.22Time (years)3.6Cost (% of estate)18.0Recovery rate (cents on the dollar)28.0Strength of insolvency framework index (0-16)9.0GNI per capita (US\$)24,140Population436,947Trading across borders (rank)41Diff score for trading across borders (0-100)91.01Time to export0Documentary compliance (hours)3Border compliance (hours)2Cost to export2Documentary compliance (hours)2Documentary compliance (hours)2Documentary compliance (hours)2Documentary compliance (hours)2Documentary compliance (hours)2Documentary compliance (hours)2Documentary compliance (hours)1Border compliance (hours)2Documentary compliance (hours)3Documentary compliance (hours)3 <t< td=""><td>C<br/>B</td><td>ocumentary compliance (hours)<br/>order compliance (hours)</td><td></td></t<> | C<br>B | ocumentary compliance (hours)<br>order compliance (hours)   |                  |
| Documentary compliance (hours)77Border compliance (IOSS)98Cost to import90Border compliance (USS)90Border compliance (USS)90Border compliance (USS)90Dif score for enforcing contracts (0–100)42.80Time (days)620Cost (% of claim)92.00Quality of judicial processes index (0–18)5.0Resolving insolvency (rank)94DIF score for resolving insolvency (0–100)43.22Time (vears)3.6Cost (% of estate)18.0Recovery rate (cents on the dollar)28.0Strength of insolvency framework index (0–16)9.0GNI per capita (USS)24.140Population436.947Trading across borders (rank)41DIF score for trading across borders (0–100)91.01Time to export24Documentary compliance (hours)22Documentary compliance (hours)23Border compliance (hours)22Documentary compliance (USS)230Enforcing contracts (rank)37DIF score for renforcing contracts (0–100)67.57Time (days)505Cost ti export30Documentary compliance (USS)230Enforcing contracts (rank)37DIF score for renforcing contracts (0–100)67.57Time (days)505Cost ti (% of claim)21.5Quality of judicial processes index (0–16)5.5Order compliance (hours)24D  | C<br>B | Documentary compliance (US\$)<br>Border compliance (US\$)   |                  |
| Cost to import90Documentary compliance (US\$)94Border compliance (US\$)545Enforcing contracts (rank)159DTF score for enforcing contracts (0-100)42.80Time (days)62.0Cost (% of claim)52.0Resolving insolvency (rank)94DTF score for resolving insolvency (0-100)43.22Time (vears)3.6Cost (% of estate)18.0Recovery rate (cents on the dollar)28.0Strength of insolvency framework index (0-16)9.0GNI per capita (US\$)24.140Population436,947Trading across borders (rank)41DTF score for trading across borders (0-100)91.01Time to export24Documentary compliance (hours)3Border compliance (hours)24Cost to export25Border compliance (hours)22Border compliance (hours)23Cost to import20Documentary compliance (hours)23Der compliance (US\$)230Enforcing contracts (rank)37DTF score for enforcing contracts (0-100)67.57Time (days)505Cost (% of claim)21.5Quality of judicial processes index (0-18)117DTF score for resolving insolvency (n-100)38.07Time (days)50.5Cost (% of claim)22.5Time (days)20Cost (% of claim)22.0Time (evers)20Drime to port20<  | C      | Occumentary compliance (hours)                              |                  |
| Enforcing contracts (rank)159DTF score for enforcing contracts (0–100)42.80Time (days)620Cost (% of claim)52.0Quality of judicial processes index (0–18)5.0Resolving insolvency (rank)94DTF score for resolving insolvency (0–100)43.22Time (years)3.6Cost (% of estate)18.0Recovery rate (cents on the dollar)28.0Strength of insolvency framework index (0–16)9.0GNI per capita (USS)24.140Population436.947Trading across borders (rank)41DTF score for trading across borders (0–100)91.01Time to export91.01Documentary compliance (hours)24Cost to export25Documentary compliance (USS)25Border compliance (USS)22Documentary compliance (USS)0Documentary compliance (USS)0Documentary compliance (USS)230Enforcing contracts (rank)37DTF score for enforcing contracts (0–100)67.57Time (days)505Cost (% of claim)21.5Quality of judicial processes index (0–18)10.5Resolving insolvency (rank)117DTF score for resolving insolvency (o–100)38.07Time (days)3.0Cost (% of claim)21.5Quality of judicial processes index (0–16)5.5GNU per capita (USS)20Population53.066Trading across borders (0–100)80.59 </td <td>0</td> <td>Cost to import<br/>Documentary compliance (US\$)</td> <td></td>                  | 0      | Cost to import<br>Documentary compliance (US\$)             |                  |
| DTF score for enforcing contracts (0-100)42.80Time (days)620Cost (% of claim)52.0Quality of judicial processes index (0-18)5.0Resolving insolvency (rank)94DTF score for resolving insolvency (0-100)43.22Time (vears)3.6Cost (% of estate)18.0Recovery rate (cents on the dollar)28.0Strength of insolvency framework index (0-16)9.0GNI per capita (USS)24.140Population436.947Trading across borders (rank)41DTF score for trading across borders (0-100)91.01Time to export24Documentary compliance (hours)24Documentary compliance (hours)25Border compliance (hours)21Documentary compliance (hours)1Border compliance (hours)1Documentary compliance (hours)2Cost to import2Documentary compliance (US\$)0Border compliance (bours)1Documentary compliance (US\$)0Border compliance (hours)1.5Cost (% of claim)21.5Quality of judicial processes index (0-18)10.5Resolving insolvency (rank)117DTF score for resolving insolvency (on-100)38.807Time (ays)3.0Cost (% of claim)2.15Quality of judicial processes index (0-16)5.5GNU per capita (US\$)2.0Population53.066Trading across borders (rank)67   |        |   |                  |
| Cost (% of claim)52.0Quality of judicial processes index (0–18)5.0Resolving insolvency (rank)94DTF score for resolving insolvency (0–100)43.22Time (veras)3.6Cost (% of estate)18.0Recovery rate (cents on the dollar)28.0Strength of insolvency framework index (0–16)9.0GNI per capita (USS)24,140Population436,947Trading across borders (rank)41DTF score for trading across borders (0–100)91.01Time to export3Documentary compliance (hours)24Cost to export25Documentary compliance (hours)25Border compliance (burs)21Documentary compliance (hours)1Border compliance (hours)1Documentary compliance (hours)2Cost to inport0Documentary compliance (hours)2Documentary compliance (US\$)0Border compliance (US\$)230Enforcing contracts (rank)37DTF score for enforcing contracts (0–100)67.57Time (days)3.0Cost (% of claim)21.5Quality of judicial processes index (0–18)10.5Resolving insolvency (rank)117DTF score for resolving insolvency (o–100)38.07Time (ears)3.0Cost (% of estate)10.0Recovery rate (cents on the dollar)38.8Strength of insolvency framework index (0–16)5.5GNI per capita (US\$)20   | C      | OTF score for enforcing contracts (0–100)                   | 42.80            |
| DTF score for resolving insolvency (0-100)43.22Time (years)3.6Cost (% of estate)18.0Recovery rate (cents on the dollar)28.0Strength of insolvency framework index (0-16)9.0GNI per capita (USS)24,140Population436,947Trading across borders (rank)41DTF score for trading across borders (0-100)91.01Time to export3Documentary compliance (hours)3Border compliance (hours)24Cost to export22Documentary compliance (US\$)225Border compliance (hours)1Border compliance (hours)1Border compliance (hours)2Cost to import2Documentary compliance (US\$)0Border compliance (US\$)230Enforcing contracts (rank)37DTF score for enforcing contracts (0-100)67.57Time (days)505Cost (% of claim)21.5Quality of judicial processes index (0-18)117DTF score for resolving insolvency (0-100)38.07Time (vears)30.0Cost (% of estate)10.0Resolving insolvency framky117DTF score for trading across borders (nank)60Population53.066Time (vears)60Cost (% of estate)60Cost (% of estate)60Border compliance (hours)60Strength of insolvency (rank)617DTF score for trading across borders (nank)6  | C      | lost (% of claim)   | 52.0             |
| Time (years)3.6Cost (% of estate)18.0Recovery rate (cents on the dollar)28.0Strength of insolvency framework index (0–16)9.0GNI per capita (USS)24.140Population436,947Trading across borders (rank)41DTF score for trading across borders (0–100)91.01Time to export3Documentary compliance (hours)3Border compliance (hours)24Cost to export25Border compliance (hours)25Border compliance (hours)2Cost to export2Documentary compliance (hours)1Border compliance (hours)2Cost to import2Documentary compliance (USS)0Border compliance (hours)2Cost to import0Documentary compliance (USS)0Border compliance (USS)0Border compliance (USS)230Enforcing contracts (rank)37DTF score for enforcing contracts (0–100)67.57Time (days)505Cost (% of claim)21.5Quality of judicial processes index (0–18)10.0Recovery rate (cents on the dollar)38.0Strength of insolvency framework index (0–16)5.5GNI per capita (USS)24Population53,066Tading across borders (rank)67DTF score for trading across borders (0–100)80.59Time to export60Documentary compliance (hours)24 <td< td=""><td></td><td></td><td></td></td<>   |        |   |                  |
| Cost (% of estate)18.0Recovery rate (cents on the dollar)28.0Strength of insolvency framework index (0–16)9.0GNI per capita (USS)24,140Population436,947Trading across borders (rank)41DTF score for trading across borders (0–100)91.01Time to export0Documentary compliance (hours)3Border compliance (hours)24Cost to export25Border compliance (USS)25Border compliance (USS)325Time to import0Documentary compliance (hours)1Border compliance (USS)0Border compliance (USS)0Border compliance (USS)0Border compliance (USS)0Border compliance (USS)230Enforcing contracts (rank)37DTF score for enforcing contracts (0–100)67.57Time (days)505Cost (% of claim)21.5Quality of judicial processes index (0–18)10.0Recovery rate (cents on the dollar)38.8Strength of insolvency (rank)117Documentary compliance (hours)4.450Population53,066Trading across borders (rank)67DTF score for trading across borders (rank)67DTF score fo   |        |   |                  |
| Strength of insolvency framework index (0–16)9.0GNI per capita (USS)24,140Population436,947Trading across borders (rank)41DTF score for trading across borders (0–100)91.01Time to export0Documentary compliance (hours)3Border compliance (hours)24Cost to export25Documentary compliance (USS)25Border compliance (USS)25Border compliance (hours)1Documentary compliance (hours)1Documentary compliance (hours)2Cost to inport0Documentary compliance (USS)0Border compliance (Hours)2Cost to inport0Documentary compliance (USS)0Border compliance (USS)0Border compliance (USS)0Border compliance (USS)0Border compliance (USS)230Enforcing contracts (rank)37DTF score for enforcing contracts (0–100)67.57Time (days)5005Cost (% of claim)21.5Quality of judicial processes index (0–18)117DTF score for resolving insolvency (0–100)38.07Time (vers)3.066Trading across borders (rank)67DTF score for trading across borders (nank)67DTF score for trading across borders (nank)60Documentary compliance (hours)20Border compliance (hours)20Border compliance (hours)20Border compliance   | C      | lost (% of estate)  |                  |
| Population436,947Trading across borders (rank)41DTF score for trading across borders (0-100)91.01Time to export0Documentary compliance (hours)3Border compliance (hours)24Cost to export25Border compliance (US\$)325Time to import0Documentary compliance (hours)1Border compliance (US\$)325Time to import0Documentary compliance (hours)1Border compliance (hours)2Cost to import0Documentary compliance (US\$)230Enforcing contracts (rank)37DTF score for enforcing contracts (0-100)67.57Time (days)505Cost (% of claim)21.5Quality of judicial processes index (0-18)10.0Recovery rate (cents on the dollar)38.8Strength of insolvency (rank)117DTF score for resolving insolvency (0-100)38.07Time (years)3.0Cost (% of estate)10.0Recovery rate (cents on the dollar)58.05Strength of insolvency framework index (0-16)55.5GNI per capita (US\$)24Documentary compliance (hours)60Cost to export20Documentary compliance (hours)24Border compliance (hours)60Cost to export20Documentary compliance (hours)60Cost to export20Documentary compliance (hours)60Cost  |        |   |                  |
| Trading across borders (rank)41DTF score for trading across borders (0–100)91.01Time to export3Documentary compliance (hours)24Cost to export25Documentary compliance (US\$)325Time to import325Documentary compliance (US\$)325Time to import325Documentary compliance (hours)1Border compliance (hours)1Border compliance (hours)0Border compliance (hours)0Documentary compliance (US\$)0Border compliance (US\$)0Border compliance (US\$)0Border compliance (US\$)0Border compliance (US\$)0Border compliance (US\$)0DTF score for enforcing contracts (ank)37DTF score for enforcing contracts (0–100)67.57Time (days)505Cost (% of claim)21.5Quality of judicial processes index (0–18)10.5Resolving insolvency (rank)117DTF score for resolving insolvency (0–100)38.07Time (vears)3.0Cost (% of estate)10.0Recovery rate (cents on the dollar)38.05Strength of insolvency framework index (0–16)5.5GNL per capita (US\$)4.450Population53.0660Trading across borders (rank)67DT score for trading across borders (nank)67DT mot export20Documentary compliance (hours)20Border compliance (hours) </th <th></th> <th></th> <th></th>  |        |   |                  |
| DTF score for trading across borders (0-100)91.01Time to export3Documentary compliance (hours)3Border compliance (hours)24Cost to export25Border compliance (US\$)325Time to import3Documentary compliance (hours)1Border compliance (US\$)325Time to import2Documentary compliance (hours)2Cost to import0Documentary compliance (US\$)0Border compliance (US\$)230Enforcing contracts (rank)37DTF score for enforcing contracts (0-100)67.57Time (days)505Cost (% of claim)21.5Quality of judicial processes index (0-18)10.5Resolving insolvency (rank)117DTF score for resolving insolvency (0-100)38.07Time (years)3.0Cost (% of estate)10.0Recovery rate (cents on the dollar)38.8Strength of insolvency framework index (0-16)55.5GNL per capita (US\$)4.450Population53,066Trading across borders (rank)67DTF score for trading across borders (nank)67DT me to export20Documentary compliance (hours)24Border compliance (hours)20Border compliance (hours)20Border compliance (hours)20Border compliance (hours)43Border compliance (hours)43Border compliance (hours)60 <t< td=""><td></td><td>•</td><td></td></t<>  |        | •   |                  |
| Documentary compliance (hours)3Border compliance (hours)24Cost to export25Border compliance (US\$)25Border compliance (US\$)325Time to import1Documentary compliance (hours)1Border compliance (hours)2Cost to import2Documentary compliance (US\$)0Border compliance (hours)0Border compliance (US\$)0Border compliance (US\$)0Border compliance (US\$)230Enforcing contracts (rank)37DTF score for enforcing contracts (0–100)67.57Time (days)505Cost (% of claim)21.5Quality of judicial processes index (0–18)10.5Resolving insolvency (rank)117DTF score for resolving insolvency (0–100)38.07Time (years)3.0Cost (% of estate)10.0Recovery rate (cents on the dollar)38.8Strength of insolvency framework index (0–16)5.5GNI per capita (US\$)4,450Population53,066Trading across borders (rank)67DTF score for trading across borders (nank)67DTF score for trading across borders (0–100)80.59Time to import20Documentary compliance (hours)24Border compliance (hours)60Cost to export20Documentary compliance (hours)60Border compliance (hours)60Border compliance (hours)60 <td>C</td> <td>OTF score for trading across borders (0–100)</td> <td></td>  | C      | OTF score for trading across borders (0–100)                |                  |
| Documentary compliance (US\$)25Border compliance (US\$)325Time to importDocumentary compliance (hours)1Border compliance (hours)2Cost to import0Documentary compliance (US\$)0Border compliance (US\$)0Border compliance (US\$)0Border compliance (US\$)230Enforcing contracts (rank)37DTF score for enforcing contracts (0–100)67.57Time (days)505Cost (% of claim)21.5Quality of judicial processes index (0–18)10.5Resolving insolvency (rank)117DTF score for resolving insolvency (0–100)38.07Time (vars)3.0Cost (% of estate)10.0Recovery rate (cents on the dollar)38.8Strength of insolvency framework index (0–16)5.5Population53.066Trading across borders (rank)67DTF score for trading across borders (0–100)80.59Time to export20Documentary compliance (hours)24Border compliance (hours)20Border compliance (hours)60Cost to export20Documentary compliance (hours)21Documentary compliance (hours)60Border compliance (hours)22Time to import20Documentary compliance (hours)60Border compliance (hours)60Border compliance (hours)220Time to import20Documentary compliance (h   | C<br>B | ocumentary compliance (hours)<br>order compliance (hours)   |                  |
| Documentary compliance (hours)1Border compliance (hours)2Cost to import0Documentary compliance (US\$)0Border compliance (US\$)37DTF score for enforcing contracts (0–100)67.57Time (days)505Cost (% of claim)21.5Quality of judicial processes index (0–18)10.5Resolving insolvency (rank)117DTF score for resolving insolvency (0–100)38.07Time (days)3.0Cost (% of estate)10.0Recovery rate (cents on the dollar)38.8Strength of insolvency framework index (0–16)5.5Population53.066Trading across borders (rank)67DTF score for trading across borders (0–100)80.59Time to export0Documentary compliance (hours)24Border compliance (hours)20Border compliance (hours)20Border compliance (hours)60Cost to export0Documentary compliance (hours)20Border compliance (hours)60Border compliance (hours)20Border compliance (hours)20Border compliance (hours)20Border compliance (hours)20Border compliance (hours)60Border compliance (hours)20Border compliance (hours)20Border compliance (hours)20Border compliance (hours)20Border compliance (hours)20Documentary compliance (hours) <t< td=""><td>C<br/>B</td><td>Oocumentary compliance (US\$)<br/>lorder compliance (US\$)</td><td></td></t<>               | C<br>B | Oocumentary compliance (US\$)<br>lorder compliance (US\$)   |                  |
| Documentary compliance (US\$)0Border compliance (US\$)230Enforcing contracts (rank)37DTF score for enforcing contracts (0–100)67.57Time (days)505Cost (% of claim)21.5Quality of judicial processes index (0–18)10.5Resolving insolvency (rank)117DTF score for resolving insolvency (0–100)38.07Time (vars)3.0Cost (% of estate)10.0Recovery rate (cents on the dollar)38.8Strength of insolvency framework index (0–16)5.5GNI per capita (USS)4,450Population53,066Trading across borders (rank)67DTF score for trading across borders (0–100)80.59Time to export20Documentary compliance (hours)24Border compliance (hours)20Border compliance (hours)60Cost to export200Documentary compliance (hours)60Border compliance (hours)60Border compliance (hours)84Cost to import200Documentary compliance (hours)43Border compliance (US\$)220Time to import200Documentary compliance (US\$)23Documentary compliance (hours)616Cost to import200Documentary compliance (US\$)23Documentary compliance (US\$)243Border compliance (US\$)243Border compliance (US\$)243Border compliance (hours)643   | C<br>8 | ocumentary compliance (hours)<br>lorder compliance (hours)  |                  |
| DTF score for enforcing contracts (0–100)67.57Time (days)505Cost (% of claim)21.5Quality of judicial processes index (0–18)10.5Resolving insolvency (rank)117DTF score for resolving insolvency (0–100)38.07Time (years)3.0Cost (% of estate)10.0Recovery rate (cents on the dollar)38.83Strength of insolvency framework index (0–16)5.5GNI per capita (USS)4.450Population53,066Trading across borders (rank)67DTF score for trading across borders (0–100)80.59Time to export60Documentary compliance (hours)24Border compliance (hours)20Border compliance (hours)20Border compliance (US\$)20Border compliance (hours)60Border compliance (hours)60Border compliance (hours)60Border compliance (hours)60Border compliance (hours)84Cost to import200Documentary compliance (hours)84Cost to import200Documentary compliance (US\$)220Enforcing contracts (rank)99DTF score for enforcing contracts (0–100)55.93Time (days)616Cost (% of claim)32.1Quality of judicial processes index (0–18)8.0Resolving insolvency (rank)167DTF score for resolving insolvency (0–100)9.19Time (years)2.0Cost  | C      | Oocumentary compliance (US\$)                               |                  |
| Cost (% of claim)21.5Quality of judicial processes index (0–18)10.5Resolving insolvency (rank)117DTF score for resolving insolvency (0–100)38.07Time (years)3.0Cost (% of estate)10.0Recovery rate (cents on the dollar)38.8Strength of insolvency framework index (0–16)5.5GNI per capita (USS)4,450Population53,066Trading across borders (rank)67DTF score for trading across borders (0–100)80.59Time to export0Documentary compliance (hours)24Border compliance (hours)20Border compliance (hours)20Documentary compliance (hours)20Border compliance (hours)60Documentary compliance (hours)84Cost to import00Documentary compliance (hours)84Cost to import00Documentary compliance (US\$)220Time to (days)616Cost (% of claim)32.1Quality of judicial processes index (0–18)8.0Resolving insolvency (rank)167DTF score for resolving insolvency (0–100)9.19Time (days)616Cost (% of claim)32.0Resolving insolvency (rank)167DTF score for resolving insolvency (0–100)9.19Time (vears)2.0Cost (% of estate)38.0Recovery rate (cents on the dollar)17.1   | C      | OTF score for enforcing contracts (0–100)                   | 67.57            |
| DTF score for resolving insolvency (0–100)38.07Time (years)3.0Cost (% of estate)10.0Recovery rate (cents on the dollar)38.8Strength of insolvency framework index (0–16)5.5GNI per capita (USS)4,450Population53,066Trading across borders (rank)67DTF score for trading across borders (0–100)80.59Time to export000000000000000000000000000000000   | C      | Cost (% of claim)   | 21.5             |
| Time (years)3.0Cost (% of estate)10.0Recovery rate (cents on the dollar)38.8Strength of insolvency framework index (0–16)5.5GNI per capita (USS)4,450Population53,066Trading across borders (rank)67DT score for trading across borders (rank)67DT fiscore for trading across borders (0–100)80.59Time to export0Documentary compliance (hours)24Border compliance (hours)20Cost to export0Documentary compliance (US\$)20Border compliance (US\$)20Border compliance (hours)60Border compliance (hours)60Border compliance (hours)60Border compliance (hours)84Cost to import20Documentary compliance (hours)84Cost to import220Time to import220Documentary compliance (US\$)43Border compliance (US\$)220Enforcing contracts (rank)99DTF score for enforcing contracts (0–100)55.93Time (days)616Cost (% of claim)32.1Quality of judicial processes index (0–18)8.0Resolving insolvency (rank)167DTF score for resolving insolvency (0–100)9.19Time (years)2.0Cost (% of estate)38.0Recovery rate (cents on the dollar)17.1  |        |   |                  |
| Recovery rate (cents on the dollar)       38.8         Strength of insolvency framework index (0–16)       5.5         GNI per capita (USS)       4,450         Population       53,066         Trading across borders (rank)       67         DTF score for trading across borders (0–100)       80.59         Time to export       000000000000000000000000000000000000   | T      | ime (years)   |                  |
| GNI per capita (USS)       4,450         Population       53,066         Trading across borders (rank)       67         DTF score for trading across borders (0–100)       80.59         Time to export       0         Documentary compliance (hours)       24         Border compliance (hours)       60         Cost to export       0         Documentary compliance (USS)       20         Border compliance (USS)       220         Time to import       0         Documentary compliance (hours)       60         Border compliance (hours)       60         Border compliance (hours)       60         Border compliance (hours)       60         Documentary compliance (hours)       60         Border compliance (hours)       84         Cost to import       0         Documentary compliance (US\$)       43         Border compliance (US\$)       220         Enforcing contracts (rank)       99         DTF score for enforcing contracts (0–100)       55.93         Time (days)       616         Cost (% of claim)       32.1         Quality of judicial processes index (0–18)       8.0         Resolving insolvency (rank)       167   | R      | ecovery rate (cents on the dollar)                          | 38.8             |
| Tading across borders (rank)       67         DTF score for trading across borders (0–100)       80.59         Time to export       24         Documentary compliance (hours)       60         Cost to export       20         Documentary compliance (hours)       20         Border compliance (hours)       20         Border compliance (US\$)       20         Border compliance (US\$)       20         Border compliance (hours)       60         Border compliance (hours)       60         Border compliance (hours)       60         Border compliance (hours)       84         Cost to import       0         Documentary compliance (US\$)       43         Border compliance (US\$)       43         Border compliance (US\$)       43         Border compliance (US\$)       200         Enforcing contracts (rank)       99         DTF score for enforcing contracts (0–100)       55.93         Time (days)       616         Cost (% of claim)       32.1         Quality of judicial processes index (0–18)       8.0         Resolving insolvency (0–100)       9.19         Time (years)       2.0         Cost (% of estate)       38.0   |        |   |                  |
| DTF score for trading across borders (0–100)       80.59         Time to export       24         Documentary compliance (hours)       24         Border compliance (hours)       60         Cost to export       20         Documentary compliance (US\$)       20         Border compliance (US\$)       20         Border compliance (US\$)       20         Documentary compliance (hours)       60         Documentary compliance (hours)       60         Border compliance (hours)       60         Documentary compliance (hours)       84         Cost to import       Documentary compliance (US\$)         Documentary compliance (US\$)       43         Border compliance (US\$)       43         Border compliance (US\$)       200         Enforcing contracts (rank)       99         DTF score for enforcing contracts (0–100)       55.93         Time (days)       616         Cost (% of claim)       32.1         Quality of judicial processes index (0–18)       8.0         Resolving insolvency (rank)       167         DTF score for resolving insolvency (0–100)       9.19         Time (years)       2.0         Cost (% of estate)       38.0         Recover                             |        |   |                  |
| Documentary compliance (hours)       24         Border compliance (hours)       60         Cost to export       20         Documentary compliance (US\$)       20         Border compliance (US\$)       20         Border compliance (US\$)       20         Documentary compliance (hours)       60         Border compliance (hours)       60         Border compliance (hours)       84         Cost to import       Documentary compliance (US\$)         Documentary compliance (US\$)       43         Border compliance (US\$)       220         Enforcing contracts (rank)       99         DTF score for enforcing contracts (0–100)       55.93         Time (days)       616         Cost (% of claim)       32.1         Quality of judicial processes index (0–18)       8.0         Resolving insolvency (rank)       167         DTF score for resolving insolvency (0–100)       9.19         Time (years)       2.0         Cost (% of estate)       38.0         Recovery rate (cents on the dollar)       17.1  | C      | OTF score for trading across borders (0–100)                |                  |
| Documentary compliance (US\$)     20       Border compliance (US\$)     220       Border compliance (US\$)     220       Documentary compliance (hours)     60       Border compliance (hours)     84       Cost to import     Documentary compliance (US\$)       Documentary compliance (US\$)     43       Border compliance (US\$)     220       Enforcing contracts (rank)     99       DTF score for enforcing contracts (0–100)     55.93       Time (days)     616       Cost (% of claim)     32.1       Quality of judicial processes index (0–18)     8.0       Resolving insolvency (rank)     167       DTF score for resolving insolvency (0–100)     9.19       Time (years)     2.0       Cost (% of estate)     38.0       Recovery rate (cents on the dollar)     17.1  | D      | Documentary compliance (hours)<br>Forder compliance (hours) |                  |
| Documentary compliance (hours)     60       Border compliance (hours)     84       Cost to import     84       Documentary compliance (US\$)     43       Border compliance (US\$)     220       Enforcing contracts (rank)     99       DTE score for enforcing contracts (0–100)     55.93       Time (days)     616       Cost (% of claim)     32.1       Quality of judicial processes index (0–18)     8.0       Resolving insolvency (rank)     167       DTF score for resolving insolvency (0–100)     9.19       Time (years)     2.0       Cost (% of estate)     38.0   | D      | Documentary compliance (US\$)<br>Border compliance (US\$)   |                  |
| Documentary compliance (US\$)       43         Border compliance (US\$)       220         Enforcing contracts (rank)       99         DTF score for enforcing contracts (0–100)       55.93         Time (days)       616         Cost (% of claim)       32.1         Quality of judicial processes index (0–18)       8.0         Resolving insolvency (rank)       167         DTF score for resolving insolvency (0–100)       9.19         Time (years)       2.0         Cost (% of estate)       38.0  | C<br>B | ocumentary compliance (hours)<br>order compliance (hours)   |                  |
| DTF score for enforcing contracts (0–100)         55.93           Time (days)         616           Cost (% of claim)         32.1           Quality of judicial processes index (0–18)         8.0           Resolving insolvency (rank)         167           DTF score for resolving insolvency (0–100)         9.19           Time (years)         2.0           Cost (% of estate)         38.0  | C      | Oocumentary compliance (US\$)                               |                  |
| Time (days)     616       Cost (% of claim)     32.1       Quality of judicial processes index (0–18)     8.0       Resolving insolvency (rank)     167       DTF score for resolving insolvency (0–100)     9.19       Time (years)     2.0       Cost (% of estate)     38.0       Recovery rate (cents on the dollar)     17.1   |        |   |                  |
| Resolving insolvency (rank)167DTF score for resolving insolvency (0–100)9.19Time (years)2.0Cost (% of estate)38.0Recovery rate (cents on the dollar)17.1  | T      | ïme (days)<br>Cost (% of claim)                             | 616<br>32.1      |
| Time (years)         2.0           Cost (% of estate)         38.0           Recovery rate (cents on the dollar)         17.1   |        |   |                  |
| Recovery rate (cents on the dollar) 17.1  | T      | ime (years)   | 2.0              |
|   | F      | ecovery rate (cents on the dollar)                          | 17.1             |

| ase of doing business rank (1–190)<br>:tarting a business (rank)  |              | Sub-Saharan Africa<br>Overall distance to frontier (DTF) score (0–100)                   | 50.88         | GNI per capita (US\$) Population  | 1, <sup>-</sup><br>4,301, |
|---|--------------|--|---------------|---|---------------------------|
|   | 150          |  |               |   |                           |
| OTF score for starting a business (0–100)   | 43<br>91.80  | Getting credit (rank)<br>DTF score for getting credit (0–100)                            | 159<br>25.00  | <ul> <li>Trading across borders (rank)</li> <li>DTF score for trading across borders (0–100)</li> </ul> | 60                        |
| rocedures (number)  | 91.60        | Strength of legal rights index $(0-12)$  | 23.00         | Time to export  | 00                        |
| ime (days)  | 6            | Depth of credit information index (0–12)   | 3             | Documentary compliance (hours)  |                           |
| ost (% of income per capita)  | 19.3         | Credit bureau coverage (% of adults)   | 0.0           | Border compliance (hours)   |                           |
| Ainimum capital (% of income per capita)  | 0.0          | Credit registry coverage (% of adults)   | 7.1           | Cost to export  |                           |
|   |              |  |               | Documentary compliance (US\$)   |                           |
| Dealing with construction permits (rank)  | 109          | Protecting minority investors (rank)   | 108           | Border compliance (US\$)  |                           |
| TF score for dealing with construction permits (0–100)<br>rocedures (number)  | 66.03<br>13  | DTF score for protecting minority investors (0–100)<br>Extent of disclosure index (0–10) | 50.00<br>6    | Time to import<br>Documentary compliance (hours)  |                           |
| ime (days)  | 104          | Extent of director liability index (0–10)  | 3             | Border compliance (hours)   |                           |
| ost (% of warehouse value)  | 4.3          | Ease of shareholder suits index (0–10)   | 7             | Cost to import  |                           |
| uilding quality control index (0–15)  | 6.0          | Extent of shareholder rights index (0–10)  | 5             | Documentary compliance (US\$)   |                           |
| 51 7  |              | Extent of ownership and control index (0-10)   | 5             | Border compliance (US\$)  |                           |
| ietting electricity (rank)  | 148          | Extent of corporate transparency index (0-10)  | 4             |   |                           |
| TF score for getting electricity (0–100)  | 53.31        |  | 470           | Enforcing contracts (rank)  |                           |
| rocedures (number)<br>ime (days)  | 5<br>67      | <ul> <li>Paying taxes (rank)</li> <li>DTF score for paying taxes (0–100)</li> </ul>      | 179           | DTF score for enforcing contracts (0–100)<br>Time (days)  | 6                         |
| inte (days)<br>ost (% of income per capita)   | 4,628.4      | Payments (number per year)   | 40.71<br>33   | Cost (% of claim)   |                           |
| eliability of supply and transparency of tariffs index (0–8)  | 4,028.4      | Time (hours per year)  | 270           | Quality of judicial processes index (0–18)  |                           |
| enabling of supply and datisparency of damis mack (or of  | 2            | Total tax and contribution rate (% of profit)  | 71.3          | Quality of judicial processes mack (or 10)  |                           |
| egistering property (rank)  | 98           | Postfiling index (0–100)   | 17.20         | Resolving insolvency (rank)   |                           |
| TF score for registering property (0–100)   | 61.25        | -  |               | DTF score for resolving insolvency (0-100)  |                           |
| rocedures (number)  | 4            |  |               | Time (years)  | no pra                    |
| me (days)   | 49           |  |               | Cost (% of estate)  | no pra                    |
| ost (% of property value)   | 4.6          |  |               | Recovery rate (cents on the dollar)   |                           |
| uality of land administration index (0–30)  | 7.0          |  |               | Strength of insolvency framework index (0–16)   |                           |
| AURITIUS<br>ase of doing business rank (1–190)  | 25           | Sub-Saharan Africa<br>Overall distance to frontier (DTF) score (0–100)                   | 77.54         | GNI per capita (US\$)<br>Population   | 9,<br>1,263               |
| tarting a business (rank)   | 40           | Getting credit (rank)  | 55            | <ul> <li>Trading across borders (rank)</li> </ul>   | 1,205                     |
| TF score for starting a business (0–100)  | 92.00        | DTF score for getting credit (0–100)   | 65.00         | DTF score for trading across borders (0–100)  | 7                         |
| rocedures (number)  | 5.5          | Strength of legal rights index (0–12)  | 6             | Time to export  | ,                         |
| ime (days)  | 5.5          | Depth of credit information index (0–8)  | 7             | Documentary compliance (hours)  |                           |
| ost (% of income per capita)  | 1.0          | Credit bureau coverage (% of adults)   | 0.0           | Border compliance (hours)   |                           |
| inimum capital (% of income per capita)   | 0.0          | Credit registry coverage (% of adults)   | 86.1          | Cost to export  |                           |
|   |              |  |               | Documentary compliance (US\$)   |                           |
| ealing with construction permits (rank)   | 9            | Protecting minority investors (rank)   | 33            | Border compliance (US\$)  |                           |
| TF score for dealing with construction permits (0–100)  | 82.45        | DTF score for protecting minority investors (0–100)                                      | 66.67         | Time to import  |                           |
| rocedures (number)  | 15           | Extent of disclosure index (0-10)  | 6             | Documentary compliance (hours)  |                           |
| ime (days)<br>ost (% of warehouse value)  | 98<br>0.6    | Extent of director liability index (0–10)<br>Ease of shareholder suits index (0–10)      | 8<br>9        | Border compliance (hours)<br>Cost to import   |                           |
| uilding quality control index (0–15)  | 14.0         | Extent of shareholder rights index (0–10)  | 7             | Documentary compliance (US\$)   |                           |
| unung quanty control maex (o 15)  | 14.0         | Extent of ownership and control index (0–10)   | 3             | Border compliance (US\$)  |                           |
| etting electricity (rank)   | 51           | Extent of corporate transparency index (0–10)  | 7             |   |                           |
| TF score for getting electricity (0–100)  | 82.03        |  |               | Enforcing contracts (rank)  |                           |
| rocedures (number)  | 4            | Paying taxes (rank)  | 10            | DTF score for enforcing contracts (0–100)   | 6                         |
| me (days)   | 81           | DTF score for paying taxes (0–100)   | 90.85         | Time (days)   |                           |
| ost (% of income per capita)  | 229.4        | Payments (number per year)   | 8             | Cost (% of claim)   |                           |
| eliability of supply and transparency of tariffs index (0–8)  | 6            | Time (hours per year)  | 152           | Quality of judicial processes index (0–18)  |                           |
| egistering property (rank)  | 35           | Total tax and contribution rate (% of profit)<br>Postfiling index (0–100)                | 21.9<br>87.65 | Resolving insolvency (rank)   |                           |
| TF score for registering property (0–100)   | 77.89        | Postning index (0=100)   | 07.05         | DTF score for resolving insolvency (0–100)  | 6                         |
| rocedures (number)  | 5            |  |               | Time (years)  | C                         |
| me (days)   | 17           |  |               | Cost (% of estate)  |                           |
| ost (% of property value)   | 0.6          |  |               | Recovery rate (cents on the dollar)   |                           |
| uality of land administration index (0-30)  | 17.0         |  |               | Strength of insolvency framework index (0-16)   |                           |
| <b>NEXICO</b>   |              | Latin America & Caribbean  |               | GNI per capita (US\$)   | 9                         |
| ase of doing business rank (1–190)  | 49           | Overall distance to frontier (DTF) score (0–100)   | 72.27         | Population  | 127,540                   |
| arting a business (rank)  | 90           | Getting credit (rank)  | 6             | Trading across borders (rank)   |                           |
| IF score for starting a business (0–100)  | 85.84        | DTF score for getting credit (0–100)   | 90.00         | DTF score for trading across borders (0-100)  | 8                         |
| ocedures (number)   | 7.8          | Strength of legal rights index (0-12)  | 10            | Time to export  |                           |
| me (days)   | 8.4          | Depth of credit information index (0–8)  | 8             | Documentary compliance (hours)  |                           |
| ost (% of income per capita)  | 17.0         | Credit bureau coverage (% of adults)   | 100.0         | Border compliance (hours)   |                           |
| inimum capital (% of income per capita)   | 0.0          | Credit registry coverage (% of adults)   | 0.0           | Cost to export  |                           |
| ealing with construction permits (rank)   | 87           | Protecting minority investors (rank)   | 62            | Documentary compliance (US\$)<br>Border compliance (US\$)   |                           |
| F score for dealing with construction permits (0–100)   | 68.28        | DTF score for protecting minority investors (0–100)                                      | 58.33         | Time to import  |                           |
| ocedures (number)   | 14.7         | Extent of disclosure index (0–10)  | 8             | Documentary compliance (hours)  |                           |
| ne (days)   | 82.3         | Extent of director liability index (0–10)  | 5             | Border compliance (hours)   |                           |
| ost (% of warehouse value)  | 9.9          | Ease of shareholder suits index (0–10)   | 5             | Cost to import  |                           |
| ilding quality control index (0–15)   | 11.7         | Extent of shareholder rights index (0–10)  | 7             | Documentary compliance (US\$)   |                           |
|   | <i></i>      | Extent of ownership and control index (0–10)   | 6             | Border compliance (US\$)  |                           |
| etting electricity (rank)   | 92           | Extent of corporate transparency index (0–10)  | 4             | Enforcing contracts (real.)   |                           |
| TF score for getting electricity (0–100) ocedures (number)  | 70.99<br>6.8 | Paying taxes (rank)  | 110           | Enforcing contracts (rank)  | -                         |
| ocedures (number)<br>me (days)  | 6.8<br>100.4 | DTF score for paying taxes (0–100)   | 115<br>67.01  | DTF score for enforcing contracts (0–100)<br>Time (days)  | 6                         |
|   | 314.3        | Payments (number per year)   | 6             | Cost (% of claim)   |                           |
| usi i 7% of income per capita)  | 7            | Time (hours per year)  | 240.5         | Quality of judicial processes index (0–18)  |                           |
|   |              | Total tax and contribution rate (% of profit)  | 52.1          |   |                           |
|   |              |  |               |   |                           |
| eliability of supply and transparency of tariffs index (0–8) egistering property (rank)   | 99           | Postfiling index (0–100)   | 40.51         | Resolving insolvency (rank)   |                           |
| eliability of supply and transparency of tariffs index (0–8)<br>egistering property (rank)<br>IF score for registering property (0–100)   | 60.81        |  | 40.51         | DTF score for resolving insolvency (0-100)  | 7                         |
| ost (% of income per capita)<br>eliability of supply and transparency of tariffs index (0–8)<br>egistering property (rank)<br>TF score for registering property (0–100)<br>rocedures (number) | 60.81<br>7.7 |  | 40.51         | DTF score for resolving insolvency (0–100)<br>Time (years)  | 7                         |
| eliability of supply and transparency of tariffs index (0–8)<br>egistering property (rank)<br>TF score for registering property (0–100)   | 60.81        |  | 40.51         | DTF score for resolving insolvency (0-100)  | 7                         |

✓ Reform making it easier to do business
★ Change making it more difficult to do business

| MICRONESIA, FED. STS.         Ease of doing business (rank)       170         DIF score for starting a business (0–100)       69.56         Procedures (number)       7         Time (days)       16         Cost (% of income per capita)       11.7         Minimum capital (% of income per capita)       137         DF score for dealing with construction permits (ank)       137         Procedures (number)       86         Cost (% of warehouse value)       0.0         Building quality control index (0–15)       0.0         Getting electricity (rank)       109         DTF score for getting electricity (0–100)       64.48         Procedures (number)       105         Cost (% of income per capita)       343.2         Registering property (ank)       187         DTF score for setisting a property (0–100)       0.00         Procedures (number)       no practice         Cuality of land administration index (0–30)       0.0         MOLLDOVA       23         Ease of doing business rank (1–190)       44         Starting a business (cank)       165         DTF score for starting a busines (0–100)       9.0         Minimum capital (% of income per capita)       3.6         Three (d  |   |             |         |
|--|---|-------------|---------|
| Starting a business (ank)       170         DIF score for starting a business (0-100)       69.56         Procedures (number)       16         Cost (% of income per capita)       141.7         Minimum capital (% of income per capita)       0.0         Dealing with construction permits (ank)       137         DiF score for dealing with construction permits (0-100)       61.05         Procedures (number)       14         Time (days)       86         Cost (% of varehouse value)       0.5         Building quality control index (0-15)       0.0         Getting electricity (rank)       109         DIF score for getting electricity (0-100)       64.48         Procedures (number)       133.2         Registering property (rank)       187         DIF score for registering property (0-100)       0.00         Procedures (number)       no practice         Cost (% of property value)       no practice         Cost (% of property value)       no practice         Cost (% of income per capita)       5.6         TIF score for starting a business (0-100)       9.0         DIF score for dealing with construction permits (rank)       15         DIF score for ot acting a business (1-190)       44         Starting  |   | 155         |         |
| Procedures (number)         7           Time (days)         16           Cost (% of income per capita)         141.7           Minimum capital (% of income per capita)         0.0           Dealing with construction permits (cnlk)         137           DTF score for dealing with construction permits (b-100)         61.05           Procedures (number)         14           Time (days)         86           Cost (% of warehouse value)         0.5           Building quality control index (0-15)         0.0           Getting electricity (rank)         109           DTF score for getting electricity (0-100)         64.48           Procedures (number)         103           Cost (% of income per capita)         343.2           Reliabitity of supply and transparency of tariffs index (0-8)         0           Procedures (number)         no practice           Cost (% of property value)         no practice           Quality of land administration index (0-30)         0.0           Minimum capital (% of income per capita)         0.0           Minimum capital (% of income per capita)         0.0           Minimum capital (% of income per capita)         0.0           DTF score for dealing with construction permits (ank)         165           DTF  |   | 170         |         |
| cost (% of income per capita)       141.7         Minimum capital (% of income per capita)       0.0         Dealing with construction permits (c-100)       61.05         Procedures (number)       14         Time (days)       86         Cost (% of warehouse value)       0.5         Building quality control index (0-15)       0.0         Getting electricity (rank)       109         DTF score for getting electricity (0-100)       64.48         Procedures (number)       3         Time (days)       105         Cost (% of income per capita)       843.2         Reliability of supply and transparency of tariffs index (0-8)       0         Procedures (number)       no practice         Time (days)       no practice         Quality of land administration index (0-30)       0.0         Procedures (number)       44         Time (days)       5         Cost (% of income per capita)       5.6         Minimum capital (% of income per capita)       0.0         Procedures (number)       4         Time (days)       5         Cost (% of income per capita)       0.0         Procedures (number)       4         Time (days)       5         Cost (   |   |             | 1       |
| Minimum capital (% of income per capita)       0.0         Dealing with construction permits (crank)       137         DIF score for dealing with construction permits (0-100)       61.05         Procedures (number)       14         Time (days)       86         Cost (% of warehouse value)       0.5         Building quality control index (0-15)       0.0         Getting electricity (rank)       109         DIF score for getting electricity (0-100)       64.48         Procedures (number)       343.2         Registering property (rank)       187         DIF score for registering property (0-100)       0.00         Procedures (number)       no practice         Time (days)       no practice         Cost (% of property value)       no practice         Quality of land administration index (0-30)       0.0         MICLDOVA       23         Ease of doing business rank (1-190)       44         Starting a business (nork)       23         DIF score for starting a business (0-100)       93.76         Procedures (number)       4         Time (days)       5         Cost (% of income per capita)       0.0         DIF score for capita)       5.6         Minimum capital (% of  |   |             | 1       |
| DIF score for dealing with construction permits (0-100) 61.05<br>Procedures (number) 14<br>Irme (days) 86<br>Cost (% of warehouse value) 0.5<br>Building quality control index (0-15) 0.0<br>Getting electricity (rank) 109<br>DIF score for getting electricity (0-100) 64.48<br>Procedures (number) 3<br>Irme (days) 105<br>Cost (% of income per capita) 343.2<br>Reliability of supply and transparency of tariffs index (0-8) 0<br>Procedures (number) no practice<br>Cost (% of income per capita) no practice<br>Cost (% of property (rank) 187<br>DIF score for registering property (0-100) 0.00<br>Procedures (number) no practice<br>Cost (% of property value) no practice<br>Cost (% of income per capita) 5.6<br>Minimum capital (% of income per capita) 0.0<br>Procedures (number) 4<br>Time (days) 23<br>DIF score for starting a business (0-100) 93.76<br>Procedures (number) 4<br>Frocedures (number) 23<br>DIF score for starting a business (0-100) 93.76<br>DIF score for dealing with construction permits (0-100) 51.98<br>Procedures (number) 28<br>Time (days) 276<br>Cost (% of warehouse value) 1.6<br>Building quality control index (0-15) 12.0<br>DIF score for getting electricity (-100) 74.65<br>Procedures (number) 6<br>DIF score for getting electricity (0-100) 74.65<br>Procedures (number) 6<br>DIF score for getting electricity (0-100) 74.65<br>Procedures (number) 5.1<br>Cost (% of income per capita) 721.4<br>Registering property (ank) 7<br>DIF score for getting electricity (0-100) 74.65<br>Procedures (number) 5.1<br>Cost (% of income per capita) 721.4<br>Reliability of supply and transparency of tariffs index (0-8) 7<br>Registering property (ank) 7<br>DIF score for starting a business (ank) 7<br>Procedures (number) 7<br>Time (days) 7<br>Cost (% of income per capita) 7<br>DIF score for starting a business (ank) 7<br>Procedures (number) 7<br>DIF score for starting a business (ank) 7<br>Procedures (number) 7<br>DIF score for getting electricity (0-100) 78.19<br>Procedures (number) 7<br>Time (days) 7<br>Cost (% of income per ca            |   | 0.0         |         |
| Procedures (number) 14<br>Time (days) 86<br>Gotting electricity (rank) 109<br>DTF score for getting electricity (0–100) 64.48<br>Procedures (number) 3<br>Time (days) 105<br>Cost (% of income per capita) 343.2<br>Reliability of supply and transparency of tariffs index (0–8) 0<br>Registering property (rank) 187<br>DTF score for registering property (0–100) 0.00<br>Procedures (number) no practice<br>Time (days) no practice<br>Time (days) no practice<br>Time (days) 0.0<br>MOLLDOVA<br>Ease of doing business rank (1–190) 44<br>Starting a business (nak) 23<br>DTF score for registering property (0–100) 93.76<br>Procedures (number) 4<br>Time (days) 5<br>Cost (% of income per capita) 5.6<br>Minimum capital (% of income per capita) 0.0<br>Dealing with construction permits (rank) 165<br>DTF score for dealing with construction permits (0–100) 51.98<br>Procedures (number) 6<br>Time (days) 276<br>Cost (% of income per capita) 0.0<br>Dealing with construction permits (rank) 165<br>DTF score for dealing with construction permits (0–100) 51.98<br>Procedures (number) 6<br>Time (days) 276<br>Cost (% of income per capita) 16<br>Building quality control index (0–15) 12.0<br>Getting electricity (rank) 80<br>DTF score for registering property (0–100) 74.65<br>Procedures (number) 6<br>Time (days) 5.5<br>Cost (% of income per capita) 7<br>Registering property (rank) 20<br>DTF score for registering property (0–100) 74.65<br>Procedures (number) 5<br>Time (days) 5.5<br>Cost (% of property value) 1.1<br>Quality of supply and transparency of tariffs index (0–8) 7<br>Registering property (rank) 20<br>DTF score for registering property (0–100) 78.18<br>Procedures (number) 5<br>Time (days) 10<br>Cost (% of income per capita) 10<br>DTF score for registering property (0–100) 78.19<br>Procedures (number) 17<br>Time (days) 10<br>Cost (% of income per capita) 10<br>DTF score for registering property (0–100) 78.19<br>Procedures (number) 17<br>Time (days) 10.5<br>DTF score for registering property (0–100) 74.18<br>Procedures (number) 17<br>Time (days) 10.5<br>DTF score for registering property (0–100) 74.18<br>Procedures (number) 17<br>Time (days) 10.5<br>Cost (% of income |   |             |         |
| Cost (% of warehouse value)0.5Building quality control index (0–15)0.0Getting electricity (rank)109DTF score for getting electricity (0–100)64.48Procedures (number)3Time (days)105Cost (% of income per capita)343.2Reliability of supply and transparency of tariffs index (0–8)0Precedures (number)no practiceTime (days)no practiceCost (% of property value)no practiceQuality of land administration index (0–30)0.0MOLDCOVA23Ease of doing business rank (1–190)44Starting a business (rank)23DTF score for starting a business (0–100)93.76Procedures (number)4Time (days)5Cost (% of income per capita)5.6DTF score for starting a business (nank)165DTF score for dealing with construction permits (0–100)51.98Procedures (number)28Time (days)276Cost (% of warehouse value)1.6Building quality control index (0–15)12.0DTF score for getting plectricity (0–100)74.65Procedures (number)20DTF score for registering property (0–100)72.64Procedures (number)5.7Cost (% of income per capita)72.14Reliability of supply and transparency of tariffs index (0–8)7DTF score for registering property (0–100)82.60DTF score for tegistering property (0–100)90.08Procedure  | Procedures (number)   | 14          | 1       |
| Getting electricity (ank)109DTF score for getting electricity (0-100)64.48Procedures (number)3Ime (days)105Cost (% of income per capita)343.2Reliability of supply and transparency of tariffs index (0-8)0Registering property (rank)187DTF score for registering property (0-100)0.00Procedures (number)no practiceCost (% of property value)no practiceQuality of land administration index (0-30)0.0MOLLDOVA23Ease of doing business rank (1-190)44Starting a business (cank)23DTF score for starting a business (0-100)93.76Procedures (number)4Time (days)5Cost (% of income per capita)5.6Minimum capital (% of income per capita)0.0Dealing with construction permits (rank)165DTF score for dealing with construction permits (0-100)51.98Procedures (number)6DTF score for getting electricity (0-100)74.65Procedures (number)6DTF score for getting electricity (0-100)74.65Procedures (number)6DTF score for getting property (0-100)82.60Procedures (number)5Cost (% of income per capita)5Ott score for dealing with construction permits (0-100)72.14Registering property (ank)20DTF score for starting a business (0-100)92.00DTF score for starting a business (0-100)92.00 <td>Cost (% of warehouse value)</td> <td>0.5</td> <td> </td>  | Cost (% of warehouse value)                                   | 0.5         |         |
| DTF score for getting electricity (0-100)       64.48         Procedures (number)       3         Time (days)       105         Cost (% of income per capita)       343.2         Registering property (rank)       187         DTF score for registering property (0-100)       0.00         Procedures (number)       no practice         Cost (% of property value)       no practice         Quality of land administration index (0-30)       0.0         MOLDOV/A       23         Ease of doing business rank (1-190)       44         Starting a business (rank)       23         DTF score for starting a business (0-100)       93.76         Procedures (number)       4         Time (days)       5         Cost (% of income per capita)       5.6         Minimum capital (% of incore per capita)       0.0         DE score for dealing with construction permits (0-100)       51.98         Procedures (number)       165         DTF score for getting electricity (0-100)       74.65         Procedures (number)       6         Time (days)       276         Cost (% of income per capita)       721.4         Registering property (rank)       20         DTF score for egistering property (0  | 51 ,  |             |         |
| Time (days)105<br>343.2Cost (% of income per capita)343.2Registering property (rank)187DTF score for registering property (0-100)0.00Procedures (number)no practiceTime (days)no practiceQuality of land administration index (0-30)0.00MOLDOV/AEase of doing business (rank)23DTF score for statting a business (0-100)93.76Procedures (number)44Starting a business (rank)23DTF score for statting a business (0-100)93.76Procedures (number)4Time (days)5Cost (% of income per capita)0.0Dealing with construction permits (0-100)51.98Procedures (number)28Time (days)276Cost (% of income per capita)16DTF score for dealing with construction permits (0-100)51.98Procedures (number)16Building quality control index (0-15)12.0DTF score for getting electricity (0-100)74.65Procedures (number)6Time (days)87Cost (% of income per capita)721.4Registering property (ank)20DTF score for getting electricity (0-100)82.60Procedures (number)1.1Quality of adadministration index (0-30)22.0UDTS score for statting a business (0-100)90.08Procedures (number)1.1Quality of and administration index (0-15)1.0DTF score for statting a business (0-100) </td <td></td> <td></td> <td>I</td>   |   |             | I       |
| Cost (% of income per capita)343.2Reliability of supply and transparency of tariffs index (0–8)0Registering property (rank)187DIF score for registering property (0–100)0.00Procedures (number)no practiceCost (% of property value)no practiceCost (% of property value)no practiceQuality of land administration index (0–30)0.0MOLLDOVA23Ease of doing business rank (1–190)44Starting a business (rank)23DIF score for starting a business (0–100)93.76Procedures (number)4Time (days)5Cost (% of income per capita)0.0Dealing with construction permits (nank)165DIF score for dealing with construction permits (0–100)51.98Procedures (number)28Time (days)276Cost (% of warehouse value)1.6Building quality control index (0–15)12.0Getting electricity (rank)80DIF score for cegitting property (0–100)74.65Procedures (number)5Cost (% of income per capita)7Registering property (ank)20DIF score for registering property (0–100)82.60Procedures (number)5Time (days)5.5Cost (% of income per capita)7Registering property (ank)20DIF score for starting a business (0–100)90.08Procedures (number)6Time (days)5.5 <trr>Cost (% of income per ca</trr>   |   | -           |         |
| Registering property (ank)187DF score for registering property (0-100)0.00Procedures (number)no practice(days)no practiceQuality of land administration index (0-30)0.0MOLDOVA23Ease of doing business rank (1-190)44Starting a business (rank)23DT score for starting a business (0-100)93.76Procedures (number)4Time (days)5Cost (% of income per capita)0.0Minimum capital (% of income per capita)0.0DF score for dealing with construction permits (0-100)51.98Procedures (number)28Time (days)276Cost (% of warehouse value)1.6Building quality control index (0-15)12.0Getting electricity (rank)80DTF score for getting property (0-100)74.65Procedures (number)6Time (days)87Cost (% of property (rank)20DTF score for registering property (0-100)82.60Procedures (number)5.5Cost (% of property value)1.1Quality of land administration index (0-30)22.0MONGOLLA59Ease of doing business rank (1-190)62Starting a business (rank)59DTF score for starting a business (0-100)78.19Procedures (number)13Cost (% of income per capita)1.4Minimum capital (% of income per capita)0.0DTF score for dealing with construction permits (0-100)  |   |             | 1       |
| DTF score for registering property (0–100)0.00Procedures (number)no practiceCost (% of property value)no practiceQuality of land administration index (0–30)0.0MOLDOVA23Ease of doing business rank (1–190)44Starting a business (rank)23DTF score for starting a business (0–100)93.76Procedures (number)4Time (days)5Cost (% of income per capita)0.0Dealing with construction permits (rank)165DTF score for dealing with construction permits (0–100)51.98Procedures (number)28Time (days)276Cost (% of warehouse value)1.6Building quality control index (0–15)12.0Getting electricity (rank)80DTF score for registering property (ank)20DTF score for registering property (rank)20DTF score for registering property (0–100)72.1.4Registering property (rank)20DTF score for registering property (0–100)82.60Procedures (number)5Time (days)5.5Cost (% of property value)1.1Quality of land administration index (0–30)22.0MOLCOLIA23Ease of doing business rank (1–190)62Starting a business (rank)59OTF score for starting a business (0–100)90.08Procedures (number)1.4Minimum capital (% of income per capita)1.4Minimum capital (% of income per capita)1.4 </td <td></td> <td></td> <td></td>  |   |             |         |
| Time (days)no practice<br>no practice<br>Quality of land administration index (0-30)no practice<br>no practice<br>Quality of land administration index (0-30)MOLDOVAEase of doing business rank (1-190)44Starting a business (rank)23DTF score for starting a business (0-100)93.76Procedures (number)4Time (days)5Cost (% of income per capita)5.6Minimum capital (% of income per capita)0.0Dealing with construction permits (rank)165DTF score for dealing with construction permits (0-100)51.98Procedures (number)28Time (days)276Cost (% of warehouse value)1.6Building quality control index (0-15)12.0Getting electricity (rank)80DTF score for getting electricity (0-100)74.65Procedures (number)6Time (days)87Cost (% of income per capita)721.4Registering property (rank)20DTF score for registering property (0-100)82.60Procedures (number)5Time (days)5.5Cost (% of property value)1.1Quality of land administration index (0-30)22.0MONCOLIA23Ease of doing business rank (1-190)62Starting a business (rank)59DTF score for starting a business (0-100)90.08Procedures (number)10Cost (% of income per capita)1.4Monimum capital (% of income per capita)1.4 <th< td=""><td>DTF score for registering property (0–100)</td><td>0.00</td><td></td></th<>   | DTF score for registering property (0–100)                    | 0.00        |         |
| Quality of land administration index (0–30)       0.0         MOLDOVA       Ease of doing business rank (1–190)       44         Ease of doing business (rank)       23         DIF score for starting a business (0–100)       93.76         Procedures (number)       4         Time (days)       5         Cost (% of income per capita)       0.0         Dealing with construction permits (rank)       165         DIF score for dealing with construction permits (0–100)       51.98         Procedures (number)       28         Time (days)       276         Cost (% of warehouse value)       1.6         Building quality control index (0–15)       12.0         Getting electricity (rank)       80         DIF score for getting electricity (0–100)       74.65         Procedures (number)       6         Time (days)       20         ODF score for registering property (0–100)       82.60         Procedures (number)       5         Time (days)       5.5         Cost (% of property value)       1.1         Quality of land administration index (0–30)       22.0         MONGOLLA       59       ✓         Ease of doing business rank (1–190)       62         Startin  | Time (days)   | no practice |         |
| Ease of doing business rank (1–190)44Starting a business (rank)23DIF score for starting a business (0–100)93.76Procedures (number)4Time (days)5Cost (% of income per capita)0.0Dealing with construction permits (rank)165DIF score for dealing with construction permits (0–100)51.98Procedures (number)28Time (days)276Cost (% of warehouse value)1.6Building quality control index (0–15)12.0Getting electricity (rank)80DIF score for getting electricity (0–100)74.65Procedures (number)6Time (days)87Cost (% of viarehouse value)721.4Reliability of supply and transparency of tariffs index (0–8)7Registering property (rank)20DIF score for registering property (0–100)82.60Procedures (number)5Time (days)5.5Cost (% of property value)1.1Quality of land administration index (0–30)22.0MONICICOLIA23DIF score for starting a business (0–100)90.08Procedures (number)6Time (days)10Cost (% of income per capita)1.4Minimum capital (% of income per capita)0.0DIF score for dealing with construction permits (rank)23DIF score for dealing with construction permits (rank)23DIF score for dealing with construction permits (rank)14DIF score for dealing with cons   |   |             |         |
| Starting a business (rank)23<br>DTF score for starting a business (0-100)93.76<br>Forcedures (number)Procedures (number)4Time (days)5Cost (% of income per capita)0.0Dealing with construction permits (rank)165DTF score for dealing with construction permits (0-100)51.98Procedures (number)28Time (days)26Cost (% of warehouse value)1.6Building quality control index (0-15)12.0Getting electricity (rank)80DTF score for getting electricity (0-100)74.65Procedures (number)6Time (days)87Cost (% of income per capita)721.4Reliability of supply and transparency of tariffs index (0-8)7Registering property (rank)20DTF score for registering property (0-100)82.60Procedures (number)5Cost (% of property (rank)20DTF score for registering property (0-100)82.60Procedures (number)5Time (days)5.5Cost (% of property value)1.1Quality of land administration index (0-30)22.0MONCCOLLA59Ease of doing business rank (1-190)62Starting a business (rank)59DTF score for starting a business (0-100)90.08Procedures (number)10Cost (% of income per capita)1.4Minimum capital (% of income per capita)1.4Minau capital (% of income per capita)1.4DTF score f  |   |             |         |
| DIF score for starting a business (0–100)93.76Procedures (number)4Time (days)5Cost (% of income per capita)0.0Dealing with construction permits (rank)165DIF score for dealing with construction permits (0–100)51.98Procedures (number)28Time (days)276Cost (% of warehouse value)1.6Building quality control index (0–15)12.0Getting electricity (rank)80DIF score for getting electricity (0–100)74.65Procedures (number)6Time (days)87Cost (% of income per capita)721.4Reliability of supply and transparency of tariffs index (0–3)7Procedures (number)5Time (days)5.5Cost (% of property (rank)20DIF score for getistering property (0–100)82.60Procedures (number)5Time (days)5.5Cost (% of property value)1.1Quality of land administration index (0–30)22.0MONCGOLIA59Ease of doing business rank (1–190)62Starting a business (rank)59DIF score for starting a business (0–100)78.19Procedures (number)1.4Minimum capital (% of income per capita)0.0DIF score for dealing with construction permits (rank)23DIF score for dealing with construction permits (rank)23DIF score for dealing with construction permits (rank)14DIF score for getting electricity (0–100)<   |   |             |         |
| Time (days)5Cost (% of income per capita)5.6Minimum capital (% of income per capita)0.0Dealing with construction permits (rank)165DIF score for dealing with construction permits (0–100)51.98Procedures (number)28Time (days)276Cost (% of warehouse value)1.6Building quality control index (0–15)12.0Getting electricity (rank)80DIF score for getting electricity (0–100)74.65Procedures (number)6Time (days)87Cost (% of income per capita)721.4Reliability of supply and transparency of tariffs index (0–8)7Procedures (number)5Time (days)5.5Cost (% of property (rank)20DIF score for registering property (0–100)82.60Procedures (number)5Time (days)5.5Cost (% of property value)1.1Quality of land administration index (0–30)22.0MONGOLIA59Ease of doing business rank (1–190)62Starting a business (rank)59DIF score for starting a business (0–100)90.08Procedures (number)17Time (days)10Cost (% of income per capita)1.4Minimum capital (% of income per capita)0.0DIF score for dealing with construction permits (0–100)78.19Procedures (number)17Time (days)13Cost (% of income per capita)0.1Building qu  | DTF score for starting a business (0–100)                     | 93.76       |         |
| Minimum capital (% of income per capita)       0.0         Dealing with construction permits (rank)       165         DIF score for dealing with construction permits (0-100)       51.98         Procedures (number)       28         Time (days)       276         Cost (% of warehouse value)       1.6         Building quality control index (0-15)       12.0         Getting electricity (rank)       80         DTF score for getting electricity (0-100)       74.65         Procedures (number)       7         Time (days)       87         Cost (% of income per capita)       721.4         Reliability of supply and transparency of tariffs index (0-8)       7         Registering property (rank)       20         DIF score for registering property (0-100)       82.60         Procedures (number)       5         Time (days)       5.5         Cost (% of property value)       1.1         Quality of land administration index (0-30)       22.0         MONCCOLLA       Ease of doing business rank (1-190)       62         Starting a business (rank)       59       ✓         DIF score for starting a business (0-100)       90.08         Procedures (number)       6       1         Cost (% of   | Time (days)   | 5           | 1       |
| DIF score for dealing with construction permits (0-100)51.98Procedures (number)28Time (days)276Cost (% of warehouse value)1.6Building quality control index (0-15)12.0Getting electricity (rank)80DIF score for getting electricity (0-100)74.65Procedures (number)6Time (days)87Cost (% of income per capita)721.4Reliability of supply and transparency of tariffs index (0-8)7Registering property (rank)20DIF score for registering property (0-100)82.60Procedures (number)5Time (days)5.5Cost (% of property value)1.1Quality of land administration index (0-30)22.0MONCCOLIAEase of doing business rank (1-190)62Starting a business (rank)59✓DIF score for starting a business (0-100)90.08Procedures (number)6Time (days)10Cost (% of income per capita)1.4Minimum capital (% of income per capita)0.0DIF score for starting a business (0-100)90.08Procedures (number)13Cost (% of warehouse value)1.1Building quality control index (0-15)1.4Minimum capital (% of income per capita)0.0DIF score for dealing with construction permits (rank)23DIF score for getting electricity (0-100)55.00Procedures (number)139DIF score for getting electricity (0-100)55.00 <td></td> <td></td> <td></td>   |   |             |         |
| Procedures (number)28<br>Time (days)Cost (% of warehouse value)1.6Building quality control index (0–15)12.0Getting electricity (rank)80DIF score for getting electricity (0–100)74.65Procedures (number)6Time (days)87Cost (% of income per capita)721.4Reliability of supply and transparency of tariffs index (0–8)7Registering property (rank)20DIF score for registering property (0–100)82.60Procedures (number)5Time (days)5.5Cost (% of property value)1.1Quality of land administration index (0–30)22.0MONCICOLIA5Ease of doing business rank (1–190)62Starting a business (rank)59DTF score for starting a business (0–100)90.08Procedures (number)10Cost (% of income per capita)1.4Minimum capital (% of income per capita)0.0DTF score for dealing with construction permits (0–100)78.19Procedures (number)17Time (days)137Cost (% of warehouse value)0.1Building quality control index (0–15)14.0Getting electricity (rank)139DTF score for getting electricity (0–100)55.00Procedures (number)7Time (days)79Cost (% of income per capita)618.9Reliability of supply and transparency of tariffs index (0–8)3Reliability of supply and transparency of tariffs inde   |   |             |         |
| Cost (% of warehouse value)1.6Building quality control index (0–15)12.0Getting electricity (rank)80DTF score for getting electricity (0–100)74.65Procedures (number)6Time (days)87Cost (% of income per capita)721.4Reliability of supply and transparency of tariffs index (0–8)7Registering property (rank)20DTF score for registering property (0–100)82.60Procedures (number)5Cost (% of property value)1.1Quality of land administration index (0–30)22.0MONCCOLIA20Ease of doing business rank (1–190)62Starting a business (rank)59Orcedures (number)6Time (days)10Imme (days)10Starting a business (rank)23DTF score for starting a business (0–100)90.08Procedures (number)14Minimur capital (% of income per capita)0.0DTF score for dealing with construction permits (rank)23DTF score for dealing with construction permits (rank)23DTF score for dealing with construction permits (rank)19Procedures (number)11Time (days)137Cost (% of income per capita)0.1Building guality control index (0–15)14.0It ime (days)79Cost (% of income per capita)618.9Registering property (rank)50DTF score for registering property (b–100)74.18Proce  | Procedures (number)   | 28          | l       |
| DTF score for getting electricity (0–100)74.65Procedures (number)6Time (days)87Cost (% of income per capita)721.4Reliability of supply and transparency of tariffs index (0–8)7Registering property (rank)20DTF score for registering property (0–100)82.60Procedures (number)5Time (days)5.5Cost (% of property value)1.1Quality of land administration index (0–30)22.0 <b>MONCOLIA</b> 5Ease of doing business rank (1–190)62Starting a business (rank)59DTF score for starting a business (0–100)90.08Procedures (number)6Time (days)10Cost (% of income per capita)1.4Minimum capital (% of income per capita)0.0Procedures (number)17Time (days)137Cost (% of warehouse value)0.1Building quality control index (0–15)14.0Building quality control index (0–15)14.0If score for registering property (0–100)55.00Procedures (number)79Cost (% of income per capita)618.9Reliability of supply and transparency of tariffs index (0–8)3Reliability of supply and transparency of tariffs index (0–8)3Restering property (rank)50DTF score for registering property (0–100)74.18Procedures (number)5Time (days)0.5Cost (% of property value)2.1Quality of  | Cost (% of warehouse value)                                   | 1.6         | <br>    |
| Procedures (number)6Time (days)87Cost (% of income per capita)721.4Reliability of supply and transparency of tariffs index (0–8)7Registering property (rank)20DTF score for registering property (0–100)82.60Procedures (number)5Time (days)5.5Cost (% of property value)1.1Quality of land administration index (0–30)22.0MONGOLIA62Ease of doing business rank (1–190)62Starting a business (rank)59DTF score for starting a business (0–100)90.08Procedures (number)6Time (days)10Cost (% of income per capita)1.4Minimum capital (% of income per capita)1.4Minimum capital (% of income per capita)1.4DTF score for dealing with construction permits (0–100)78.19Procedures (number)17Time (days)137Cost (% of warehouse value)0.1Building quality control index (0–15)14.0Getting electricity (rank)139DTF score for getting electricity (0–100)55.00Procedures (number)79Cost (% of income per capita)618.9Reliability of supply and transparency of tariffs index (0–8)3Reliability of supply and transparency of tariffs index (0–8)3Reliability of supply and transparency of tariffs index (0–8)3Cost (% of income per capita)618.91DTF score for registering property (0–100)74   | Getting electricity (rank)                                    | 80          |         |
| Cost (% of income per capita)721.4Reliability of supply and transparency of tariffs index (0–8)7Registering property (rank)20DTF score for registering property (0–100)82.60Procedures (number)5Time (days)5.5Cost (% of property value)1.1Quality of land administration index (0–30)22.0MONCOLIAEase of doing business rank (1–190)Ease of doing business rank (1–190)62Starting a business (rank)59DTF score for starting a business (0–100)90.08Procedures (number)6Time (days)10Cost (% of income per capita)1.4Minimum capital (% of income per capita)0.0DEaling with construction permits (rank)23DTF score for dealing with construction permits (0–100)78.19Procedures (number)17Time (days)317Cost (% of warehouse value)0.1Building quality control index (0–15)14.0Getting electricity (rank)139DTF score for registering property (0–100)55.00Procedures (number)8Time (days)79Cost (% of income per capita)618.9Registering property (rank)50DTF score for registering property (0–100)74.18Procedures (number)5Time (days)0.5Cost (% of property value)2.1Quality of land administration index (0–30)14.5  |   |             |         |
| Reliability of supply and transparency of tariffs index (0-8)7Registering property (rank)20DTF score for registering property (0-100)82.60Procedures (number)5Cost (% of property value)1.1Quality of land administration index (0-30)22.0MONGOLIA20Ease of doing business rank (1-190)62Starting a business (rank)59OTF score for starting a business (0-100)90.08Procedures (number)6Cost (% of income per capita)1.4Minimum capital (% of income per capita)0.0DTF score for dealing with construction permits (0-100)78.19Procedures (number)17Time (days)33Cost (% of warehouse value)0.1Building quality control index (0-15)14.0Getting electricity (rank)139DTF score for getting electricity (0-100)55.00Procedures (number)79Cost (% of income per capita)618.9Reliability of supply and transparency of tariffs index (0-8)3Registering property (rank)50DTF score for getting property (0-100)74.18Procedures (number)5Time (days)0.0Cost (% of property value)2.1Quality of land administration index (0-30)14.5  |   |             |         |
| DTF score for registering property (0–100)82.60Procedures (number)5Time (days)5.5Cost (% of property value)1.1Quality of land administration index (0–30)22.0MONCOLIAEase of doing business rank (1–190)62Starting a business (rank)59DTF score for starting a business (0–100)90.08Procedures (number)6Time (days)10Cost (% of income per capita)1.4Minimum capital (% of income per capita)0.0DTF score for dealing with construction permits (0–100)78.19Procedures (number)17Time (days)137Cost (% of warehouse value)0.1Building quality control index (0–15)14.0Building quality control index (0–15)14.0Starting percently (rank)139DTF score for getting electricity (0–100)55.00Procedures (number)79Cost (% of income per capita)618.9Registering property (rank)50DTF score for registering property (b–100)74.18Procedures (number)5Time (days)0.0Cost (% of property value)2.1Quality of land administration index (0–30)14.5   |   |             |         |
| Procedures (number)5Time (days)5.5Cost (% of property value)1.1Quality of land administration index (0–30)22.0MONCEOLIAEase of doing business rank (1–190)Ease of doing business rank (1–190)62Starting a business (rank)59DTF score for starting a business (0–100)90.08Procedures (number)6Time (days)10Cost (% of income per capita)1.4Minimum capital (% of income per capita)0.0DEF score for dealing with construction permits (rank)23DF score for dealing with construction permits (rank)78DF score for dealing with construction permits (rank)13Cost (% of warehouse value)0.1Building quality control index (0–15)14.0Getting electricity (rank)139DTF score for getting electricity (0–100)55.00Procedures (number)8Time (days)79Cost (% of income per capita)618.9Registering property (rank)50DFF score for registering property (0–100)74.18Procedures (number)5Ime (days)0.5Cost (% of property value)2.1Quality of land administration index (0–30)14.5  |   |             | I       |
| Cost (% of property value)1.1Quality of land administration index (0–30)22.0MONGOLIA22.0Ease of doing business rank (1–190)62Starting a business (rank)59DTF score for starting a business (0–100)90.08Procedures (number)6Time (days)10Cost (% of income per capita)1.4Minimum capital (% of income per capita)0.0DTF score for dealing with construction permits (0–100)78.19Procedures (number)17Time (days)137Cost (% of warehouse value)0.1Building quality control index (0–15)14.0Building quality control index (0–15)14.0Iff score for getting electricity (10–100)55.00Procedures (number)79Cost (% of income per capita)618.9Reliability of supply and transparency of tariffs index (0–8)3Reliability of supply and transparency of tariffs index (0–8)3DTF score for registering property (0–100)74.18Procedures (number)5Time (days)0.5Cost (% of property value)2.1Quality of land administration index (0–30)14.5  | Procedures (number)   | 5           |         |
| MONGOLIAEase of doing business rank (1–190)Ease of doing business rank (1–190)Starting a business (rank)DTF score for starting a business (0–100)Procedures (number)6Time (days)10Cost (% of income per capita)11Minimum capital (% of income per capita)0DEaling with construction permits (rank)23DTF score for dealing with construction permits (0–100)Procedures (number)17Time (days)23Cost (% of warehouse value)0.1Building quality control index (0–15)14.0Getting electricity (rank)139DTF score for getting electricity (0–100)Procedures (number)18XIme (days)79Cost (% of income per capita)Reliability of supply and transparency of tariffs index (0–8)Registering property (nank)DTF score for registering property (0–100)74.18Procedures (number)17171717181919101010111112131314141515161718191910101010111112  | Cost (% of property value)                                    | 1.1         |         |
| Ease of doing business rank (1–190)62Starting a business (rank)59✓DTF score for starting a business (0–100)90.08Procedures (number)6Time (days)10Cost (% of income per capita)1.4Minimum capital (% of income per capita)0.0Deling with construction permits (rank)23DTF score for dealing with construction permits (0–100)78.19Procedures (number)17Time (days)137Cost (% of warehouse value)0.1Building quality control index (0–15)14.0DTF score for getting electricity (0–100)55.00Procedures (number)79Time (days)79Cost (% of income per capita)618.9Registering property (rank)50DTF score for registering property (0–100)74.18Procedures (number)5Time (days)10.5Cost (% of property value)2.1Quality of land administration index (0–30)14.5   |   | 22.0        |         |
| DTF score for starting a business (0-100)       90.08         Procedures (number)       6         Time (days)       10         Cost (% of income per capita)       1.4         Minimum capital (% of income per capita)       0.0         Dealing with construction permits (rank)       23         DTF score for dealing with construction permits (0-100)       78.19         Procedures (number)       17         Time (days)       137         Cost (% of warehouse value)       0.1         Building quality control index (0-15)       14.0         Getting electricity (rank)       139         DTF score for getting electricity (0-100)       55.00         Procedures (number)       8         Time (days)       79         Cost (% of income per capita)       618.9         Reliability of supply and transparency of tariffs index (0-8)       3         Registering property (rank)       50         DTF score for registering property (0-100)       74.18         Procedures (number)       5         Time (days)       10.5         Cost (% of property value)       2.1         Quality of land administration index (0-30)       14.5   |   | 62          |         |
| Procedures (number)6Time (days)10Cost (% of income per capita)1.4Minimum capital (% of income per capita)0.0Dealing with construction permits (rank)23DTF score for dealing with construction permits (0–100)78.19Procedures (number)17Time (days)137Cost (% of warehouse value)0.1Building quality control index (0–15)14.0Getting electricity (rank)139DTF score for getting electricity (0–100)55.00Procedures (number)8Time (days)79Cost (% of income per capita)618.9Reliability of supply and transparency of tariffs index (0–8)3DTF score for registering property (0–100)74.18Procedures (number)5Time (days)0.0Cost (% of property value)2.1Quality of land administration index (0–30)14.5  |   |             | ~       |
| Cost (% of income per capita)1.4Minimum capital (% of income per capita)0.0Dealing with construction permits (rank)23DTF score for dealing with construction permits (0–100)78.19Procedures (number)17Time (days)137Cost (% of warehouse value)0.1Building quality control index (0–15)14.0Getting electricity (rank)139DTF score for getting electricity (0–100)55.00Procedures (number)8Time (days)79Cost (% of income per capita)618.9Reliability of supply and transparency of tariffs index (0–8)3Registering property (rank)50DTF score for registering property (0–100)74.18Procedures (number)5Time (days)10.5Cost (% of property value)2.1Quality of land administration index (0–30)14.5   | Procedures (number)   |             | :       |
| DTF score for dealing with construction permits (0–100)       78.19         Procedures (number)       17         Time (days)       137         Cost (% of warehouse value)       0.1         Building quality control index (0–15)       14.0         Getting electricity (rank)       139         DTF score for getting electricity (0–100)       55.00         Procedures (number)       8         Time (days)       79         Cost (% of income per capita)       618.9         Reliability of supply and transparency of tariffs index (0–8)       3         Procedures (number)       50         DTF score for registering property (0–100)       74.18         Procedures (number)       5         Time (days)       10.5         Cost (% of property value)       2.1         Quality of land administration index (0–30)       14.5   | Cost (% of income per capita)                                 |             |         |
| DTF score for dealing with construction permits (0–100)       78.19         Procedures (number)       17         Time (days)       137         Cost (% of warehouse value)       0.1         Building quality control index (0–15)       14.0         Getting electricity (rank)       139         DTF score for getting electricity (0–100)       55.00         Procedures (number)       8         Time (days)       79         Cost (% of income per capita)       618.9         Reliability of supply and transparency of tariffs index (0–8)       3         Procedures (number)       50         DTF score for registering property (0–100)       74.18         Procedures (number)       5         Time (days)       10.5         Cost (% of property value)       2.1         Quality of land administration index (0–30)       14.5   | Dealing with construction permits (rank)                      | 23          |         |
| Time (days)137Cost (% of warehouse value)0.1Building quality control index (0–15)14.0Getting electricity (rank)139DTF score for getting electricity (0–100)55.00Procedures (number)8Time (days)79Cost (% of income per capita)618.9Reliability of supply and transparency of tariffs index (0–8)3Registering property (rank)50DTF score for registering property (0–100)74.18Procedures (number)5Time (days)10.5Cost (% of property value)2.1Quality of land administration index (0–30)14.5   | DTF score for dealing with construction permits (0–100)       |             |         |
| Building quality control index (0–15)       14.0         Getting electricity (rank)       139         DTF score for getting electricity (0–100)       55.00         Procedures (number)       8       X         Imme (days)       79       1         Cost (% of income per capita)       618.9       1         Reliability of supply and transparency of tariffs index (0–8)       3       1         Procedures (number)       50       50       1         DTF score for registering property (0–100)       74.18       50       1         Procedures (number)       5       5       5       1         Cost (% of property value)       2.1       2.1       2       2       2         Quality of land administration index (0–30)       14.5       3       3       3   | Time (days)   | 137         | l       |
| DTF score for getting electricity (0–100)       55.00         Procedures (number)       8       X         Time (days)       79       1         Cost (% of income per capita)       618.9       1         Reliability of supply and transparency of tariffs index (0–8)       3       1 <b>Registering property</b> (rank)       50       10       1         DTF score for registering property (0–100)       74.18       5       1         Procedures (number)       5       5       5       1         Cost (% of property value)       2.1       2       1       1         Quality of land administration index (0–30)       14.5       14.5       1  |   |             |         |
| Procedures (number)     8     X       Time (days)     79       Cost (% of income per capita)     618.9       Reliability of supply and transparency of tariffs index (0–8)     3       Registering property (rank)     50       DTF score for registering property (0–100)     74.18       Procedures (number)     5       Time (days)     10.5       Cost (% of property value)     2.1       Quality of land administration index (0–30)     14.5  |   |             | ļ       |
| Cost (% of income per capita)       618.9         Reliability of supply and transparency of tariffs index (0–8)       3 <b>Registering property</b> (rank)       50         DTF score for registering property (0–100)       74.18         Procedures (number)       5         Time (days)       10.5         Cost (% of property value)       2.1         Quality of land administration index (0–30)       14.5  | Procedures (number)   | 8           |         |
| Registering property (rank)     50       DTF score for registering property (0–100)     74.18       Procedures (number)     5       Time (days)     10.5       Cost (% of property value)     2.1       Quality of land administration index (0–30)     14.5   |   |             |         |
| DTF score for registering property (0–100)         74.18           Procedures (number)         5           Time (days)         10.5           Cost (% of property value)         2.1           Quality of land administration index (0–30)         14.5  | Reliability of supply and transparency of tariffs index (0-8) | 3           |         |
| Procedures (number)         5           Time (days)         10.5           Cost (% of property value)         2.1           Quality of land administration index (0–30)         14.5   |   |             | I       |
| Cost (% of property value)     2.1       Quality of land administration index (0–30)     14.5  | Procedures (number)   | 5           |         |
|  | Cost (% of property value)                                    | 2.1         |         |
|  |   |             | iness c |

|   | East Asia & Pacific   |                |
|---|---|----------------|
|   | Overall distance to frontier (DTF) score (0–100)  | 48.99          |
|   | Getting credit (rank)   | 90             |
|   | DTF score for getting credit (0–100)  | 50.00          |
|   | Strength of legal rights index (0–12)   | 10             |
|   | Depth of credit information index (0-8)   | 0              |
|   | Credit bureau coverage (% of adults)  | 0.0            |
|   | Credit registry coverage (% of adults)  | 0.0            |
|   | Protecting minority investors (rank)  | 183            |
|   | DTF score for protecting minority investors (0–100)   | 25.00          |
|   | Extent of disclosure index (0–10)   | 0              |
|   | Extent of director liability index (0-10)   | 0              |
|   | Ease of shareholder suits index (0–10)  | 8              |
|   | Extent of shareholder rights index (0–10)   | 5              |
|   | Extent of ownership and control index (0–10)<br>Extent of corporate transparency index (0–10) | 2<br>0         |
|   | Extent of corporate transparency index (o 10)   | 0              |
|   | Paying taxes (rank)   | 110            |
|   | DTF score for paying taxes (0–100)  | 68.78          |
|   | Payments (number per year)  | 21             |
|   | Time (hours per year)   | 128<br>60.5    |
|   | Total tax and contribution rate (% of profit)<br>Postfiling index (0–100)                     | not applicable |
|   | rostining index (o 100)   | not applicable |
|   |   |                |
|   |   |                |
|   |   |                |
|   |   |                |
|   | Europe & Central Asia   |                |
|   | Overall distance to frontier (DTF) score (0-100)  | 73.00          |
|   |   |                |
|   | Getting credit (rank)   | 42             |
|   | DTF score for getting credit (0–100)<br>Strength of legal rights index (0–12)                 | 70.00<br>8     |
|   | Depth of credit information index (0–8)   | 6              |
|   | Credit bureau coverage (% of adults)  | 13.6           |
|   | Credit registry coverage (% of adults)  | 0.0            |
|   |   |                |
|   | Protecting minority investors (rank)  | 33             |
|   | DTF score for protecting minority investors (0–100)   | 66.67          |
|   | Extent of disclosure index (0–10)<br>Extent of director liability index (0–10)                | 7<br>4         |
|   | Ease of shareholder suits index (0–10)  | 8              |
|   | Extent of shareholder rights index (0-10)   | 8              |
|   | Extent of ownership and control index (0–10)  | 5              |
|   | Extent of corporate transparency index (0–10)   | 8              |
|   | Province (mark)   | 22             |
|   | Paying taxes (rank)<br>DTF score for paying taxes (0–100)                                     | 32<br>84.55    |
|   | Payments (number per year)  | 10             |
|   | Time (hours per year)   | 181            |
|   | Total tax and contribution rate (% of profit)   | 40.5           |
|   | Postfiling index (0–100)  | 90.79          |
|   |   |                |
|   |   |                |
|   |   |                |
|   |   |                |
|   | East Asia & Pacific   |                |
|   | Overall distance to frontier (DTF) score (0–100)  | 69.03          |
|   |   |                |
|   | Getting credit (rank)   | 20<br>80.00    |
|   | DTF score for getting credit (0–100)<br>Strength of legal rights index (0–12)                 | 9              |
|   | Depth of credit information index (0–12)  | 7              |
|   | Credit bureau coverage (% of adults)  | 0.0            |
|   | Credit registry coverage (% of adults)  | 45.0           |
|   |   |                |
|   | Protecting minority investors (rank)  | 33             |
|   | DTF score for protecting minority investors (0–100)<br>Extent of disclosure index (0–10)      | 66.67<br>6     |
|   | Extent of director liability index (0–10)   | 8              |
|   | Ease of shareholder suits index (0–10)  | 8              |
|   | Extent of shareholder rights index (0-10)   | 3              |
|   | Extent of ownership and control index (0–10)  | 7              |
|   | Extent of corporate transparency index (0–10)   | 8              |
| × | Paving taxes (rank)   | 62             |
| • | Paying taxes (rank)<br>DTF score for paying taxes (0–100)                                     | 77.32          |
|   | Payments (number per year)  | 19             |
|   | Time (hours per year)   | 134            |
|   | Total tax and contribution rate (% of profit)   | 24.7           |
|   | Postfiling index (0–100)  | 49.08          |
|   |   |                |
|   |   |                |

| isier to do business  | K Change making it m                                      | ore difficult to do business |
|---|---|------------------------------|
| GNI per cap<br>Population   | ita (US\$)  | 3,680<br>104,937             |
| DTF score for th  | <b>ss borders</b> (rank)<br>rading across borders (0–100) | 58<br>84.00                  |
| Border complia  | ompliance (hours)<br>Ince (hours)                         | 26<br>36                     |
| Cost to export<br>Documentary c<br>Border complia<br>Time to import |   | 60<br>168                    |
|   | ompliance (hours)   | 35<br>56                     |
|   | ompliance (US\$)<br>ince (US\$)                           | 80<br>180                    |
| Enforcing cor<br>DTE score for e                                    | ntracts (rank)<br>nforcing contracts (0–100)              | 183<br>29.39                 |
| Time (days)   |   | 885                          |
| Cost (% of clai<br>Quality of judic                                 | m)<br>ial processes index (0–18)                          | 66.0<br>4.5                  |
|   | olvency (rank)  | 119                          |
|   | esolving insolvency (0–100)                               | 37.67<br>5.3                 |
| Time (years)<br>Cost (% of esta                                     | ate)  | 38.0                         |
|   | cents on the dollar)<br>olvency framework index (0–1      | 6) 3.2<br>11.5               |
| GNI per cap   |   | 2,120                        |
| Population  |   | 3,552,000                    |
|   | ss borders (rank)<br>rading across borders (0–100)        | 35<br>92.32                  |
| Time to export<br>Documentary c<br>Border complia                   | ompliance (hours)<br>Ince (hours)                         | 48<br>3                      |
| Cost to export  |   |                              |
| Documentary c<br>Border complia<br>Time to import                   |   | 44<br>76                     |
| Documentary c<br>Border complia<br>Cost to import                   | ompliance (hours)<br>Ince (hours)                         | 2<br>4                       |
|   | ompliance (US\$)<br>Ince (US\$)                           | 41<br>83                     |
|   | ntracts (rank)<br>nforcing contracts (0–100)              | 62<br>60.87<br>585           |
| Time (days)<br>Cost (% of clai<br>Quality of judic                  | m)<br>ial processes index (0–18)                          | 28.6<br>9.5                  |
| DTF score for re  | olvency (rank)<br>esolving insolvency (0–100)             | 65<br>52.56                  |
| Time (years)<br>Cost (% of esta                                     | ate)  | 2.8<br>15.0                  |
| Recovery rate (   | cents on the dollar)                                      | 28.0                         |
| -   | olvency framework index (0–1                              |                              |
| GNI per cap<br>Population   | ita (US\$)  | 3,550<br>3,027,398           |
| Trading acros   | ss borders (rank)<br>rading across borders (0–100)        | 110                          |
| Time to export  | ompliance (hours)   | 168<br>62                    |
| Cost to export<br>Documentary c                                     | ompliance (US\$)  | 64                           |
|   | ompliance (hours)   | 191<br>115                   |
| Border complia<br>Cost to import<br>Documentary c                   | ince (hours)<br>ompliance (US\$)                          | 48<br>83                     |
| Border complia  | ince (US\$)   | 210<br>88                    |
| DTF score for e   | nforcing contracts (0–100)                                | 58.48                        |
| Time (days)<br>Cost (% of clai                                      | -   | 374<br>30.6<br>5.5           |
| Resolving ins   | olvency (rank)  | 93                           |
| DIF score for re<br>Time (years)                                    | esolving insolvency (0–100)                               | 43.54<br>4.0                 |
| Cost (% of esta   |   | 15.0                         |
|   | cents on the dollar)<br>olvency framework index (0–1      | 6) 17.0<br>11.0              |
|   |   |                              |

| MONTENEGRO<br>Ease of doing business rank (1–190)  | 42  | Europ<br>Overa  |
|--|---|---|
| Starting a business (rank)<br>DTF score for starting a business (0–100)  | 60<br>90.07   | Gettin<br>DTF so  |
| Procedures (number)  | 6   | Streng  |
| Time (days)<br>Cost (% of income per capita)   | 10<br>1.5   | Depth<br>Credit   |
| Minimum capital (% of income per capita)   | 0.0   | Credit  |
| Dealing with construction permits (rank)<br>DTF score for dealing with construction permits (0–10  | 78<br>00) 69.30   | Protec  |
| Procedures (number)  | 8   | Extent  |
| Time (days)<br>Cost (% of warehouse value)   | 152<br>10.9   | Extent<br>Ease o  |
| Building quality control index (0-15)  | 12.0  | Extent<br>Extent  |
| Getting electricity (rank)     DTF score for getting electricity (0–100)   | 127<br>59.17  | Extent  |
| Procedures (number)  | 7   | Paying  |
| Time (days)<br>Cost (% of income per capita)   | 142<br>425.6  | DTF so<br>Payme   |
| Reliability of supply and transparency of tariffs index (0   | )—8) 5  | Time (h<br>Total ta   |
| Registering property (rank)<br>DTF score for registering property (0–100)  | 76<br>65.76   | Postfili  |
| Procedures (number)  | 6   |   |
| Time (days)<br>Cost (% of property value)  | 69<br>3.2   |   |
| Quality of land administration index (0–30)  | 3.2<br>17.5   |   |
| MOROCCO<br>Ease of doing business rank (1–190)   | 69  | Midd<br>Overa   |
| Starting a business (rank)   | 35  | Gettir  |
| DTF score for starting a business (0–100)<br>Procedures (number)   | 92.46<br>4  | DTF so<br>Strengt   |
| Time (days)  | 9   | Depth   |
| Cost (% of income per capita)<br>Minimum capital (% of income per capita)  | 8.0<br>0.0  | Credit<br>Credit  |
| Dealing with construction permits (rank)   | 17  | Prote   |
| DTF score for dealing with construction permits (0–10<br>Procedures (number)   | 00) 79.73<br>13   | DTF sc<br>Extent  |
| Time (days)<br>Cost (% of warehouse value)   | 88.5<br>3.5   | Extent<br>Ease of   |
| Building quality control index (0–15)  | 3.5<br>13.0   | Extent  |
| Getting electricity (rank)   | 72  | Extent<br>Extent  |
| DTF score for getting electricity (0–100)<br>Procedures (number)   | 76.52<br>5  | 🖌 Paying  |
| Time (days)<br>Cost (% of income per capita)   | 49<br>1,791.6   | DTF so<br>Payme   |
| Reliability of supply and transparency of tariffs index (0   |   | Time (h   |
| Registering property (rank)  | 86  | Total ta<br>Postfili  |
| DTF score for registering property (0–100)<br>Procedures (number)  | 64.35<br>6  |   |
| Time (days)  | 22<br>6.4   |   |
| Cost (% of property value)<br>Quality of land administration index (0–30)  | 15.5  |   |
| MOZAMBIQUE   | 120   | Sub-S   |
| Ease of doing business rank (1–190)  | 138   | Overa   |
| Starting a business (rank)   | 137   | Gettin  |
| Starting a business (rank)<br>DTF score for starting a business (0–100)  | 137<br>79.86  | Gettin<br>DTF sc  |
|  |   |   |
| DTF score for starting a business (0–100)<br>Procedures (number)<br>Time (days)<br>Cost (% of income per capita)   | <mark>79.86</mark><br>10<br>19<br>18.1  | DTF sc<br>Streng<br>Depth<br>Credit   |
| DTF score for starting a business (0–100)<br>Procedures (number)<br>Time (days)<br>Cost (% of income per capita)<br>Minimum capital (% of income per capita)   | 79.86<br>10<br>19<br>18.1<br>0.0  | DTF sc<br>Streng<br>Depth<br>Credit<br>Credit   |
| DTF score for starting a business (0–100)<br>Procedures (number)<br>Time (days)<br>Cost (% of income per capita)<br>Minimum capital (% of income per capita)<br>Dealing with construction permits (rank)<br>DTF score for dealing with construction permits (0–10  | 79.86<br>10<br>19<br>18.1<br>0.0<br>56<br>00) 72.80   | DTF so<br>Streng<br>Depth<br>Credit<br>Credit<br><b>Protee</b><br>DTF so  |
| DTF score for starting a business (0–100)<br>Procedures (number)<br>Time (days)<br>Cost (% of income per capita)<br>Minimum capital (% of income per capita)<br>Dealing with construction permits (rank)<br>DTF score for dealing with construction permits (0–10<br>Procedures (number)   | 79.86<br>10<br>19<br>18.1<br>0.0<br>56<br>00) 72.80<br>11   | DTF so<br>Streng<br>Depth<br>Credit<br>Credit<br>Protee<br>DTF so<br>Extent   |
| DTF score for starting a business (0-100)<br>Procedures (number)<br>Time (days)<br>Cost (% of income per capita)<br>Minimum capital (% of income per capita)<br>Dealing with construction permits (rank)<br>DTF score for dealing with construction permits (0-10<br>Procedures (number)<br>Time (days)<br>Cost (% of warehouse value)   | 79.86<br>10<br>19<br>18.1<br>0.0<br>56<br>00) 72.80<br>11<br>118<br>6.3   | DTF so<br>Streng<br>Depth<br>Credit<br>Credit<br>DTF so<br>Extent<br>Extent<br>Ease o   |
| DTF score for starting a business (0–100)<br>Procedures (number)<br>Time (days)<br>Cost (% of income per capita)<br>Minimum capital (% of income per capita)<br>Dealing with construction permits (rank)<br>DTF score for dealing with construction permits (0–10<br>Procedures (number)<br>Time (days)<br>Cost (% of warehouse value)<br>Building quality control index (0–15)  | 79.86<br>10<br>19<br>18.1<br>0.0<br>56<br>00) 72.80<br>11<br>118<br>6.3<br>11.0   | DTF sc<br>Streng<br>Depth<br>Credit<br>Credit<br>DTF sc<br>Extent<br>Extent<br>Ease o<br>Extent<br>Extent   |
| DTF score for starting a business (0–100)         Procedures (number)         Time (days)         Cost (% of income per capita)         Minimum capital (% of income per capita)         Dealing with construction permits (rank)         DTF score for dealing with construction permits (0–10)         Procedures (number)         Time (days)         Cost (% of warehouse value)         Building quality control index (0–15)   | 79.86<br>10<br>19<br>18.1<br>0.0<br>56<br>00) 72.80<br>11<br>118<br>6.3   | DTF so<br>Streng<br>Depth<br>Credit<br>Credit<br>DTF so<br>Extent<br>Extent<br>Ease o<br>Extent   |
| DTF score for starting a business (0–100)         Procedures (number)         Time (days)         Cost (% of income per capita)         Minimum capital (% of income per capita)         Dealing with construction permits (rank)         DTF score for dealing with construction permits (rank)         DTF score for dealing with construction permits (rank)         DTF score for dealing with construction permits (rank)         DTG days)         Cost (% of warehouse value)         Building quality control index (0–15)         Getting electricity (rank)         DTF score for getting electricity (0–100)         Procedures (number)  | 79.86<br>10<br>19<br>18.1<br>0.0<br>56<br>00) 72.80<br>11<br>11<br>118<br>6.3<br>11.0<br>52,54<br>5   | DTF so<br>Streng<br>Depth<br>Credit<br>Credit<br>DTF so<br>Extent<br>Extent<br>Extent<br>Extent<br>Extent<br>Paying   |
| DTF score for starting a business (0–100)<br>Procedures (number)<br>Time (days)<br>Cost (% of income per capita)<br>Minimum capital (% of income per capita)<br>Dealing with construction permits (rank)<br>DTF score for dealing with construction permits (0–10<br>Procedures (number)<br>Time (days)<br>Cost (% of warehouse value)<br>Building quality control index (0–15)<br>Getting electricity (rank)<br>DTF score for getting electricity (0–100)<br>Procedures (number)<br>Time (days)<br>Cost (% of income per capita)  | 79.86<br>10<br>19<br>18.1<br>0.0<br>56<br>00) 72.80<br>11<br>118<br>6.3<br>11.0<br>52.54<br>5<br>68<br>2,817.3                                      | DTF sc<br>Streng<br>Depth<br>Credit<br>Credit<br>DTF sc<br>Extent<br>Extent<br>Extent<br>Extent<br>Extent<br>Extent<br>Extent<br>Extent<br>Extent   |
| DTF score for starting a business (0–100)<br>Procedures (number)<br>Time (days)<br>Cost (% of income per capita)<br>Minimum capital (% of income per capita)<br>Dealing with construction permits (rank)<br>DTF score for dealing with construction permits (0–10<br>Procedures (number)<br>Time (days)<br>Cost (% of warehouse value)<br>Building quality control index (0–15)<br>Getting electricity (rank)<br>DTF score for getting electricity (0–100)<br>Procedures (number)<br>Time (days)   | 79.86<br>10<br>19<br>18.1<br>0.0<br>56<br>00) 72.80<br>11<br>118<br>6.3<br>11.0<br>52.54<br>5<br>68<br>2,817.3<br>0                                 | DTF sc<br>Streng<br>Depth<br>Credit<br>Credit<br>DTF sc<br>Extent<br>Extent<br>Extent<br>Extent<br>Extent<br>Paying<br>DTF sc   |
| DTF score for starting a business (0–100)<br>Procedures (number)<br>Time (days)<br>Cost (% of income per capita)<br>Minimum capital (% of income per capita)<br>Dealing with construction permits (rank)<br>DTF score for dealing with construction permits (0–10<br>Procedures (number)<br>Time (days)<br>Cost (% of warehouse value)<br>Building quality control index (0–15)<br>Getting electricity (rank)<br>DTF score for getting electricity (0–100)<br>Procedures (number)<br>Time (days)<br>Cost (% of income per capita)<br>Reliability of supply and transparency of tariffs index (0<br>Registering property (rank)   | 79.86<br>10<br>19<br>18.1<br>0.0<br>56<br>00) 72.80<br>11<br>118<br>6.3<br>11.0<br>52.54<br>5<br>68<br>2,817.3<br>0<br>8) 0                         | DTF sc<br>Streng<br>Depth<br>Credit<br>Credit<br>Troter<br>DTF sc<br>Extent<br>Extent<br>Extent<br>Extent<br>Extent<br>Extent<br>Trote<br>Sc<br>Extent<br>Extent<br>Extent<br>Extent<br>Extent<br>Extent<br>Extent<br>Extent<br>Extent<br>Extent<br>Extent<br>Extent<br>Extent<br>Extent<br>Extent<br>Extent<br>Extent<br>Extent<br>Extent<br>Extent<br>Extent<br>Extent<br>Extent<br>Extent<br>Extent<br>Extent<br>Extent<br>Extent<br>Extent<br>Extent<br>Extent<br>Extent<br>Extent<br>Extent<br>Extent<br>Extent<br>Extent<br>Extent<br>Extent<br>Extent<br>Extent<br>Extent<br>Extent<br>Extent<br>Extent<br>Extent<br>Extent<br>Extent<br>Extent<br>Extent<br>Extent<br>Extent<br>Extent<br>Extent<br>Extent<br>Extent<br>Extent<br>Extent<br>Extent<br>Extent<br>Extent<br>Extent<br>Extent<br>Extent<br>Extent<br>Extent<br>Extent<br>Extent<br>Extent<br>Extent<br>Extent<br>Extent<br>Extent<br>Extent<br>Extent<br>Extent<br>Extent<br>Extent<br>Extent<br>Extent<br>Extent<br>Extent<br>Extent<br>Extent<br>Extent<br>Extent<br>Extent<br>Extent<br>Extent<br>Extent<br>Extent<br>Extent<br>Extent<br>Extent<br>Extent<br>Extent<br>Extent<br>Extent<br>Extent<br>Extent<br>Extent<br>Extent<br>Extent<br>Extent<br>Extent<br>Extent<br>Extent<br>Extent<br>Extent<br>Extent<br>Extent<br>Extent<br>Extent<br>Extent<br>Extent<br>Extent<br>Extent<br>Extent<br>Extent<br>Extent<br>Extent<br>Extent<br>Extent<br>Extent<br>Extent<br>Extent<br>Extent<br>Extent<br>Extent<br>Extent<br>Extent<br>Extent<br>Extent<br>Extent<br>Extent<br>Extent<br>Extent<br>Extent<br>Extent<br>Extent<br>Extent<br>Extent<br>Extent<br>Extent<br>Extent<br>Extent<br>Extent<br>Extent<br>Extent<br>Extent<br>Extent<br>Extent<br>Extent<br>Extent<br>Extent<br>Extent<br>Extent<br>Extent<br>Extent<br>Extent<br>Extent<br>Extent<br>Extent<br>Extent<br>Extent<br>Extent<br>Extent<br>Extent<br>Extent<br>Extent<br>Extent<br>Extent<br>Extent<br>Extent<br>Extent<br>Extent<br>Extent<br>Extent<br>Extent<br>Extent<br>Extent<br>Extent<br>Extent<br>Extent<br>Extent<br>Extent<br>Extent<br>Extent<br>Extent<br>Extent<br>Extent<br>Extent<br>Extent<br>Extent<br>Extent<br>Extent<br>Extent<br>Extent<br>Extent<br>Extent<br>Extent<br>Extent<br>Extent<br>Extent<br>Extent<br>Extent<br>Extent<br>Extent<br>Extent<br>Extent<br>Extent<br>Extent<br>Extent<br>Extent<br>Extent<br>Extent<br>Extent<br>Extent<br>Extent<br>Extent<br>Extent<br>Extent<br>Extent<br>Extent<br>Extent<br>Extent<br>Extent<br>Extent<br>Extent<br>Extent<br>Extent<br>Extent<br>Extent<br>Extent<br>Extent<br>Extent<br>Extent<br>Extent<br>Extent<br>Extent<br>Extent<br>Extent<br>Extent<br>Extent<br>Extent<br>Extent<br>Extent<br>Extent<br>Extent<br>Extent<br>Extent<br>Extent<br>Extent<br>Extent<br>Extent<br>Extent<br>Extent<br>Extent<br>Extent<br>Extent<br>Extent<br>Extent<br>Extent<br>Extent<br>Extent<br>Extent<br>Extent<br>Extent<br>Extent<br>Extent<br>Extent<br>Extent<br>Extent<br>Extent<br>Extent<br>Extent<br>Extent<br>Extent<br>E |
| DTF score for starting a business (0–100)         Procedures (number)         Time (days)         Cost (% of income per capita)         Minimum capital (% of income per capita)         Dealing with construction permits (rank)         DTF score for dealing with construction permits (rank)         Building quality control index (0–15)         Getting electricity (rank)         DTF score for getting electricity (0–100)         Procedures (number)         Time (days)         Cost (% of income per capita)         Reliability of supply and transparency of tariffs index (0         Registering property (rank)         DTF score for registering property (0–100)         Procedures (number) | 79.86<br>10<br>19<br>18.1<br>0.0<br>56<br>72.80<br>11<br>118<br>6.3<br>11.0<br>52.54<br>5<br>2,817.3<br>→-8)<br>0<br>104<br>59.27<br>6              | DTF so<br>Streng<br>Depth<br>Credit<br>Credit<br>DTF so<br>Extent<br>Extent<br>Extent<br>Extent<br>Extent<br>Extent<br>Time (r<br>Total t   |
| DTF score for starting a business (0–100)<br>Procedures (number)<br>Time (days)<br>Cost (% of income per capita)<br>Minimum capital (% of income per capita)<br>Dealing with construction permits (rank)<br>DTF score for dealing with construction permits (0–10<br>Procedures (number)<br>Time (days)<br>Cost (% of warehouse value)<br>Building quality control index (0–15)<br>Getting electricity (rank)<br>DTF score for getting electricity (0–100)<br>Procedures (number)<br>Time (days)<br>Cost (% of income per capita)<br>Reliability of supply and transparency of tariffs index (0<br>Registering property (rank)<br>DTF score for registering property (0–100)   | 79.86<br>10<br>19<br>18.1<br>0.0<br>56<br>00) 72.80<br>11<br>11<br>118<br>6.3<br>11.0<br>52.54<br>5<br>68<br>8<br>2,817.3<br>0<br>0<br>104<br>59.27 | DTF so<br>Streng<br>Depth<br>Credit<br>Credit<br>DTF so<br>Extent<br>Extent<br>Extent<br>Extent<br>Extent<br>Extent<br>Time (r<br>Total t   |

|  | 🖌 Reform m | aking it e   |
|--|------------|--|
| Europe & Central Asia<br>Overall distance to frontier (DTF) score (0   | –100)      | 73.18  |
| Getting credit (rank)<br>DTF score for getting credit (0–100)<br>Strength of legal rights index (0–12)<br>Depth of credit information index (0–8)<br>Credit bureau coverage (% of adults)<br>Credit registry coverage (% of adults)  |            | 12<br>85.00<br>12<br>5<br>0.0<br>31.6                          |
| Protecting minority investors (rank)<br>DTF score for protecting minority investors (0–<br>Extent of disclosure index (0–10)<br>Extent of director liability index (0–10)<br>Ease of shareholder suits index (0–10)<br>Extent of shareholder rights index (0–10)<br>Extent of ownership and control index (0–10)<br>Extent of corporate transparency index (0–10)                                  | 100)       | 51<br>61.67<br>5<br>8<br>6<br>6<br>3<br>9                      |
| Paying taxes (rank)<br>DTF score for paying taxes (0–100)<br>Payments (number per year)<br>Time (hours per year)<br>Total tax and contribution rate (% of profit)<br>Postfiling index (0–100)  |            | 70<br>76.67<br>18<br>300<br>22.1<br>70.49                      |
| Middle East & North Africa<br>Overall distance to frontier (DTF) score (0  | _100)      | 67.91  |
| Getting credit (rank)         DTF score for getting credit (0–100)         Strength of legal rights index (0–12)         Depth of credit information index (0–8)         Credit bureau coverage (% of adults)         Credit registry coverage (% of adults)         Protecting minority investors (rank)         DTF score for protecting minority investors (0–Extent of disclosure index (0–10) |            | 105<br>45.00<br>2<br>7<br>25.0<br>0.0<br>62<br>58.33<br>9<br>2 |
| Extent of director liability index $(0-10)$<br>Ease of shareholder suits index $(0-10)$<br>Extent of shareholder rights index $(0-10)$<br>Extent of ownership and control index $(0-10)$<br>Extent of corporate transparency index $(0-10)$  |            | 2<br>6<br>5<br>7   |
| Paying taxes (rank)<br>DTF score for paying taxes (0–100)<br>Payments (number per year)<br>Time (hours per year)<br>Total tax and contribution rate (% of profit)<br>Postfiling index (0–100)  |            | 25<br>85.72<br>6<br>155<br>49.8<br>98.62                       |
| Sub-Saharan Africa<br>Overall distance to frontier (DTF) score (0  | –100)      | 54.00  |
| Getting credit (rank)<br>DTF score for getting credit (0–100)<br>Strength of legal rights index (0–12)<br>Depth of credit information index (0–8)<br>Credit bureau coverage (% of adults)<br>Credit registry coverage (% of adults)  |            | 159<br>25.00<br>1<br>4<br>0.0<br>7.4                           |
| Protecting minority investors (rank)<br>DTF score for protecting minority investors (0–<br>Extent of disclosure index (0–10)<br>Extent of director liability index (0–10)<br>Ease of shareholder suits index (0–10)<br>Extent of shareholder rights index (0–10)<br>Extent of comporate transparency index (0–10)  | 100)       | 138<br>41.67<br>5<br>4<br>7<br>6<br>2<br>1                     |
| Paying taxes (rank)<br>DTF score for paying taxes (0–100)<br>Payments (number per year)<br>Time (hours per year)<br>Total tax and contribution rate (% of profit)<br>Postfiling index (0–100)  |            | 117<br>66.13<br>37<br>200<br>36.1<br>58.56                     |

| _   | sier to do business X Change making it more difficu  |   |
|---|--|---|
| 8   | GNI per capita (US\$)<br>Population  | 6,970<br>622,781  |
| 2   | Trading across borders (rank)  | 44  |
| 0<br>2  | DTF score for trading across borders (0–100)<br>Time to export   | 88.75   |
| 5   | Documentary compliance (hours)   | 5   |
| 0<br>6  | Border compliance (hours)<br>Cost to export  | 8   |
|   | Documentary compliance (US\$)  | 67  |
| 1   | Border compliance (US\$)<br>Time to import   | 158   |
| 5   | Documentary compliance (hours)   | 10  |
| 8<br>6  | Border compliance (hours)<br>Cost to import  | 23  |
| 6   | Documentary compliance (US\$)  | 100   |
| 3<br>9  | Border compliance (US\$)   | 306   |
| 0   | Enforcing contracts (rank)<br>DTF score for enforcing contracts (0–100)  | 42<br>66.75   |
| 7   | Time (days)  | 545   |
| 8<br>0  | Cost (% of claim)<br>Quality of judicial processes index (0–18)  | 25.7<br>11.5  |
| 1   | Quality of Judicial processes index (0-18)   |   |
| 9   | Resolving insolvency (rank)  | 37<br>68.70   |
|   | DTF score for resolving insolvency (0–100)<br>Time (years)   | 1.4   |
|   | Cost (% of estate)   | 8.0   |
|   | Recovery rate (cents on the dollar)<br>Strength of insolvency framework index (0–16)   | 49.3<br>13.5  |
|   | GNI per capita (US\$)  | 2,850   |
| 1   | Population   | <b>35,276,786</b><br>65   |
| 5<br>0  | Trading across borders (rank)<br>DTF score for trading across borders (0–100)  | 81.12   |
| 2<br>7  | Time to export<br>Documentary compliance (hours)   | 26  |
| 0   | Border compliance (hours)  | 19  |
| 0   | Cost to export<br>Documentary compliance (US\$)  | 107   |
| 2   | Border compliance (US\$)   | 156   |
| 3<br>9  | Time to import<br>Documentary compliance (hours)   | 26  |
| 2   | Border compliance (hours)  | 106   |
| 6<br>6  | Cost to import<br>Documentary compliance (US\$)  | 116   |
| 5   | Border compliance (US\$)   | 228   |
| 7   | Enforcing contracts (rank)   | 57  |
| 5<br>2  | DTF score for enforcing contracts (0–100)<br>Time (days)   | 61.85<br>510  |
| 6   | Cost (% of claim)  | 26.5  |
| 5<br>8  | Quality of judicial processes index (0–18)   | 8.5   |
| 2   | Resolving insolvency (rank)  | 134   |
|   | DTF score for resolving insolvency (0–100)<br>Time (years)   | 34.03<br>3.5  |
|   | Cost (% of estate)   | 18.0  |
|   | Recovery rate (cents on the dollar)<br>Strength of insolvency framework index (0–16)   | 28.4<br>6.0   |
|   | GNI per capita (US\$)  | 480   |
| 0   | Population   | 28,829,476  |
| 9<br>0  | <ul> <li>Trading across borders (rank)</li> <li>DTF score for trading across borders (0–100)</li> </ul>  | 109<br>67.25  |
| 1   | Time to export   |   |
| 4<br>0  | Documentary compliance (hours)<br>Border compliance (hours)  | 70<br>66  |
| 4   | Cost to export   |   |
| 8   | Documentary compliance (US\$)<br>Border compliance (US\$)  | 220<br>602  |
|   | Time to import   |   |
|   |  | 24  |
| 5   | Documentary compliance (hours)   | 24<br>14  |
| 5<br>4<br>7   | Documentary compliance (hours)<br>Border compliance (hours)<br>Cost to import  | 14  |
| 5<br>4<br>7<br>6  | Documentary compliance (hours)<br>Border compliance (hours)  |   |
| 5<br>4<br>7<br>6<br>2   | Documentary compliance (hours)<br>Border compliance (hours)<br>Cost to import<br>Documentary compliance (US\$)<br>Border compliance (US\$)   | 14<br>171<br>354  |
| 5<br>4<br>7<br>6<br>2<br>1<br>7                               | Documentary compliance (hours)<br>Border compliance (hours)<br>Cost to import<br>Documentary compliance (US\$)<br>Border compliance (US\$)<br>Enforcing contracts (rank)<br>DTF score for enforcing contracts (0–100)  | 14<br>171   |
| 5<br>4<br>7<br>6<br>2<br>1<br>7<br>3                          | Documentary compliance (hours)<br>Border compliance (hours)<br>Cost to import<br>Documentary compliance (US\$)<br>Border compliance (US\$)<br>Enforcing contracts (rank)<br>DTF score for enforcing contracts (0–100)<br>Time (days)   | 14<br>171<br>354<br>184<br>27.32<br>950   |
| 5<br>4<br>7<br>6<br>2<br>1<br>7<br>3<br>7                     | Documentary compliance (hours)<br>Border compliance (hours)<br>Cost to import<br>Documentary compliance (US\$)<br>Border compliance (US\$)<br>Enforcing contracts (rank)<br>DTF score for enforcing contracts (0–100)  | 14<br>171<br>354<br>184<br>27.32  |
| 5<br>4<br>7<br>6<br>2<br>1<br>7<br>3<br>7<br>0<br>1           | Documentary compliance (hours)<br>Border compliance (hours)<br>Cost to import<br>Documentary compliance (US\$)<br>Border compliance (US\$)<br>Enforcing contracts (rank)<br>DTF score for enforcing contracts (0–100)<br>Time (days)<br>Cost (% of claim)<br>Quality of judicial processes index (0–18)  | 14<br>171<br>354<br>184<br>27.32<br>950<br>119.0<br>9.0   |
| 7<br>5<br>4<br>7<br>6<br>2<br>1<br>7<br>3<br>7<br>0<br>1<br>6 | Documentary compliance (hours)<br>Border compliance (hours)<br>Cost to import<br>Documentary compliance (US\$)<br>Border compliance (US\$)<br>Enforcing contracts (rank)<br>DTF score for enforcing contracts (0–100)<br>Time (days)<br>Cost (% of claim)<br>Quality of judicial processes index (0–18)<br>Resolving insolvency (rank)<br>DTF score for resolving insolvency (0–100)                 | 14<br>171<br>354<br><b>184</b><br>27.32<br>950<br>119.0<br>9.0<br>75<br>48.20                             |
| 5<br>4<br>7<br>6<br>2<br>1<br>7<br>3<br>7<br>0<br>1           | Documentary compliance (hours)<br>Border compliance (hours)<br>Cost to import<br>Documentary compliance (US\$)<br>Border compliance (US\$)<br>Enforcing contracts (rank)<br>DTF score for enforcing contracts (0–100)<br>Time (days)<br>Cost (% of claim)<br>Quality of judicial processes index (0–18)<br>Resolving insolvency (rank)<br>DTF score for resolving insolvency (0–100)<br>Time (years) | 14<br>171<br>354<br><b>184</b><br><b>27.32</b><br>950<br>119.0<br>9.0<br><b>75</b><br><b>48.20</b><br>1.5 |
| 5<br>4<br>7<br>6<br>2<br>1<br>7<br>3<br>7<br>0<br>1           | Documentary compliance (hours)<br>Border compliance (hours)<br>Cost to import<br>Documentary compliance (US\$)<br>Border compliance (US\$)<br>Enforcing contracts (rank)<br>DTF score for enforcing contracts (0–100)<br>Time (days)<br>Cost (% of claim)<br>Quality of judicial processes index (0–18)<br>Resolving insolvency (rank)<br>DTF score for resolving insolvency (0–100)                 | 14<br>171<br>354<br><b>184</b><br>27.32<br>950<br>119.0<br>9.0<br>75<br>48.20                             |

Note: Most indicator sets refer to a case scenario in the largest business city of an economy, though for 11 economies the data are a population-weighted average for the two largest business cities. For some indicators a result of "no practice" may be recorded for an economy; see the data notes for more details. In starting a business, procedures (number), time (days) and cost (% of income per capita) are calculated as the average of both men and women. For the postfiling index, a result of "no applicable" may be recorded for an economy.

 Reform making it easier to do business Y Change making it more difficult to do business

|   |                   | ✓ Refc  |
|---|-------------------|---|
| MYANMAR   |                   | East Asia & Pacific   |
| Ease of doing business rank (1–190)   | 171               | Overall distance to frontier (DTF) score (0–100)  |
| Starting a business (rank)  | 155               | <ul> <li>Getting credit (rank)</li> </ul>   |
| DTF score for starting a business (0–100)<br>Procedures (number)                                    | 75.42<br>12       | DTF score for getting credit (0–100)<br>Strength of legal rights index (0–12)                 |
| Time (days)   | 14                | Depth of credit information index (0–8)   |
| Cost (% of income per capita)<br>Minimum capital (% of income per capita)                           | 40.1<br>0.0       | Credit bureau coverage (% of adults)<br>Credit registry coverage (% of adults)                |
| wining and the office of the per capital  | 0.0               | creat registry coverage ( // or addits/   |
| Dealing with construction permits (rank)<br>DTF score for dealing with construction permits (0–100) | 73<br>70.33       | Protecting minority investors (rank)<br>DTF score for protecting minority investors (0–100)   |
| Procedures (number)   | 15                | Extent of disclosure index (0–10)   |
| Time (days)   | 95                | Extent of director liability index (0–10)   |
| Cost (% of warehouse value)<br>Building quality control index (0–15)                                | 3.8<br>9.0        | Ease of shareholder suits index (0–10)<br>Extent of shareholder rights index (0–10)           |
|   |                   | Extent of ownership and control index (0-10)  |
| Getting electricity (rank)<br>DTF score for getting electricity (0–100)                             | 151<br>52.52      | Extent of corporate transparency index (0–10)   |
| Procedures (number)   | 6                 | Paying taxes (rank)   |
| Time (days)<br>Cost (% of income per capita)  | 77<br>1,155.3     | DTF score for paying taxes (0–100)<br>Payments (number per year)                              |
| Reliability of supply and transparency of tariffs index (0–8)                                       | 0                 | Time (hours per year)   |
| Registering property (rank)   | 134               | Total tax and contribution rate (% of profit)<br>Postfiling index (0–100)                     |
| DTF score for registering property (0–100)  | 52.30             | rostning index (o roo)  |
| Procedures (number)   | 6                 |   |
| Time (days)<br>Cost (% of property value)   | 85<br>4.1         |   |
| Quality of land administration index (0–30)   | 5.5               |   |
| NAMIBIA   |                   | Sub-Saharan Africa  |
| Ease of doing business rank (1–190)   | 106               | Overall distance to frontier (DTF) score (0–100)  |
| Starting a business (rank)  | 172               | Getting credit (rank)   |
| DTF score for starting a business (0–100)<br>Procedures (number)                                    | 68.90<br>10       | DTF score for getting credit (0–100)<br>Strength of legal rights index (0–12)                 |
| Time (days)   | 66                | Depth of credit information index (0-8)   |
| Cost (% of income per capita)<br>Minimum capital (% of income per capita)                           | 11.3<br>0.0       | Credit bureau coverage (% of adults)<br>Credit registry coverage (% of adults)                |
|   |                   |   |
| Dealing with construction permits (rank)<br>DTF score for dealing with construction permits (0–100) | 107<br>66,10      | Protecting minority investors (rank)<br>DTF score for protecting minority investors (0–100)   |
| Procedures (number)   | 12                | Extent of disclosure index (0-10)   |
| Time (days)<br>Cost (% of warehouse value)  | 160<br>2.5        | Extent of director liability index (0–10)<br>Ease of shareholder suits index (0–10)           |
| Building quality control index (0–15)   | 6.5               | Extent of shareholder rights index (0-10)   |
| Getting electricity (rank)  | 68                | Extent of ownership and control index (0–10)<br>Extent of corporate transparency index (0–10) |
| DTF score for getting electricity (0–100)   | 78.12             | Extent of corporate transparency index (0-10)   |
| Procedures (number)<br>Time (days)  | 6<br>37           | Paying taxes (rank)<br>DTF score for paying taxes (0–100)                                     |
| Cost (% of income per capita)   | 343.7             | Payments (number per year)  |
| Reliability of supply and transparency of tariffs index (0-8)                                       | 6                 | Time (hours per year)   |
| Registering property (rank)   | 175               | Total tax and contribution rate (% of profit)<br>Postfiling index (0–100)                     |
| DTF score for registering property (0–100)  | <u>38.35</u><br>8 |   |
| Procedures (number)<br>Time (days)  | 52                |   |
| Cost (% of property value)  | 13.8              |   |
| Quality of land administration index (0–30)   | 8.5               |   |
| NEPAL<br>Ease of doing business rank (1–190)  | 105               | South Asia<br>Overall distance to frontier (DTF) score (0–100)                                |
| Starting a business (rank)  | 109               | ✓ Getting credit (rank)   |
| DTF score for starting a business (0–100)   | 84.04             | DTF score for getting credit (0-100)  |
| Procedures (number)<br>Time (days)  | 7<br>16.5         | Strength of legal rights index (0–12)<br>Depth of credit information index (0–8)              |
| Cost (% of income per capita)   | 24.9              | Credit bureau coverage (% of adults)  |
| Minimum capital (% of income per capita)  | 0.0               | Credit registry coverage (% of adults)  |
| Dealing with construction permits (rank)  | 157               | <ul> <li>Protecting minority investors (rank)</li> </ul>                                      |
| DTF score for dealing with construction permits (0–100)<br>Procedures (number)                      | 55.74<br>12       | DTF score for protecting minority investors (0–100)<br>Extent of disclosure index (0–10)      |
| Time (days)   | 117               | Extent of director liability index (0–10)   |
| Cost (% of warehouse value)<br>Building quality control index (0–15)                                | 16.6              | Ease of shareholder suits index (0–10)<br>Extent of shareholder rights index (0–10)           |
| Building quality control index (0–15)   | 9.0               | Extent of ownership and control index (0–10)  |
| Getting electricity (rank)  | 133               | Extent of corporate transparency index (0-10)   |
| DTF score for getting electricity (0–100)<br>Procedures (number)                                    | 57.95<br>5        | Paying taxes (rank)   |
| Time (days)   | 70                | DTF score for paying taxes (0–100)  |
| Cost (% of income per capita)<br>Reliability of supply and transparency of tariffs index (0–8)      | 993.7<br>0        | Payments (number per year)<br>Time (hours per year)   |
|   |                   | Total tax and contribution rate (% of profit)   |
| Registering property (rank)<br>DTF score for registering property (0–100)                           | 84<br>64.82       | Postfiling index (0–100)  |
| Procedures (number)   | 4                 |   |
| Time (days)<br>Cost (% of property value)   | 6<br>4.8          |   |
| Quality of land administration index (0–30)   | 5.5               |   |
|   |                   |   |

| iaking it ea      | sier to do business $\mathbf{x}$ Change making it more diffic                                     | ult to do busines:  |
|-------------------|---|---------------------|
| 44.21             | GNI per capita (US\$)<br>Population   | 1,315<br>52,885,223 |
| 177               | Trading across borders (rank)<br>DTF score for trading across borders (0–100)                     | 163<br>47.67        |
| 2<br>0<br>0.0     | <i>Time to export</i><br>Documentary compliance (hours)<br>Border compliance (hours)              | 144<br>142          |
| 0.0<br>183        | Cost to export<br>Documentary compliance (US\$)<br>Border compliance (US\$)                       | 140<br>432          |
| 25.00<br>3<br>0   | Time to import<br>Documentary compliance (hours)<br>Border compliance (hours)                     | 48<br>230           |
| 3<br>5<br>1<br>3  | Cost to import<br>Documentary compliance (US\$)<br>Border compliance (US\$)                       | 210<br>457          |
|                   | Enforcing contracts (rank)  | 188                 |
| 125<br>63.94      | DTF score for enforcing contracts (0–100)<br>Time (days)  | 24.53<br>1,160      |
| 31<br>282         | Cost (% of claim)<br>Quality of judicial processes index (0–18)                                   | 51.5<br>3.0         |
| 31.2<br>45.54     | Resolving insolvency (rank)   | 164                 |
| 15151             | DTF score for resolving insolvency (0–100)  | 20.39               |
|                   | Time (years)<br>Cost (% of estate)  | 5.0<br>18.0         |
|                   | Recovery rate (cents on the dollar)<br>Strength of insolvency framework index (0–16)              | 14.7<br>4.0         |
|                   | GNI per capita (US\$)   | 4,620               |
| 59.94             | Population  | 2,479,713           |
| 68<br>60.00<br>5  | Trading across borders (rank)<br>DTF score for trading across borders (0–100)<br>Time to export   | 132<br>61.47        |
| 7<br>61.0         | Documentary compliance (hours)<br>Border compliance (hours)                                       | 90<br>120           |
| 0.0               | Cost to export<br>Documentary compliance (US\$)   | 348                 |
| 89<br>53.33       | Border compliance (US\$)<br>Time to import  | 745                 |
| 5<br>5<br>7       | Documentary compliance (hours)<br>Border compliance (hours)<br>Cost to import                     | 3<br>6              |
| 4<br>3<br>8       | Documentary compliance (US\$)<br>Border compliance (US\$)   | 63<br>145           |
| 79                | <ul> <li>Enforcing contracts (rank)</li> <li>DTF score for enforcing contracts (0–100)</li> </ul> | 59<br>61.58         |
| 74.52<br>27       | Time (days)<br>Cost (% of claim)  | 460<br>35.8         |
| 302<br>20.7       | Quality of judicial processes index (0–18)  | 9.5                 |
| 77.17             | Resolving insolvency (rank)<br>DTF score for resolving insolvency (0–100)                         | 123<br>37.04        |
|                   | Time (years)<br>Cost (% of estate)  | 2.5<br>14.5         |
|                   | Recovery rate (cents on the dollar)<br>Strength of insolvency framework index (0–16)              | 34.0<br>6.0         |
|                   | GNI per capita (US\$)   | 730                 |
| 59.95             | Population  | 28,982,771          |
| 90<br>50.00       | Trading across borders (rank)<br>DTF score for trading across borders (0–100)                     | 76<br>77.17         |
| 10<br>0<br>1.7    | <i>Time to export</i><br>Documentary compliance (hours)<br>Border compliance (hours)              | 43<br>56            |
| 0.0               | Cost to export<br>Documentary compliance (US\$)   | 110                 |
| 62<br>58.33       | Border compliance (US\$)<br>Time to import  | 288                 |
| 6<br>1<br>9       | Documentary compliance (hours)<br>Border compliance (hours)<br>Cost to import                     | 48<br>61            |
| 7<br>6<br>6       | Documentary compliance (US\$)<br>Border compliance (US\$)   | 80<br>190           |
| 146               | Enforcing contracts (rank)<br>DTF score for enforcing contracts (0–100)                           | 153<br>45.26        |
| 58.01             | Time (days)   | 910                 |
| 34<br>339<br>29.6 | Cost (% of claim)<br>Quality of judicial processes index (0–18)                                   | 26.8<br>5.5         |
| 33.35             | Resolving insolvency (rank)<br>DTF score for resolving insolvency (0–100)                         | 76<br>48.15         |
|                   | Time (years)<br>Cost (% of estate)  | 2.0                 |
|                   | Recovery rate (cents on the dollar)   | 43.0                |
|                   | Strength of insolvency framework index (0–16)   | 8.0                 |

Note: Most indicator sets refer to a case scenario in the largest business city of an economy, though for 11 economies the data are a population-weighted average for the two largest business cities. For some indicators a result of "no practice" may be recorded for an economy, see the data notes for more details. In starting a business, procedures (number), time (days) and cost (% of income per capita) are calculated as the average of both men and women. For the postfiling index, a result of "not applicable" may be recorded for an economy

| NETHERLANDS<br>Ease of doing business rank (1–190)   | 32  |   | OECD I<br>Overall  |
|--|---|---|--|
| Starting a business (rank)   | 20  | ~ | Getting  |
| DTF score for starting a business (0–100)<br>Procedures (number)   | 94.28<br>4  |   | DTF score<br>Strength  |
| Time (days)<br>Cost (% of income per capita)   | 3.5<br>4.4  |   | Depth of<br>Credit bu  |
| Minimum capital (% of income per capita)   | 0.0   |   | Credit re  |
| Dealing with construction permits (rank)   | 76  |   | Protecti   |
| DTF score for dealing with construction permits (0–100)<br>Procedures (number)   | 69.33<br>13   |   | DTF score<br>Extent of   |
| Time (days)  | 161   |   | Extent of  |
| Cost (% of warehouse value)<br>Building quality control index (0–15)   | 3.7<br>10.0   |   | Ease of s<br>Extent of<br>Extent of  |
| Getting electricity (rank)<br>DTF score for getting electricity (0–100)  | 52<br>81.58   |   | Extent of  |
| Procedures (number)  | 5   |   | Paying 1   |
| Time (days)<br>Cost (% of income per capita)   | 110<br>29.5   |   | DTF score<br>Payment   |
| Reliability of supply and transparency of tariffs index (0–8)  | 8   |   | Time (ho<br>Total tax  |
| Registering property (rank)  | 30  |   | Postfiling   |
| DTF score for registering property (0–100) Procedures (number)   | 80.04<br>5  |   |  |
| Time (days)  | 2.5   |   |  |
| Cost (% of property value)<br>Quality of land administration index (0–30)  | 6.1<br>28.5   |   |  |
| NEW ZEALAND<br>Ease of doing business rank (1–190)   | 1   |   | OECD<br>Overall  |
| Starting a business (rank)   | 1   |   | Getting  |
| DTF score for starting a business (0–100)<br>Procedures (number)   | 99.96<br>1  |   | DTF score<br>Strength  |
| Time (days)  | 0.5   |   | Depth of   |
| Cost (% of income per capita)<br>Minimum capital (% of income per capita)  | 0.3<br>0.0  |   | Credit bu<br>Credit re   |
|  |   |   |  |
| Dealing with construction permits (rank)<br>DTF score for dealing with construction permits (0–100)  | 3<br>86.36  |   | DTF score  |
| Procedures (number)  | 11<br>93  |   | Extent of<br>Extent of   |
| Time (days)<br>Cost (% of warehouse value)   | 2.3   |   | Ease of s  |
| Building quality control index (0–15)  | 15.0  |   | Extent of<br>Extent of   |
| Getting electricity (rank)<br>DTF score for getting electricity (0–100)  | 37<br>83.97   |   | Extent of  |
| Procedures (number)  | 5   | r | Paying 1   |
| Time (days)<br>Cost (% of income per capita)   | 58<br>72.4  |   | DTF score<br>Payment   |
| Reliability of supply and transparency of tariffs index (0–8)  | 7   |   | Time (ho<br>Total tax  |
| Registering property (rank)<br>DTF score for registering property (0–100)  | 1<br>94.47  |   | Postfiling   |
| Procedures (number)  | 2   |   |  |
| Time (days)<br>Cost (% of property value)  | 1<br>0.1  |   |  |
| Quality of land administration index (0–30)  | 26.0  |   |  |
| NICARAGUA  |   |   | Latin A<br>Overall   |
|  | 131   |   |  |
| Ease of doing business rank (1–190)<br>Starting a business (rank)  | <b>131</b><br>138   |   | Getting  |
| Ease of doing business rank (1–190)<br>Starting a business (rank)<br>DTF score for starting a business (0–100)   | 138<br>79.61  |   | DTF score  |
| Ease of doing business rank (1–190) Starting a business (rank) DTF score for starting a business (0–100) Procedures (number)   | 138   |   |  |
| Ease of doing business rank (1–190) Starting a business (rank) DTF score for starting a business (0–100) Procedures (number) Time (days) Cost (% of income per capita)   | 138<br>79.61<br>7   |   | DTF scor<br>Strength   |
| Ease of doing business rank (1–190) Starting a business (rank) DTF score for starting a business (0–100) Procedures (number) Time (days) Cost (% of income per capita) Minimum capital (% of income per capita)  | 138<br>79.61<br>7<br>14<br>65.4   |   | DTF score<br>Strength<br>Depth of<br>Credit bu   |
| Ease of doing business rank (1–190) Starting a business (rank) DTF score for starting a business (0–100) Procedures (number) Time (days) Cost (% of income per capita) Minimum capital (% of income per capita) Dealing with construction permits (rank) DTF score for dealing with construction permits (0–100)   | 138<br>79.61<br>7<br>14<br>65.4<br>0.0<br>174<br>45.82  |   | DTF score<br>Strength<br>Depth of<br>Credit bu<br>Credit re<br>Protecti<br>DTF score   |
| Ease of doing business rank (1–190) Starting a business (rank) DTF score for starting a business (0–100) Procedures (number) Time (days) Cost (% of income per capita) Minimum capital (% of income per capita) Dealing with construction permits (rank) DTF score for dealing with construction permits (0–100) Procedures (number)   | 138<br>79.61<br>7<br>14<br>65.4<br>0.0  |   | DTF score<br>Strength<br>Depth of<br>Credit bu<br>Credit re<br>Protecti  |
| Ease of doing business rank (1–190) Starting a business (rank) DTF score for starting a business (0–100) Procedures (number) Time (days) Cost (% of income per capita) Minimum capital (% of income per capita) Dealing with construction permits (rank) DTF score for dealing with construction permits (0–100) Procedures (number) Time (days) Cost (% of warehouse value)   | 138<br>79.61<br>7<br>14<br>65.4<br>0.0<br>174<br>45.82<br>18<br>225<br>6.1  |   | DTF scorr<br>Strength<br>Depth of<br>Credit bu<br>Credit re<br><b>Protecti</b><br>DTF scorr<br>Extent of<br>Extent of<br>Ease of s   |
| Ease of doing business rank (1–190) Starting a business (rank) DTF score for starting a business (0–100) Procedures (number) Time (days) Cost (% of income per capita) Minimum capital (% of income per capita) Dealing with construction permits (rank) DTF score for dealing with construction permits (0–100) Procedures (number) Time (days) Cost (% of warehouse value) Building quality control index (0–15)   | 138<br>79.61<br>7<br>4<br>65.4<br>0.0<br>174<br>45.82<br>18<br>225<br>6.1<br>3.5  |   | DTF scorr<br>Strength<br>Depth of<br>Credit bu<br>Credit re<br>Protecti<br>DTF scorr<br>Extent of<br>Extent of<br>Extent of<br>Extent of<br>Extent of<br>Extent of   |
| Ease of doing business rank (1–190) Starting a business (rank) DTF score for starting a business (0–100) Procedures (number) Time (days) Cost (% of income per capita) Minimum capital (% of income per capita) Dealing with construction permits (rank) DTF score for dealing with construction permits (0–100) Procedures (number) Time (days) Cost (% of warehouse value) Building quality control index (0–15) Getting electricity (rank) DTF score for getting electricity (0–100)  | 138<br>79.61<br>7<br>14<br>65.4<br>0.0<br>174<br>45.82<br>18<br>225<br>6.1<br>3.5<br>100<br>68.33   |   | DTF scor<br>Strength<br>Depth of<br>Credit bu<br>Credit re<br>Protecti<br>DTF scor<br>Extent of<br>Extent of<br>Extent of<br>Extent of<br>Extent of<br>Extent of   |
| Ease of doing business rank (1–190) Starting a business (rank) DTF score for starting a business (0–100) Procedures (number) Time (days) Cost (% of income per capita) Minimum capital (% of income per capita) Dealing with construction permits (rank) DTF score for dealing with construction permits (0–100) Procedures (number) Time (days) Cost (% of warehouse value) Building quality control index (0–15) Getting electricity (rank) DTF score for getting electricity (0–100) Procedures (number)  | 138<br>79.61<br>7<br>14<br>65.4<br>0.0<br>174<br>45.82<br>18<br>225<br>6.1<br>3.5<br>6.1<br>3.5<br>100<br>68.33<br>6                            |   | DTF scor<br>Strength<br>Depth of<br>Credit bu<br>Credit re<br>Protecti<br>DTF scor<br>Extent of<br>Extent of<br>E      |
| Ease of doing business rank (1–190) Starting a business (rank) DTF score for starting a business (0–100) Procedures (number) Time (days) Cost (% of income per capita) Minimum capital (% of income per capita) Delaing with construction permits (rank) DTF score for dealing with construction permits (0–100) Procedures (number) Time (days) Cost (% of warehouse value) Building quality control index (0–15) Getting electricity (rank) DTF score for getting electricity (0–100) Procedures (number) Time (days) Cost (% of income per capita)  | 138<br>79.61<br>7<br>14<br>65.4<br>0.0<br>174<br>45.82<br>18<br>225<br>6.1<br>3.5<br>6.1<br>3.5<br>100<br>68.33<br>6<br>55<br>856.5             |   | DTF scor<br>Strength<br>Depth of<br>Credit bu<br>Credit re<br>Protecti<br>DTF scor<br>Extent of<br>Extent of<br>Extent of<br>Extent of<br>Extent of<br>Extent of<br>Extent of<br>Paying 1<br>DTF scor<br>Payment   |
| Ease of doing business rank (1–190) Starting a business (rank) DTF score for starting a business (0–100) Procedures (number) Time (days) Cost (% of income per capita) Dealing with construction permits (rank) DTF score for dealing with construction permits (0–100) Procedures (number) Time (days) Cost (% of warehouse value) Building quality control index (0–15) Getting electricity (rank) DTF score for getting electricity (0–100) Procedures (number) Time (days)   | 138<br>79.61<br>7<br>14<br>65.4<br>0.0<br>174<br>45.82<br>18<br>225<br>6.1<br>3.5<br>100<br>68.33<br>6.33<br>655                                |   | DTF scor<br>Strength<br>Depth of<br>Credit bu<br>Credit re<br><b>Protecti</b><br>DTF scor<br>Extent of<br>Extent of   |
| Ease of doing business rank (1–190) Starting a business (rank) DTF score for starting a business (0–100) Procedures (number) Time (days) Cost (% of income per capita) Dealing with construction permits (rank) DTF score for dealing with construction permits (0–100) Procedures (number) Time (days) Cost (% of warehouse value) Building quality control index (0–15) Getting electricity (rank) DTF score for getting electricity (0–100) Procedures (number) Time (days) Cost (% of income per capita) Cost (% of income per capita) DTF score for getting electricity (0–100) Procedures (number) Time (days) Cost (% of income per capita) Reliability of supply and transparency of tariffs index (0–8) Registering property (rank) | 138<br>79.61<br>7<br>14<br>65.4<br>0.0<br>174<br>45.82<br>18<br>225<br>6.1<br>3.5<br>100<br>68.33<br>6<br>55<br>856.5<br>4<br>148               |   | DTF scor<br>Strength<br>Depth of<br>Credit bu<br>Credit re<br><b>Protecti</b><br>DTF scor<br>Extent of<br>Extent of<br>Extent<br>Extent of<br>Extent of<br>Ex |
| Ease of doing business rank (1–190) Starting a business (rank) DTF score for starting a business (0–100) Procedures (number) Time (days) Cost (% of income per capita) Dealing with construction permits (rank) DTF score for dealing with construction permits (0–100) Procedures (number) Time (days) Cost (% of warehouse value) Building quality control index (0–15) Getting electricity (rank) DTF score for getting electricity (0–100) Procedures (number) Time (days) Cost (% of income per capita)   | 138<br>79.61<br>7<br>14<br>65.4<br>0.0<br>0<br>174<br>45.82<br>8<br>6.1<br>3.5<br>100<br>68.33<br>6<br>55<br>856.5<br>4                         |   | DTF scor<br>Strength<br>Depth of<br>Credit bu<br>Credit re<br>Protecti<br>DTF scor<br>Extent of<br>Extent of<br>Extent of<br>Extent of<br>Extent of<br>Extent of<br>Paying t<br>DTF scor<br>Payment:<br>Time (ho<br>Total tax  |
| Ease of doing business rank (1–190) Starting a business (rank) DTF score for starting a business (0–100) Procedures (number) Time (days) Cost (% of income per capita) Minimum capital (% of income per capita) Dealing with construction permits (rank) DTF score for dealing with construction permits (0–100) Procedures (number) Time (days) Cost (% of warehouse value) Building quality control index (0–15) Getting electricity (rank) DTF score for getting electricity (0–100) Procedures (number) Time (days) Cost (% of income per capita) Reliability of supply and transparency of tariffs index (0–8) Registering property (rank) DTF score for registering property (0–100)   | 138<br>79.61<br>7<br>14<br>65.4<br>0.0<br>174<br>45.82<br>18<br>225<br>6.1<br>3.5<br>100<br>68.33<br>6<br>55<br>856.5<br>856.5<br>4<br>4<br>148 |   | DTF scor<br>Strength<br>Depth of<br>Credit bu<br>Credit re<br>Protecti<br>DTF scor<br>Extent of<br>Extent of<br>Extent of<br>Extent of<br>Extent of<br>Extent of<br>Paying t<br>DTF scor<br>Payment:<br>Time (ho<br>Total tax  |

|   |   | Reform making it ea |
|---|---|---------------------|
|   | OECD high income<br>Overall distance to frontier (DTF) score (0-                              | 100) 76.03          |
| , | Getting credit (rank)   | 105                 |
|   | DTF score for getting credit (0-100)  | 45.00               |
|   | Strength of legal rights index (0–12)<br>Depth of credit information index (0–8)              | 2<br>7              |
|   | Credit bureau coverage (% of adults)  | 95.2<br>0.0         |
|   | Credit registry coverage (% of adults)  | 0.0                 |
|   | Protecting minority investors (rank)<br>DTF score for protecting minority investors (0–10     | 62<br>00) 58.33     |
|   | Extent of disclosure index (0-10)   | 4                   |
|   | Extent of director liability index (0–10)<br>Ease of shareholder suits index (0–10)           | 4<br>6              |
|   | Extent of shareholder rights index (0–10)   | 6                   |
|   | Extent of ownership and control index (0–10)<br>Extent of corporate transparency index (0–10) | 7                   |
|   |   | 20                  |
|   | Paying taxes (rank)<br>DTF score for paying taxes (0–100)                                     | 87.59               |
|   | Payments (number per year)<br>Time (hours per year)   | 9<br>119            |
|   | Total tax and contribution rate (% of profit)   | 40.7                |
|   | Postfiling index (0–100)  | 91.95               |
|   |   |                     |
|   |   |                     |
|   |   |                     |
| _ | OECD high income<br>Overall distance to frontier (DTF) score (0-                              | 100) 86.55          |
|   |   | 100) 00.55          |
|   | Getting credit (rank)<br>DTF score for getting credit (0–100)                                 | 100.00              |
|   | Strength of legal rights index (0–12)<br>Depth of credit information index (0–8)              | 12<br>8             |
|   | Credit bureau coverage (% of adults)  | 100.0               |
|   | Credit registry coverage (% of adults)  | 0.0                 |
|   | Protecting minority investors (rank)  | 2                   |
|   | DTF score for protecting minority investors (0–10<br>Extent of disclosure index (0–10)        | 00) 81.67<br>10     |
|   | Extent of director liability index (0-10)   | 9                   |
|   | Ease of shareholder suits index (0–10)<br>Extent of shareholder rights index (0–10)           | 9<br>7              |
|   | Extent of ownership and control index (0–10)  | 7                   |
|   | Extent of corporate transparency index (0–10)   | 7                   |
| 1 | Paying taxes (rank)<br>DTF score for paying taxes (0–100)                                     | 9<br>91.08          |
|   | Payments (number per year)  | 7                   |
|   | Time (hours per year)<br>Total tax and contribution rate (% of profit)                        | 140<br>34.5         |
|   | Postfiling index (0–100)  | 96.90               |
|   |   |                     |
|   |   |                     |
|   |   |                     |
|   | Latin America & Caribbean   |                     |
|   | Overall distance to frontier (DTF) score (0-  |                     |
|   | Getting credit (rank)<br>DTF score for getting credit (0–100)                                 | 105<br>45.00        |
|   | Strength of legal rights index (0-12)   | 1                   |
|   | Depth of credit information index (0–8)<br>Credit bureau coverage (% of adults)               | 8<br>55.9           |
|   | Credit registry coverage (% of adults)  | 20.4                |
|   | Protecting minority investors (rank)  | 167                 |
|   | DTF score for protecting minority investors (0–10<br>Extent of disclosure index (0–10)        | 00) 35.00<br>1      |
|   | Extent of director liability index (0-10)   | 5                   |
|   | Ease of shareholder suits index (0–10)<br>Extent of shareholder rights index (0–10)           | 6<br>4              |
|   | Extent of ownership and control index (0-10)  | 1                   |
|   | Extent of corporate transparency index (0–10)   | 4                   |
|   | Paying taxes (rank)   | 159                 |
|   | DTF score for paying taxes (0–100)<br>Payments (number per year)                              | 52.86<br>43         |
|   | Time (hours per year)   | 201                 |
|   | Total tax and contribution rate (% of profit)<br>Postfiling index (0–100)                     | 60.2<br>52.55       |
|   |   |                     |
|   |   |                     |

| easie | er to do business X Change making it more difficu   |                      |
|-------|---|----------------------|
|       | GNI per capita (US\$)<br>Population   | 46,310<br>17,018,408 |
|       | Trading across borders (rank)<br>DTF score for trading across borders (0–100)                                 | 1<br>100.00          |
|       | Time to export<br>Documentary compliance (hours)<br>Border compliance (hours)                                 | 1<br>0               |
|       | Cost to export<br>Documentary compliance (US\$)<br>Border compliance (US\$)                                   | 0                    |
|       | Time to import<br>Documentary compliance (hours)<br>Border compliance (hours)                                 | 1<br>0               |
|       | Cost to import<br>Documentary compliance (US\$)<br>Border compliance (US\$)                                   | 0                    |
|       | Enforcing contracts (rank) DTF score for enforcing contracts (0–100)  | 69<br>59.94          |
|       | Time (days)<br>Cost (% of claim)  | 514<br>23.9          |
|       | Quality of judicial processes index (0–18)<br>Resolving insolvency (rank)                                     | 7.0                  |
|       | DTF score for resolving insolvency (0–100)<br>Time (years)  | 84.22<br>1.1         |
|       | Cost (% of estate)<br>Recovery rate (cents on the dollar)<br>Strength of insolvency framework index (0–16)    | 3.5<br>89.7<br>11.5  |
|       | GNI per capita (US\$)<br>Population   | 39,070<br>4,692,700  |
|       | Trading across borders (rank)   | 56                   |
|       | DTF score for trading across borders (0–100)<br><i>Time to export</i><br>Documentary compliance (hours)       | 84.63<br>3           |
|       | Border compliance (hours)<br><i>Cost to export</i><br>Documentary compliance (US\$)                           | 37<br>67             |
|       | Border compliance (US\$)<br><i>Time to import</i><br>Documentary compliance (hours)                           | 337<br>1             |
|       | Border compliance (hours)<br><i>Cost to import</i><br>Documentary compliance (US\$)                           | 25<br>80             |
|       | Border compliance (US\$)  | 367                  |
| ×     | Enforcing contracts (rank)<br>DTF score for enforcing contracts (0–100)<br>Time (days)                        | 21<br>71.48<br>216   |
|       | Cost (% of claim)<br>Quality of judicial processes index (0–18)   | 27.2<br>9.5          |
|       | Resolving insolvency (rank)<br>DTF score for resolving insolvency (0–100)                                     | 32<br>71.85          |
|       | Time (years)<br>Cost (% of estate)  | 1.3<br>3.5           |
|       | Recovery rate (cents on the dollar)<br>Strength of insolvency framework index (0–16)                          | 84.2<br>8.5          |
|       | GNI per capita (US\$)<br>Population   | 2,050<br>6,149,928   |
|       | Trading across borders (rank)<br>DTF score for trading across borders (0–100)                                 | 74<br>78.99          |
|       | Time to export<br>Documentary compliance (hours)  | 48                   |
|       | Border compliance (hours)<br><i>Cost to export</i><br>Documentary compliance (US\$)<br>Parder services (US\$) | 60<br>47             |
|       | Border compliance (US\$)<br><i>Time to import</i><br>Documentary compliance (hours)                           | 150<br>16            |
|       | Border compliance (hours)<br><i>Cost to import</i><br>Documentary compliance (US\$)<br>Parder services (US\$) | 72<br>86             |
| ~     | Border compliance (US\$) Enforcing contracts (rank)   | 400<br>87            |
|       | DTF score for enforcing contracts (0–100)<br>Time (days)  | 58.58<br>490         |
|       | Cost (% of claim)<br>Quality of judicial processes index (0–18)   | 26.8<br>6.5          |
|       | Resolving insolvency (rank)<br>DTF score for resolving insolvency (0–100)<br>Time (years)                     | 102<br>40.89<br>2.2  |
|       | Cost (% of estate)<br>Recovery rate (cents on the dollar)   | 14.5<br>35.3         |
|       | Strength of insolvency framework index (0–16)   | 7.0                  |

 Reform making it easier to do business ✗ Change making it more difficult to do business

> 52.34 142

30.00

6 0

0.2

0.3 146

40.00

5

52.49

41 270

47.3 38.02

52.03 6 90.00 10

8

7.8

0.1

33

7

7 5

5

9 171 48.44

59 360.4 34.8 47.48

82.16 77 55.00

5

6

100.0

0.0

10

5

8 7

8

10

28 85.18 4

83

37.5 63.69

75.00

66.67

| NIGER   |   |   | ✓ Re<br>Sub-Saharan Africa  |
|---|---|---|---|
| Ease of doing business rank (1–190)   | 144   |   | Overall distance to frontier (DTF) score (0–100)  |
| Starting a business (rank)  | 24  |   | Getting credit (rank)   |
| DTF score for starting a business (0–100)   | 93.65   |   | DTF score for getting credit (0–100)  |
| Procedures (number)<br>Time (davs)  | 3<br>7  |   | Strength of legal rights index (0–12)   |
| Cost (% of income per capita)   | 8.3   |   | Depth of credit information index (0–8)<br>Credit bureau coverage (% of adults)   |
| Minimum capital (% of income per capita)  | 11.8  |   | Credit registry coverage (% of adults)  |
| Dealing with construction permits (rank)  | 164   |   | Protecting minority investors (rank)  |
| DTF score for dealing with construction permits (0–100)   | 53.70   |   | DTF score for protecting minority investors (0–100)   |
| Procedures (number)   | 15  |   | Extent of disclosure index (0–10)   |
| Time (days)<br>Cost (% of warehouse value)  | 91<br>13.3  |   | Extent of director liability index (0–10)<br>Ease of shareholder suits index (0–10)   |
| Building quality control index (0–15)   | 6.0   |   | Extent of shareholder rights index (0-10)   |
|   | 162   |   | Extent of ownership and control index (0–10)<br>Extent of corporate transparency index (0–10)   |
| <ul> <li>Getting electricity (rank)</li> <li>DTF score for getting electricity (0–100)</li> </ul>   | 44.86   |   | Extent of corporate transparency index (0–10)   |
| Procedures (number)   | 4   |   | Paying taxes (rank)   |
| Time (days)<br>Cost (% of income per capita)  | 97<br>5,632.6   |   | DTF score for paying taxes (0–100)<br>Payments (number per year)  |
| Reliability of supply and transparency of tariffs index (0–8)   | 0   |   | Time (hours per year)   |
| Pagistaring property (rank)   | 116   |   | Total tax and contribution rate (% of profit)   |
| <ul> <li>Registering property (rank)</li> <li>DTF score for registering property (0–100)</li> </ul>   | 57.15   |   | Postfiling index (0–100)  |
| Procedures (number)   | 4   |   |   |
| Time (days)   | 35  |   |   |
| Cost (% of property value)<br>Quality of land administration index (0–30)   | 6.5<br>4.0  |   |   |
| NIGERIA   |   |   | Sub-Saharan Africa  |
| Ease of doing business rank (1–190)   | 145   |   | Overall distance to frontier (DTF) score (0–100)  |
| Starting a business (rank)  | 130   | ~ | Getting credit (rank)   |
| DTF score for starting a business (0-100)   | 80.80   |   | DTF score for getting credit (0-100)  |
| Procedures (number)   | 8.5<br>18.9   |   | Strength of legal rights index (0–12)<br>Depth of credit information index (0–8)  |
| Time (days)<br>Cost (% of income per capita)  | 28.8  |   | Credit bureau coverage (% of adults)  |
| Minimum capital (% of income per capita)  | 0.0   |   | Credit registry coverage (% of adults)  |
| Dealing with construction permits (rank)  | 147   |   | Protecting minority investors (rank)  |
| DTF score for dealing with construction permits (0-100)   | 58.81   |   | DTF score for protecting minority investors (0-100)   |
| Procedures (number)<br>Time (days)  | 15.1<br>110.3   |   | Extent of disclosure index (0–10)<br>Extent of director liability index (0–10)  |
| Cost (% of warehouse value)   | 18.5  |   | Ease of shareholder suits index (0–10)  |
| Building quality control index (0-15)   | 11.8  |   | Extent of shareholder rights index $(0-10)$   |
| Getting electricity (rank)  | 172   |   | Extent of ownership and control index (0–10)<br>Extent of corporate transparency index (0–10)   |
| DTF score for getting electricity (0-100)   | 34.68   |   |   |
| Procedures (number)<br>Time (days)  | 9.8<br>149.4  | ~ | Paying taxes (rank)<br>DTF score for paying taxes (0–100)   |
| Cost (% of income per capita)   | 334.8   |   | Payments (number per year)  |
| Reliability of supply and transparency of tariffs index (0-8)   | 0   |   | Time (hours per year)   |
| Registering property (rank)   | 179   |   | Total tax and contribution rate (% of profit)<br>Postfiling index (0–100)   |
| DTF score for registering property (0-100)  | 34.08   |   | 5   |
| Procedures (number)<br>Time (days)  | 11.3<br>68.9  |   |   |
| Cost (% of property value)  | 10.5  |   |   |
| Quality of land administration index (0-30)   | 7.4   |   |   |
| NORWAY  |   |   | OECD high income  |
| Ease of doing business rank (1–190)   | 8   |   | Overall distance to frontier (DTF) score (0–100)  |
| Starting a business (rank)  | 19  |   | Getting credit (rank)   |
| DTF score for starting a business (0–100)<br>Procedures (number)  | 94.30<br>4  |   | DTF score for getting credit (0–100)<br>Strength of legal rights index (0–12)   |
| Time (days)   | 4   |   | Depth of credit information index (0-8)   |
| Cost (% of income per capita)<br>Minimum capital (% of income per capita)   | 0.9<br>4.8  |   | Credit bureau coverage (% of adults)<br>Credit registry coverage (% of adults)  |
| winimum capital ( // of income per capita)  | 4.0   |   | credit registry coverage ( // or addits)  |
| Dealing with construction permits (rank)  | 21  |   | Protecting minority investors (rank)  |
| DTF score for dealing with construction permits (0–100)<br>Procedures (number)  | 78.83   |   | DTF score for protecting minority investors (0–100)<br>Extent of disclosure index (0–10)  |
|   | 11  |   | Extent of director liability index (0–10)   |
| Time (days)   | 11<br>110.5   |   |   |
| Time (days)<br>Cost (% of warehouse value)  | 110.5<br>0.6  |   | Ease of shareholder suits index (0-10)  |
| Time (days)   | 110.5   |   |   |
| Time (days)<br>Cost (% of warehouse value)<br>Building quality control index (0–15)<br>Getting electricity (rank)   | 110.5<br>0.6<br>10.0<br>23  |   | Ease of shareholder suits index (0–10)<br>Extent of shareholder rights index (0–10)   |
| Time (days)<br>Cost (% of warehouse value)<br>Building quality control index (0–15)   | 110.5<br>0.6<br>10.0  |   | Ease of shareholder suits index (0–10)<br>Extent of shareholder rights index (0–10)<br>Extent of ownership and control index (0–10)<br>Extent of corporate transparency index (0–10)  |
| Time (days)<br>Cost (% of warehouse value)<br>Building quality control index (0–15)<br>Getting electricity (rank)<br>DTF score for getting electricity (0–100)<br>Procedures (number)<br>Time (days)  | 110.5<br>0.6<br>10.0<br>23<br>87.46<br>4<br>66  |   | Ease of shareholder suits index (0–10)<br>Extent of shareholder rights index (0–10)<br>Extent of ownership and control index (0–10)<br>Extent of corporate transparency index (0–10)<br>Paying taxes (rank)<br>DTF score for paying taxes (0–100)   |
| Time (days)<br>Cost (% of warehouse value)<br>Building quality control index (0–15)<br><b>Getting electricity</b> (rank)<br>DTF score for getting electricity (0–100)<br>Procedures (number)<br>Time (days)<br>Cost (% of income per capita)  | 110.5<br>0.6<br>10.0<br>23<br>87.46<br>4<br>66<br>11.4  |   | Ease of shareholder suits index (0–10)<br>Extent of shareholder rights index (0–10)<br>Extent of ownership and control index (0–10)<br>Extent of corporate transparency index (0–10)<br>Paying taxes (rank)<br>DTF score for paying taxes (0–100)<br>Payments (number per year)   |
| Time (days)<br>Cost (% of warehouse value)<br>Building quality control index (0–15)<br>Getting electricity (rank)<br>DTF score for getting electricity (0–100)<br>Procedures (number)<br>Time (days)  | 110.5<br>0.6<br>10.0<br>23<br>87.46<br>4<br>66  |   | Ease of shareholder suits index (0–10)<br>Extent of shareholder rights index (0–10)<br>Extent of ownership and control index (0–10)<br>Extent of corporate transparency index (0–10)<br>Paying taxes (rank)<br>DTF score for paying taxes (0–100)   |
| Time (days)<br>Cost (% of warehouse value)<br>Building quality control index (0–15)<br>Getting electricity (rank)<br>DTF score for getting electricity (0–100)<br>Procedures (number)<br>Time (days)<br>Cost (% of income per capita)<br>Reliability of supply and transparency of tariffs index (0–8)<br>Registering property (rank)   | 110.5<br>0.6<br>10.0<br>23<br>87.46<br>4<br>66<br>11.4<br>7<br>14   |   | Ease of shareholder suits index (0–10)<br>Extent of shareholder rights index (0–10)<br>Extent of ownership and control index (0–10)<br>Extent of corporate transparency index (0–10)<br>Paying taxes (rank)<br>DTF score for paying taxes (0–100)<br>Payments (number per year)<br>Time (hours per year)  |
| Time (days)<br>Cost (% of warehouse value)<br>Building quality control index (0–15)<br>Getting electricity (rank)<br>DTF score for getting electricity (0–100)<br>Procedures (number)<br>Time (days)<br>Cost (% of income per capita)<br>Reliability of supply and transparency of tariffs index (0–8)<br>Registering property (rank)<br>DTF score for registering property (0–100)                                       | 110.5<br>0.6<br>10.0<br>23<br>87.46<br>4<br>66<br>11.4<br>7   |   | Ease of shareholder suits index (0–10)<br>Extent of shareholder rights index (0–10)<br>Extent of ownership and control index (0–10)<br>Extent of corporate transparency index (0–10)<br>Paying taxes (rank)<br>DTF score for paying taxes (0–100)<br>Payments (number per year)<br>Time (hours per year)<br>Total tax and contribution rate (% of profit) |
| Time (days)<br>Cost (% of warehouse value)<br>Building quality control index (0–15)<br>Getting electricity (rank)<br>DTF score for getting electricity (0–100)<br>Procedures (number)<br>Time (days)<br>Cost (% of income per capita)<br>Reliability of supply and transparency of tariffs index (0–8)<br>Registering property (rank)<br>DTF score for registering property (0–100)<br>Procedures (number)<br>Time (days) | 110.5<br>0.6<br>10.0<br>87.46<br>4<br>66<br>11.4<br>7<br>14<br>87.26<br>1<br>3  |   | Ease of shareholder suits index (0–10)<br>Extent of shareholder rights index (0–10)<br>Extent of ownership and control index (0–10)<br>Extent of corporate transparency index (0–10)<br>Paying taxes (rank)<br>DTF score for paying taxes (0–100)<br>Payments (number per year)<br>Time (hours per year)<br>Total tax and contribution rate (% of profit) |
| Time (days)<br>Cost (% of warehouse value)<br>Building quality control index (0–15)<br>Getting electricity (rank)<br>DTF score for getting electricity (0–100)<br>Procedures (number)<br>Time (days)<br>Cost (% of income per capita)<br>Reliability of supply and transparency of tariffs index (0–8)<br>Registering property (rank)<br>DTF score for registering property (0–100)<br>Procedures (number)                | 110.5<br>0.6<br>10.0<br><b>23</b><br><b>87.46</b><br>4<br>66<br>11.4<br>7<br><b>11.4</b><br>7<br><b>14</b><br><b>87.26</b><br>1 |   | Ease of shareholder suits index (0–10)<br>Extent of shareholder rights index (0–10)<br>Extent of ownership and control index (0–10)<br>Extent of corporate transparency index (0–10)<br>Paying taxes (rank)<br>DTF score for paying taxes (0–100)<br>Payments (number per year)<br>Time (hours per year)<br>Total tax and contribution rate (% of profit) |

| t easi | er to do business X Change making it more diffici                                    |                    |
|--------|--|--------------------|
|        | GNI per capita (US\$)<br>Population  | 370<br>20,672,987  |
|        | Trading across borders (rank)  | 122                |
|        | DTF score for trading across borders (0–100)<br>Time to export                       | 63.61              |
|        | Documentary compliance (hours)<br>Border compliance (hours)<br>Cost to export        | 51<br>48           |
|        | Documentary compliance (US\$)<br>Border compliance (US\$)                            | 39<br>543          |
|        | Time to import<br>Documentary compliance (hours)<br>Border compliance (hours)        | 156<br>78          |
|        | Cost to import<br>Documentary compliance (US\$)<br>Border compliance (US\$)          | 282<br>462         |
|        | Enforcing contracts (rank)   | 137                |
|        | DTF score for enforcing contracts (0–100)<br>Time (days)                             | 48.70<br>430       |
|        | Cost (% of claim)<br>Quality of judicial processes index (0–18)                      | 430<br>52.6<br>5.5 |
|        | Resolving insolvency (rank)  | 112                |
|        | DTF score for resolving insolvency (0–100)<br>Time (years)                           | 39.19<br>5.0       |
|        | Cost (% of estate)   | 18.0               |
|        | Recovery rate (cents on the dollar)<br>Strength of insolvency framework index (0–16) | 20.6<br>9.0        |
|        | GNI per capita (US\$)  | 2,450              |
|        | Population   | 185,989,640        |
|        | Trading across borders (rank)<br>DTF score for trading across borders (0–100)        | 183<br>19.93       |
|        | Time to export<br>Documentary compliance (hours)                                     | 131.4              |
|        | Border compliance (hours)  | 135.4              |
|        | Cost to export<br>Documentary compliance (US\$)                                      | 250                |
|        | Border compliance (US\$)<br>Time to import   | 785.7              |
|        | Documentary compliance (hours)   | 172.7              |
|        | Border compliance (hours)<br>Cost to import  | 283.7              |
|        | Documentary compliance (US\$)<br>Border compliance (US\$)                            | 564.3<br>1,076.8   |
|        | Enforcing contracts (rank)   | 96<br>56.32        |
|        | DTF score for enforcing contracts (0–100)<br>Time (days)                             | 454                |
|        | Cost (% of claim)<br>Quality of judicial processes index (0–18)                      | 42.3<br>7.9        |
|        | Resolving insolvency (rank)<br>DTF score for resolving insolvency (0–100)            | 145<br>30.60       |
|        | Time (years)   | 2.0                |
|        | Cost (% of estate)<br>Recovery rate (cents on the dollar)                            | 22.0<br>27.8       |
|        | Strength of insolvency framework index (0–16)  | 5.0                |
|        | GNI per capita (US\$)  | 82,330             |
|        | Population   | 5,232,929          |
|        | Trading across borders (rank)<br>DTF score for trading across borders (0–100)        | 22<br>96.97        |
|        | Time to export<br>Documentary compliance (hours)                                     | 2                  |
|        | Border compliance (hours)  | 2                  |
|        | Cost to export<br>Documentary compliance (US\$)<br>Border compliance (US\$)          | 0<br>125           |
|        | Time to import<br>Documentary compliance (hours)<br>Border compliance (hours)        | 2                  |
|        | Cost to import   |                    |
|        | Documentary compliance (US\$)<br>Border compliance (US\$)                            | 0<br>125           |
|        | Enforcing contracts (rank)<br>DTF score for enforcing contracts (0–100)              | 8<br>75.71         |
|        | Time (days)  | 400                |
|        | Cost (% of claim)<br>Quality of judicial processes index (0–18)                      | 9.9<br>11.0        |
|        | Resolving insolvency (rank)  | 6                  |
|        | DTF score for resolving insolvency (0–100)<br>Time (years)                           | 85.94<br>0.9       |
|        | Cost (% of estate)<br>Recovery rate (cents on the dollar)                            | 1.0<br>93.1        |
|        | Strength of insolvency framework index (0–16)  | 11.5               |

Note: Most indicator sets refer to a case scenario in the largest business city of an economy, though for 11 economies the data are a population-weighted average for the two largest business cities. For some indicators a result of "no practice" may be recorded for an economy; see the data notes for more details. In starting a business, procedures (number), time (days) and cost (% of income per capita) are calculated as the average of both men and women. For the postfiling index, a result of "not applicable" may be recorded for an economy.

|   |                  |   | eform making it ea | sier to do business X Change making it more diff                                     |                     |
|---|------------------|---|--------------------|--|---------------------|
| OMAN<br>Ease of doing business rank (1–190)   | 71               | Middle East & North Africa<br>Overall distance to frontier (DTF) score (0–100)                | 67.20              | GNI per capita (US\$)<br>Population  | 15,871<br>4,424,762 |
| Starting a business (rank)  | 31               | Getting credit (rank)   | 133                | Trading across borders (rank)  | 72                  |
| DTF score for starting a business (0–100)<br>Procedures (number)                                    | 92.85<br>4.5     | DTF score for getting credit (0–100)<br>Strength of legal rights index (0–12)                 | 35.00<br>1         | DTF score for trading across borders (0–100)<br>Time to export                       | 79.39               |
| Time (days)   | 6.5              | Depth of credit information index (0-8)   | 6                  | Documentary compliance (hours)   | 7                   |
| Cost (% of income per capita)<br>Minimum capital (% of income per capita)                           | 4.0<br>0.0       | Credit bureau coverage (% of adults)<br>Credit registry coverage (% of adults)                | 0.0<br>26.7        | Border compliance (hours)<br>Cost to export  | 52                  |
|   | 60               | Proto stimu minorita incontant (and)  | 124                | Documentary compliance (US\$)  | 107                 |
| Dealing with construction permits (rank)<br>DTF score for dealing with construction permits (0–100) | 60<br>72.15      | Protecting minority investors (rank)<br>DTF score for protecting minority investors (0–100)   | 124<br>46.67       | Border compliance (US\$)<br>Time to import   | 261                 |
| Procedures (number)   | 14               | Extent of disclosure index (0–10)   | 8                  | Documentary compliance (hours)   | 7                   |
| Time (days)<br>Cost (% of warehouse value)  | 172<br>1.3       | Extent of director liability index (0–10)<br>Ease of shareholder suits index (0–10)           | 5<br>3             | Border compliance (hours)<br>Cost to import  | 70                  |
| Building quality control index (0-15)   | 11.0             | Extent of shareholder rights index (0-10)   | 4                  | Documentary compliance (US\$)  | 124                 |
| Getting electricity (rank)  | 61               | Extent of ownership and control index (0–10)<br>Extent of corporate transparency index (0–10) | 4<br>4             | Border compliance (US\$)   | 394                 |
| DTF score for getting electricity (0–100)   | 79.35            | Device a formal (see 1)   | 11                 | Enforcing contracts (rank)   | 67                  |
| Procedures (number)<br>Time (days)  | 6<br>62          | Paying taxes (rank)<br>DTF score for paying taxes (0–100)                                     | 11<br>90.60        | DTF score for enforcing contracts (0–100)<br>Time (days)                             | 60.02<br>598        |
| Cost (% of income per capita)   | 77.7             | Payments (number per year)  | 15                 | Cost (% of claim)  | 15.1                |
| Reliability of supply and transparency of tariffs index (0–8)                                       | 7                | Time (hours per year)<br>Total tax and contribution rate (% of profit)                        | 68<br>23.9         | Quality of judicial processes index (0–18)   | 6.5                 |
| Registering property (rank)   | 54               | Postfiling index (0–100)  | 85.32              | Resolving insolvency (rank)  | 98                  |
| DTF score for registering property (0–100)<br>Procedures (number)                                   | 73.62<br>2       |   |                    | DTF score for resolving insolvency (0–100)<br>Time (years)                           | 42.40<br>4.0        |
| Time (days)   | 16               |   |                    | Cost (% of estate)   | 3.5                 |
| Cost (% of property value)<br>Quality of land administration index (0–30)                           | 5.0<br>13.0      |   |                    | Recovery rate (cents on the dollar)<br>Strength of insolvency framework index (0–16) | 38.1<br>7.0         |
| PAKISTAN  | 15.0             | South Asia  |                    | GNI per capita (US\$)  | 1,510               |
| Ease of doing business rank (1–190)   | 147              | Overall distance to frontier (DTF) score (0–100)  | 51.65              | Population   | 193,203,476         |
| Starting a business (rank)  | 142              | Getting credit (rank)   | 105                | Trading across borders (rank)  | 171                 |
| DTF score for starting a business (0–100)<br>Procedures (number)                                    | 78.61<br>12      | DTF score for getting credit (0–100)<br>Strength of legal rights index (0–12)                 | 45.00<br>2         | DTF score for trading across borders (0–100)<br>Time to export                       | 41.94               |
| Time (days)   | 17.5             | Depth of credit information index (0–12)  | 7                  | Documentary compliance (hours)   | 55                  |
| Cost (% of income per capita)<br>Minimum capital (% of income per capita)                           | 7.6<br>0.0       | Credit bureau coverage (% of adults)<br>Credit registry coverage (% of adults)                | 6.7<br>9.9         | Border compliance (hours)<br>Cost to export  | 75                  |
| winning capital (% of income per capita)  | 0.0              | Credit registry coverage (% of addits)  | 9.9                | Documentary compliance (US\$)  | 257                 |
| Dealing with construction permits (rank)  |                  | <ul> <li>Protecting minority investors (rank)</li> </ul>                                      | 20                 | Border compliance (US\$)   | 406                 |
| DTF score for dealing with construction permits (0–100)<br>Procedures (number)                      | 59.72<br>15      | DTF score for protecting minority investors (0–100)<br>Extent of disclosure index (0–10)      | 71.67<br>6         | Time to import<br>Documentary compliance (hours)                                     | 143                 |
| Time (days)   | 262.1            | Extent of director liability index (0–10)   | 7                  | Border compliance (hours)  | 129.3               |
| Cost (% of warehouse value)<br>Building quality control index (0–15)                                | 6.6<br>12.0      | Ease of shareholder suits index (0–10)<br>Extent of shareholder rights index (0–10)           | 6<br>8             | Cost to import<br>Documentary compliance (US\$)                                      | 735                 |
|   | 467              | Extent of ownership and control index (0–10)  | 9                  | Border compliance (US\$)   | 936.6               |
| Getting electricity (rank)<br>DTF score for getting electricity (0–100)                             | 167<br>42.39     | Extent of corporate transparency index (0–10)   | 7                  | Enforcing contracts (rank)   | 156                 |
| Procedures (number)   | 5.4              | Paying taxes (rank)   | 172                | DTF score for enforcing contracts (0–100)  | 43.49               |
| Time (days)<br>Cost (% of income per capita)  | 180.7<br>1,663.7 | DTF score for paying taxes (0–100)<br>Payments (number per year)                              | 46.43<br>47        | Time (days)<br>Cost (% of claim)   | 1,071<br>20.5       |
| Reliability of supply and transparency of tariffs index (0-8)                                       | 0                | Time (hours per year)   | 311.5              | Quality of judicial processes index (0–18)   | 5.7                 |
| Registering property (rank)   | 170              | Total tax and contribution rate (% of profit)<br>Postfiling index (0–100)                     | 33.8<br>10.49      | Resolving insolvency (rank)  | 82                  |
| DTF score for registering property (0-100)  | 41.41            | ·   |                    | DTF score for resolving insolvency (0–100)   | 45.83               |
| Procedures (number)<br>Time (days)  | 7.7<br>154.8     |   |                    | Time (years)<br>Cost (% of estate)   | 2.6<br>4.0          |
| Cost (% of property value)  | 4.6              |   |                    | Recovery rate (cents on the dollar)  | 44.5                |
| Quality of land administration index (0–30)   | 7.6              |   |                    | Strength of insolvency framework index (0–16)  | 7.0                 |
| PALAU<br>Ease of doing business rank (1–190)  | 130              | East Asia & Pacific<br>Overall distance to frontier (DTF) score (0–100)                       | 55.58              | GNI per capita (US\$) Population   | 12,450<br>21,503    |
| <b>3</b> , <i>i</i>   |                  | . , . ,   |                    | · ·  |                     |
| Starting a business (rank)<br>DTF score for starting a business (0–100)                             | 124<br>81.96     | Getting credit (rank)<br>DTF score for getting credit (0–100)                                 | 90<br>50.00        | Trading across borders (rank)<br>DTF score for trading across borders (0–100)        | 133<br>60.98        |
| Procedures (number)   | 8                | Strength of legal rights index (0–12)   | 10                 | Time to export   |                     |
| Time (days)<br>Cost (% of income per capita)  | 28<br>2.9        | Depth of credit information index (0–8)<br>Credit bureau coverage (% of adults)               | 0<br>0.0           | Documentary compliance (hours)<br>Border compliance (hours)                          | 72<br>102           |
| Minimum capital (% of income per capita)  | 7.7              | Credit registry coverage (% of adults)  | 0.0                | Cost to export   |                     |
| Dealing with construction permits (rank)  | 85               | Protecting minority investors (rank)  | 177                | Documentary compliance (US\$)<br>Border compliance (US\$)                            | 100<br>505          |
| DTF score for dealing with construction permits (0–100)   | 68.38            | DTF score for protecting minority investors (0-100)   | 26.67              | Time to import   |                     |
| Procedures (number)<br>Time (davs)  | 19<br>72         | Extent of disclosure index (0–10)<br>Extent of director liability index (0–10)                | 0<br>0             | Documentary compliance (hours)<br>Border compliance (hours)                          | 96<br>84            |
| Cost (% of warehouse value)   | 0.8              | Ease of shareholder suits index (0-10)  | 7                  | Cost to import   |                     |
| Building quality control index (0–15)   | 7.0              | Extent of shareholder rights index (0–10)<br>Extent of ownership and control index (0–10)     | 5<br>2             | Documentary compliance (US\$)<br>Border compliance (US\$)                            | 100<br>605          |
| Getting electricity (rank)  | 140              | Extent of corporate transparency index (0–10)   | 2                  |  |                     |
| DTF score for getting electricity (0–100)<br>Procedures (number)                                    | 54.84<br>5       | <ul> <li>Paying taxes (rank)</li> </ul>   | 107                | Enforcing contracts (rank)<br>DTF score for enforcing contracts (0–100)              | 126<br>52.21        |
| Time (days)   | 125              | DTF score for paying taxes (0–100)  | 69.22              | Time (days)  | 810                 |
| Cost (% of income per capita)<br>Reliability of supply and transparency of tariffs index (0–8)      | 64.7<br>0        | Payments (number per year)<br>Time (hours per year)   | 11<br>52           | Cost (% of claim)<br>Quality of judicial processes index (0–18)                      | 35.3<br>9.5         |
|   |                  | Total tax and contribution rate (% of profit)   | 75.5               |  |                     |
| Registering property (rank)<br>DTF score for registering property (0–100)                           | 43<br>75.16      | Postfiling index (0–100)  | not applicable     | Resolving insolvency (rank)<br>DTF score for resolving insolvency (0–100)            | 166<br>16.38        |
| Procedures (number)   | 5                |   |                    | Time (years)   | 2.0                 |
| Time (days)   | 14               |   |                    | Cost (% of estate)<br>Recovery rate (cents on the dollar)                            | 22.5<br>30.4        |
| Cost (% of property value)  |                  |   |                    |  |                     |
| Cost (% of property value)<br>Quality of land administration index (0–30)                           | 0.2<br>12.5      |   |                    | Strength of insolvency framework index (0–16)  | 0.0                 |

✓ Reform making it easier to do business
★ Change making it more difficult to do business

| PANAMA       Lase of doing business rank (1-190)       79         Ease of doing business rank (1-190)       92.02       10         DIF score for starting a business (0-100)       92.02       10         Procedures (number)       5       5         Minimum capital (% of income per capita)       0.0       0         Dealing with construction permits (rank)       88       10         Procedures (number)       105       105       105         Cost (% of varehouse value)       2.5       105       105         Diff score for getting electricity (rank)       18       18       107         Procedures (number)       105       105       105       105         Cost (% of income per capita)       1.7.2       17       105       100       105       100       105       100       105       100 <t< th=""><th></th><th></th><th></th></t<>  |  |                               |                  |
|--|--|-------------------------------|------------------|
| DTF score for starting a business (0-100)         92.02         Freedures (number)         5           Time (days)         6         Cost (% of income per capita)         0.0           Minimum capital (% of income per capita)         0.0         0           Dealing with construction permits (cnk)         88         Froedures (number)         18           Time (days)         105         E         0         0           Cost (% of warehouse value)         2.5         E         E         E           Building quality control index (0-15)         9.0         E         E         E           Time (days)         35         C         E  |  | 79                            |                  |
| DTF score for dealing with construction permits (0-100)         68.16           Procedures (number)         18           Time (days)         105           Cost (% of warehouse value)         2.5           Building quality control index (0-15)         9.0           Getting electricity (ank)         18           DTF score for getting electricity (0-100)         89.77           Procedures (number)         5           Time (days)         33           Cost (% of income per capita)         17.2           Registering property (ank)         83           DTF score for registering property (0-100)         65.17           Procedures (number)         7           Time (days)         22.5           Cost (% of property value)         2.4           Quality of land administration index (0-30)         11.0           PAPLIA NEW GUINEA         24           Ease of doing business (rank)         129           DTF score for starting a business (0-100)         64.42           Procedures (number)         6           Time (days)         217           Cost (% of income per capita)         11.5           Minimum capital (% of income per capita)         117           DTF score for getting electricity (0-100)         65  | DTF score for starting a business (0–100)<br>Procedures (number)<br>Time (days)<br>Cost (% of income per capita)   | 92.02<br>5<br>6<br>5.7        |                  |
| Getting electricity (rank)18DTF score for getting electricity (0-100)89.77Procedures (number)5Time (days)35Cost (% of income per capita)17.2Registering property (rank)83DTF score for registering property (0-100)65.17Procedures (number)7Time (days)22.5Cost (% of property value)2.4Quality of land administration index (0-30)11.0PAPUA NEW CUINEA8Ease of doing business (rank)129DTF score for starting a business (0-100)81.04Procedures (number)6Starting a business (rank)119DTF score for starting a business (0-100)81.04Procedures (number)6Cost (% of income per capita)11.5Cost (% of income per capita)0.0DTF score for starting a business (rank)117Procedures (number)7Time (days)217Cost (% of warehouse value)1.2Building quality control index (0-15)10.0Editing electricity (rank)107DTF score for getting electricity (0-100)65.53Procedures (number)4Time (days)72Cost (% of income per capita)27.2FFBeilability of supply and transparency of tariffs index (0-8)7DTF score for getting electricity (0-100)65.53Procedures (number)7DTF score for registering property (0-100)7.52DTF score for regi  | DTF score for dealing with construction permits (0–100)<br>Procedures (number)<br>Time (days)<br>Cost (% of warehouse value)   | 68.16<br>18<br>105<br>2.5     |                  |
| Procedures (number)7Time (days)22.5Cost (% of property value)2.4Quality of land administration index (0–30)11.0PAPUA NEW GUINEAEase of doing business (rank)129DTF score for starting a business (0–100)81.04Procedures (number)6Time (days)41Cost (% of income per capita)11.5Minimum capital (% of income per capita)0.0DE score for dealing with construction permits (rank)117DF score for dealing with construction permits (rank)107DF score for dealing with construction permits (rank)107DF score for getting electricity (0–100)65.53Procedures (number)4Time (days)66Cost (% of income per capita)27.2Reliability of supply and transparency of tariffs index (0–8)0Time (days)72Cost (% of property value)5.2Quality of land administration index (0–30)4.5PARACUAYEase of doing business (rank)146DF score for starting a business (0–100)77.52PARACUAY20Ease of doing business (rank)72Cost (% of income per capita)39.9Cost (% of income per capita)39.9Ost (% of wareho  | DTF score for getting electricity (0–100)<br>Procedures (number)<br>Time (days)<br>Cost (% of income per capita)<br>Reliability of supply and transparency of tariffs index (0–8)<br>Registering property (rank) | 89.77<br>5<br>35<br>17.2<br>8 | F<br>F<br>T<br>T |
| Ease of doing business rank (1-190)         109         C           Starting a business (rank)         129         C           DIF score for starting a business (0-100)         81.04         C           Procedures (number)         6         5           Ime (days)         41         C           Cost (% of income per capita)         11.5         C           Minimum capital (% of income per capita)         0.0         C           Dealing with construction permits (rank)         117         F           Drocedures (number)         17         E           Forcedures (number)         17         E           Building quality control index (0-15)         10.0         E           Getting electricity (rank)         107         E           DIF score for getting electricity (0-100)         65.53         F           Procedures (number)         4         F         E           Cost (% of income per capita)         27.2         F         E           Registering property (rank)         122         D         T         F           DIF score for registering property (0-100)         53.38         F         F           Cost (% of property value)         7.2         C         G         G <td>Procedures (number)<br/>Time (days)<br/>Cost (% of property value)<br/>Quality of land administration index (0–30)</td> <td>7<br/>22.5<br/>2.4</td> <td></td> | Procedures (number)<br>Time (days)<br>Cost (% of property value)<br>Quality of land administration index (0–30)  | 7<br>22.5<br>2.4              |                  |
| DIF score for starting a business (0-100)81.04Procedures (number)6Starting (days)41Cost (% of income per capita)11.5Minimum capital (% of income per capita)0.0Dealing with construction permits (rank)117DIF score for dealing with construction permits (0-100)64.42Procedures (number)17Time (days)217Cost (% of warehouse value)1.2Building quality control index (0-15)10.0DIF score for getting electricity (0-100)65.53Procedures (number)4Time (days)66Cost (% of income per capita)27.2Reliability of supply and transparency of tariffs index (0-8)0DIF score for getistening property (0-100)55.38Procedures (number)4Time (days)66Cost (% of income per capita)27.2Registering property (rank)122DIF score for registering property (0-100)55.38Procedures (number)4Time (days)72Cost (% of property value)52Quality of land administration index (0-30)4.5PARACUAY108Ease of doing business rank (1-190)108Starting a business (rank)146DIF score for starting a business (0-100)7.52Time (days)35Cost (% of income per capita)39.9Minimum capital (% of income per capita)0.0DIF score for dealing with construction permits (rank)72DIF s   |  | 109                           |                  |
| DTF score for dealing with construction permits (0-100)         64.42           Procedures (number)         17           Time (days)         217           Cost (% of warehouse value)         1.2           Building quality control index (0-15)         10.0           Getting electricity (rank)         107           DTF score for getting electricity (0-100)         65.53           Procedures (number)         4           Time (days)         66           Cost (% of income per capita)         27.2           Reliability of supply and transparency of tariffs index (0-8)         0           TIF score for registering property (0-100)         53.38           Procedures (number)         4           Time (days)         72           Cost (% of property value)         5.2           Quality of land administration index (0-30)         4.5           PARAGUAY         L           Ease of doing business rank (1-190)         108           Starting a business (rank)         146           DTF score for starting a business (0-100)         77.52           Procedures (number)         7           Time (days)         35           Cost (% of income per capita)         39.9           Minimum capital (% of income per capita)   | DTF score for starting a business (0–100)<br>Procedures (number)<br>Time (days)<br>Cost (% of income per capita)   | 81.04<br>6<br>41<br>11.5      |                  |
| Getting electricity (rank)107DTF score for getting electricity (0–100)65.53Procedures (number)4Time (days)66Cost (% of income per capita)27.2Reliability of supply and transparency of tariffs index (0–8)0Trescere for registering property (rank)122DTF score for registering property (nank)122Procedures (number)4Time (days)72Cost (% of property value)5.2Quality of land administration index (0–30)4.5PARACUAY146Ease of doing business rank (1–190)108Starting a business (rank)146DTF score for starting a business (0–100)77.52Procedures (number)7Time (days)35Cost (% of income per capita)0.0DTF score for starting a business (0–100)77.52Procedures (number)7Time (days)35Cost (% of income per capita)0.0DTF score for dealing with construction permits (nank)72Procedures (number)14Time (days)121EEGetting electricity (rank)104DTF score for getting electricity (0–100)67.09Procedures (number)5Time (days)67Cost (% of income per capita)104DTF score for getting electricity (0–100)67.09Procedures (number)5Time (days)67Cost (% of income per capita)161.6Reliability of   | DTF score for dealing with construction permits (0–100)<br>Procedures (number)<br>Time (days)<br>Cost (% of warehouse value)   | 64.42<br>17<br>217<br>1.2     |                  |
| Registering property (rank)122DTF score for registering property (0–100)55.3.8Procedures (number)4Time (days)72Cost (% of property value)5.2Quality of land administration index (0–30)4.5PARACUAYEase of doing business rank (1–190)108Ease of doing business (rank)146DTF score for starting a business (0–100)77.52Procedures (number)7Time (days)35Cost (% of income per capita)39.9Oct (% of income per capita)0.0DTF score for dealing with construction permits (0–100)70.52Procedures (number)14EEGetting electricity (cank)121DTF score for dealing with construction permits (0–100)70.52DTF score for dealing with construction permits (0–100)70.52DTF score for dealing with construction permits (0–100)70.52DTF score for getting electricity (0–100)67.09Procedures (number)1.6EEGetting electricity (rank)104DTF score for registering property (rank)75FTime (days)67Cost (% of income per capita)161.6FERegistering property (rank)75DTF score for registering property (rank)75DTF score for registering property (no-100)66.12Procedures (number)6Time (days)46Cost (% of property value)1.8  | DTF score for getting electricity (0–100)<br>Procedures (number)<br>Time (days)<br>Cost (% of income per capita)   | 65.53<br>4<br>66<br>27.2      | F<br>F<br>T      |
| Ease of doing business rank (1–190)108Starting a business (rank)146DTF score for starting a business (0–100)77.52Procedures (number)7Time (days)35Cost (% of income per capita)39.9Cost (% of income per capita)0.0Dellag with construction permits (rank)72Procedures (number)14DTF score for dealing with construction permits (0–100)70.52Procedures (number)14Time (days)121Editing quality control index (0–15)8.0Building quality control index (0–15)8.0DTF score for getting electricity (0–100)67.09Procedures (number)5Time (days)104Editing electricity (rank)104DTF score for getting electricity (0–100)67.09Procedures (number)5Time (days)161.6Felability of supply and transparency of tariffs index (0–8)2PT Score for registering property (rank)75DTF score for registering property (no-100)66.12Procedures (number)6Time (days)46Cost (% of property value)1.8  | DTF score for registering property (0–100)<br>Procedures (number)<br>Time (days)<br>Cost (% of property value)<br>Quality of land administration index (0–30)  | 55.38<br>4<br>72<br>5.2       | F                |
| DTF score for starting a business (0–100)         77.52           Procedures (number)         7           Time (days)         35           Cost (% of income per capita)         39.9           Minimum capital (% of income per capita)         0.0           Dealing with construction permits (rank)         72           DTF score for dealing with construction permits (0–100)         70.52           Procedures (number)         14           Time (days)         121           Cost (% of warehouse value)         1.6           Building quality control index (0–15)         8.0           Getting electricity (rank)         104           DTF score for dealing with conservery of tariffs index (0–8)         2           Getting electricity (rank)         104           DTF score for registering property (rank)         67.09           Procedures (number)         5           Time (days)         67.09           Cost (% of income per capita)         161.6           Reliability of supply and transparency of tariffs index (0–8)         2           TIme (days)         75           DTF score for registering property (rank)         75           DTF score for registering property (and)         66.12           Procedures (number)         6  |  | 108                           |                  |
| DTF score for dealing with construction permits (0–100)         70.52           Procedures (number)         14           Time (days)         121           Cost (% of warehouse value)         1.6           Building quality control index (0–15)         8.0           Getting electricity (rank)         104           DTF score for getting electricity (0–100)         67.09           Procedures (number)         5           Time (days)         67           Cost (% of income per capita)         161.6           Reliability of supply and transparency of tariffs index (0–8)         2           TF score for registering property (rank)         75           DTF score for registering property (0–100)         66.12           Procedures (number)         6           Cost (% of property value)         1.8   | DTF score for starting a business (0–100)<br>Procedures (number)<br>Time (days)<br>Cost (% of income per capita)   | 77.52<br>7<br>35<br>39.9      | [<br>5<br>[<br>( |
| Getting electricity (rank)     104     E       DTF score for getting property (rank)     67.09       Procedures (number)     5     F       Time (days)     67     C       Cost (% of income per capita)     161.6     F       Reliability of supply and transparency of tariffs index (0–8)     2     T       Registering property (rank)     75     F       DTF score for registering property (0–100)     66.12     F       Procedures (number)     6     6       Cost (% of property value)     1.8     5   | DTF score for dealing with construction permits (0–100)<br>Procedures (number)<br>Time (days)<br>Cost (% of warehouse value)   | 70.52<br>14<br>121<br>1.6     |                  |
| Registering property (rank)         75         F           DTF score for registering property (0–100)         66.12           Procedures (number)         6           Time (days)         46           Cost (% of property value)         1.8  | DTF score for getting electricity (0–100)<br>Procedures (number)<br>Time (days)<br>Cost (% of income per capita)   | 67.09<br>5<br>67<br>161.6     | F<br>F<br>T      |
|  | DTF score for registering property (0–100)<br>Procedures (number)<br>Time (days)<br>Cost (% of property value)   | 66.12<br>6<br>46<br>1.8       |                  |

| ✓ Refo  | orm making it | easie |
|---|---------------|-------|
| Latin America & Caribbean<br>Overall distance to frontier (DTF) score (0–100)             | 65.27         |       |
|   |               |       |
| Getting credit (rank)<br>DTF score for getting credit (0–100)                             | 29<br>75.00   |       |
| Strength of legal rights index (0–12)<br>Depth of credit information index (0–8)          | 7<br>8        |       |
| Credit bureau coverage (% of adults)  | 66.8          |       |
| Credit registry coverage (% of adults)  | 0.0           |       |
| Protecting minority investors (rank)  | 96            |       |
| DTF score for protecting minority investors (0–100)<br>Extent of disclosure index (0–10)  | 51.67<br>4    |       |
| Extent of director liability index (0-10)   | 4             |       |
| Ease of shareholder suits index (0–10)<br>Extent of shareholder rights index (0–10)       | 8<br>8        |       |
| Extent of ownership and control index (0-10)  | 1             |       |
| Extent of corporate transparency index (0–10)   | 6             |       |
| Paying taxes (rank)   | 180           |       |
| DTF score for paying taxes (0–100)<br>Payments (number per year)                          | 39.66<br>52   |       |
| Time (hours per year)   | 417           |       |
| Total tax and contribution rate (% of profit)<br>Postfiling index (0–100)                 | 37.2<br>12.84 | ~     |
|   | 12.04         |       |
|   |               |       |
|   |               |       |
|   |               |       |
| East Asia & Pacific   | 50.04         |       |
| Overall distance to frontier (DTF) score (0–100)  | 59.04         |       |
| Getting credit (rank)<br>DTF score for getting credit (0–100)                             | 42<br>70.00   |       |
| Strength of legal rights index (0–12)   | 9             |       |
| Depth of credit information index (0–8)<br>Credit bureau coverage (% of adults)           | 5<br>7.0      |       |
| Credit registry coverage (% of adults)  | 0.0           |       |
| Protecting minority investors (rank)  | 89            |       |
| DTF score for protecting minority investors (0-100)                                       | 53.33         |       |
| Extent of disclosure index (0–10)<br>Extent of director liability index (0–10)            | 5             |       |
| Ease of shareholder suits index (0–10)  | 9             |       |
| Extent of shareholder rights index (0–10)<br>Extent of ownership and control index (0–10) | 8<br>2        |       |
| Extent of corporate transparency index (0–10)   | 3             |       |
| Paying taxes (rank)   | 91            |       |
| DTF score for paying taxes (0–100)  | 71.71         |       |
| Payments (number per year)<br>Time (hours per year)                                       | 32<br>199     |       |
| Total tax and contribution rate (% of profit)   | 39.3          |       |
| Postfiling index (0–100)  | 77.12         |       |
|   |               |       |
|   |               |       |
|   |               |       |
| Latin America & Caribbean   |               |       |
| Overall distance to frontier (DTF) score (0–100)  | 59.18         |       |
| Getting credit (rank)<br>DTF score for getting credit (0–100)                             | 122<br>40.00  |       |
| Strength of legal rights index (0–12)   | 1             |       |
| Depth of credit information index (0–8)<br>Credit bureau coverage (% of adults)           | 7<br>44.6     |       |
| Credit registry coverage (% of adults)  | 25.4          |       |
| Protecting minority investors (rank)  | 138           |       |
| DTF score for protecting minority investors (0-100)                                       | 41.67         |       |
| Extent of disclosure index (0–10)<br>Extent of director liability index (0–10)            | 6<br>5        |       |
| Ease of shareholder suits index (0–10)  | 6             |       |
| Extent of shareholder rights index (0–10)<br>Extent of ownership and control index (0–10) | 3             |       |
| Extent of corporate transparency index (0–10)   | 2             |       |
| Paying taxes (rank)   | 127           |       |
| DTF score for paying taxes (0-100)  | 63.73         |       |
| Payments (number per year)<br>Time (hours per year)                                       | 20<br>378     |       |
| Total tax and contribution rate (% of profit)   | 378           |       |
|   |               |       |
| Postfiling index (0–100)  | 46.56         |       |

| sie | r to do business X Change making it more difficult                                   |                     |
|-----|--|---------------------|
|     | GNI per capita (US\$) Population   | 12,140<br>4,034,119 |
|     | Trading across borders (rank)  | 54                  |
|     | DTF score for trading across borders (0–100)<br>Time to export                       | 85.47               |
|     | Documentary compliance (hours)<br>Border compliance (hours)                          | 6<br>24             |
|     | Cost to export<br>Documentary compliance (US\$)                                      | 60                  |
|     | Border compliance (US\$)<br>Time to import   | 270                 |
|     | Documentary compliance (hours)   | 6                   |
|     | Border compliance (hours)<br>Cost to import  | 24                  |
|     | Documentary compliance (US\$)<br>Border compliance (US\$)                            | 50<br>490           |
|     | Enforcing contracts (rank)   | 148                 |
|     | DTF score for enforcing contracts (0–100)<br>Time (days)                             | 46.19<br>790        |
|     | Cost (% of claim)<br>Quality of judicial processes index (0–18)                      | 38.0<br>6.5         |
| /   | Resolving insolvency (rank)  | 107                 |
|     | DTF score for resolving insolvency (0-100)   | 39.59               |
|     | Time (years)<br>Cost (% of estate)   | 2.5<br>25.0         |
|     | Recovery rate (cents on the dollar)<br>Strength of insolvency framework index (0–16) | 27.1<br>8.0         |
|     | GNI per capita (US\$)  | 2,528               |
|     | Population Trading across borders (rank)   | 8,084,991           |
|     | DTF score for trading across borders (0-100)   | 137<br>60.47        |
|     | Time to export<br>Documentary compliance (hours)                                     | 96                  |
|     | Border compliance (hours)<br>Cost to export  | 42                  |
|     | Documentary compliance (US\$)  | 75                  |
|     | Border compliance (US\$)<br>Time to import   | 660                 |
|     | Documentary compliance (hours)<br>Border compliance (hours)                          | 120<br>72           |
|     | Cost to import   |                     |
|     | Documentary compliance (US\$)<br>Border compliance (US\$)                            | 85<br>790           |
|     | Enforcing contracts (rank)<br>DTF score for enforcing contracts (0–100)              | 171<br>36.21        |
|     | Time (days)  | 591                 |
|     | Cost (% of claim)<br>Quality of judicial processes index (0–18)                      | 110.3<br>8.5        |
|     | Resolving insolvency (rank)  | 141                 |
|     | DTF score for resolving insolvency (0–100)<br>Time (years)                           | 32.31<br>3.0        |
|     | Cost (% of estate)<br>Recovery rate (cents on the dollar)                            | 23.0<br>25.2        |
|     | Strength of insolvency framework index (0–16)  | 6.0                 |
|     | GNI per capita (US\$)<br>Population  | 4,070<br>6,725,308  |
|     | Trading across borders (rank)  | 120                 |
|     | DTF score for trading across borders (0–100)<br>Time to export                       | 64.03               |
|     | Documentary compliance (hours)   | 24                  |
|     | Border compliance (hours)<br>Cost to export  | 120                 |
|     | Documentary compliance (US\$)<br>Border compliance (US\$)                            | 120<br>815          |
|     | Time to import<br>Documentary compliance (hours)                                     | 36                  |
|     | Border compliance (hours)  | 48                  |
|     | Cost to import<br>Documentary compliance (US\$)<br>Border compliance (US\$)          | 135<br>500          |
|     | Enforcing contracts (rank)   | 70                  |
|     | DTF score for enforcing contracts (0–100)  | 59.77               |
|     | Time (days)<br>Cost (% of claim)   | 606<br>30.0         |
|     | Quality of judicial processes index (0-18)   | 9.5                 |
|     | Resolving insolvency (rank)  | 100                 |
|     | DTF score for resolving insolvency (0–100)<br>Time (years)                           | 41.32<br>3.9        |
|     | Cost (% of estate)<br>Recovery rate (cents on the dollar)                            | 9.0<br>21.6         |
|     | Strength of insolvency framework index (0-16)  | 9.5                 |

| PERU<br>Ease of doing business rank (1–190)   | 58   | Lati<br>Over  |
|---|--|---|
| Starting a business (rank)  | 114  | Gett  |
| DTF score for starting a business (0–100)<br>Procedures (number)  | 83.39<br>7   | DTF s<br>Stren  |
| Time (days)   | 26.5   | Dept  |
| Cost (% of income per capita)<br>Minimum capital (% of income per capita)   | 10.0<br>0.0  | Credi<br>Credi  |
| Dealing with construction permits (rank)  | 61   | Prot  |
| DTF score for dealing with construction permits (0–100)<br>Procedures (number)  | 71.90<br>15  | DTF s   |
| Time (days)<br>Cost (% of warehouse value)  | 188<br>1.1   | Exter<br>Ease   |
| Building quality control index (0–15)   | 12.0   | Exter   |
| Getting electricity (rank)  | 63<br>79.01  | Exter<br>Exter  |
| DTF score for getting electricity (0–100)<br>Procedures (number)  | 5  | Payin   |
| Time (days)<br>Cost (% of income per capita)  | 67<br>349.6  | DTF s<br>Paym   |
| Reliability of supply and transparency of tariffs index (0–8)   | 6  | Time<br>Total   |
| Registering property (rank)<br>DTF score for registering property (0–100)   | 44<br>74.90  | Postf   |
| Procedures (number)   | 5  |   |
| Time (days)<br>Cost (% of property value)   | 7.5<br>3.3   |   |
| Quality of land administration index (0–30)   | 17.5   | Fact  |
| PHILIPPINES<br>Ease of doing business rank (1–190)  | 113  | East<br>Over  |
| Starting a business (rank)  | 173<br>68.88   | Gett<br>DTF s   |
| DTF score for starting a business (0–100)<br>Procedures (number)  | 16   | Stren   |
| Time (days)<br>Cost (% of income per capita)  | 28<br>15.8   | Deptl<br>Credi  |
| Minimum capital (% of income per capita)  | 3.0  | Credi   |
| Dealing with construction permits (rank)<br>DTF score for dealing with construction permits (0–100)   | 101<br>66.84   | Prote   |
| Procedures (number)   | 23   | Exter   |
| Time (days)<br>Cost (% of warehouse value)  | 122<br>2.6   | Exter<br>Ease   |
| Building quality control index (0–15)   | 12.0   | Exter   |
| Getting electricity (rank)<br>DTF score for getting electricity (0–100)   | 31<br>84.31  | Exter   |
| Procedures (number)   | 4  | Paying |
| Time (days)<br>Cost (% of income per capita)  | 37<br>25.3   | DTF s<br>Paym   |
| Reliability of supply and transparency of tariffs index (0-8)   | 5  | Time<br>Total   |
| Registering property (rank)<br>DTF score for registering property (0–100)   | 114<br>57.55   | Postf   |
| Procedures (number)   | 9  |   |
| Time (days)<br>Cost (% of property value)   | 35<br>4.3  |   |
| Quality of land administration index (0-30)   | 12.5   | -050  |
| POLAND<br>Ease of doing business rank (1–190)   | 27   | OEC   |
| Starting a business (rank)<br>DTF score for starting a business (0–100)   | 120<br>82.78   | Gett<br>DTF s   |
| Procedures (number)   | 5  | Stren   |
| Time (days)<br>Cost (% of income per capita)  | 37<br>12.0   | Deptl<br>Credi  |
| Minimum capital (% of income per capita)  | 10.7   | Credi   |
| Dealing with construction permits (rank)<br>DTF score for dealing with construction permits (0–100)   | 41<br>75.16  | Prote   |
| Procedures (number)   | 12   | Exter   |
| Time (days)   | 153<br>0.3   | Exter<br>Ease   |
|   | 10.0   | Exter   |
| Cost (% of warehouse value)<br>Building quality control index (0–15)  |  |   |
| Cost (% of warehouse value)<br>Building quality control index (0–15)<br>Getting electricity (rank)  | 54   | Exter   |
| Cost (% of warehouse value)<br>Building quality control index (0–15)<br>Getting electricity (rank)<br>DTF score for getting electricity (0–100)<br>Procedures (number)  | 54<br>81.35<br>4   | Exter<br>Payir  |
| Cost (% of warehouse value)<br>Building quality control index (0–15)<br>Getting electricity (rank)<br>DTF score for getting electricity (0–100)   | 54<br>81.35  | Exter   |
| Cost (% of warehouse value)<br>Building quality control index (0–15)<br>Getting electricity (rank)<br>DTF score for getting electricity (0–100)<br>Procedures (number)<br>Time (days)   | 54<br>81.35<br>4<br>122                                  | Payin<br>DTF s<br>Paym<br>Time  |
| Cost (% of warehouse value)<br>Building quality control index (0–15)<br>Getting electricity (rank)<br>DTF score for getting electricity (0–100)<br>Procedures (number)<br>Time (days)<br>Cost (% of income per capita)<br>Reliability of supply and transparency of tariffs index (0–8)<br>Registering property (rank)  | 54<br>81.35<br>4<br>122<br>18.6<br>7<br>38               | Payin<br>DTF s<br>Paym  |
| Cost (% of warehouse value)<br>Building quality control index (0–15)<br>Getting electricity (rank)<br>DTF score for getting electricity (0–100)<br>Procedures (number)<br>Time (days)<br>Cost (% of income per capita)<br>Reliability of supply and transparency of tariffs index (0–8)<br>Registering property (rank)<br>DTF score for registering property (0–100)<br>Procedures (number) | 54<br>81.35<br>4<br>122<br>18.6<br>7<br>38<br>76.49<br>6 | Exter<br>Payii<br>DTF s<br>Paym<br>Time<br>Total  |
| Cost (% of warehouse value)<br>Building quality control index (0–15)<br>Getting electricity (rank)<br>DTF score for getting electricity (0–100)<br>Procedures (number)<br>Time (days)<br>Cost (% of income per capita)<br>Reliability of supply and transparency of tariffs index (0–8)<br>Registering property (rank)<br>DTF score for registering property (0–100)                        | 54<br>81.35<br>4<br>122<br>18.6<br>7<br>38<br>76.49      | Exter<br>Payii<br>DTF s<br>Paym<br>Time<br>Total  |

| Registering property (rank)                 |
|---|
| DTF score for registering property (0-100)  |
| Procedures (number)                         |
| Time (days)                                 |
| Cost (% of property value)                  |
| Quality of land administration index (0-30) |
|   |

|   |  | n making it ea  | sier to do business   |
|---|--|---|---|
|   | Latin America & Caribbean<br>Overall distance to frontier (DTF) score (0–100)  | 69.45   | GNI per capit<br>Population   |
|   | Getting credit (rank)  | 20  | Trading across  |
|   | DTF score for getting credit (0-100)   | 80.00   | DTF score for tra   |
|   | Strength of legal rights index (0–12)  | 8   | Time to export  |
|   | Depth of credit information index (0–8)<br>Credit bureau coverage (% of adults)  | 8<br>100.0  | Documentary co<br>Border complian   |
|   | Credit registry coverage (% of adults)   | 37.4  | Cost to export  |
|   |  |   | Documentary co  |
|   | Protecting minority investors (rank)   | 51<br>61.67   | Border complian   |
|   | DTF score for protecting minority investors (0–100)<br>Extent of disclosure index (0–10)   | 9   | Time to import<br>Documentary co  |
|   | Extent of director liability index (0-10)  | 6   | Border complian   |
|   | Ease of shareholder suits index (0–10)   | 6   | Cost to import  |
|   | Extent of shareholder rights index (0–10)<br>Extent of ownership and control index (0–10)  | 8<br>3  | Documentary co<br>Border complian   |
|   | Extent of corporate transparency index (0–10)  | 5   |   |
|   | Paying taxes (rank)  | 121   | Enforcing cont<br>DTF score for ent   |
|   | DTF score for paying taxes (0-100)   | 65.81   | Time (days)   |
|   | Payments (number per year)   | 9   | Cost (% of claim  |
|   | Time (hours per year)<br>Total tax and contribution rate (% of profit)   | 260<br>35.6   | Quality of judicia  |
|   | Postfiling index (0–100)   | 19.24   | Resolving inso  |
|   |  |   | DTF score for res   |
|   |  |   | Time (years)  |
|   |  |   | Cost (% of estate<br>Recovery rate (ce  |
|   |  |   | Strength of insol   |
|   | East Asia & Pacific  |   | GNI per capit   |
|   | Overall distance to frontier (DTF) score (0–100)   | 58.74   | Population  |
|   | Getting credit (rank)  | 142   | Trading across  |
|   | DTF score for getting credit (0–100)<br>Strength of legal rights index (0–12)  | 30.00   | DTF score for tra<br>Time to export   |
|   | Depth of credit information index (0–8)  | 5   | Documentary co  |
|   | Credit bureau coverage (% of adults)   | 8.0   | Border complian   |
|   | Credit registry coverage (% of adults)   | 0.0   | Cost to export<br>Documentary co  |
|   | Protecting minority investors (rank)   | 146   | Border complian   |
|   | DTF score for protecting minority investors (0-100)  | 40.00   | Time to import  |
|   | Extent of disclosure index (0–10)<br>Extent of director liability index (0–10)   | 2   | Documentary con<br>Border complian  |
|   | Ease of shareholder suits index (0–10)   | 5   | Border complian<br>Cost to import   |
|   | Extent of shareholder rights index (0–10)  | 0   | Documentary co  |
|   | Extent of ownership and control index (0–10)   | 5<br>7  | Border complian   |
|   | Extent of corporate transparency index (0–10)  | 1   | Enforcing cont  |
| r | Paying taxes (rank)  | 105   | DTF score for ent   |
|   | DTF score for paying taxes (0–100)   | 69.27   | Time (days)   |
|   | Payments (number per year)<br>Time (hours per year)  | 20<br>182   | Cost (% of claim<br>Quality of judicia  |
|   | Total tax and contribution rate (% of profit)  | 42.9  | Quality of Judicia  |
|   | Postfiling index (0–100)   | 50.00   | Resolving inso  |
|   |  |   | DTF score for res<br>Time (years)   |
|   |  |   | Cost (% of estat  |
|   |  |   | Recovery rate (ce   |
|   |  |   | Strength of insol   |
|   | OECD high income   |   | GNI per capit   |
|   | Overall distance to frontier (DTF) score (U-100)   | 77.30   | Population  |
|   | Overall distance to frontier (DTF) score (0–100)   |   | Population<br>Trading across  |
|   | Getting credit (rank)<br>DTF score for getting credit (0–100)  | <b>77.30</b><br>29<br><b>75.00</b>  | Trading across  |
|   | Getting credit (rank)<br>DTF score for getting credit (0–100)<br>Strength of legal rights index (0–12)   | 29<br>75.00<br>7  | Trading across<br>DTF score for tra<br>Time to export   |
|   | Getting credit (rank)<br>DTF score for getting credit (0–100)<br>Strength of legal rights index (0–12)<br>Depth of credit information index (0–8)  | 29<br>75.00<br>7<br>8   | Trading across<br>DTF score for tra<br>Time to export<br>Documentary con  |
|   | Getting credit (rank)<br>DTF score for getting credit (0–100)<br>Strength of legal rights index (0–12)   | 29<br>75.00<br>7  | Trading across<br>DTF score for tra<br>Time to export   |
|   | Getting credit (rank)<br>DTF score for getting credit (0–100)<br>Strength of legal rights index (0–12)<br>Depth of credit information index (0–8)<br>Credit bureau coverage (% of adults)<br>Credit registry coverage (% of adults)  | 29<br>75.00<br>7<br>8<br>85.7<br>0.0  | Trading across<br>DTF score for tra<br>Time to export<br>Documentary con<br>Border complian<br>Cost to export<br>Documentary con  |
|   | Getting credit (rank)         DTF score for getting credit (0–100)         Strength of legal rights index (0–12)         Depth of credit information index (0–8)         Credit bureau coverage (% of adults)         Credit registry coverage (% of adults)         Protecting minority investors (rank)  | 29<br>75.00<br>7<br>8<br>85.7<br>0.0<br>51  | Trading across<br>DTF score for tra<br>Time to export<br>Documentary cou<br>Border complian<br>Cost to export<br>Documentary cou<br>Border complian   |
|   | Getting credit (rank)<br>DTF score for getting credit (0–100)<br>Strength of legal rights index (0–12)<br>Depth of credit information index (0–8)<br>Credit bureau coverage (% of adults)<br>Credit registry coverage (% of adults)  | 29<br>75.00<br>7<br>8<br>85.7<br>0.0  | Trading across<br>DTF score for tra<br>Time to export<br>Documentary col<br>Border complian<br>Cost to export<br>Documentary con<br>Border complian<br>Time to import   |
|   | Getting credit (rank)           DTF score for getting credit (0–100)           Strength of legal rights index (0–12)           Depth of credit information index (0–8)           Credit bureau coverage (% of adults)           Credit registry coverage (% of adults)           Protecting minority investors (rank)           DTF score for protecting minority investors (0–100)           Extent of director liability index (0–10)  | 29<br>75.00<br>7<br>8<br>85.7<br>0.0<br>51<br>61.67<br>7<br>2                     | Trading across<br>DTF score for tra<br>Time to export<br>Documentary con<br>Border complian<br>Cost to export<br>Documentary con<br>Border complian<br>Time to import<br>Documentary con<br>Border complian   |
|   | Getting credit (rank)       DTF score for getting credit (0–100)       Strength of legal rights index (0–12)       Depth of credit information index (0–8)       Credit bureau coverage (% of adults)       Credit registry coverage (% of adults)       Protecting minority investors (rank)       DTF score for protecting minority investors (0–100)       Extent of disclosure index (0–10)       Extent of director liability index (0–10)       Ease of shareholder suits index (0–10)   | 29<br>75.00<br>7<br>8<br>85.7<br>0.0<br>51<br>61.67<br>7<br>2<br>9                | Trading across<br>DTF score for tra<br>Time to export<br>Documentary con<br>Border complian<br>Cost to export<br>Documentary con<br>Border complian<br>Time to import<br>Documentary con<br>Border complian<br>Cost to import                                       |
|   | Getting credit (rank)         DTF score for getting credit (0–100)         Strength of legal rights index (0–12)         Depth of credit information index (0–8)         Credit bureau coverage (% of adults)         Credit tregistry coverage (% of adults)         Protecting minority investors (rank)         DTF score for protecting minority investors (0–100)         Extent of disclosure index (0–10)         Extent of director liability index (0–10)         Extent of shareholder rights index (0–10)         Extent of shareholder rights index (0–10)   | 29<br>75.00<br>7<br>8<br>85.7<br>0.0<br>51<br>61.67<br>7<br>2<br>9<br>6           | Trading across<br>DTF score for tra<br>Time to export<br>Documentary con<br>Border complian<br>Cost to export<br>Documentary con<br>Border complian<br>Time to import<br>Documentary con<br>Border complian<br>Cost to import<br>Documentary con                    |
|   | Getting credit (rank)       DTF score for getting credit (0–100)       Strength of legal rights index (0–12)       Depth of credit information index (0–8)       Credit bureau coverage (% of adults)       Credit registry coverage (% of adults)       Protecting minority investors (rank)       DTF score for protecting minority investors (0–100)       Extent of disclosure index (0–10)       Extent of director liability index (0–10)       Ease of shareholder suits index (0–10)   | 29<br>75.00<br>7<br>8<br>85.7<br>0.0<br>51<br>61.67<br>7<br>2<br>9                | Trading across<br>DTF score for tra<br>Time to export<br>Documentary con<br>Border complian<br>Cost to export<br>Documentary con<br>Border complian<br>Time to import<br>Documentary con<br>Border complian<br>Cost to import<br>Documentary con                    |
|   | Getting credit (rank)         DTF score for getting credit (0–100)         Strength of legal rights index (0–12)         Depth of credit information index (0–8)         Credit bureau coverage (% of adults)         Credit tregistry coverage (% of adults)         Protecting minority investors (rank)         DTF score for protecting minority investors (0–100)         Extent of disclosure index (0–10)         Ease of shareholder suits index (0–10)         Extent of shareholder rights index (0–10)         Extent of ownership and control index (0–10)         Extent of corporate transparency index (0–10) | 29<br>75.00<br>7<br>8<br>85.7<br>0.0<br>51<br>61.67<br>7<br>2<br>9<br>6<br>5<br>8 | Trading across<br>DTF score for tra<br>Time to export<br>Documentary con<br>Border complian<br>Cost to export<br>Documentary con<br>Border complian<br>Time to import<br>Documentary con<br>Border complian<br>Cost to import<br>Documentary con<br>Border complian |
|   | Getting credit (rank)           DTF score for getting credit (0–100)           Strength of legal rights index (0–12)           Depth of credit information index (0–8)           Credit burgau coverage (% of adults)           Credit registry coverage (% of adults)           Protecting minority investors (rank)           DTF score for protecting minority investors (0–100)           Extent of director liability index (0–10)           Extent of shareholder suits index (0–10)           Extent of shareholder rights index (0–10)           Extent of shareholder suits index (0–10)                            | 29<br>75.00<br>7<br>8<br>85.7<br>0.0<br>51<br>61.67<br>7<br>2<br>9<br>6<br>5      | Trading across<br>DTF score for tra<br>Time to export<br>Documentary con<br>Border complian<br>Cost to export<br>Documentary con<br>Border complian<br>Time to import<br>Documentary con<br>Border complian<br>Cost to import<br>Documentary con                    |

| ent of shareholder rights index (0–10)     | 6     |
|--|-------|
| ent of ownership and control index (0–10)  | 5     |
| ent of corporate transparency index (0-10) | 8     |
|  |       |
| ying taxes (rank)                          | 51    |
| F score for paying taxes (0–100)           | 79.42 |
| rments (number per year)                   | 7     |
| ie (hours per year)                        | 260   |
| al tax and contribution rate (% of profit) | 40.5  |
| tfiling index (0–100)                      | 77.36 |
|  |       |

| Population   | 31,773,839  |
|--|-------------|
| Trading across borders (rank)                            | 92          |
| DTF score for trading across borders (0–100)             | 71.45       |
| Time to export   |             |
| Documentary compliance (hours)                           | 48          |
| Border compliance (hours)                                | 48          |
| Cost to export   |             |
| Documentary compliance (US\$)                            | 50          |
| Border compliance (US\$)                                 | 460         |
| Time to import<br>Documentary compliance (hours)         | 72          |
| Border compliance (hours)                                | 72          |
| Cost to import   | ,2          |
| Documentary compliance (US\$)                            | 80          |
| Border compliance (US\$)                                 | 583         |
|  | 63          |
| Enforcing contracts (rank)                               | 63<br>60,70 |
| DTF score for enforcing contracts (0–100)<br>Time (days) | 426         |
| Cost (% of claim)  | 35.7        |
| Quality of judicial processes index (0–18)               | 8.5         |
| Quality of Judicial processes mack (or 10)               | 0.5         |
| Resolving insolvency (rank)                              | 84          |
| DTF score for resolving insolvency (0-100)               | 45.69       |
| Time (years)   | 3.1         |
| Cost (% of estate)                                       | 7.0         |
| Recovery rate (cents on the dollar)                      | 29.7        |
| Strength of insolvency framework index (0–16)            | 9.5         |
| GNI per capita (US\$)                                    | 3,580       |

GNI per capita (US\$)

X Change making it more difficult to do business

5,950

| GNI per capita (US\$)                         | 3,580        |
|---|--------------|
| Population                                    | 103,320,222  |
| Trading across borders (rank)                 | 99           |
| DTF score for trading across borders (0-100)  | 69.39        |
| Time to export                                |              |
| Documentary compliance (hours)                | 72           |
| Border compliance (hours)                     | 42           |
| Cost to export                                | 53           |
| Documentary compliance (US\$)                 | 53           |
| Border compliance (US\$)<br>Time to import    | 456          |
| Documentary compliance (hours)                | 96           |
| Border compliance (hours)                     | 72           |
| Cost to import                                |              |
| Documentary compliance (US\$)                 | 50           |
| Border compliance (US\$)                      | 580          |
|   |              |
| Enforcing contracts (rank)                    | 149          |
| DTF score for enforcing contracts (0–100)     | 45.96<br>962 |
| Time (days)<br>Cost (% of claim)              | 962<br>31.0  |
| Quality of judicial processes index (0–18)    | 7.5          |
| Quality of Judicial processes mack (or 10)    | 7.5          |
| Resolving insolvency (rank)                   | 59           |
| DTF score for resolving insolvency (0–100)    | 55.22        |
| Time (years)                                  | 2.7          |
| Cost (% of estate)                            | 32.0         |
| Recovery rate (cents on the dollar)           | 21.3         |
| Strength of insolvency framework index (0–16) | 14.0         |
| GNI per capita (US\$)                         | 12,680       |

| Givi per capita (03\$)                        | 12,000     |
|---|------------|
| Population                                    | 37,948,016 |
|   |            |
| Trading across borders (rank)                 | 1          |
| DTF score for trading across borders (0–100)  | 100.00     |
| Time to export                                |            |
| Documentary compliance (hours)                | 1          |
| Border compliance (hours)                     | 0          |
| Cost to export                                |            |
| Documentary compliance (US\$)                 | 0          |
| Border compliance (US\$)                      | 0          |
| Time to import                                |            |
| Documentary compliance (hours)                | 1          |
| Border compliance (hours)                     | 0          |
| Cost to import                                |            |
| Documentary compliance (US\$)                 | 0          |
| Border compliance (US\$)                      | 0          |
|   |            |
| Enforcing contracts (rank)                    | 55         |
| DTF score for enforcing contracts (0–100)     | 63.44      |
| Time (days)                                   | 685        |
| Cost (% of claim)                             | 19.4       |
| Quality of judicial processes index (0–18)    | 10.5       |
|   |            |
| Resolving insolvency (rank)                   | 22         |
| DTF score for resolving insolvency (0-100)    | 77.71      |
| Time (years)                                  | 3.0        |
| Cost (% of estate)                            | 15.0       |
| Recovery rate (cents on the dollar)           | 63.1       |
| Strength of insolvency framework index (0–16) | 14.0       |

✓ Reform making it eas

| PORTUGAL<br>Ease of doing business rank (1–190)   | 29           | C<br>0   |
|---|--------------|----------|
| Starting a business (rank)  | 48           | G        |
| DTF score for starting a business (0–100)<br>Procedures (number)                                    | 91.26<br>6   | D        |
| Time (days)<br>Cost (% of income per capita)  | 5<br>2.1     | D        |
| Minimum capital (% of income per capita)  | 0.0          | C        |
| Dealing with construction permits (rank)  | 32           | P        |
| DTF score for dealing with construction permits (0–100)<br>Procedures (number)                      | 76.52<br>14  | D<br>E:  |
| Time (days)<br>Cost (% of warehouse value)  | 113<br>1.2   | E:<br>E: |
| Building quality control index (0–15)   | 11.0         | E:<br>E: |
| Getting electricity (rank)<br>DTF score for getting electricity (0–100)                             | 58<br>80,18  | E        |
| Procedures (number)<br>Time (days)  | 7            | P        |
| Cost (% of income per capita)   | 36.0         | Pa       |
| Reliability of supply and transparency of tariffs index (0–8)                                       | 8            | Ti<br>To |
| Registering property (rank)<br>DTF score for registering property (0–100)                           | 28<br>80.26  | P        |
| Procedures (number)<br>Time (days)  | 1            |          |
| Cost (% of property value)<br>Quality of land administration index (0–30)                           | 7.3<br>21.0  |          |
| PUERTO RICO (U.S.)  | 21.0         | L        |
| Ease of doing business rank (1–190)   | 64           | 0        |
| Starting a business (rank)<br>DTF score for starting a business (0–100)                             | 47<br>91.29  | G        |
| Procedures (number)<br>Time (days)  | 6<br>5.5     | St<br>D  |
| Cost (% of income per capita)   | 0.8          | C        |
| Minimum capital (% of income per capita)  | 0.0          | C        |
| Dealing with construction permits (rank)<br>DTF score for dealing with construction permits (0–100) | 138<br>60.17 | P        |
| Procedures (number)<br>Time (days)  | 22<br>165    | E:<br>E: |
| Cost (% of warehouse value)   | 6.3<br>12.0  | E:<br>E: |
| Building quality control index (0–15)   |              | E        |
| Getting electricity (rank)<br>DTF score for getting electricity (0–100)                             | 69<br>76.94  | E:       |
| Procedures (number)<br>Time (days)  | 5<br>32      | P.       |
| Cost (% of income per capita)<br>Reliability of supply and transparency of tariffs index (0–8)      | 228.3<br>4   | Pa<br>Ti |
| Registering property (rank)   | 153          | To<br>Po |
| DTF score for registering property (0–100)<br>Procedures (number)                                   | 47.19<br>8   |          |
| Time (days)   | 191          |          |
| Cost (% of property value)<br>Quality of land administration index (0–30)                           | 1.0<br>13.5  |          |
| QATAR<br>Ease of doing business rank (1–190)  | 83           | N<br>O   |
| Starting a business (rank)  | 89           | ✓ G      |
| DTF score for starting a business (0–100)<br>Procedures (number)                                    | 86.00<br>8.5 | D        |
| Time (days)   | 9            | D        |
| Cost (% of income per capita)<br>Minimum capital (% of income per capita)                           | 6.7<br>0.0   | C<br>C   |
| Dealing with construction permits (rank)  | 19           | Ρ        |
| DTF score for dealing with construction permits (0–100)<br>Procedures (number)                      | 79.16<br>16  | D        |
| Time (days)<br>Cost (% of warehouse value)  | 58<br>2.0    | E:<br>E: |
| Building quality control index (0–15)   | 12.0         | E        |
| Getting electricity (rank)  | 65           | E:<br>E: |
| DTF score for getting electricity (0–100)<br>Procedures (number)                                    | 78.60<br>4   | P        |
| Time (days)<br>Cost (% of income per capita)  | 90<br>11.7   | D        |
| Reliability of supply and transparency of tariffs index (0-8)                                       | 5            | Ti<br>To |
| Registering property (rank)<br>DTF score for registering property (0–100)                           | 26<br>81.06  | P        |
| Procedures (number)   | 7            |          |
| Time (days)<br>Cost (% of property value)   | 13<br>0.3    |          |
| Quality of land administration index (0–30)   | 24.5         |          |

|   |   | eform making it | easie |
|---|---|-----------------|-------|
|   | OECD high income<br>Overall distance to frontier (DTF) score (0–100)                          | 76.84           |       |
|   | Getting credit (rank)   | 105             |       |
|   | DTF score for getting credit (0–100)  | 45.00           |       |
|   | Strength of legal rights index (0–12)<br>Depth of credit information index (0–8)              | 2<br>7          |       |
|   | Credit bureau coverage (% of adults)  | 7.8<br>100.0    |       |
|   | Credit registry coverage (% of adults)  | 100.0           |       |
|   | Protecting minority investors (rank)<br>DTF score for protecting minority investors (0–100)   | 57<br>60.00     |       |
|   | Extent of disclosure index (0-10)   | 6               |       |
|   | Extent of director liability index (0–10)<br>Ease of shareholder suits index (0–10)           | 5<br>7          |       |
|   | Extent of shareholder rights index (0-10)   | 4               |       |
|   | Extent of ownership and control index (0–10)<br>Extent of corporate transparency index (0–10) | 6<br>8          |       |
|   |   | 20              |       |
|   | Paying taxes (rank)<br>DTF score for paying taxes (0–100)                                     | 38<br>83.75     |       |
|   | Payments (number per year)<br>Time (hours per year)   | 8<br>243        |       |
|   | Total tax and contribution rate (% of profit)   | 39.8            |       |
|   | Postfiling index (0–100)  | 92.71           |       |
|   |   |                 |       |
|   |   |                 |       |
|   |   |                 |       |
|   | Latin America & Caribbean   |                 |       |
|   | Overall distance to frontier (DTF) score (0–100)  | 68.85           |       |
|   | Getting credit (rank)<br>DTF score for getting credit (0–100)                                 | 6<br>90.00      |       |
|   | Strength of legal rights index (0–12)   | 90.00           |       |
|   | Depth of credit information index (0–8)<br>Credit bureau coverage (% of adults)               | 7<br>100.0      |       |
|   | Credit registry coverage (% of adults)  | 0.0             |       |
|   | Protecting minority investors (rank)  | 108             |       |
|   | DTF score for protecting minority investors (0-100)   | 50.00           |       |
|   | Extent of disclosure index (0–10)<br>Extent of director liability index (0–10)                | 7               |       |
|   | Ease of shareholder suits index (0–10)  | 8               |       |
|   | Extent of shareholder rights index (0–10)<br>Extent of ownership and control index (0–10)     | 1               |       |
|   | Extent of corporate transparency index (0-10)   | 6               |       |
|   | Paying taxes (rank)   | 161             |       |
|   | DTF score for paying taxes (0–100)<br>Payments (number per year)                              | 52.42<br>16     |       |
|   | Time (hours per year)   | 218             |       |
|   | Total tax and contribution rate (% of profit)<br>Postfiling index (0–100)                     | 63.4<br>13.76   |       |
|   |   | 15.70           |       |
|   |   |                 |       |
|   |   |                 |       |
|   | Middle East & North Africa  |                 |       |
|   | Middle East & North Africa<br>Overall distance to frontier (DTF) score (0–100)                | 64.86           |       |
| , | Getting credit (rank)   | 133             | ~     |
|   | DTF score for getting credit (0–100)<br>Strength of legal rights index (0–12)                 | 35.00<br>1      |       |
|   | Depth of credit information index (0–12)  | 6               |       |
|   | Credit bureau coverage (% of adults)  | 0.0             |       |
|   | Credit registry coverage (% of adults)  | 28.1            |       |
|   | Protecting minority investors (rank)<br>DTF score for protecting minority investors (0–100)   | 177<br>26.67    |       |
|   | Extent of disclosure index (0–10)   | 2               |       |
|   | Extent of director liability index (0–10)<br>Ease of shareholder suits index (0–10)           | 2               |       |
|   | Extent of shareholder rights index (0–10)   | 4               |       |
|   | Extent of ownership and control index (0–10)<br>Extent of corporate transparency index (0–10) | 2               |       |
|   |   |                 |       |
|   | Paying taxes (rank)<br>DTF score for paying taxes (0–100)                                     | 1<br>99.44      |       |
|   | Payments (number per year)  | 4               |       |
|   | Time (hours per year)<br>Total tax and contribution rate (% of profit)                        | 41<br>11.3      |       |
|   | Postfiling index (0–100)  | not applicable  |       |
|   |   |                 |       |
|   |   |                 |       |

| sier to do business X Change making it more diffic<br>GNI per capita (US\$)                             | cult to do business<br>19,850 |
|---|-------------------------------|
| Population  | 10,324,611                    |
| Trading across borders (rank)   | 1                             |
| DTF score for trading across borders (0–100)<br>Time to export  | 100.00                        |
| Documentary compliance (hours)<br>Border compliance (hours)   | 1<br>0                        |
| Cost to export<br>Documentary compliance (US\$)<br>Border compliance (US\$)                             | 0<br>0                        |
| <i>Time to import</i><br>Documentary compliance (hours)<br>Border compliance (hours)                    | 1<br>0                        |
| Cost to import<br>Documentary compliance (US\$)<br>Border compliance (US\$)                             | 0<br>0                        |
| Enforcing contracts (rank)<br>DTF score for enforcing contracts (0–100)                                 | 19<br>71.74                   |
| Time (days)<br>Cost (% of claim)<br>Quality of judicial processes index (0–18)                          | 547<br>17.2<br>12.5           |
| Resolving insolvency (rank)<br>DTF score for resolving insolvency (0–100)                               | 15<br>79.67                   |
| Time (years)<br>Cost (% of estate)  | 3.0<br>9.0                    |
| Recovery rate (cents on the dollar)<br>Strength of insolvency framework index (0–16)                    | 63.8<br>14.5                  |
| GNI per capita (US\$)<br>Population   | 29,697<br>3,411,307           |
| Trading across borders (rank)   | 64                            |
| DTF score for trading across borders (0–100)<br><i>Time to export</i><br>Documentary compliance (hours) | 81.86                         |
| Border compliance (hours)<br>Cost to export   | 48                            |
| Documentary compliance (US\$)<br>Border compliance (US\$)<br>Time to import                             | 386                           |
| Documentary compliance (hours)<br>Border compliance (hours)<br>Cost to import                           | 2<br>48                       |
| Documentary compliance (US\$)<br>Border compliance (US\$)   | 75<br>386                     |
| Enforcing contracts (rank)<br>DTF score for enforcing contracts (0–100)                                 | 113<br>54.41                  |
| Time (days)<br>Cost (% of claim)<br>Quality of judicial processes index (0–18)                          | 630<br>30.2<br>7.0            |
| Resolving insolvency (rank)<br>DTF score for resolving insolvency (0–100)                               | 9<br>84.20                    |
| Time (years)  | 2.5                           |
| Cost (% of estate)<br>Recovery rate (cents on the dollar)   | 11.0<br>69.4                  |
| Strength of insolvency framework index (0–16)   | 15.0                          |
| GNI per capita (US\$) Population  | 67,630<br>2,569,804           |
| <ul> <li>Trading across borders (rank)</li> </ul>   | 90                            |
| DTF score for trading across borders (0–100)<br>Time to export<br>Documentary compliance (hours)        | 71.51                         |
| Border compliance (hours)<br>Cost to export<br>Documentary compliance (US\$)                            | 25                            |
| Border compliance (US\$)<br>Time to import  | 382                           |
| Documentary compliance (hours)<br>Border compliance (hours)<br>Cost to import                           | 72<br>48                      |
| Documentary compliance (US\$)<br>Border compliance (US\$)   | 290<br>558                    |
| Enforcing contracts (rank)<br>DTF score for enforcing contracts (0–100)<br>Time (days)                  | 123<br>52.79<br>570           |
| Cost (% of claim)<br>Quality of judicial processes index (0–18)   | 21.6<br>3.5                   |
| Resolving insolvency (rank)<br>DTF score for resolving insolvency (0–100)                               | 116<br>38.41<br>2.8           |
| Time (years)<br>Cost (% of estate)<br>Descurrent (sectors on the dellar)                                | 22.0                          |
| Recovery rate (cents on the dollar)<br>Strength of insolvency framework index (0–16)                    | 30.7<br>7.0                   |

|   | ROMANIA  |              | Europe & Central Asia   |
|---|--|--------------|---|
|   | Ease of doing business rank (1–190)  | 45           | Overall distance to frontier (DTF) score  |
|   | Starting a business (rank)   | 64           | Getting credit (rank)   |
|   | DTF score for starting a business (0–100)                                      | 89.67        | DTF score for getting credit (0–100)  |
|   | Procedures (number)  | 6            | Strength of legal rights index (0–12)   |
|   | Time (days)  | 12           | Depth of credit information index (0–8)   |
|   | Cost (% of income per capita)  | 0.4<br>0.5   | Credit bureau coverage (% of adults)  |
|   | Minimum capital (% of income per capita)                                       | 0.5          | Credit registry coverage (% of adults)  |
|   | Dealing with construction permits (rank)                                       | 150          | Protecting minority investors (rank)  |
|   | DTF score for dealing with construction permits (0-100)                        | 58.13        | DTF score for protecting minority investors (0                                      |
|   | Procedures (number)  | 24           | Extent of disclosure index (0–10)   |
|   | Time (days)<br>Cost (% of warehouse value)                                     | 260<br>2.1   | Extent of director liability index (0–10)<br>Ease of shareholder suits index (0–10) |
|   | Building quality control index (0–15)  | 13.0         | Extent of shareholder rights index (0–10)   |
|   |  |              | Extent of ownership and control index (0-10   |
|   | Getting electricity (rank)   | 147          | Extent of corporate transparency index (0–10  |
|   | DTF score for getting electricity (0–100)<br>Procedures (number)               | 53.34        | Paying taxes (rank)   |
|   | Time (days)  | 174          | DTF score for paying taxes (0–100)  |
|   | Cost (% of income per capita)  | 510.9        | Payments (number per year)  |
|   | Reliability of supply and transparency of tariffs index (0-8)                  | 7            | Time (hours per year)   |
|   |  | 45           | Total tax and contribution rate (% of profit)                                       |
| r | Registering property (rank)  | 45           | Postfiling index (0–100)  |
|   | DTF score for registering property (0–100)<br>Procedures (number)              | 74.70<br>6   |   |
|   | Time (days)  | 16           |   |
|   | Cost (% of property value)   | 1.4          |   |
|   | Quality of land administration index (0-30)                                    | 17.0         |   |
|   | RUSSIAN FEDERATION   |              | Europe & Central Asia   |
|   | Ease of doing business rank (1–190)  | 35           | Overall distance to frontier (DTF) score  |
|   | Starting a business (rank)   | 28           | ✓ Getting credit (rank)   |
|   | DTF score for starting a business (0–100)                                      | 93.03        | DTF score for getting credit (0–100)  |
|   | Procedures (number)  | 4            | Strength of legal rights index (0–12)   |
|   | Time (days)  | 10.1         | Depth of credit information index (0–8)   |
|   | Cost (% of income per capita)  | 1.1          | Credit bureau coverage (% of adults)  |
|   | Minimum capital (% of income per capita)                                       | 0.0          | Credit registry coverage (% of adults)  |
|   | Dealing with construction permits (rank)                                       | 115          | Protecting minority investors (rank)  |
|   | DTF score for dealing with construction permits (0-100)                        | 65.25        | DTF score for protecting minority investors (0                                      |
|   | Procedures (number)  | 14.4         | Extent of disclosure index (0–10)   |
|   | Time (days)  | 239.4<br>1.3 | Extent of director liability index (0–10)   |
|   | Cost (% of warehouse value)<br>Building quality control index (0–15)           | 10.0         | Ease of shareholder suits index (0–10)<br>Extent of shareholder rights index (0–10) |
|   | building quality control index (o 15)  | 10.0         | Extent of ownership and control index (0–10)  |
|   | Getting electricity (rank)   | 10           | Extent of corporate transparency index (0-10  |
|   | DTF score for getting electricity (0–100)                                      | 92.81        |   |
|   | Procedures (number)<br>Time (days)   | 3<br>83      | Paying taxes (rank)<br>DTF score for paying taxes (0–100)                           |
|   | Cost (% of income per capita)  | 41.5         | Payments (number per year)  |
|   | Reliability of supply and transparency of tariffs index (0–8)                  | 8            | Time (hours per year)   |
|   |  |              | Total tax and contribution rate (% of profit)                                       |
| r | Registering property (rank)  | 12           | Postfiling index (0–100)  |
|   | DTF score for registering property (0–100)<br>Procedures (number)              | 88.72<br>4   |   |
|   | Time (days)  | 13           |   |
|   | Cost (% of property value)   | 0.2          |   |
|   | Quality of land administration index (0-30)                                    | 26.0         |   |
|   | RWANDA   |              | Sub-Saharan Africa  |
|   | Ease of doing business rank (1–190)  | 41           | Overall distance to frontier (DTF) score  |
|   | Starting a business (rank)   | 78           | Getting credit (rank)   |
|   | DTF score for starting a business (0–100)                                      | 87.66        | DTF score for getting credit (0–100)  |
|   | Procedures (number)  | 5            | Strength of legal rights index (0–12)   |
|   | Time (days)<br>Cost (% of income per capita)                                   | 4<br>44.6    | Depth of credit information index (0–8)<br>Credit bureau coverage (% of adults)     |
|   | Minimum capital (% of income per capita)                                       | 0.0          | Credit registry coverage (% of adults)  |
|   |  |              |   |
| V | Dealing with construction permits (rank)                                       | 112          | <ul> <li>Protecting minority investors (rank)</li> </ul>                            |
|   | DTF score for dealing with construction permits (0–100)<br>Procedures (number) | 65.56<br>15  | DTF score for protecting minority investors (0<br>Extent of disclosure index (0–10) |
|   | Time (days)  | 113          | Extent of director liability index (0–10)   |
|   | Cost (% of warehouse value)  | 13.2         | Ease of shareholder suits index (0–10)  |
|   | Building quality control index (0-15)  | 14.0         | Extent of shareholder rights index (0-10)   |
|   |  | 110          | Extent of ownership and control index (0–10   |
|   | Getting electricity (rank)<br>DTF score for getting electricity (0–100)        | 119<br>60.69 | Extent of corporate transparency index (0–10  |
|   | Procedures (number)  | 4            | <ul> <li>Paying taxes (rank)</li> </ul>   |
|   | Time (days)  | 34           | DTF score for paying taxes (0–100)  |
|   | Cost (% of income per capita)  | 2,722.6      | Payments (number per year)  |
|   | Reliability of supply and transparency of tariffs index (0–8)                  | 0            | Time (hours per year)   |
|   | Registering property (rank)  | 2            | Total tax and contribution rate (% of profit)<br>Postfiling index (0–100)           |
|   | DTF score for registering property (0–100)                                     | 93.26        |   |
|   | Procedures (number)  | 3            |   |
|   | Time (days)  | 7            |   |

Time (days)

Cost (% of property value)

Quality of land administration index (0-30)

| 🖌 Reform     | n making it ea       | sier to do business $	imes$ Change making it more diff  | cult to do business  |
|--------------|----------------------|---|----------------------|
| e (0–100)    | 72.87                | GNI per capita (US\$)<br>Population   | 9,470<br>19,705,301  |
|              | 20<br>80.00          | Trading across borders (rank)<br>DTF score for trading across borders (0–100)                     | 1<br>100.00          |
|              | 9<br>7<br>54.8       | Time to export<br>Documentary compliance (hours)<br>Border compliance (hours)                     | 1<br>0               |
|              | 17.3<br>57           | Cost to export<br>Documentary compliance (US\$)<br>Border compliance (US\$)                       | 0<br>0               |
| (0-100)      | 60.00<br>9<br>4      | <i>Time to import</i><br>Documentary compliance (hours)<br>Border compliance (hours)              | 1<br>0               |
| 10)          | 5<br>6<br>5          | Cost to import<br>Documentary compliance (US\$)<br>Border compliance (US\$)                       | 0<br>0               |
| 10)          | 7                    | Enforcing contracts (rank)  | 17                   |
|              | 42<br>80.86          | DTF score for enforcing contracts (0–100)<br>Time (days)  | 72.25<br>512         |
|              | 14<br>163            | Cost (% of claim)<br>Quality of judicial processes index (0–18)                                   | 25.8<br>14.0         |
| :)           | 38.4<br>76.82        | Resolving insolvency (rank)   | 51                   |
|              |                      | DTF score for resolving insolvency (0–100)<br>Time (years)  | 59.78<br>3.3         |
|              |                      | Cost (% of estate)<br>Recovery rate (cents on the dollar)   | 10.5<br>35.6         |
|              |                      | Strength of insolvency framework index (0–16)   | 13.0                 |
| e (0–100)    | 75.50                | GNI per capita (US\$)<br>Population   | 9,720<br>144,342,396 |
|              | 29                   | Trading across borders (rank)   | 100                  |
|              | 75.00<br>8           | DTF score for trading across borders (0–100)<br>Time to export                                    | 69.20                |
|              | 7<br>81.8            | Documentary compliance (hours)<br>Border compliance (hours)                                       | 25.4<br>72           |
|              | 0.0                  | Cost to export<br>Documentary compliance (US\$)   | 92                   |
| (0–100)      | 51<br>61.67          | Border compliance (US\$)<br>Time to import  | 665                  |
|              | 6<br>2               | Documentary compliance (hours)<br>Border compliance (hours)                                       | 42.5<br>38.6         |
| 10)          | 7<br>9<br>5<br>8     | Cost to import<br>Documentary compliance (US\$)<br>Border compliance (US\$)                       | 152.5<br>587.5       |
| -10)         | 52                   | Enforcing contracts (rank)<br>DTF score for enforcing contracts (0–100)                           | 18<br>72.18          |
|              | 79.29<br>7           | Time (days)<br>Cost (% of claim)  | 337<br>16.5          |
| :)           | 168<br>47.5<br>73.14 | Quality of judicial processes index (0–18)<br>Resolving insolvency (rank)                         | 9.5<br>54            |
|              | 75.14                | DTF score for resolving insolvency (0-100)  | 57.83<br>2.0         |
|              |                      | Time (years)<br>Cost (% of estate)<br>Deservers rate (costs on the dollar)                        | 9.0<br>40.7          |
|              |                      | Recovery rate (cents on the dollar)<br>Strength of insolvency framework index (0–16)              | 40.7                 |
| e (0–100)    | 73.40                | GNI per capita (US\$)<br>Population   | 700<br>11,917,508    |
| . ,          | 6                    | Trading across borders (rank)   | 87                   |
|              | 90.00<br>10          | DTF score for trading across borders (0–100)<br>Time to export                                    | 72.44                |
|              | 8<br>19.5<br>8.2     | Documentary compliance (hours)<br>Border compliance (hours)<br>Cost to export                     | 42<br>97             |
|              | 16                   | Documentary compliance (US\$)<br>Border compliance (US\$)   | 110<br>183           |
| (0–100)      | 73.33                | Time to import<br>Documentary compliance (hours)  | 48                   |
|              | 9<br>5               | Border compliance (hours)<br>Cost to import   | 86                   |
| 10)          | 8<br>8<br>7          | Documentary compliance (US\$)<br>Border compliance (US\$)   | 121<br>282           |
| -10)         | 31                   | <ul> <li>Enforcing contracts (rank)</li> <li>DTF score for enforcing contracts (0–100)</li> </ul> | 85<br>58.62          |
|              | 84.60<br>8           | Time (days)<br>Cost (% of claim)  | 230                  |
| :)           | 94.5<br>33.2         | Quality of judicial processes index (0–18)  | 14.0                 |
| -1           | 63.68                | Resolving insolvency (rank)<br>DTF score for resolving insolvency (0–100)                         | 78<br>47.79          |
|              |                      | Time (years)<br>Cost (% of estate)  | 47.79<br>2.5<br>29.0 |
|              |                      | Recovery rate (cents on the dollar)<br>Strength of insolvency framework index (0–16)              | 19.1<br>12.0         |
| to all a sha |                      | stanger of insolvency numework index (U=10)   | 12.0                 |

0.1

28.0

Reform making it ea

| SAMOA<br>Ease of doing business rank (1–190)  | 87  | E<br>(                |
|---|---|-----------------------|
| Starting a business (rank)<br>DTF score for starting a business (0–100)<br>Procedures (number)<br>Time (days)<br>Cost (% of income per capita)  | 33<br>92.54<br>4<br>9<br>7.3              | ✓ (<br>2<br>0         |
| Minimum capital (% of income per capita) Dealing with construction permits (rank) DTF score for dealing with construction permits (0–100) Procedures (number)   | 0.0<br>83<br>68.68<br>18                  | C<br>P<br>C<br>E      |
| Time (days)<br>Cost (% of warehouse value)<br>Building quality control index (0–15)<br>Getting electricity (rank)   | 58<br>0.8<br>6.0                          | E                     |
| DTF score for getting electricity (0–100)<br>Procedures (number)<br>Time (days)<br>Cost (% of income per capita)<br>Reliability of supply and transparency of tariffs index (0–8)   | 79.70<br>4<br>34<br>615.2<br>4            | P<br>C<br>P<br>T<br>T |
| Registering property (rank)         DTF score for registering property (0–100)         Procedures (number)         Time (days)         Cost (% of property value)         Quality of land administration index (0–30)           | 66<br>69.51<br>5<br>15<br>3.8<br>13.0     | P                     |
| SAN MARINO<br>Ease of doing business rank (1–190)   | 93  | :                     |
| Starting a business (rank)<br>DTF score for starting a business (0–100)<br>Procedures (number)<br>Time (days)<br>Cost (% of income per capita)<br>Minimum capital (% of income per capita)                                      | 112<br>83.65<br>8<br>12.5<br>9.1<br>30.4  |                       |
| Dealing with construction permits (rank)<br>DTF score for dealing with construction permits (0–100)<br>Procedures (number)<br>Time (days)<br>Cost (% of warehouse value)<br>Building quality control index (0–15)               | 68<br>71.20<br>15<br>145.5<br>5.5<br>13.0 |                       |
| Getting electricity (rank)<br>DTF score for getting electricity (0–100)<br>Procedures (number)<br>Time (days)<br>Cost (% of income per capita)<br>Reliability of supply and transparency of tariffs index (0–8)                 | 14<br>90.63<br>3<br>45<br>60.8<br>6       | F<br>T                |
| Registering property (rank)<br>DTF score for registering property (0–100)<br>Procedures (number)<br>Time (days)<br>Cost (% of property value)<br>Quality of land administration index (0–30)                                    | 78<br>65.68<br>9<br>42.5<br>4.1<br>23.0   | T                     |
| SÃO TOMÉ AND PRÍNCIPE<br>Ease of doing business rank (1–190)  | 169                                       | 9                     |
| Starting a business (rank)<br>DTF score for starting a business (0–100)<br>Procedures (number)<br>Time (days)<br>Cost (% of income per capita)<br>Minimum capital (% of income per capita)                                      | 148<br>77.33<br>6<br>7<br>13.2<br>192.4   |                       |
| Dealing with construction permits (rank)<br>DTF score for dealing with construction permits (0–100)<br>Procedures (number)<br>Time (days)<br>Cost (% of warehouse value)<br>Building quality control index (0–15)               | 103<br>66.49<br>16<br>67<br>2.3<br>5.0    | P<br>E<br>E<br>E      |
| Getting electricity (rank)<br>DTF score for getting electricity (0–100)<br>Procedures (number)<br>Time (days)<br>Cost (% of income per capita)<br>Reliability of supply and transparency of tariffs index (0–8)                 | 115<br>61.97<br>4<br>89<br>370.8<br>0     | E<br>E<br>P<br>T      |
| Registering property (rank)           DIF score for registering property (0–100)           Procedures (number)           Time (days)           Cost (% of property value)           Quality of land administration index (0–30) | 171<br>41.06<br>8<br>52<br>10.2<br>4.5    | P                     |

|   | v 1   | Reform making it e | eas |
|---|---|--------------------|-----|
|   | East Asia & Pacific<br>Overall distance to frontier (DTF) score (0–100                        | 0) 63.89           |     |
| ~ | Getting credit (rank)   | 105                |     |
|   | DTF score for getting credit (0–100)  | 45.00              |     |
|   | Strength of legal rights index (0–12)<br>Depth of credit information index (0–8)              | 9<br>0             |     |
|   | Credit bureau coverage (% of adults)<br>Credit registry coverage (% of adults)                | 0.0                |     |
|   | Credit registry coverage (% of aduits)  | 0.0                |     |
|   | Protecting minority investors (rank)<br>DTF score for protecting minority investors (0–100)   | 76<br>56.67        |     |
|   | Extent of disclosure index (0-10)   | 5                  |     |
|   | Extent of director liability index (0–10)<br>Ease of shareholder suits index (0–10)           | 6<br>9             |     |
|   | Extent of shareholder rights index (0-10)   | 8                  |     |
|   | Extent of ownership and control index (0–10)<br>Extent of corporate transparency index (0–10) | 3                  |     |
|   |   | <b>C A</b>         |     |
|   | Paying taxes (rank)<br>DTF score for paying taxes (0–100)                                     | 64<br>77.04        |     |
|   | Payments (number per year)  | 37                 |     |
|   | Time (hours per year)<br>Total tax and contribution rate (% of profit)                        | 224<br>19.3        |     |
|   | Postfiling index (0–100)  | 91.88              |     |
|   |   |                    |     |
|   |   |                    |     |
|   |   |                    |     |
|   | Europe & Central Asia   |                    |     |
|   | Overall distance to frontier (DTF) score (0-100   | 0) 62.47           |     |
|   | Getting credit (rank)   | 183                |     |
|   | DTF score for getting credit (0–100)<br>Strength of legal rights index (0–12)                 | 5.00<br>1          |     |
|   | Depth of credit information index (0-8)   | 0                  |     |
|   | Credit bureau coverage (% of adults)<br>Credit registry coverage (% of adults)                | 0.0<br>0.0         |     |
|   |   |                    |     |
|   | Protecting minority investors (rank)<br>DTF score for protecting minority investors (0–100)   | 175<br>30.00       |     |
|   | Extent of disclosure index (0-10)   | 3                  |     |
|   | Extent of director liability index (0–10)<br>Ease of shareholder suits index (0–10)           | 2<br>8             |     |
|   | Extent of shareholder rights index (0–10)   | 4                  |     |
|   | Extent of ownership and control index (0–10)<br>Extent of corporate transparency index (0–10) | 1<br>0             |     |
|   | Paying taxes (rank)   | 40                 |     |
|   | DTF score for paying taxes (0–100)  | 82.32              |     |
|   | Payments (number per year)<br>Time (hours per year)   | 18<br>52           |     |
|   | Total tax and contribution rate (% of profit)   | 35.4               |     |
|   | Postfiling index (0–100)  | 67.80              |     |
|   |   |                    |     |
|   |   |                    |     |
|   |   |                    |     |
|   | Sub-Saharan Africa  |                    |     |
|   | Overall distance to frontier (DTF) score (0–100   |                    |     |
|   | Getting credit (rank)<br>DTF score for getting credit (0–100)                                 | 159<br>25.00       | "   |
|   | Strength of legal rights index (0–12)   | 0                  |     |
|   | Depth of credit information index (0–8)<br>Credit bureau coverage (% of adults)               | 5<br>0.0           |     |
|   | Credit registry coverage (% of adults)  | 11.9               |     |
|   | Protecting minority investors (rank)  | 187                |     |
|   | DTF score for protecting minority investors (0-100)   |                    |     |
|   | Extent of disclosure index (0–10)<br>Extent of director liability index (0–10)                | 3<br>1             |     |
|   | Ease of shareholder suits index (0–10)<br>Extent of shareholder rights index (0–10)           | 6<br>2             |     |
|   | Extent of ownership and control index (0–10)  | 0                  |     |
|   | Extent of corporate transparency index (0-10)   | 1                  |     |
|   | Paying taxes (rank)   | 135                |     |
|   | DTF score for paying taxes (0–100)<br>Payments (number per year)                              | 61.81<br>46        |     |
|   | Time (hours per year)   | 424                |     |
|   | Total tax and contribution rate (% of profit)<br>Postfiling index (0–100)                     | 37.0<br>92.20      |     |
|   | g   | 52.20              |     |
|   |   |                    |     |
|   |   |                    |     |

| asie | er to do business $oldsymbol{\varkappa}$ Change making it more difficult to                                     |                            |
|------|---|----------------------------|
|      | GNI per capita (US\$)<br>Population   | 4,100<br>195,125           |
|      | Trading across borders (rank)<br>DTF score for trading across borders (0–100)<br>Time to export                 | 148<br>57.81               |
|      | Documentary compliance (hours)<br>Border compliance (hours)<br>Cost to export                                   | 24<br>51                   |
|      | Documentary compliance (US\$)<br>Border compliance (US\$)<br>Time to import                                     | 180<br>1,400               |
|      | Documentary compliance (hours)<br>Border compliance (hours)<br><i>Cost to import</i>                            | 25<br>84                   |
|      | Documentary compliance (US\$)<br>Border compliance (US\$)   | 230<br>900                 |
|      | Enforcing contracts (rank)<br>DTF score for enforcing contracts (0–100)   | 86<br>58.59                |
|      | Time (days)<br>Cost (% of claim)<br>Quality of judicial processes index (0–18)                                  | 455<br>24.4<br>5.5         |
|      | Resolving insolvency (rank)<br>DTF score for resolving insolvency (0–100)                                       | 137<br>33.38               |
|      | Time (years)<br>Cost (% of estate)  | 2.0<br>38.0<br>18.5        |
|      | Recovery rate (cents on the dollar)<br>Strength of insolvency framework index (0–16)                            | 7.5                        |
|      | GNI per capita (US\$)<br>Population   | 46,447<br>33,203           |
|      | Trading across borders (rank)<br>DTF score for trading across borders (0–100)<br>Time to export                 | 20<br>97.48                |
|      | Documentary compliance (hours)<br>Border compliance (hours)<br><i>Cost to export</i>                            | 1<br>0                     |
|      | Documentary compliance (US\$)<br>Border compliance (US\$)<br><i>Time to import</i>                              | 0<br>0                     |
|      | Documentary compliance (hours)<br>Border compliance (hours)<br>Cost to import                                   | 3<br>4                     |
|      | Documentary compliance (US\$)<br>Border compliance (US\$)   | 100<br>50                  |
|      | Enforcing contracts (rank)<br>DTF score for enforcing contracts (0–100)   | 78<br>59.25                |
|      | Time (days)<br>Cost (% of claim)<br>Quality of judicial processes index (0–18)                                  | 575<br>13.9<br>5.5         |
|      | Resolving insolvency (rank)<br>DTF score for resolving insolvency (0–100)                                       | 109<br>39.48               |
|      | Time (years)<br>Cost (% of estate)  | 2.3<br>5.0                 |
|      | Recovery rate (cents on the dollar)<br>Strength of insolvency framework index (0–16)                            | 47.2<br>4.5                |
|      | GNI per capita (US\$)<br>Population   | 1,730<br>199,910           |
| ~    | Trading across borders (rank)   | 114                        |
|      | DTF score for trading across borders (0–100)<br>Time to export<br>Documentary compliance (hours)                | 66.03<br>46                |
|      | Border compliance (hours)<br><i>Cost to export</i><br>Documentary compliance (US\$)                             | 83<br>194                  |
|      | Border compliance (US\$)<br><i>Time to import</i><br>Documentary compliance (hours)                             | 426                        |
|      | Border compliance (hours)<br><i>Cost to import</i><br>Documentary compliance (US\$)<br>Border compliance (US\$) | 150<br>75<br>406           |
|      | Enforcing contracts (rank)<br>DTF score for enforcing contracts (0–100)   | 185                        |
|      | Cost (% of claim)<br>Quality of judicial processes index (0–18)   | 1,185<br>50.5<br>4.5       |
|      | Resolving insolvency (rank)<br>DTF score for resolving insolvency (0–100)                                       | 168<br>0.00                |
|      | Time (years)<br>Cost (% of estate)  | no practice<br>no practice |
|      | Recovery rate (cents on the dollar)<br>Strength of insolvency framework index (0–16)                            | 0.0<br>0.0                 |

| SAUDI ARABIA<br>Ease of doing business rank (1–190)  | 92   | Middle East & North Africa<br>Overall distance to frontier (DTF) score (0–100)   | 62.50   | GNI per capita (US\$)<br>Population   | 21,75<br>32,275,68                            |
|--|--|--|---|---|---|
| Starting a business (rank)<br>DTF score for starting a business (0–100)  | 135<br>80.04   | Getting credit (rank)<br>DTF score for getting credit (0–100)  | 90<br>50.00   | <ul> <li>Trading across borders (rank)</li> <li>DTF score for trading across borders (0–100)</li> </ul>   | 16<br>49.5                                    |
| Procedures (number)  | 11   | Strength of legal rights index (0–12)  | 2   | Time to export  |   |
| Time (days)<br>Cost (% of income per capita)   | 18<br>6.8  | Depth of credit information index (0–8)<br>Credit bureau coverage (% of adults)  | 8<br>50.2   | Documentary compliance (hours)<br>Border compliance (hours)   | 8   |
| Minimum capital (% of income per capita)   | 0.0  | Credit registry coverage (% of adults)   | 0.0   | Cost to export<br>Documentary compliance (US\$)   | 10  |
| Dealing with construction permits (rank)   | 38   | <ul> <li>Protecting minority investors (rank)</li> </ul>   | 10  | Border compliance (US\$)  | 36  |
| DTF score for dealing with construction permits (0–100)<br>Procedures (number)   | 75.52<br>17  | DTF score for protecting minority investors (0–100)<br>Extent of disclosure index (0–10)   | 75.00<br>9  | Time to import<br>Documentary compliance (hours)  | 12  |
| Time (days)  | 89.5   | Extent of director liability index (0–10)  | 8   | Border compliance (hours)   | 22  |
| Cost (% of warehouse value)  | 2.3  | Ease of shareholder suits index (0-10)   | 4   | Cost to import  |   |
| Building quality control index (0–15)  | 12.0   | Extent of shareholder rights index (0–10)<br>Extent of ownership and control index (0–10)  | 7<br>8  | Documentary compliance (US\$)<br>Border compliance (US\$)   | 39<br>77                                      |
| Getting electricity (rank)<br>DTF score for getting electricity (0–100)  | 59<br>79.88  | Extent of corporate transparency index (0–10)  | 9   | <ul> <li>Enforcing contracts (rank)</li> </ul>  | 8   |
| Procedures (number)  | 5  | <ul> <li>Paying taxes (rank)</li> </ul>  | 76  | DTF score for enforcing contracts (0–100)   | 58.7  |
| Time (days)  | 68   | DTF score for paying taxes (0–100)   | 75.00   | Time (days)   | 57  |
| Cost (% of income per capita)<br>Reliability of supply and transparency of tariffs index (0–8)   | 32.1<br>6  | Payments (number per year)<br>Time (hours per year)  | 3<br>47   | Cost (% of claim)<br>Quality of judicial processes index (0–18)   | 27<br>8                                       |
| Registering property (rank)  | 24   | Total tax and contribution rate (% of profit)<br>Postfiling index (0–100)  | 15.7<br>0.00  | Resolving insolvency (rank)   | 16  |
| DTF score for registering property (0-100)   | 81.19  |  |   | DTF score for resolving insolvency (0-100)  | 0.0   |
| Procedures (number)  | 2  |  |   | Time (years)  | no practi                                     |
| Time (days)<br>Cost (% of property value)  | 1.5<br>0.0   |  |   | Cost (% of estate)<br>Recovery rate (cents on the dollar)   | no practi<br>0                                |
| Quality of land administration index (0–30)  | 10.0   |  |   | Strength of insolvency framework index (0–16)   | 0   |
| SENEGAL<br>Ease of doing business rank (1–190)   | 140  | Sub-Saharan Africa<br>Overall distance to frontier (DTF) score (0–100)   | 53.06   | GNI per capita (US\$)<br>Population   | 95<br>15,411,61                               |
| Starting a business (rank)   | 63   | Getting credit (rank)  | 142   | Trading across borders (rank)   | 13  |
| DTF score for starting a business (0-100)  | 89.70  | DTF score for getting credit (0–100)   | 30.00   | DTF score for trading across borders (0-100)  | 60.8  |
| Procedures (number)  | 4  | Strength of legal rights index (0–12)  | 6   | Time to export  | -   |
| Time (days)<br>Cost (% of income per capita)   | 6<br>33.8  | Depth of credit information index (0–8)<br>Credit bureau coverage (% of adults)  | 0<br>2.4  | Documentary compliance (hours)<br>Border compliance (hours)   | 2   |
| Minimum capital (% of income per capita)   | 4.6  | Credit registry coverage (% of adults)   | 0.6   | Cost to export  | · · ·   |
|  |  |  | 420   | Documentary compliance (US\$)   | 9   |
| Dealing with construction permits (rank)<br>DTF score for dealing with construction permits (0–100)  | 145<br>59.11   | Protecting minority investors (rank)<br>DTF score for protecting minority investors (0–100)  | 138<br>41.67  | Border compliance (US\$)<br>Time to import  | 54  |
| Procedures (number)  | 14   | Extent of disclosure index (0–10)  | 7   | Documentary compliance (hours)  | 7   |
| Time (days)  | 177  | Extent of director liability index (0–10)  | 1   | Border compliance (hours)   | 1   |
| Cost (% of warehouse value)<br>Building quality control index (0–15)   | 10.1<br>10.0   | Ease of shareholder suits index (0–10)<br>Extent of shareholder rights index (0–10)  | 6<br>4  | Cost to import<br>Documentary compliance (US\$)   | 54  |
|  |  | Extent of ownership and control index (0-10)   | 3   | Border compliance (US\$)  | 70  |
| Getting electricity (rank)<br>DTF score for getting electricity (0–100)  | 118<br>60.76   | Extent of corporate transparency index (0–10)  | 4   | <ul> <li>Enforcing contracts (rank)</li> </ul>  | 14  |
| Procedures (number)  | 6  | <ul> <li>Paying taxes (rank)</li> </ul>  | 178   | DTF score for enforcing contracts (0–100)   | 48.1  |
| Time (days)  | 75   | DTF score for paying taxes (0–100)   | 40.79   | Time (days)   | 74  |
| Cost (% of income per capita)<br>Reliability of supply and transparency of tariffs index (0–8)   | 3,619.6<br>5   | Payments (number per year)<br>Time (hours per year)  | 58<br>441   | Cost (% of claim)<br>Quality of judicial processes index (0–18)   | 36<br>6                                       |
|  |  | Total tax and contribution rate (% of profit)  | 45.1  |   |   |
| <ul> <li>Registering property (rank)</li> <li>DTF score for registering property (0–100)</li> </ul>  | 121<br>55.41   | Postfiling index (0–100)   | 42.67   | Resolving insolvency (rank)<br>DTF score for resolving insolvency (0–100)   | 44.1  |
| Procedures (number)  | 55.41  |  |   | Time (years)  | 44.   |
| Time (days)  | 56   |  |   | Cost (% of estate)  | 20  |
| Cost (% of property value)<br>Quality of land administration index (0–30)  | 7.8<br>10.0  |  |   | Recovery rate (cents on the dollar)<br>Strength of insolvency framework index (0–16)  | 29<br>9                                       |
|  | 10.0   | Europe & Central Asia  |   |   |   |
| SERBIA<br>Ease of doing business rank (1–190)  | 43   | Overall distance to frontier (DTF) score (0–100)   | 73.13   | GNI per capita (US\$)<br>Population   | 5,28<br>7,057,41                              |
| Starting a business (rank)   | 32   | Getting credit (rank)  | 55  | Trading across borders (rank)   | 2   |
| DTF score for starting a business (0–100)<br>Procedures (number)   | 92.57<br>5   | DTF score for getting credit (0–100)<br>Strength of legal rights index (0–12)  | 65.00<br>6  | DTF score for trading across borders (0–100)<br>Time to export  | 96.6  |
| Time (days)  | 5.5  | Depth of credit information index (0-8)  | 7   | Documentary compliance (hours)  |   |
| Cost (% of income per capita)  | 2.3  | Credit bureau coverage (% of adults)<br>Credit registry coverage (% of adults)   | 100.0   | Border compliance (hours)   |   |
| Minimum capital (% of income per capita)   | 0.0  | Credit registry coverage (% of adults)   | 0.0   | Cost to export<br>Documentary compliance (US\$)   |   |
|  |  | Protecting minority investors (rank)   | 76  | Border compliance (US\$)  |   |
| Dealing with construction permits (rank)   | 10   |  | 56.67   | Time to import<br>Documentary compliance (hours)  |   |
| DTF score for dealing with construction permits (0-100)  | 82.38  | DTF score for protecting minority investors (0–100)<br>Extent of disclosure index (0–10)   | Л   | pocumentary compliance (nou(s)  |   |
|  |  | Extent of disclosure index (0–10)<br>Extent of disclosure index (0–10)<br>Extent of director liability index (0–10)  | 4<br>6  | Border compliance (hours)   |   |
| DTF score for dealing with construction permits (0–100)<br>Procedures (number)<br>Time (days)<br>Cost (% of warehouse value)   | 82.38<br>11<br>110<br>1.8  | Extent of disclosure index (0–10)<br>Extent of director liability index (0–10)<br>Ease of shareholder suits index (0–10)   | 6<br>5  | Border compliance (hours)<br>Cost to import   |   |
| DTF score for dealing with construction permits (0–100)<br>Procedures (number)<br>Time (days)  | 82.38<br>11<br>110   | Extent of disclosure index (0–10)<br>Extent of director liability index (0–10)   | 6   | Border compliance (hours)   |   |
| DTF score for dealing with construction permits (0–100)<br>Procedures (number)<br>Time (days)<br>Cost (% of warehouse value)<br>Building quality control index (0–15)<br>Getting electricity (rank)  | 82.38<br>11<br>110<br>1.8<br>13.0<br>96  | Extent of disclosure index (0–10)<br>Extent of director liability index (0–10)<br>Ease of shareholder suits index (0–10)<br>Extent of shareholder rights index (0–10)  | 6<br>5<br>6   | Border compliance (hours)<br>Cost to import<br>Documentary compliance (US\$)<br>Border compliance (US\$)  |   |
| DTF score for dealing with construction permits (0–100)<br>Procedures (number)<br>Time (days)<br>Cost (% of warehouse value)<br>Building quality control index (0–15)<br>Getting electricity (rank)<br>DTF score for getting electricity (0–100)   | 82.38<br>11<br>110<br>1.8<br>13.0<br>96<br>69.97   | Extent of disclosure index (0–10)<br>Extent of director liability index (0–10)<br>Ease of shareholder suits index (0–10)<br>Extent of shareholder rights index (0–10)<br>Extent of ownership and control index (0–10)<br>Extent of corporate transparency index (0–10)   | 6<br>5<br>6<br>7<br>6   | Border compliance (hours)<br>Cost to import<br>Documentary compliance (US\$)<br>Border compliance (US\$)<br>V Enforcing contracts (rank)  |   |
| DTF score for dealing with construction permits (0–100)<br>Procedures (number)<br>Time (days)<br>Cost (% of warehouse value)<br>Building quality control index (0–15)<br>Getting electricity (rank)<br>DTF score for getting electricity (0–100)<br>Procedures (number)<br>Time (days)   | 82.38<br>11<br>110<br>1.8<br>13.0<br>96<br>69.97<br>5<br>125                                   | Extent of disclosure index (0–10)<br>Extent of director liability index (0–10)<br>Ease of shareholder suits index (0–10)<br>Extent of shareholder rights index (0–10)<br>Extent of ownership and control index (0–10)<br>Extent of corporate transparency index (0–10)<br>Paying taxes (rank)<br>DTF score for paying taxes (0–100)  | 6<br>5<br>6<br>7  | Border compliance (hours)<br>Cost to import<br>Documentary compliance (US\$)<br>Border compliance (US\$)<br>Flore contracts (rank)<br>DTF score for enforcing contracts (0–100)<br>Time (days)  | 61.   |
| DTF score for dealing with construction permits (0–100)<br>Procedures (number)<br>Time (days)<br>Cost (% of warehouse value)<br>Building quality control index (0–15)<br>Getting electricity (rank)<br>DTF score for getting electricity (0–100)<br>Procedures (number)<br>Time (days)<br>Cost (% of income per capita)  | 82.38<br>11<br>110<br>1.8<br>13.0<br>96<br>69.97<br>5<br>125<br>223.5                          | Extent of disclosure index (0–10)<br>Extent of director liability index (0–10)<br>Ease of shareholder suits index (0–10)<br>Extent of shareholder rights index (0–10)<br>Extent of corporate transparency index (0–10)<br><b>Paying taxes</b> (rank)<br>DTF score for paying taxes (0–100)<br>Payments (number per year)   | 6<br>5<br>6<br>7<br>6<br>82<br>73.63<br>33                        | Border compliance (hours)<br>Cost to import<br>Documentary compliance (US\$)<br>Border compliance (US\$)<br><b>V</b> Enforcing contracts (rank)<br>DTF score for enforcing contracts (0–100)<br>Time (days)<br>Cost (% of claim)  | <mark>61.</mark><br>6<br>40                   |
| DTF score for dealing with construction permits (0–100)<br>Procedures (number)<br>Time (days)<br>Cost (% of warehouse value)<br>Building quality control index (0–15)<br>Getting electricity (nank)<br>DTF score for getting electricity (0–100)<br>Procedures (number)<br>Time (days)   | 82.38<br>11<br>110<br>1.8<br>13.0<br>96<br>69.97<br>5<br>125<br>223.5<br>5                     | Extent of disclosure index (0–10)<br>Extent of director liability index (0–10)<br>Ease of shareholder suits index (0–10)<br>Extent of shareholder rights index (0–10)<br>Extent of ownership and control index (0–10)<br>Extent of corporate transparency index (0–10)<br>Paying taxes (rank)<br>DTF score for paying taxes (0–100)  | 6<br>5<br>7<br>6<br>82<br>73.63                                   | Border compliance (hours)<br>Cost to import<br>Documentary compliance (US\$)<br>Border compliance (US\$)<br>Flore contracts (rank)<br>DTF score for enforcing contracts (0–100)<br>Time (days)  | <mark>61.</mark><br>6<br>4(                   |
| DTF score for dealing with construction permits (0–100)         Procedures (number)         Time (days)         Cost (% of warehouse value)         Building quality control index (0–15)         Getting electricity (rank)         DTF score for getting electricity (0–100)         Procedures (number)         Time (days)         Cost (% of income per capita)         Reliability of supply and transparency of tariffs index (0–8)         Registering property (rank) | 82.38<br>11<br>110<br>1.8<br>13.0<br>96<br>69.97<br>5<br>125<br>223.5<br>5<br>5                | Extent of disclosure index (0–10)<br>Extent of director liability index (0–10)<br>Ease of shareholder suits index (0–10)<br>Extent of shareholder rights index (0–10)<br>Extent of ownership and control index (0–10)<br>Extent of corporate transparency index (0–10)<br><b>Paying taxes</b> (rank)<br><b>DIF score for paying taxes</b> (0–100)<br>Payments (number per year)<br>Time (hours per year)   | 6<br>5<br>6<br>7<br>6<br><b>82</b><br><b>73.63</b><br>33<br>225.5 | Border compliance (hours)<br>Cost to import<br>Documentary compliance (US\$)<br>Border compliance (US\$)<br><b>Enforcing contracts</b> (rank)<br>DTF score for enforcing contracts (0–100)<br>Time (days)<br>Cost (% of claim)<br>Quality of judicial processes index (0–18)<br><b>Resolving insolvency</b> (rank)            | <mark>61.</mark><br>6<br>40<br>13             |
| DTF score for dealing with construction permits (0–100)<br>Procedures (number)<br>Time (days)<br>Cost (% of warehouse value)<br>Building quality control index (0–15)<br>Getting electricity (rank)<br>DTF score for getting electricity (0–100)<br>Procedures (number)<br>Time (days)<br>Cost (% of income per capita)<br>Reliability of supply and transparency of tariffs index (0–8)<br>Registering property (rank)<br>DTF score for registering property (0–100)          | 82.38<br>11<br>110<br>1.8<br>13.0<br>96<br>69.97<br>5<br>125<br>223.5<br>5<br>5<br>57<br>72.59 | Extent of disclosure index (0–10)<br>Extent of director liability index (0–10)<br>Ease of shareholder suits index (0–10)<br>Extent of shareholder rights index (0–10)<br>Extent of ownership and control index (0–10)<br>Extent of corporate transparency index (0–10)<br><b>Paying taxes</b> (rank)<br>DTF score for paying taxes (0–100)<br>Payments (number per year)<br>Time (hours per year)<br>Total tax and contribution rate (% of profit) | 6<br>5<br>6<br>7<br>6<br>73.63<br>33<br>225.5<br>39.7             | Border compliance (hours)<br>Cost to import<br>Documentary compliance (US\$)<br>Border compliance (US\$)<br><b>Cost (or enforcing contracts (0–100)</b><br>Time (days)<br>Cost (% of claim)<br>Quality of judicial processes index (0–18)<br><b>Resolving insolvency</b> (rank)<br>DTF score for resolving insolvency (0–100) | 61.<br>6.<br>40<br>13<br>60.                  |
| DTF score for dealing with construction permits (0–100)         Procedures (number)         Time (days)         Cost (% of warehouse value)         Building quality control index (0–15)         Getting electricity (rank)         DTF score for getting electricity (0–100)         Procedures (number)         Time (days)         Cost (% of income per capita)         Reliability of supply and transparency of tariffs index (0–8)         Registering property (rank) | 82.38<br>11<br>110<br>1.8<br>13.0<br>96<br>69.97<br>5<br>125<br>223.5<br>5<br>5                | Extent of disclosure index (0–10)<br>Extent of director liability index (0–10)<br>Ease of shareholder suits index (0–10)<br>Extent of shareholder rights index (0–10)<br>Extent of ownership and control index (0–10)<br>Extent of corporate transparency index (0–10)<br><b>Paying taxes</b> (rank)<br>DTF score for paying taxes (0–100)<br>Payments (number per year)<br>Time (hours per year)<br>Total tax and contribution rate (% of profit) | 6<br>5<br>6<br>7<br>6<br>73.63<br>33<br>225.5<br>39.7             | Border compliance (hours)<br>Cost to import<br>Documentary compliance (US\$)<br>Border compliance (US\$)<br><b>Enforcing contracts</b> (rank)<br>DTF score for enforcing contracts (0–100)<br>Time (days)<br>Cost (% of claim)<br>Quality of judicial processes index (0–18)<br><b>Resolving insolvency</b> (rank)            | 61.<br>6.<br>40<br>13<br>60.<br>2<br>20<br>34 |

✓ Reform making it easier to do business
★ Change making it more difficult to do business

|   | SEYCHELLES<br>Ease of doing business rank (1–190)   | 95  | Su<br>0\   |
|---|---|---|--|
|   |   |   |  |
|   | Starting a business (rank)<br>DTF score for starting a business (0–100)   | 141<br>78.68  | Ge   |
|   | Procedures (number)<br>Time (days)  | 9<br>32   | Str<br>De  |
|   | Cost (% of income per capita)   | 13.2  | Cr   |
|   | Minimum capital (% of income per capita)  | 0.0   | Cr   |
| / | Dealing with construction permits (rank)  | 131   | Pr   |
|   | DTF score for dealing with construction permits (0–100)<br>Procedures (number)  | 61.90<br>17   | DT   |
|   | Time (days)   | 151   | Ex   |
|   | Cost (% of warehouse value)<br>Building quality control index (0–15)  | 0.3<br>5.0  | Ea<br>Ext  |
|   |   | 134   | Ext  |
|   | Getting electricity (rank)<br>DTF score for getting electricity (0–100)   | 57.86   | Ext  |
|   | Procedures (number)<br>Time (days)  | 6<br>137  | Pa<br>DT   |
|   | Cost (% of income per capita)   | 349.6   | Pa   |
|   | Reliability of supply and transparency of tariffs index (0–8)   | 3   | Tin<br>To  |
| / | Registering property (rank)   | 62  | Po   |
|   | DTF score for registering property (0–100)<br>Procedures (number)   | 70.75<br>4  |  |
|   | Time (days)   | 33  |  |
|   | Cost (% of property value)<br>Quality of land administration index (0–30)   | 7.0<br>21.0   |  |
|   | SIERRA LEONE  |   | Sι   |
|   | Ease of doing business rank (1–190)   | 160   | 0١   |
| / | Starting a business (rank)<br>DTF score for starting a business (0–100)   | 83<br>86.95   | Ge   |
|   | Procedures (number)   | 5   | Str  |
|   | Time (days)<br>Cost (% of income per capita)  | 11<br>36.2  | De<br>Cri  |
|   | Minimum capital (% of income per capita)  | 0.0   | Cr   |
|   | Dealing with construction permits (rank)  | 182   | Pr   |
|   | DTF score for dealing with construction permits (0–100)<br>Procedures (number)  | 38.43<br>17   | DT   |
|   | Time (days)   | 182   | Ext  |
|   | Cost (% of warehouse value)<br>Building quality control index (0–15)  | 22.8<br>7.0   | Ea<br>Ext  |
|   |   |   | Ext  |
|   | Getting electricity (rank)<br>DTF score for getting electricity (0–100)   | 178<br>30.65  | Ext  |
|   | Procedures (number)<br>Time (days)  | 8<br>82   | Pa<br>DT   |
|   | Cost (% of income per capita)   | 5,365.7   | Pa   |
|   | Reliability of supply and transparency of tariffs index (0–8)   | 0   | Tin<br>To  |
|   | Registering property (rank)   | 165<br>43.27  | Po   |
|   | DTF score for registering property (0–100)<br>Procedures (number)   | 43.27   |  |
|   | Time (days)<br>Cost (% of property value)   | 56  |  |
|   | Quality of land administration index (0–30)   | 10.8<br>6.5   |  |
|   | SINGAPORE   |   | Ea   |
|   | Ease of doing business rank (1–190)   | 2   | 0١   |
|   | Starting a business (rank)<br>DTF score for starting a business (0–100)   | 6<br>96.49  | Ge<br>DT   |
|   | Procedures (number)   | 3   | Str  |
|   | Time (days)<br>Cost (% of income per capita)  | 2.5<br>0.5  | De<br>Cri  |
|   | Minimum capital (% of income per capita)  | 0.0   | Cr   |
|   |   |   |  |
|   | Dealing with construction permits (rank)  | 16  | Pr   |
|   | DTF score for dealing with construction permits (0-100)   | 80.26   | DT   |
|   | DTF score for dealing with construction permits (0–100)<br>Procedures (number)<br>Time (days)   | <mark>80.26</mark><br>10<br>54  | DT<br>Ext<br>Ext   |
|   | DTF score for dealing with construction permits (0–100)<br>Procedures (number)  | 80.26<br>10   | DT<br>Ext  |
|   | DTF score for dealing with construction permits (0-100)<br>Procedures (number)<br>Time (days)<br>Cost (% of warehouse value)<br>Building quality control index (0-15)   | 80.26<br>10<br>54<br>6.2<br>12.0  | DT<br>Ext<br>Ea<br>Ext<br>Ext  |
|   | DTF score for dealing with construction permits (0–100)<br>Procedures (number)<br>Time (days)<br>Cost (% of warehouse value)<br>Building quality control index (0–15)<br>Getting electricity (rank)<br>DTF score for getting electricity (0–100)  | 80.26<br>10<br>54<br>6.2  | DT<br>Exi<br>Exi<br>Ea<br>Exi  |
|   | DTF score for dealing with construction permits (0–100)<br>Procedures (number)<br>Time (days)<br>Cost (% of warehouse value)<br>Building quality control index (0–15)<br>Getting electricity (rank)<br>DTF score for getting electricity (0–100)<br>Procedures (number)   | 80.26<br>10<br>54<br>6.2<br>12.0<br>12<br>91.33<br>4  | DT<br>Ext<br>Ea<br>Ext<br>Ext<br>Ext<br>Ext                          |
|   | DTF score for dealing with construction permits (0–100)<br>Procedures (number)<br>Time (days)<br>Cost (% of warehouse value)<br>Building quality control index (0–15)<br>Getting electricity (rank)<br>DTF score for getting electricity (0–100)<br>Procedures (number)<br>Time (days)<br>Cost (% of income per capita)   | 80.26<br>10<br>54<br>6.2<br>12.0<br>12<br>91.33<br>4<br>30<br>25.3                                | DT<br>Exi<br>Ea<br>Exi<br>Exi<br>Exi<br>DT<br>Pa                     |
|   | DTF score for dealing with construction permits (0–100)<br>Procedures (number)<br>Time (days)<br>Cost (% of warehouse value)<br>Building quality control index (0–15)<br>Getting electricity (rank)<br>DTF score for getting electricity (0–100)<br>Procedures (number)<br>Time (days)  | 80.26<br>10<br>54<br>6.2<br>12.0<br>12<br>91.33<br>4<br>30  | DT<br>Ext<br>Ea<br>Ext<br>Ext<br>Ext<br>Ext<br>DT                    |
|   | DTF score for dealing with construction permits (0–100)<br>Procedures (number)<br>Time (days)<br>Cost (% of warehouse value)<br>Building quality control index (0–15)<br>Getting electricity (nank)<br>DTF score for getting electricity (0–100)<br>Procedures (number)<br>Time (days)<br>Cost (% of income per capita)<br>Reliability of supply and transparency of tariffs index (0–8)<br>Registering property (rank)   | 80.26<br>10<br>54<br>6.2<br>12.0<br>12<br>91.33<br>4<br>30<br>25.3<br>7<br>19                     | DT<br>Ext<br>Ext<br>Ext<br>Ext<br>Ext<br>Pa<br>DT<br>Pa<br>Tin       |
|   | DTF score for dealing with construction permits (0–100)<br>Procedures (number)<br>Time (days)<br>Cost (% of warehouse value)<br>Building quality control index (0–15)<br><b>Getting electricity</b> (rank)<br>DTF score for getting electricity (0–100)<br>Procedures (number)<br>Time (days)<br>Cost (% of income per capita)<br>Reliability of supply and transparency of tariffs index (0–8)   | 80.26<br>10<br>54<br>6.2<br>12.0<br><b>12</b><br><b>91.33</b><br>4<br>30<br>25.3<br>7             | DT<br>Ext<br>Ea<br>Ext<br>Ext<br>Ext<br>Ext<br>DT<br>Pa<br>Tin<br>To |
|   | DTF score for dealing with construction permits (0–100)<br>Procedures (number)<br>Time (days)<br>Cost (% of warehouse value)<br>Building quality control index (0–15)<br>Getting electricity (nank)<br>DTF score for getting electricity (0–100)<br>Procedures (number)<br>Time (days)<br>Cost (% of income per capita)<br>Reliability of supply and transparency of tariffs index (0–8)<br>Registering property (rank)<br>DTF score for registering property (0–100)<br>Procedures (number)<br>Time (days) | 80.26<br>10<br>54<br>6.2<br>12.0<br>12<br>91.33<br>4<br>30<br>25.3<br>7<br>7<br>83.57<br>6<br>4.5 | DT<br>Ext<br>Ea<br>Ext<br>Ext<br>Ext<br>Ext<br>DT<br>Pa<br>Tin<br>To |
|   | DTF score for dealing with construction permits (0–100)<br>Procedures (number)<br>Time (days)<br>Cost (% of warehouse value)<br>Building quality control index (0–15)<br><b>Getting electricity</b> (rank)<br>DTF score for getting electricity (0–100)<br>Procedures (number)<br>Time (days)<br>Cost (% of income per capita)<br>Reliability of supply and transparency of tariffs index (0–8)<br><b>Registering property</b> (rank)<br>DTF score for registering property (0–100)<br>Procedures (number)  | 80.26<br>10<br>54<br>6.2<br>12.0<br>12<br>91.33<br>4<br>30<br>25.3<br>7<br>19<br>83.57<br>6       | DT<br>Ext<br>Ea<br>Ext<br>Ext<br>Ext<br>Ext<br>DT<br>Pa<br>Tin<br>To |

| Sub-Saharan Africa  |               | GNI p                       |
|---|---------------|-----------------------------|
| Overall distance to frontier (DTF) score (0–100)  | 61.41         | Popula                      |
| Getting credit (rank)   | 133           | Tradin                      |
| DTF score for getting credit (0-100)  | 35.00         | DTF sco                     |
| Strength of legal rights index (0–12)   | 2<br>5        | Time to<br>Docume           |
| Depth of credit information index (0–8)<br>Credit bureau coverage (% of adults)             | 0.0           | Border                      |
| Credit registry coverage (% of adults)  | 66.9          | Cost to                     |
|   | 100           | Docume                      |
| Protecting minority investors (rank)<br>DTF score for protecting minority investors (0–100) | 108<br>50.00  | Border<br>Time to           |
| Extent of disclosure index (0–10)   | 4             | Docume                      |
| Extent of director liability index (0-10)   | 8             | Border                      |
| Ease of shareholder suits index (0–10)  | 5<br>4        | Cost to                     |
| Extent of shareholder rights index (0–10)<br>Extent of ownership and control index (0–10)   | 4             | Docume<br>Border            |
| Extent of corporate transparency index (0–10)   | 4             | border                      |
|   |               | Enforc                      |
| Paying taxes (rank)<br>DTF score for paying taxes (0–100)                                   | 29<br>84.72   | DTF sco<br>Time (d          |
| Payments (number per year)  | 29            | Cost (%                     |
| Time (hours per year)   | 85            | Quality                     |
| Total tax and contribution rate (% of profit)   | 30.1          | Decelu                      |
| Postfiling index (0–100)  | 93.42         | Resolv<br>DTF sco           |
|   |               | Time (y                     |
|   |               | Cost (%                     |
|   |               | Recover                     |
|   |               | Strengt                     |
| Sub-Saharan Africa  | 40.40         | GNI p                       |
| Overall distance to frontier (DTF) score (0–100)  | 48.18         | Popula                      |
| Getting credit (rank)   |               | <ul> <li>Trading</li> </ul> |
| DTF score for getting credit (0–100)<br>Strength of legal rights index (0–12)               | 25.00<br>5    | DTF sco<br>Time to          |
| Depth of credit information index (0–12)  | 0             | Docume                      |
| Credit bureau coverage (% of adults)  | 0.0           | Border                      |
| Credit registry coverage (% of adults)  | 1.5           | Cost to                     |
| Protecting minority investors (rank)  | 81            | Docume<br>Border            |
| DTF score for protecting minority investors (0–100)   | 55.00         | Time to                     |
| Extent of disclosure index (0-10)   | 6             | Docum                       |
| Extent of director liability index (0–10)<br>Ease of shareholder suits index (0–10)         | 8<br>6        | Border<br>Cost to           |
| Extent of shareholder rights index (0–10)   | 5             | Docume                      |
| Extent of ownership and control index (0–10)  | 2             | Border                      |
| Extent of corporate transparency index (0–10)   | 6             | - 1                         |
| Paying taxes (rank)   | 85            | Enforc<br>DTF sco           |
| DTF score for paying taxes (0–100)  | 72.86         | Time (d                     |
| Payments (number per year)  | 34            | Cost (%                     |
| Time (hours per year)<br>Total tax and contribution rate (% of profit)                      | 343<br>31.0   | Quality                     |
| Postfiling index (0–100)  | 95.41         | Resolv                      |
|   |               | DTF sco                     |
|   |               | Time (y                     |
|   |               | Cost (%<br>Recove           |
|   |               | Strengt                     |
| East Asia & Pacific   |               | GNI p                       |
| Overall distance to frontier (DTF) score (0–100)  | 84.57         | Popula                      |
| Getting credit (rank)   | 29            | Trading                     |
| DTF score for getting credit (0–100)  | 75.00         | DTF sco                     |
| Strength of legal rights index (0–12)<br>Depth of credit information index (0–8)            | 8<br>7        | Time to<br>Docume           |
| Credit bureau coverage (% of adults)  | ,<br>67.8     | Border                      |
| Credit registry coverage (% of adults)  | 0.0           | Cost to                     |
| Protecting minority investors (rank)  | 4             | Docume<br>Border            |
| DTF score for protecting minority investors (0–100)   | 80.00         | Time to                     |
| Extent of disclosure index (0-10)   | 10            | Docume                      |
| Extent of director liability index (0–10)   | 9             | Border                      |
| Ease of shareholder suits index (0–10)<br>Extent of shareholder rights index (0–10)         | 9<br>7        | Cost to<br>Docume           |
| Extent of ownership and control index (0–10)  | 5             | Border                      |
| Extent of corporate transparency index (0-10)   | 8             |                             |
| Paving taxes (raph)   | 7             | Enforc<br>DTF sco           |
| Paying taxes (rank)<br>DTF score for paying taxes (0–100)                                   | 91.58         | Time (d                     |
| Payments (number per year)  | 5             | Cost (%                     |
| Time (hours per year)   | 64            | Quality                     |
| Total tax and contribution rate (% of profit)<br>Postfiling index (0–100)                   | 20.3<br>71.97 | Resolv                      |
| ·······   | ,             | DTF sco                     |
|   |               | Time (y                     |
|   |               | Cost (%                     |

| easie | r to do business 🛛 🗶 Change making it more difficult t  | o do business      |
|-------|---|--------------------|
|       | GNI per capita (US\$)<br>Population   | 15,410<br>94,677   |
|       | Trading across borders (rank)   | 88                 |
|       | DTF score for trading across borders (0–100)<br>Time to export                                  | 71.79              |
|       | Documentary compliance (hours)<br>Border compliance (hours)<br>Cost to export                   | 44<br>82           |
|       | Documentary compliance (US\$)<br>Border compliance (US\$)<br>Time to import                     | 115<br>332         |
|       | Documentary compliance (hours)<br>Border compliance (hours)<br>Cost to import                   | 33<br>97           |
|       | Documentary compliance (US\$)<br>Border compliance (US\$)                                       | 93<br>341          |
|       | Enforcing contracts (rank)  | 130                |
|       | DTF score for enforcing contracts (0–100)<br>Time (days)  | 51.25<br>915       |
|       | Cost (% of claim)<br>Quality of judicial processes index (0–18)                                 | 15.4<br>6.5        |
|       | Resolving insolvency (rank)<br>DTF score for resolving insolvency (0–100)                       | 67<br>52.14        |
|       | Time (years)<br>Cost (% of estate)  | 2.0<br>11.0        |
|       | Recovery rate (cents on the dollar)<br>Strength of insolvency framework index (0–16)            | 38.8<br>10.0       |
|       | GNI per capita (US\$)   | 490                |
|       | Population  | 7,396,190          |
| ~     | Trading across borders (rank)<br>DTF score for trading across borders (0–100)<br>Time to export | 162<br>48.99       |
|       | Documentary compliance (hours)<br>Border compliance (hours)                                     | 72<br>55           |
|       | Cost to export<br>Documentary compliance (US\$)<br>Border compliance (US\$)                     | 227<br>552         |
|       | Time to import<br>Documentary compliance (hours)  | 137                |
|       | Border compliance (hours)<br>Cost to import   | 120<br>387         |
|       | Documentary compliance (US\$)<br>Border compliance (US\$)                                       | 821                |
|       | Enforcing contracts (rank)<br>DTF score for enforcing contracts (0–100)                         | 100<br>55.92       |
|       | Time (days)<br>Cost (% of claim)<br>Quality of judicial processes index (0–18)                  | 515<br>39.5<br>8.0 |
|       | Resolving insolvency (rank)<br>DTF score for resolving insolvency (0–100)                       | 159<br>24.72       |
|       | Time (years)<br>Cost (% of estate)  | 2.3<br>42.0        |
|       | Recovery rate (cents on the dollar)<br>Strength of insolvency framework index (0–16)            | 11.1               |
|       | GNI per capita (US\$)   | 51,880             |
|       | Population  | 5,607,283          |
| ~     | Trading across borders (rank)<br>DTF score for trading across borders (0–100)                   | 42<br>89.57        |
|       | Time to export<br>Documentary compliance (hours)<br>Border compliance (hours)                   | 2<br>10            |
|       | Cost to export<br>Documentary compliance (US\$)<br>Border compliance (US\$)                     | 37<br>335          |
|       | Time to import<br>Documentary compliance (hours)<br>Border compliance (hours)                   | 3<br>33            |
|       | Cost to import<br>Documentary compliance (US\$)<br>Border compliance (US\$)                     | 40<br>220          |
|       | Enforcing contracts (rank)  | 2<br>83.61         |
|       | DTF score for enforcing contracts (0–100)<br>Time (days)  | 164                |
|       | Cost (% of claim)<br>Quality of judicial processes index (0–18)                                 | 25.8<br>15.0       |
| •     | Resolving insolvency (rank)<br>DTF score for resolving insolvency (0–100)                       | 27<br>74.31        |
|       | Time (years)<br>Cost (% of estate)  | 0.8<br>4.0         |
|       | Recovery rate (cents on the dollar)<br>Strength of insolvency framework index (0–16)            | 88.7<br>8.5        |
|       |   |                    |

| SLOVAK REPUBLIC<br>Ease of doing business rank (1–190)   | 39   | C   |
|--|--|---|
| Starting a business (rank)   | 83   | G   |
| DTF score for starting a business (0–100)<br>Procedures (number)   | 86.95<br>7   | D   |
| Time (days)  | 12.5   | D   |
| Cost (% of income per capita)<br>Minimum capital (% of income per capita)  | 1.1<br>17.2  | C   |
| Dealing with construction permits (rank)   | 91   | P   |
| DTF score for dealing with construction permits (0–100)  | 67.82  | D   |
| Procedures (number)<br>Time (days)   | 10<br>286  | E   |
| Cost (% of warehouse value)  | 0.1<br>10.0  | E   |
| Building quality control index (0–15)  |  | E   |
| Getting electricity (rank)<br>DTF score for getting electricity (0–100)  | 57<br>80.31  | E   |
| Procedures (number)<br>Time (days)   | 5<br>121   | P   |
| Cost (% of income per capita)  | 50.8   | P   |
| Reliability of supply and transparency of tariffs index (0-8)  | 8  | T<br>T  |
| Registering property (rank)  | 7<br>91.00   | Р   |
| DTF score for registering property (0–100)<br>Procedures (number)  | 31.00  |   |
| Time (days)  | 16.5   |   |
| Cost (% of property value)<br>Quality of land administration index (0–30)  | 0.0<br>26.5  |   |
| SLOVENIA<br>Ease of doing business rank (1–190)  | 37   | 0   |
| Starting a business (rank)   | 46   |   |
| DTF score for starting a business (0–100)  | 91.48  | D   |
| Procedures (number)<br>Time (days)   | 4<br>7   | S<br>D  |
| Cost (% of income per capita)  | 0.0  | C   |
| Minimum capital (% of income per capita)   | 39.6   | C   |
| Dealing with construction permits (rank)<br>DTF score for dealing with construction permits (0–100)  | 100<br>67.01   | P   |
| Procedures (number)  | 14   | E   |
| Time (days)<br>Cost (% of warehouse value)   | 239.5<br>2.9   | E   |
| Building quality control index (0–15)  | 12.0   | E   |
|  |  | E   |
|  | 19   | E   |
| DTF score for getting electricity (0-100)  |  |   |
| DTF score for getting electricity (0–100)<br>Procedures (number)<br>Time (days)  | 19<br><mark>89.16</mark><br>5<br>38  | e<br>P<br>D   |
| DTF score for getting electricity (0–100)<br>Procedures (number)<br>Time (days)<br>Cost (% of income per capita)   | 19<br><mark>89.16</mark><br>5  | e<br>P<br>T   |
| DTF score for getting electricity (0–100)<br>Procedures (number)<br>Time (days)<br>Cost (% of income per capita)<br>Reliability of supply and transparency of tariffs index (0–8)  | 19<br>89.16<br>5<br>38<br>107.1<br>8<br>36   | e<br>P<br>D<br>P  |
| DTF score for getting electricity (0–100)<br>Procedures (number)<br>Time (days)<br>Cost (% of income per capita)<br>Reliability of supply and transparency of tariffs index (0–8)<br><b>Registering property</b> (rank)<br>DTF score for registering property (0–100)  | 19<br>89.16<br>5<br>38<br>107.1<br>8<br>36<br>77.05  | e<br>P<br>T<br>T  |
| DTF score for getting electricity (0–100)<br>Procedures (number)<br>Time (days)<br>Cost (% of income per capita)<br>Reliability of supply and transparency of tariffs index (0–8)<br><b>Registering property</b> (rank)<br>DTF score for registering property (0–100)<br>Procedures (number)<br>Time (days)  | 19<br>89.16<br>5<br>38<br>107.1<br>8<br>36<br>77.05<br>5<br>49.5   | e<br>P<br>T<br>T  |
| DTF score for getting electricity (0–100) Procedures (number) Time (days) Cost (% of income per capita) Reliability of supply and transparency of tariffs index (0–8) Registering property (rank) DTF score for registering property (0–100) Procedures (number) Time (days) Cost (% of property value)  | 19<br>89.16<br>5<br>38<br>107.1<br>8<br><b>36</b><br>77.05<br>5<br>49.5<br>2.0   | e<br>P<br>T<br>T  |
| DTF score for getting electricity (0–100)<br>Procedures (number)<br>Time (days)<br>Cost (% of income per capita)<br>Reliability of supply and transparency of tariffs index (0–8)<br><b>Registering property</b> (rank)<br>DTF score for registering property (0–100)<br>Procedures (number)<br>Time (days)<br>Cost (% of property value)<br>Quality of land administration index (0–30)   | 19<br>89.16<br>5<br>38<br>107.1<br>8<br>36<br>77.05<br>5<br>49.5   | e<br>P<br>T<br>T  |
| DTF score for getting electricity (0–100)<br>Procedures (number)<br>Time (days)<br>Cost (% of income per capita)<br>Reliability of supply and transparency of tariffs index (0–8)<br><b>Registering property</b> (rank)<br>DTF score for registering property (0–100)<br>Procedures (number)<br>Time (days)<br>Cost (% of property value)<br>Quality of land administration index (0–30)<br><b>SOLOMON ISLANDS</b>   | 19<br>89.16<br>5<br>38<br>107.1<br>8<br><b>36</b><br>77.05<br>5<br>49.5<br>2.0   | e<br>P<br>T<br>T  |
| DTF score for getting electricity (0–100) Procedures (number) Time (days) Cost (% of income per capita) Reliability of supply and transparency of tariffs index (0–8) Registering property (rank) DTF score for registering property (0–100) Procedures (number) Time (days) Cost (% of property value) Quality of land administration index (0–30) SOLOMON ISLANDS Ease of doing business rank (1–190) Starting a business (rank)   | 19<br>89.16<br>5<br>38<br>107.1<br>8<br>77.05<br>5<br>49.5<br>2.0<br>23.5<br><b>1116</b><br>94   | E<br>P<br>T<br>T<br>P   |
| DTF score for getting electricity (0–100)<br>Procedures (number)<br>Time (days)<br>Cost (% of income per capita)<br>Reliability of supply and transparency of tariffs index (0–8)<br><b>Registering property</b> (rank)<br>DTF score for registering property (0–100)<br>Procedures (number)<br>Time (days)<br>Cost (% of property value)<br>Quality of land administration index (0–30)<br><b>SOLOMON ISLANDS</b><br>Ease of doing business rank (1–190)<br>Starting a business (rank)<br>DTF score for starting a business (0–100)   | 19<br>89.16<br>5<br>38<br>107.1<br>8<br>36<br>77.05<br>5<br>49.5<br>2.0<br>23.5<br>116   | E<br>P<br>T<br>T<br>P   |
| DTF score for getting electricity (0–100) Procedures (number) Time (days) Cost (% of income per capita) Reliability of supply and transparency of tariffs index (0–8) Registering property (rank) DTF score for registering property (0–100) Procedures (number) Time (days) Cost (% of property value) Quality of land administration index (0–30) SOLOMON ISLANDS Ease of doing business rank (1–190) Starting a business (nank) DTF score for starting a business (0–100) Procedures (number) Time (days)   | 19<br>89.16<br>5<br>38<br>107.1<br>8<br><b>36</b><br>77.05<br>5<br>49.5<br>2.0<br>23.5<br><b>116</b><br>94<br>85.42<br>7<br>7<br>9   | E<br>P<br>P<br>T<br>T<br>T<br>T<br>P<br>P<br>C<br>C<br>C<br>C<br>C<br>C<br>C<br>C<br>C<br>C<br>C<br>C |
| DTF score for getting electricity (0–100) Procedures (number) Time (days) Cost (% of income per capita) Reliability of supply and transparency of tariffs index (0–8) Registering property (rank) DTF score for registering property (0–100) Procedures (number) Time (days) Cost (% of property value) Quality of land administration index (0–30) SOLOMON ISLANDS Ease of doing business rank (1–190) Starting a business (rank) DTF score for starting a business (0–100) Procedures (number) Time (days) Cost (% of income per capita)   | 19<br>89.16<br>5<br>38<br>107.1<br>8<br>36<br>77.05<br>5<br>49.5<br>2.0<br>0<br>23.5<br><b>116</b><br>94<br>85.42<br>7   | E<br>P<br>P<br>T<br>T<br>T<br>T<br>P<br>P<br>C<br>C<br>C<br>C<br>C<br>C<br>S<br>S                     |
| DTF score for getting electricity (0–100) Procedures (number) Time (days) Cost (% of income per capita) Reliability of supply and transparency of tariffs index (0–8) Registering property (rank) DTF score for registering property (0–100) Procedures (number) Time (days) Cost (% of property value) Quality of land administration index (0–30) SOLOMION ISLANIDS Ease of doing business rank (1–190) Starting a business (rank) DTF score for starting a business (0–100) Procedures (number) Time (days) Cost (% of income per capita) Minimum capital (% of income per capita)  | 19<br>89.16<br>5<br>38<br>107.1<br>8<br>36<br>77.05<br>5<br>49.5<br>2.0<br>23.5<br><b>116</b><br>94<br>85.42<br>7<br>9<br>9<br>28.9<br>0.0<br>57   | E<br>P<br>P<br>P<br>T<br>T<br>T<br>T<br>T<br>T<br>C<br>C<br>C<br>C<br>C<br>C<br>C<br>C<br>C<br>C<br>C |
| DTF score for getting electricity (0–100) Procedures (number) Time (days) Cost (% of income per capita) Reliability of supply and transparency of tariffs index (0–8) Registering property (rank) DTF score for registering property (0–100) Procedures (number) Time (days) Cost (% of property value) Quality of land administration index (0–30) SOLOMON ISLANDS Ease of doing business rank (1–190) Starting a business (rank) DTF score for starting a business (0–100) Procedures (number) Time (days) Cost (% of income per capita) Minimum capital (% of income per capita) DEaling with construction permits (rank) DTF score for dealing with construction permits (0–100)   | 19<br>89.16<br>5<br>38<br>107.1<br>8<br><b>77.05</b><br>5<br>49.5<br>2.0<br>23.5<br><b>116</b><br>94<br><b>85.42</b><br>7<br>9<br>28.9<br>0.0<br>57<br>72.74   | E<br>P<br>P<br>P<br>T<br>T<br>T<br>T<br>T<br>T<br>C<br>C<br>C<br>C<br>C<br>C<br>C<br>C<br>C<br>C<br>C |
| DTF score for getting electricity (0–100) Procedures (number) Time (days) Cost (% of income per capita) Reliability of supply and transparency of tariffs index (0–8) Registering property (rank) DTF score for registering property (0–100) Procedures (number) Time (days) Cost (% of property value) Quality of land administration index (0–30) SOLOMON ISLANDS Ease of doing business rank (1–190) Starting a business (rank) DTF score for starting a business (0–100) Procedures (number) Time (days) Cost (% of income per capita) Minimum capital (% of income per capita) DEF score for dealing with construction permits (0–100) Procedures (number)  | 19<br>89.16<br>5<br>38<br>107.1<br>8<br>36<br>77.05<br>5<br>49.5<br>2.0<br>23.5<br><b>116</b><br>94<br>85.42<br>7<br>9<br>9<br>28.9<br>0.0<br>57   | E<br>P<br>P<br>P<br>T<br>T<br>T<br>T<br>T<br>T<br>C<br>C<br>C<br>C<br>C<br>C<br>C<br>C<br>C<br>C<br>C |
| DTF score for getting electricity (0–100) Procedures (number) Time (days) Cost (% of income per capita) Reliability of supply and transparency of tariffs index (0–8) Registering property (rank) DTF score for registering property (0–100) Procedures (number) Time (days) Cost (% of property value) Quality of land administration index (0–30) SOLOMON ISLANDS Ease of doing business rank (1–190) Starting a business (rank) DTF score for starting a business (0–100) Procedures (number) Time (days) Cost (% of income per capita) Minimum capital (% of income per mits (0–100) Procedures (number) Time (days) Cost (% of income per capita) Cost (% of income per capita)   | 19<br>89.16<br>5<br>38<br>107.1<br>8<br>77.05<br>5<br>49.5<br>2.0<br>23.5<br><b>116</b><br>94<br>85.42<br>7<br>7<br>9<br>28.9<br>0.5<br>7<br>72.74<br>13   | E<br>P<br>P<br>T<br>T<br>T<br>T<br>P<br>P<br>P<br>C<br>C<br>C<br>C<br>C<br>C<br>C<br>C<br>C<br>C<br>C |
| DTF score for getting electricity (0–100) Procedures (number) Time (days) Cost (% of income per capita) Reliability of supply and transparency of tariffs index (0–8) Registering property (rank) DTF score for registering property (0–100) Procedures (number) Time (days) Cost (% of property value) Quality of land administration index (0–30) SOLOMION ISLANIDS Ease of doing business (rank) DTF score for starting a business (0–100) Procedures (number) Time (days) Cost (% of income per capita) Minimum capital (% of income per capita) DTF score for dealing with construction permits (0–100) Procedures (number) Time (days) Cost (% of income per capita) Cost (% of income per capita) DTF score for dealing with construction permits (0–100) Procedures (number) Time (days) Cost (% of warehouse value) Building quality control index (0–15)   | 19<br>89.16<br>5<br>38<br>107.1<br>8<br>77.05<br>5<br>49.5<br>2.0<br>23.5<br><b>116</b><br>94<br>85.42<br>7<br>7<br>9<br>28.9<br>0.0<br>7<br>57<br>72.74<br>13<br>98<br>1.3<br>7.5   | E<br>P<br>P<br>T<br>T<br>T<br>T<br>T<br>T<br>P<br>P<br>C<br>C<br>C<br>C<br>C<br>C<br>C<br>C<br>C<br>C |
| DTF score for getting electricity (0–100) Procedures (number) Time (days) Cost (% of income per capita) Reliability of supply and transparency of tariffs index (0–8) Registering property (rank) DTF score for registering property (0–100) Procedures (number) Time (days) Cost (% of property value) Quality of land administration index (0–30) SOLOMON ISLANDS Ease of doing business rank (1–190) Starting a business (rank) DTF score for starting a business (0–100) Procedures (number) Time (days) Cost (% of income per capita) Minimum capital (% of income per capita) DTF score for dealing with construction permits (0–100) Procedures (number) Time (days) Cost (% of warehouse value) Building quality control index (0–15) Getting electricity (rank) DTF score for getting electricity (0–100)   | 19<br>89.16<br>5<br>38<br>107.1<br>8<br>49.5<br>2.0<br>23.5<br><b>116</b><br>94<br>85.42<br>7<br>9<br>9<br>28.9<br>0.57<br>72.74<br>13<br>98<br>13.5<br>57<br>72.74<br>13<br>98<br>13.5<br>57  | E<br>P<br>P<br>T<br>T<br>T<br>T<br>T<br>P<br>P<br>C<br>C<br>C<br>C<br>C<br>C<br>C<br>C<br>C<br>C<br>C |
| DTF score for getting electricity (0–100) Procedures (number) Time (days) Cost (% of income per capita) Reliability of supply and transparency of tariffs index (0–8) Registering property (rank) DTF score for registering property (0–100) Procedures (number) Time (days) Cost (% of property value) Quality of land administration index (0–30) SOLOMON ISLANIDS Ease of doing business rank (1–190) Starting a business (rank) DTF score for starting a business (0–100) Procedures (number) Time (days) Cost (% of income per capita) Minimum capital (% of income per capita) Minimum capital (% of income per capita) DTF score for dealing with construction permits (0–100) Procedures (number) Time (days) Cost (% of warehouse value) Building quality control index (0–15) Getting electricity (rank) DTF score for getting electricity (0–100) Procedures (number) Time (days) Cost (% of methods value) Building quality control index (0–15)   | 19<br>89.16<br>5<br>38<br>107.1<br>8<br>77.05<br>5<br>49.5<br>2.0<br>23.5<br><b>116</b><br>94<br>85.42<br>7<br>7<br>9<br>28.9<br>0.0<br>7<br>57<br>72.74<br>13<br>98<br>1.3<br>7.5<br>113<br>63.10<br>4  | E<br>P<br>P<br>P<br>P<br>P<br>P<br>P<br>P<br>P<br>P<br>P<br>P<br>P<br>P<br>P<br>P<br>P<br>P<br>P      |
| DTF score for getting electricity (0–100) Procedures (number) Time (days) Cost (% of income per capita) Reliability of supply and transparency of tariffs index (0–8) Registering property (rank) DTF score for registering property (0–100) Procedures (number) Time (days) Cost (% of property value) Quality of land administration index (0–30) SOLOMION ISLANIDS Ease of doing business rank (1–190) Starting a business (rank) DTF score for starting a business (0–100) Procedures (number) Time (days) Cost (% of income per capita) Minimum capital (% of income per capita) DTF score for dealing with construction permits (0–100) Procedures (number) Time (days) Cost (% of such per capita) DTF score for dealing with construction permits (0–100) Procedures (number) Time (days) Cost (% of such per capita) DTF score for getting electricity (0–100) Procedures (number) Time (days) Cost (% of perting electricity (0–100) PTocedures (number) Time (days) Cost (% of perting electricity (0–100) PTocedures (number) Time (days) Cost (% of perting electricity (0–100) PTocedures (number) Time (days)   | 19<br>89.16<br>5<br>38<br>107.1<br>8<br>49.5<br>2.0<br>23.5<br><b>116</b><br>94<br>85.42<br>7<br>9<br>9<br>28.9<br>0.57<br>72.74<br>13<br>98<br>13.5<br>57<br>72.74<br>13<br>98<br>13.5<br>57  | E<br>P<br>P<br>T<br>T<br>T<br>T<br>T<br>P<br>P<br>C<br>C<br>C<br>C<br>C<br>C<br>C<br>C<br>C<br>C<br>C |
| DTF score for getting electricity (0–100) Procedures (number) Time (days) Cost (% of income per capita) Reliability of supply and transparency of tariffs index (0–8) Registering property (rank) DTF score for registering property (0–100) Procedures (number) Time (days) Cost (% of property value) Quality of land administration index (0–30) SOLOMON ISLANDS Ease of doing business rank (1–190) Starting a business (nank) DTF score for starting a business (0–100) Procedures (number) Time (days) Cost (% of income per capita) Minimum capital (% of income per capita) DTF score for dealing with construction permits (0–100) Procedures (number) Time (days) Cost (% of warehouse value) Building quality control index (0–15) Getting electricity (rank) DTF score for getting electricity (0–100) Procedures (number) Time (days) Cost (% of mome per capita)   | 19<br>89.16<br>5<br>38<br>107.1<br>8<br>36<br>77.05<br>5<br>49.5<br>2.0<br>23.5<br><b>116</b><br>94<br>85.42<br>7<br>9<br>28.9<br>0.0<br>57<br>72.74<br>13<br>98<br>1.3<br>7.5<br>113<br>63.10<br>4<br>53  | E<br>P<br>P<br>P<br>P<br>P<br>P<br>P<br>P<br>P<br>P<br>P<br>P<br>C<br>C<br>C<br>C<br>C<br>C<br>C      |
| DTF score for getting electricity (0–100) Procedures (number) Time (days) Cost (% of income per capita) Reliability of supply and transparency of tariffs index (0–8) Registering property (rank) DTF score for registering property (0–100) Procedures (number) Time (days) Cost (% of property value) Quality of land administration index (0–30) SOLOMON ISLANDS Ease of doing business rank (1–190) Starting a business (rank) DTF score for starting a business (0–100) Procedures (number) Time (days) Cost (% of income per capita) Minimum capital (% of income per capita) Minimum capital (% of income per capita) DTF score for dealing with construction permits (0–100) Procedures (number) Time (days) Cost (% of warehouse value) Building quality control index (0–15) Getting electricity (rank) DTF score for getting electricity (0–100) Procedures (number) Time (days) Cost (% of income per capita) Reliability of supply and transparency of tariffs index (0–8) Registering property (rank)  | 19<br>89.16<br>5<br>38<br>107.1<br>8<br>49.5<br>2.0<br>23.5<br><b>116</b><br>94<br>85.42<br>9<br>9<br>28.9<br>0.0<br>57<br>72.74<br>13<br>98<br>1.3<br>53<br>1,273.7<br>0<br>152   | E<br>P<br>P<br>P<br>P<br>P<br>P<br>P<br>P<br>P<br>P<br>P<br>P<br>P<br>P<br>P<br>P<br>P<br>P<br>P      |
| DTF score for getting electricity (0–100)<br>Procedures (number)<br>Time (days)<br>Cost (% of income per capita)<br>Reliability of supply and transparency of tariffs index (0–8)<br>Registering property (rank)<br>DTF score for registering property (0–100)<br>Procedures (number)<br>Time (days)<br>Cost (% of property value)<br>Quality of land administration index (0–30)<br>SOLOMON ISLANDS<br>Ease of doing business rank (1–190)<br>Starting a business (rank)<br>DTF score for starting a business (0–100)<br>Procedures (number)<br>Time (days)<br>Cost (% of income per capita)<br>Minimum capital (% of income per capita)<br>Dealing with construction permits (0–100)<br>Procedures (number)<br>Time (days)<br>Cost (% of warehouse value)<br>Building quality control index (0–15)<br>Getting electricity (rank)<br>DTF score for getting electricity (0–100)<br>Procedures (number)<br>Time (days)<br>Cost (% of income per capita)<br>Reliability of supply and transparency of tariffs index (0–8)<br>Registering property (rank)<br>DTF score for registering property (0–100)   | 19<br>89.16<br>5<br>38<br>107.1<br>8<br>49.5<br>2.0<br>23.5<br><b>116</b><br>9<br>485.42<br>7<br>9<br>28.9<br>0.0<br>57<br>72.74<br>13<br>98<br>1.3<br>7.5<br>113<br>63.10<br>453<br>1,273.7<br>0  | E<br>P<br>P<br>P<br>P<br>P<br>P<br>P<br>P<br>P<br>P<br>P<br>P<br>P<br>P<br>P<br>P<br>P<br>P<br>P      |
| DTF score for getting electricity (0–100) Procedures (number) Time (days) Cost (% of income per capita) Reliability of supply and transparency of tariffs index (0–8) Registering property (rank) DTF score for registering property (0–100) Procedures (number) Time (days) Cost (% of property value) Quality of land administration index (0–30) SOLOMION ISLANIDS Ease of doing business rank (1–190) Starting a business (rank) DTF score for starting a business (0–100) Procedures (number) Time (days) Cost (% of income per capita) Minimum capital (% of income per capita) DTF score for dealing with construction permits (0–100) Procedures (number) Time (days) Cost (% of income per capita) DTF score for dealing with construction permits (0–100) Procedures (number) Time (days) Cost (% of of income per capita) DTF score for getting electricity (0–100) Procedures (number) Time (days) Cost (% of income per capita) DTF score for getting electricity (0–100) Procedures (number) Time (days) Cost (% of income per capita) DTF score for getting electricity (0–100) PTocedures (number) Time (days) Cost (% of income per capita) DTF score for getting electricity (0–100) PTocedures (number) Time (days) Cost (% of income per capita) DTF score for getting electricity (0–100) PTocedures (number) Time (days) Cost (% of income per capita) DTF score for getting electricity (0–100) PTocedures (number) Time (days) Cost (% of income per capita) DTF score for getting electricity (0–100) PTocedures (number) Time (days) Cost (% of income per capita) DTF score for getting electricity (0–100) PTocedures (number) Time (days) Cost (% of income per capita) | 19<br>89.16<br>5<br>38<br>107.1<br>8<br>77.05<br>5<br>49.5<br>2.0<br>23.5<br><b>116</b><br>94<br>85.42<br>7<br>7<br>9<br>28.9<br>0.0<br>7<br>27.74<br>13<br>98<br>1.3<br>7.5<br>5<br>72.74<br>13<br>98<br>1.3<br>7.5<br>5<br>71.72,73.7<br>7<br>0<br>0<br>152<br>47.37 | E<br>P<br>P<br>P<br>P<br>P<br>P<br>P<br>P<br>P<br>P<br>P<br>P<br>P<br>P<br>P<br>P<br>P<br>P<br>P      |
| Ease of doing business rank (1–190) Starting a business (rank) DTF score for starting a business (0–100) Procedures (number) Time (days) Cost (% of income per capita) Dealing with construction permits (rank) DTF score for dealing with construction permits (0–100) Procedures (number) Time (days) Cost (% of warehouse value) Building quality control index (0–15) Getting electricity (rank) DTF score for getting electricity (0–100) Procedures (number) Time (days) Cost (% of income per capita) Reliability of supply and transparency of tariffs index (0–8) Registering property (rank) DTF score for registering property (0–100) Procedures (number) Time (days) Cost (% of income per capita) Reliability of supply and transparency of tariffs index (0–8) Registering property (rank) DTF score for registering property (0–100) Procedures (number) Time (days)   | 19<br>89.16<br>5<br>38<br>107.1<br>8<br>49.5<br>2.0<br>23.5<br><b>116</b><br>94<br>85.42<br>9<br>28.9<br>0.0<br>57<br>72.74<br>13<br>98<br>1.3<br>53<br>1,273.7<br>0<br>53<br>1,273.7<br>0<br>52<br>47.37<br>1,273.7<br>0<br>86.5                                      | E<br>P<br>P<br>P<br>P<br>P<br>P<br>P<br>P<br>P<br>P<br>P<br>P<br>P<br>P<br>P<br>P<br>P<br>P<br>P      |

| 🗸 R  | eform making it e  |
|--|--|
| OECD high income<br>Overall distance to frontier (DTF) score (0–100  | ) 74.90  |
| Getting credit (rank)<br>DTF score for getting credit (0–100)<br>Strength of legal rights index (0–12)<br>Depth of credit information index (0–8)<br>Credit bureau coverage (% of adults)<br>Credit tregistry coverage (% of adults)   | 55<br>65.00<br>7<br>6<br>79.4<br>3.2   |
| Protecting minority investors (rank)<br>DTF score for protecting minority investors (0–100)<br>Extent of disclosure index (0–10)<br>Extent of director liability index (0–10)<br>Extent of shareholder suits index (0–10)<br>Extent of shareholder rights index (0–10)<br>Extent of corporate transparency index (0–10)  | 89<br>53.33<br>4<br>7<br>6<br>6<br>6<br>6  |
| Paying taxes (rank)         DTF score for paying taxes (0–100)         Payments (number per year)         Time (hours per year)         Total tax and contribution rate (% of profit)         Postfiling index (0–100)   | 49<br>79.88<br>8<br>192<br>51.6<br>87.17   |
| OECD high income<br>Overall distance to frontier (DTF) score (0–100  | ) 75.42  |
| Getting credit (rank)         DIF score for getting credit (0–100)         Strength of legal rights index (0–12)         Depth of credit information index (0–8)         Credit burgau coverage (% of adults)         Credit urequistry coverage (% of adults)         Protecting minority investors (rank)         DIF score for protecting minority investors (0–100)         Extent of disclosure index (0–10)         Ease of shareholder suits index (0–10)         Ease of shareholder rights index (0–10)         Extent of ownership and control index (0–10)         Extent of corporate transparency index (0–10)         Protecting transparency index (0–10)         Extent of corporate transparency index (0–10)         Paying taxes (rank)         DIF score for paying taxes (0–100)         Payments (number per year)         Total tax and contribution rate (% of profit)         Postifiling index (0–100) | 105<br>45.00<br>3<br>6<br>0.0<br>100.0<br>24<br>70.00<br>5<br>9<br>8<br>8<br>8<br>8<br>8<br>6<br>6<br>6<br>77.78<br>10<br>245<br>31.0<br>59.94 |
| East Asia & Pacific  |  |
| Overall distance to frontier (DTF) score (0–100<br>Getting credit (rank)<br>DTF score for getting credit (0–100)<br>Strength of legal rights index (0–12)<br>Depth of credit information index (0–8)<br>Credit bureau coverage (% of adults)<br>Credit registry coverage (% of adults)   | 90<br>50.00<br>10<br>0<br>1.1<br>0.0   |
| Protecting minority investors (rank)<br>DTF score for protecting minority investors (0–100)<br>Extent of disclosure index (0–10)<br>Extent of director liability index (0–10)<br>Ease of shareholder rights index (0–10)<br>Extent of shareholder rights index (0–10)<br>Extent of ownership and control index (0–10)<br>Extent of corporate transparency index (0–10)   | 108<br>50.00<br>3<br>7<br>9<br>7<br>3<br>1   |
| Paying taxes (rank)         DTF score for paying taxes (0–100)         Payments (number per year)         Time (hours per year)         Total tax and contribution rate (% of profit)         Postfiling index (0–100)   | 37<br>83.81<br>34<br>80<br>32.0<br>100.00  |

| ang it                 | easier to do business X Change making it more diffice<br>GNI per capita (US\$)                    | ult to do business<br>16,810 |
|------------------------|---|------------------------------|
| 4.90                   | Population  | 5,428,704                    |
| 55                     | Trading across borders (rank)   | 1                            |
| 5.00<br>7              | DTF score for trading across borders (0–100)<br>Time to export                                    | 100.00                       |
| 6                      | Documentary compliance (hours)  | 1                            |
| 79.4<br>3.2            | Border compliance (hours)<br>Cost to export   | 0                            |
| 00                     | Documentary compliance (US\$)   | 0                            |
| 89<br>3.33             | Border compliance (US\$)<br>Time to import  | 0                            |
| 3<br>4                 | Documentary compliance (hours)  | 1<br>0                       |
| 7                      | Border compliance (hours)<br>Cost to import   | 0                            |
| 6<br>6                 | Documentary compliance (US\$)<br>Border compliance (US\$)   | 0                            |
| 6                      |   |                              |
| 49                     | <ul> <li>Enforcing contracts (rank)</li> <li>DTF score for enforcing contracts (0–100)</li> </ul> | 84<br>58.63                  |
| <mark>9.88</mark><br>8 | Time (days)   | 775<br>30.6                  |
| o<br>192               | Cost (% of claim)<br>Quality of judicial processes index (0–18)                                   | 11.5                         |
| 51.6<br>7.17           | Resolving insolvency (rank)   | 42                           |
|                        | DTF score for resolving insolvency (0–100)  | 66.08                        |
|                        | Time (years)<br>Cost (% of estate)  | 4.0<br>18.0                  |
|                        | Recovery rate (cents on the dollar)   | 47.3                         |
|                        | Strength of insolvency framework index (0–16)   | 13.0                         |
| 5.42                   | GNI per capita (US\$) Population  | 21,660<br>2,064,845          |
| 105                    | Trading across borders (rank)   | 1                            |
| 5.00                   | DTF score for trading across borders (0–100)  | 100.00                       |
| 3<br>6                 | Time to export<br>Documentary compliance (hours)  | 1                            |
| 0.0                    | Border compliance (hours)   | 0                            |
| 00.0                   | Cost to export<br>Documentary compliance (US\$)   | 0                            |
| 24                     | Border compliance (US\$)  | 0                            |
| 0.00<br>5              | Time to import<br>Documentary compliance (hours)  | 1                            |
| 9<br>8                 | Border compliance (hours)<br>Cost to import   | 0                            |
| 8                      | Documentary compliance (US\$)   | 0                            |
| 6<br>6                 | Border compliance (US\$)  | 0                            |
|                        | Enforcing contracts (rank)  | 122                          |
| 58<br>7.78             | DTF score for enforcing contracts (0–100)<br>Time (days)  | 52.97<br>1,160               |
| 10                     | Cost (% of claim)   | 12.7                         |
| 245<br>31.0            | Quality of judicial processes index (0–18)  | 10.5                         |
| 9.94                   | Resolving insolvency (rank)<br>DTF score for resolving insolvency (0–100)                         | 10<br>83.69                  |
|                        | Time (years)  | 0.8                          |
|                        | Cost (% of estate)<br>Recovery rate (cents on the dollar)   | 4.0<br>88.7                  |
|                        | Strength of insolvency framework index (0–16)   | 11.5                         |
| 0.42                   | GNI per capita (US\$)   | 1,880                        |
| 8.13                   | Population  | 599,419                      |
| 90<br>0.00             | Trading across borders (rank)<br>DTF score for trading across borders (0–100)                     | 156<br>53.45                 |
| 10<br>0                | Time to export  | 60                           |
| 1.1                    | Documentary compliance (hours)<br>Border compliance (hours)                                       | 110                          |
| 0.0                    | Cost to export<br>Documentary compliance (US\$)   | 257                          |
| 108                    | Border compliance (US\$)  | 630                          |
| 0.00<br>3              | Time to import<br>Documentary compliance (hours)  | 37                           |
| 7                      | Border compliance (hours)   | 108                          |
| 9<br>7                 | Cost to import<br>Documentary compliance (US\$)   | 215                          |
| 3<br>1                 | Border compliance (US\$)  | 740                          |
|                        | Enforcing contracts (rank)  | 156                          |
| 37<br>3.81             | DTF score for enforcing contracts (0–100)<br>Time (days)  | 43.49<br>497                 |
| 34                     | Cost (% of claim)   | 78.9                         |
| 80<br>32.0             | Quality of judicial processes index (0–18)  | 9.0                          |
| 0.00                   | Resolving insolvency (rank)   | 143                          |
|                        | DTF score for resolving insolvency (0–100)<br>Time (years)  | 31.95<br>1.0                 |
|                        | Cost (% of estate)<br>Recovery rate (cents on the dollar)   | 38.0<br>24.5                 |
|                        | Strongth of incoluonau framowork index (0, 16)  | 24.3                         |

Strength of insolvency framework index (0-16)

6.0

14,317,996

X Change making it more difficult to do business

SOMALIA Ease of doing business rank (1–190) 190 Starting a business (rank) 187 DTF score for starting a business (0-100) 45.77 Procedures (number) 9 70 Time (davs) Cost (% of income per capita) 203.6 Minimum capital (% of income per capita) 0.0 Dealing with construction permits (rank) 186 DTF score for dealing with construction permits (0–100) Procedures (number) 0.00 no practice Time (davs) no practice Cost (% of warehouse value) no practice Building quality control index (0-15) 0.0 Getting electricity (rank) 187 DTF score for getting electricity (0-100) 0.00 Procedures (number) no practice Time (days) no practice Cost (% of income per capita) no practice Reliability of supply and transparency of tariffs index (0-8) 0 Registering property (rank) 150 DTF score for registering property (0-100) 47.83 Procedures (number) 188 Time (days) Cost (% of property value) 1.6 Quality of land administration index (0-30) 7.5 SOUTH AFRICA Ease of doing business rank (1-190) 82 Starting a business (rank) 136 DTF score for starting a business (0-100) 79.97 Procedures (number) 45 Time (days) Cost (% of income per capita) 0.2 Minimum capital (% of income per capita) 0.0 Dealing with construction permits (rank) 94 DTF score for dealing with construction permits (0-100) 67.53 Procedures (number) 20 Time (days) 149 Cost (% of warehouse value) 1.6 Building quality control index (0-15) 11.0 112 Getting electricity (rank) DTF score for getting electricity (0-100) 63.21 Procedures (number) 4 84 Time (davs) Cost (% of income per capita) 146.6 Reliability of supply and transparency of tariffs index (0-8) 0 107 Registering property (rank) DTF score for registering property (0-100) 58.43 Procedures (number) Time (days) 23 Cost (% of property value) 7.6 Quality of land administration index (0-30) 13.5 SOUTH SUDAN ase of doing business rank (1–190) 18 X Starting a business (rank) 181 DTF score for starting a business (0-100) 55.68 Procedures (number) 12 13 Time (davs) Cost (% of income per capita) 305.0 Minimum capital (% of income per capita) 0.0 Dealing with construction permits (rank) 178 DTF score for dealing with construction permits (0-100) 42.54 Procedures (number) 23 Time (days) 124 Cost (% of warehouse value) 15.3 Building quality control index (0-15) 7.0 Getting electricity (rank) 187 DTF score for getting electricity (0-100) 0.00 Procedures (number) no practice Time (days) no practice Cost (% of income per capita) no practice Reliability of supply and transparency of tariffs index (0-8) 0 181

| Registering property (rank)                 | 181   |
|---|-------|
| DTF score for registering property (0–100)  | 31.79 |
| Procedures (number)                         | 9     |
| Time (days)                                 | 50    |
| Cost (% of property value)                  | 14.9  |
| Quality of land administration index (0-30) | 5.0   |
|   |       |

 Reform making it easier to do business Sub-Saharan Africa GNI per capita (US\$) Overall distance to frontier (DTF) score (0–100) 19.98 opulation Getting credit (rank) 186 DTF score for getting credit (0-100) 0.00 Strength of legal rights index (0-12) 0 0 Depth of credit information index (0-8) Credit bureau coverage (% of adults) 0.0 Credit registry coverage (% of adults) 0.0 Protecting minority investors (rank) 190 DTF score for protecting minority investors (0–100) Extent of disclosure index (0–10) 0.00 0 Extent of director liability index (0-10) 0 Ease of shareholder suits index (0-10) 0 Extent of shareholder rights index (0-10) 0 Extent of ownership and control index (0-10) 0 Extent of corporate transparency index (0-10) 0 Paying taxes (rank) 190 DTF score for paying taxes (0-100) 0.00 Payments (number per year) no practice Time (hours per year) no practice Total tax and contribution rate (% of profit) no practice Postfiling index (0-100) no practice Sub-Saharan Africa Overall distance to frontier (DTF) score (0-100) 64.89 Getting credit (rank) 68 DTF score for getting credit (0-100) 60.00 Strength of legal rights index (0-12) 5 Depth of credit information index (0-8) Credit bureau coverage (% of adults) 64.4 Credit registry coverage (% of adults) 0.0 Protecting minority investors (rank) 24 DTF score for protecting minority investors (0-100) 70.00 Extent of disclosure index (0-10) Extent of director liability index (0-10) 8 Ease of shareholder suits index (0–10) Extent of shareholder rights index (0–10) 8 8 Extent of ownership and control index (0-10) 6 Extent of corporate transparency index (0-10) 4 Paying taxes (rank) 46 DTF score for paying taxes (0–100) Payments (number per year) 80.02 210 Time (hours per year) Total tax and contribution rate (% of profit) 28.9 Postfiling index (0-100) 55.45 Sub-Saharan Africa erall distance to frontier (DTF) score (0–100) 32.86 Getting credit (rank) DTF score for getting credit (0-100) 10.00 Strength of legal rights index (0-12) 2 Depth of credit information index (0-8) 0 Credit bureau coverage (% of adults) 0.0 Credit registry coverage (% of adults) 0.0 Protecting minority investors (rank) 177 DTF score for protecting minority investors (0-100) 26.67 Extent of disclosure index (0-10) Extent of director liability index (0-10) Ease of shareholder suits index (0-10) Extent of shareholder rights index (0–10) 2 Extent of ownership and control index (0-10) 3 Extent of corporate transparency index (0-10) 3 Paying taxes (rank) 66 DTF score for paying taxes (0–100) Payments (number per year) 76.75 37

| ropulation   | 14,317,330                        |
|--|-----------------------------------|
| Trading across borders (rank)<br>DTF score for trading across borders (0–100)  | 160<br>51.60                      |
| <i>Time to export</i><br>Documentary compliance (hours)<br>Border compliance (hours)                                 | 73<br>44                          |
| Cost to export<br>Documentary compliance (US\$)<br>Border compliance (US\$)  | 350<br>495                        |
| <i>Time to import</i><br>Documentary compliance (hours)<br>Border compliance (hours)                                 | 76<br>85                          |
| Cost to import<br>Documentary compliance (US\$)<br>Border compliance (US\$)  | 300<br>952                        |
| Enforcing contracts (rank)<br>DTF score for enforcing contracts (0–100)<br>Time (days)                               | 110<br>54.58<br>575               |
| Cost (% of claim)<br>Quality of judicial processes index (0–18)  | 21.4<br>4.5                       |
| Resolving insolvency (rank)<br>DTF score for resolving insolvency (0–100)  | 168<br>0.00                       |
| Time (years)<br>Cost (% of estate)<br>Recovery rate (cents on the dollar)  | no practice<br>no practice<br>0.0 |
| Strength of insolvency framework index (0–16)  | 0.0                               |
| GNI per capita (US\$) Population   | 5,480<br>55,908,865               |
|  |                                   |
| Trading across borders (rank)<br>DTF score for trading across borders (0–100)<br>Time to export                      | 147<br>58.01                      |
| Documentary compliance (hours)<br>Border compliance (hours)<br><i>Cost to export</i>                                 | 68<br>100                         |
| Documentary compliance (US\$)<br>Border compliance (US\$)<br>Time to import  | 170<br>428                        |
| Documentary compliance (hours)<br>Border compliance (hours)<br>Cost to import  | 36<br>144                         |
| Documentary compliance (US\$)<br>Border compliance (US\$)  | 213<br>657                        |
| Enforcing contracts (rank)<br>DTF score for enforcing contracts (0–100)  | 115<br>54.10                      |
| Time (days)  | 600                               |
| Cost (% of claim)<br>Quality of judicial processes index (0–18)  | 33.2<br>7.0                       |
| Resolving insolvency (rank)<br>DTF score for resolving insolvency (0–100)  | 55<br>57.59                       |
| Time (years)<br>Cost (% of estate)   | 2.0<br>18.0                       |
| Recovery rate (cents on the dollar)<br>Strength of insolvency framework index (0–16)                                 | 34.4<br>12.5                      |
| GNI per capita (US\$)  | 182                               |
| Population   | 12,230,730                        |
| Trading across borders (rank)<br>DTF score for trading across borders (0–100)  | 178<br>26.19                      |
| <i>Time to export</i><br>Documentary compliance (hours)<br>Border compliance (hours)                                 | 192<br>146                        |
| Cost to export<br>Documentary compliance (US\$)<br>Border compliance (US\$)  | 194<br>763                        |
| <i>Time to import</i><br>Documentary compliance (hours)<br>Border compliance (hours)                                 | 360<br>179                        |
| Cost to import<br>Documentary compliance (US\$)<br>Border compliance (US\$)  | 350<br>781                        |
| Enforcing contracts (rank)   | 81                                |
| DTF score for enforcing contracts (0–100)  | 58.99                             |
| Time (days)<br>Cost (% of claim)   | 228<br>30.0                       |
| Quality of judicial processes index (0–18)   | 3.5                               |
| <b>Resolving insolvency</b> (rank)   | 168<br>0.00                       |
| DTF score for resolving insolvency (0–100)<br>Time (years)   | no practice                       |
| Cost (% of estate)<br>Recovery rate (cents on the dollar)  | no practice<br>0.0                |
| Strength of insolvency framework index (0–16)  | 0.0                               |
| ion-weighted average for the two largest business cities<br>number), time (days) and cost (% of income per capita) a |                                   |

Note: Most indicator sets refer to a case scenario in the largest business city of an economy, though for 11 economies the data are a population indicators a result of "no practice" may be recorded for an economy, see the data notes for more details. In starting a business, procedures (number), time (days) and cost (% of income per capita) are calculated as the average of both men and women. For the postfiling index, a result of "not applicable" may be recorded for an economy

210

31.4

95.87

Time (hours per year)

Postfiling index (0-100)

Total tax and contribution rate (% of profit)

| SPAIN   |                   | OECD high income   |
|---|-------------------|--|
| Ease of doing business rank (1–190)   | 28                | Overall distance to fron                                     |
| Starting a business (rank)  | 86                | Getting credit (rank)  |
| DTF score for starting a business (0–100)<br>Procedures (number)  | 86.65<br>7        | DTF score for getting credit<br>Strength of legal rights ind |
| Time (days)   | 13                | Depth of credit information                                  |
| Cost (% of income per capita)   | 4.8               | Credit bureau coverage (%                                    |
| Minimum capital (% of income per capita)  | 12.5              | Credit registry coverage (%                                  |
| Dealing with construction permits (rank)  | 123               | Protecting minority inv                                      |
| DTF score for dealing with construction permits (0–100)   | 63.50<br>15       | DTF score for protecting m                                   |
| Procedures (number)<br>Time (days)  | 208               | Extent of disclosure index<br>Extent of director liability i |
| Cost (% of warehouse value)   | 5.4               | Ease of shareholder suits i                                  |
| Building quality control index (0–15)   | 11.0              | Extent of shareholder right<br>Extent of ownership and o     |
| Getting electricity (rank)  | 42                | Extent of corporate transp                                   |
| DTF score for getting electricity (0–100)   | 82.99<br>5        | Daving taxos (rapk)  |
| Procedures (number)<br>Time (days)  | 5<br>95           | Paying taxes (rank)<br>DTF score for paying taxes            |
| Cost (% of income per capita)   | 100.1             | Payments (number per yea                                     |
| Reliability of supply and transparency of tariffs index (0–8)   | 8                 | Time (hours per year)  |
| Podictoring property (repk)   | 53                | Total tax and contribution                                   |
| Registering property (rank)<br>DTF score for registering property (0–100)   | 73.88             | Postfiling index (0–100)                                     |
| Procedures (number)   | 5                 |  |
| Time (days)   | 12.5              |  |
| Cost (% of property value)<br>Quality of land administration index (0–30)   | 6.1<br>22.5       |  |
| SRI LANKA   | 22.3              | South Asia   |
| Ease of doing business rank (1–190)   | 111               | Overall distance to from                                     |
| Starting a business (rank)  | 77                | Getting credit (rank)  |
| DTF score for starting a business (0–100)   | 87.74             | DTF score for getting credi                                  |
| Procedures (number)<br>Time (days)  | 7                 | Strength of legal rights ind<br>Depth of credit information  |
| Cost (% of income per capita)   | 10.4              | Credit bureau coverage (%                                    |
| Minimum capital (% of income per capita)  | 0.0               | Credit registry coverage (%                                  |
| Dealing with construction permits (rank)  | 76                | Protecting minority inv                                      |
| DTF score for dealing with construction permits (0–100)   | 69.33             | DTF score for protecting m                                   |
| Procedures (number)<br>Time (days)  | 13<br>115         | Extent of disclosure index<br>Extent of director liability i |
| Cost (% of warehouse value)   | 0.3               | Ease of shareholder suits i                                  |
| Building quality control index (0–15)   | 5.5               | Extent of shareholder right                                  |
| Getting electricity (rank)  | 93                | Extent of ownership and c<br>Extent of corporate transp      |
| DTF score for getting electricity (0–100)   | 70.98             | Extent of corporate damp                                     |
| Procedures (number)   | 5                 | Paying taxes (rank)  |
| Time (days)   | 100               | DTF score for paying taxes                                   |
| Cost (% of income per capita)<br>Reliability of supply and transparency of tariffs index (0–8)  | 777.0<br>5        | Payments (number per yea<br>Time (hours per year)            |
|   | 457               | Total tax and contribution                                   |
| Registering property (rank) DTF score for registering property (0–100)  | 157<br>45,92      | Postfiling index (0–100)                                     |
| Procedures (number)   | 43.32             |  |
| Time (days)   | 51                |  |
| Cost (% of property value)<br>Quality of land administration index (0–30)   | 5.1<br>2.5        |  |
| ST. KITTS AND NEVIS   | 2.5               | Latin America & Cari   |
| Ease of doing business rank (1–190)   | 134               | Overall distance to from                                     |
| Starting a business (rank)  | 91                | Getting credit (rank)  |
| DTF score for starting a business (0–100)<br>Procedures (number)  | 85.76<br>7        | DTF score for getting credi<br>Strength of legal rights ind  |
| Time (days)   | 18.5              | Depth of credit information                                  |
| Cost (% of income per capita)   | 7.2               | Credit bureau coverage (%                                    |
| Minimum capital (% of income per capita)  | 0.0               | Credit registry coverage (%                                  |
| Dealing with construction permits (rank)  | 33                | Protecting minority inv                                      |
| DTF score for dealing with construction permits (0–100)<br>Procedures (number)  | 76.27             | DTF score for protecting m                                   |
| Procedures (number)<br>Time (days)  | 105               | Extent of disclosure index<br>Extent of director liability i |
| Cost (% of warehouse value)   | 0.3               | Ease of shareholder suits i                                  |
| Building quality control index (0–15)   | 8.0               | Extent of shareholder right<br>Extent of ownership and o     |
| Getting electricity (rank)  | 94                | Extent of ownership and o<br>Extent of corporate transp      |
| DTF score for getting electricity (0–100)   | 70.10             |  |
| Procedures (number)   | 4                 | Paying taxes (rank)  |
| Time (days)   | 18<br>239.2       | DTF score for paying taxes<br>Payments (number per yea       |
|   |                   | . a,a (namber per yea  |
| Cost (% of income per capita)   | 235.2             |  |
| Cost (% of income per capita)<br>Reliability of supply and transparency of tariffs index (0–8)  |                   | Time (hours per year)<br>Total tax and contribution          |
| Cost (% of income per capita)<br>Reliability of supply and transparency of tariffs index (0–8)<br>Registering property (rank)   | 0<br>184          | Time (hours per year)  |
| Cost (% of income per capita)<br>Reliability of supply and transparency of tariffs index (0–8)<br>Registering property (rank)<br>DTF score for registering property (0–100) | 0<br>184<br>28.80 | Time (hours per year)<br>Total tax and contribution          |
| Cost (% of income per capita)   | 0<br>184          | Time (hours per year)<br>Total tax and contribution          |

| h income<br>tance to frontier (DTF) score (0–100)                      | 77.02         |   | GNI per capita (US\$)<br>Population  | 27,520<br>46,443,959 |
|--|---------------|---|--|----------------------|
| edit (rank)  | 68            |   | Trading across borders (rank)  | 1                    |
| or getting credit (0–100)<br>legal rights index (0–12)                 | 60.00<br>5    |   | DTF score for trading across borders (0–100)   | 100.00               |
| edit information index (0–12)  | 7             |   | Time to export<br>Documentary compliance (hours)                                     | 1                    |
| au coverage (% of adults)  | 15.9          |   | Border compliance (hours)  | 0                    |
| try coverage (% of adults)   | 79.3          |   | Cost to export<br>Documentary compliance (US\$)                                      | 0                    |
| minority investors (rank)  | 24            |   | Border compliance (US\$)   | 0                    |
| or protecting minority investors (0–100)                               | 70.00         |   | Time to import   |                      |
| sclosure index (0–10)<br>rector liability index (0–10)                 | 7             |   | Documentary compliance (hours)<br>Border compliance (hours)                          | 1                    |
| reholder suits index (0–10)  | 6             |   | Cost to import   | Ŭ                    |
| areholder rights index (0–10)  | 9             |   | Documentary compliance (US\$)  | 0                    |
| vnership and control index (0–10)<br>rporate transparency index (0–10) | 5<br>9        |   | Border compliance (US\$)   | 0                    |
| ······································                                 |               | ~ |  | 26                   |
| es (rank)  | 34<br>84.44   |   | DTF score for enforcing contracts (0–100)<br>Time (days)                             | 69.97<br>510         |
| or paying taxes (0—100)<br>Jumber per year)                            | 9             |   | Cost (% of claim)  | 17.2                 |
| per year)  | 152           |   | Quality of judicial processes index (0-18)   | 11.0                 |
| d contribution rate (% of profit)<br>dex (0–100)                       | 46.9<br>93.60 |   | Resolving insolvency (rank)  | 19                   |
| dex (0-100)  | 55.00         |   | DTF score for resolving insolvency (0–100)   | 78.74                |
|  |               |   | Time (years)   | 1.5                  |
|  |               |   | Cost (% of estate)   | 11.0                 |
|  |               |   | Recovery rate (cents on the dollar)<br>Strength of insolvency framework index (0–16) | 76.6<br>12.0         |
| a  |               |   | GNI per capita (US\$)  | 3,780                |
| tance to frontier (DTF) score (0–100)                                  | 58.86         |   | Population   | 21,203,000           |
| edit (rank)  | 122           | ~ | Trading across borders (rank)  | 86                   |
| or getting credit (0–100)  | 40.00         |   | DTF score for trading across borders (0–100)   | 73.29                |
| legal rights index (0–12)<br>dit information index (0–8)               | 2             |   | Time to export<br>Documentary compliance (hours)                                     | 48                   |
| u coverage (% of adults)   | 35.0          |   | Border compliance (hours)  | 43                   |
| ry coverage (% of adults)  | 0.0           |   | Cost to export   | 50                   |
| minority investors (rank)  | 43            |   | Documentary compliance (US\$)<br>Border compliance (US\$)                            | 58<br>366            |
| r protecting minority investors (0–100)                                | 63.33         |   | Time to import   |                      |
| sclosure index (0–10)  | 8<br>5        |   | Documentary compliance (hours)<br>Border compliance (hours)                          | 48<br>72             |
| rector liability index (0–10)<br>reholder suits index (0–10)           | 7             |   | Cost to import   | 12                   |
| areholder rights index (0–10)  | 6             |   | Documentary compliance (US\$)  | 283                  |
| vnership and control index (0–10)<br>rporate transparency index (0–10) | 6<br>6        |   | Border compliance (US\$)   | 300                  |
| ipolate dansparency index (o 10)                                       | 0             |   | Enforcing contracts (rank)   | 165                  |
| es (rank)  | 158           |   | DTF score for enforcing contracts (0–100)  | 39.31                |
| or paying taxes (0—100)<br>Jumber per year)                            | 53.70<br>47   |   | Time (days)<br>Cost (% of claim)   | 1,318<br>22.8        |
| per year)  | 168           |   | Quality of judicial processes index (0–18)   | 7.5                  |
| d contribution rate (% of profit)                                      | 55.2          |   |  | 00                   |
| dex (0—100)  | 49.31         |   | Resolving insolvency (rank)<br>DTF score for resolving insolvency (0–100)            | 88<br>44.99          |
|  |               |   | Time (years)   | 1.7                  |
|  |               |   | Cost (% of estate)   | 10.0                 |
|  |               |   | Recovery rate (cents on the dollar)<br>Strength of insolvency framework index (0–16) | 42.9<br>7.0          |
| erica & Caribbean  |               |   | GNI per capita (US\$)  | 15,850               |
| tance to frontier (DTF) score (0–100)                                  | 54.52         |   | Population   | 54,821               |
| edit (rank)  | 159           | ~ | Trading across borders (rank)  | 66                   |
| r getting credit (0–100)   | 25.00         |   | DTF score for trading across borders (0–100)   | 81.04                |
| legal rights index (0–12)<br>dit information index (0–8)               | 5<br>0        |   | Time to export<br>Documentary compliance (hours)                                     | 24                   |
| u coverage (% of adults)   | 0.0           |   | Border compliance (hours)  | 27                   |
| ry coverage (% of adults)  | 0.0           |   | Cost to export   | 100                  |
| minority investors (rank)  | 119           |   | Documentary compliance (US\$)<br>Border compliance (US\$)                            | 100<br>335           |
| r protecting minority investors (0-100)                                | 48.33         |   | Time to import   |                      |
| closure index (0—10)<br>ector liability index (0—10)                   | 4             |   | Documentary compliance (hours)<br>Border compliance (hours)                          | 33<br>37             |
| eholder suits index (0–10)   | °<br>8        |   | Cost to import   | 16                   |
| areholder rights index (0–10)  | 4             |   | Documentary compliance (US\$)  | 90                   |
| nership and control index (0–10)<br>rporate transparency index (0–10)  | 1<br>4        |   | Border compliance (US\$)   | 311                  |
|  |               |   | Enforcing contracts (rank)   | 50                   |
| es (rank)  | 124           |   | DTF score for enforcing contracts (0–100)  | 65.51                |
| r paying taxes (0–100)<br>umber per year)                              | 64.41<br>39   |   | Time (days)<br>Cost (% of claim)   | 578<br>26.6          |
| per year)  | 203           |   | Quality of judicial processes index (0–18)   | 11.5                 |
| d contribution rate (% of profit)                                      | 49.7<br>75.73 |   | Possiving incoluoney (rank)  | 168                  |
| dex (0—100)  | 13.13         |   | Resolving insolvency (rank)<br>DTF score for resolving insolvency (0–100)            | 0.00                 |
|  |               |   | Time (years)   | no practice          |
|  |               |   | Cost (% of estate)<br>Recovery rate (cents on the dollar)                            | no practice<br>0.0   |
|  |               |   | Strength of insolvency framework index (0–16)  | 0.0                  |

Reform making it easier to do business

X Change making it more difficult to do business

Note: Most indicator sets refer to a case scenario in the largest business city of an economy, though for 11 economies the data are a population-weighted average for the two largest business cities. For some indicators a result of "no practice" may be recorded for an economy; see the data notes for more details. In starting a business, procedures (number), time (days) and cost (% of income per capita) are calculated as the average of both men and women. For the postfiling index, a result of "not applicable" may be recorded for an economy.

11.0

9.0

Cost (% of property value)

Quality of land administration index (0-30)

✓ Reform making it easier to do business X Ch ngo making it difficult to do b

62.88

159

5 0

0.0

25.00

| ST. LUCIA   |   | Latin America & Caribbean   |
|---|---|---|
| Ease of doing business rank (1–190)   | 91  | Overall distance to frontier (DTF) sco  |
| Starting a business (rank)  | 69  | Getting credit (rank)   |
| DTF score for starting a business (0–100)<br>Procedures (number)  | 88.79<br>5  | DTF score for getting credit (0–100)<br>Strength of legal rights index (0–12)   |
| Time (days)   | 11  | Depth of credit information index (0-8)   |
| Cost (% of income per capita)<br>Minimum capital (% of income per capita)   | 21.5<br>0.0   | Credit bureau coverage (% of adults)<br>Credit registry coverage (% of adults)  |
|   | 24  |   |
| Dealing with construction permits (rank)<br>DTF score for dealing with construction permits (0–100)   | 34<br>76.21   | Protecting minority investors (rank)<br>DTF score for protecting minority investor  |
| Procedures (number)   | 14  | Extent of disclosure index (0–10)   |
| Time (days)<br>Cost (% of warehouse value)  | 116<br>0.6  | Extent of director liability index (0–10)<br>Ease of shareholder suits index (0–10)   |
| Building quality control index (0-15)   | 10.5  | Extent of shareholder rights index (0–10)   |
| Getting electricity (rank)  | 43  | Extent of ownership and control index (0-<br>Extent of corporate transparency index (0-   |
| DTF score for getting electricity (0–100)<br>Procedures (number)  | 82.88<br>6  |   |
| Time (days)   | 26  | Paying taxes (rank)<br>DTF score for paying taxes (0–100)   |
| Cost (% of income per capita)   | 203.7<br>7  | Payments (number per year)  |
| Reliability of supply and transparency of tariffs index (0–8)   | /   | Time (hours per year)<br>Total tax and contribution rate (% of prof   |
| Registering property (rank)   | 105   | Postfiling index (0–100)  |
| DTF score for registering property (0–100)<br>Procedures (number)   | 59.16<br>9  |   |
| Time (days)   | 17  |   |
| Cost (% of property value)<br>Quality of land administration index (0–30)   | 7.6<br>18.5   |   |
| ST. VINCENT AND THE GRENADINES  |   | Latin America & Caribbean   |
| Ease of doing business rank (1–190)   | 129   | Overall distance to frontier (DTF) sco  |
| Starting a business (rank)  | 85  | Getting credit (rank)   |
| DTF score for starting a business (0–100)   | 86.82   | DTF score for getting credit (0–100)  |
| Procedures (number)<br>Time (days)  | 7<br>10   | Strength of legal rights index (0–12)<br>Depth of credit information index (0–8)  |
| Cost (% of income per capita)   | 15.8  | Credit bureau coverage (% of adults)  |
| Minimum capital (% of income per capita)  | 0.0   | Credit registry coverage (% of adults)  |
| Dealing with construction permits (rank)  | 44  | Protecting minority investors (rank)  |
| DTF score for dealing with construction permits (0–100)<br>Procedures (number)  | 74.42   | DTF score for protecting minority investor<br>Extent of disclosure index (0–10)   |
| Time (days)   | 92  | Extent of director liability index (0–10)   |
| Cost (% of warehouse value)   | 0.1   | Ease of shareholder suits index (0–10)  |
| Building guality control index (0–15)   | 8.0   | Extent of shareholder rights index (0–10)   |
| Building quality control index (0–15)   |   | Extent of shareholder rights index (0–10)<br>Extent of ownership and control index (0–  |
| Getting electricity (rank)  | 8.0<br>90<br>71.14  |   |
| Getting electricity (rank)<br>DTF score for getting electricity (0–100)<br>Procedures (number)  | 90<br>71.14<br>3  | Extent of ownership and control index (0-<br>Extent of corporate transparency index (0<br><b>Paying taxes</b> (rank)  |
| Getting electricity (rank)<br>DTF score for getting electricity (0–100)<br>Procedures (number)<br>Time (days)   | 90<br>71.14   | Extent of ownership and control index (0-<br>Extent of corporate transparency index (0<br>Paying taxes (rank)<br>DTF score for paying taxes (0–100)   |
| Getting electricity (rank)<br>DTF score for getting electricity (0–100)<br>Procedures (number)  | 90<br>71.14<br>3<br>52  | Extent of ownership and control index (0-<br>Extent of corporate transparency index (0<br>Paying taxes (rank)<br>DTF score for paying taxes (0-100)<br>Payments (number per year)<br>Time (hours per year)  |
| Getting electricity (rank)<br>DTF score for getting electricity (0–100)<br>Procedures (number)<br>Time (days)<br>Cost (% of income per capita)<br>Reliability of supply and transparency of tariffs index (0–8)   | 90<br>71.14<br>3<br>52<br>52.5  | Extent of ownership and control index (0-<br>Extent of corporate transparency index (0<br>Paying taxes (rank)<br>DTF score for paying taxes (0–100)<br>Payments (number per year)<br>Time (hours per year)<br>Total tax and contribution rate (% of prof  |
| Getting electricity (rank)<br>DTF score for getting electricity (0–100)<br>Procedures (number)<br>Time (days)<br>Cost (% of income per capita)<br>Reliability of supply and transparency of tariffs index (0–8)<br>Registering property (rank)<br>DTF score for registering property (0–100)  | 90<br>71.14<br>3<br>52<br>52.5<br>0<br>166<br>43.10   | Extent of ownership and control index (0-<br>Extent of corporate transparency index (0<br>Paying taxes (rank)<br>DTF score for paying taxes (0-100)<br>Payments (number per year)<br>Time (hours per year)  |
| Getting electricity (rank)         DTF score for getting electricity (0–100)         Procedures (number)         Time (days)         Cost (% of income per capita)         Reliability of supply and transparency of tariffs index (0–8)         Registering property (rank)         DTF score for registering property (o–100)         Procedures (number)   | 90<br>71.14<br>3<br>52<br>52.5<br>0<br>166  | Extent of ownership and control index (0-<br>Extent of corporate transparency index (0<br>Paying taxes (rank)<br>DTF score for paying taxes (0–100)<br>Payments (number per year)<br>Time (hours per year)<br>Total tax and contribution rate (% of prof  |
| Getting electricity (rank) DTF score for getting electricity (0–100) Procedures (number) Time (days) Cost (% of income per capita) Reliability of supply and transparency of tariffs index (0–8) Registering property (rank) DTF score for registering property (0–100) Procedures (number) Time (days) Cost (% of property value)  | 90<br>71.14<br>3<br>52<br>52.5<br>0<br>166<br>43.10<br>7<br>47<br>11.8  | Extent of ownership and control index (0-<br>Extent of corporate transparency index (0<br>Paying taxes (rank)<br>DTF score for paying taxes (0–100)<br>Payments (number per year)<br>Time (hours per year)<br>Total tax and contribution rate (% of prof  |
| Getting electricity (rank)         DTF score for getting electricity (0–100)         Procedures (number)         Time (days)         Cost (% of income per capita)         Reliability of supply and transparency of tariffs index (0–8)         Registering property (rank)         DTF score for registering property (0–100)         Procedures (number)         Time (days)         Cost (% of property value)         Quality of land administration index (0–30)  | 90<br>71.14<br>3<br>52<br>52.5<br>0<br>166<br>43.10<br>7<br>47  | Extent of ownership and control index (0-<br>Extent of corporate transparency index (0<br><b>Paying taxes</b> (rank)<br><b>DTF score for paying taxes</b> (0–100)<br>Payments (number per year)<br>Time (hours per year)<br>Total tax and contribution rate (% of prof<br>Postfiling index (0–100)  |
| Getting electricity (rank) DTF score for getting electricity (0–100) Procedures (number) Time (days) Cost (% of income per capita) Reliability of supply and transparency of tariffs index (0–8) Registering property (rank) DTF score for registering property (0–100) Procedures (number) Time (days) Cost (% of property value) Quality of land administration index (0–30) SUDAN  | 90<br>71.14<br>3<br>52<br>52.5<br>0<br>166<br>43.10<br>7<br>47<br>11.8  | Extent of ownership and control index (0-<br>Extent of corporate transparency index (0<br>Paying taxes (rank)<br>DTF score for paying taxes (0-100)<br>Payments (number per year)<br>Time (hours per year)<br>Total tax and contribution rate (% of prof<br>Postfiling index (0-100)<br>Sub-Saharan Africa  |
| Getting electricity (rank)<br>DTF score for getting electricity (0–100)<br>Procedures (number)<br>Time (days)<br>Cost (% of income per capita)<br>Reliability of supply and transparency of tariffs index (0–8)<br>Registering property (rank)<br>DTF score for registering property (0–100)<br>Procedures (number)<br>Time (days)<br>Cost (% of property value)<br>Quality of land administration index (0–30)<br>SUDAN<br>Ease of doing business rank (1–190)   | 90<br>71.14<br>3<br>52<br>52.5<br>0<br>166<br>43.10<br>7<br>47<br>11.8<br>7.0<br><b>170</b>   | Extent of ownership and control index (0-<br>Extent of corporate transparency index (0<br>Paying taxes (rank)<br>DTF score for paying taxes (0-100)<br>Payments (number per year)<br>Time (hours per year)<br>Total tax and contribution rate (% of prof<br>Postfiling index (0-100)<br>Sub-Saharan Africa<br>Overall distance to frontier (DTF) sco  |
| Getting electricity (rank)         DTF score for getting electricity (0–100)         Procedures (number)         Time (days)         Cost (% of income per capita)         Reliability of supply and transparency of tariffs index (0–8)         Registering property (rank)         DTF score for registering property (o–100)         Procedures (number)         Time (days)         Cost (% of property value)         Quality of land administration index (0–30)         SUDAN         Ease of doing business rank (1–190)         Starting a business (rank)         DTF score for starting a business (0–100)   | 90<br>71.14<br>3<br>52<br>52.5<br>0<br>166<br>43.10<br>7<br>47<br>11.8<br>7.0<br>170<br>159<br>73.51  | Extent of ownership and control index (0-<br>Extent of corporate transparency index (0<br>Paying taxes (rank)<br>DTF score for paying taxes (0–100)<br>Payments (number per year)<br>Time (hours per year)<br>Total tax and contribution rate (% of prof<br>Postfiling index (0–100)<br>Sub-Saharan Africa<br>Overall distance to frontier (DTF) score<br>Getting credit (rank)<br>DTF score for getting credit (0–100)   |
| Getting electricity (rank)<br>DTF score for getting electricity (0–100)<br>Procedures (number)<br>Time (days)<br>Cost (% of income per capita)<br>Reliability of supply and transparency of tariffs index (0–8)<br>Registering property (rank)<br>DTF score for registering property (0–100)<br>Procedures (number)<br>Time (days)<br>Cost (% of property value)<br>Quality of land administration index (0–30)<br>SUDAN<br>Ease of doing business rank (1–190)<br>Starting a business (rank)<br>DTF score for starting a business (0–100)<br>Procedures (number)   | 90<br>71.14<br>3<br>52<br>52.5<br>0<br>166<br>43.10<br>7<br>7<br>47<br>11.8<br>7.0<br>159<br>73.51<br>10.5  | Extent of ownership and control index (0-<br>Extent of corporate transparency index (0<br>Paying taxes (rank)<br>DTF score for paying taxes (0–100)<br>Payments (number per year)<br>Time (hours per year)<br>Total tax and contribution rate (% of prof<br>Postfiling index (0–100)<br>Sub-Saharan Africa<br>Overall distance to frontier (DTF) sco<br>Getting credit (rank)<br>DTF score for getting credit (0–100)<br>Strength of legal rights index (0–12)  |
| Getting electricity (rank)         DTF score for getting electricity (0–100)         Procedures (number)         Time (days)         Cost (% of income per capita)         Reliability of supply and transparency of tariffs index (0–8)         Registering property (rank)         DTF score for registering property (0–100)         Procedures (number)         Time (days)         Cost (% of property value)         Quality of land administration index (0–30)         SUDAN         Ease of doing business rank (1–190)         Starting a business (rank)         DTF score for starting a business (0–100)         Procedures (number)         Time (days)         Cost (% of income per capita)   | 90<br>71.14<br>3<br>52<br>52.5<br>0<br>166<br>43.10<br>7<br>47<br>11.8<br>7<br>47<br>11.8<br>7<br>7<br>5<br>5<br>7<br>3.51<br>10.5<br>36.5<br>36.5<br>27.8  | Extent of ownership and control index (0-<br>Extent of corporate transparency index (0<br>Paying taxes (rank)<br>DTF score for paying taxes (0-100)<br>Payments (number per year)<br>Total tax and contribution rate (% of prof<br>Postfiling index (0-100)<br>Sub-Saharan Africa<br>Overall distance to frontier (DTF) scor<br>Getting credit (rank)<br>DTF score for getting credit (0-100)<br>Strength of legal rights index (0-12)<br>Depth of credit information index (0-8)<br>Credit bureau coverage (% of adults)   |
| Getting electricity (rank) DTF score for getting electricity (0–100) Procedures (number) Time (days) Cost (% of income per capita) Registering property (rank) DTF score for registering property (0–100) Procedures (number) Time (days) Cost (% of property value) Quality of land administration index (0–30) SUDAN Ease of doing business rank (1–190) Starting a business (nank) DTF score for starting a business (0–100) Procedures (number) Time (days)   | 90<br>71.14<br>3<br>52<br>52.5<br>0<br>166<br>43.10<br>7<br>47<br>11.8<br>7.0<br><b>170</b><br>159<br>73.51<br>10.5<br>36.5   | Extent of ownership and control index (0-<br>Extent of corporate transparency index (0<br>Paying taxes (rank)<br>DTF score for paying taxes (0-100)<br>Payments (number per year)<br>Total tax and contribution rate (% of prof<br>Postfiling index (0-100)<br>Sub-Saharan Africa<br>Overall distance to frontier (DTF) scor<br>Getting credit (rank)<br>DTF score for getting credit (0-100)<br>Strength of legal rights index (0-2)<br>Depth of credit information index (0-8)  |
| Getting electricity (rank)<br>DTF score for getting electricity (0–100)<br>Procedures (number)<br>Time (days)<br>Cost (% of income per capita)<br>Reliability of supply and transparency of tariffs index (0–8)<br>Registering property (rank)<br>DTF score for registering property (0–100)<br>Procedures (number)<br>Time (days)<br>Cost (% of property value)<br>Quality of land administration index (0–30)<br>SUDAN<br>Ease of doing business rank (1–190)<br>Starting a business (rank)<br>DTF score for starting a business (0–100)<br>Procedures (number)<br>Time (days)<br>Cost (% of income per capita)<br>Minimum capital (% of income per capita)<br>Dealing with construction permits (rank)   | 90<br>71.14<br>3<br>52<br>52.5<br>0<br>166<br>43.10<br>7<br>47<br>11.8<br>7.0<br>159<br>73.51<br>10.5<br>36.5<br>27.8<br>0.0<br>133   | Extent of ownership and control index (0-<br>Extent of corporate transparency index (0<br>Paying taxes (rank)<br>DTF score for paying taxes (0-100)<br>Payments (number per year)<br>Total tax and contribution rate (% of prof<br>Postfiling index (0-100)<br>Sub-Saharan Africa<br>Overall distance to frontier (DTF) scor<br>Getting credit (rank)<br>DTF score for getting credit (0-100)<br>Strength of legal rights index (0-2)<br>Depth of credit information index (0-8)<br>Credit bureau coverage (% of adults)<br>Credit registry coverage (% of adults)<br>Protecting minority investors (rank)  |
| Getting electricity (rank)<br>DTF score for getting electricity (0–100)<br>Procedures (number)<br>Time (days)<br>Cost (% of income per capita)<br>Reliability of supply and transparency of tariffs index (0–8)<br><b>Registering property</b> (rank)<br>DTF score for registering property (0–100)<br>Procedures (number)<br>Time (days)<br>Cost (% of property value)<br>Quality of land administration index (0–30)<br><b>SUDAN</b><br>Ease of doing business rank (1–190)<br>Starting a business (rank)<br>DTF score for starting a business (0–100)<br>Procedures (number)<br>Time (days)<br>Cost (% of income per capita)<br>Minimum capital (% of income per capita)<br>DEaling with construction permits (rank)<br>DTF score for dealing with construction permits (0–100)  | 90<br>71.14<br>3<br>52<br>52<br>0<br>166<br>43.10<br>7<br>7<br>47<br>11.8<br>7.0<br>159<br>73.51<br>10.5<br>36.5<br>27.8<br>0.0<br>133<br>61.63   | Extent of ownership and control index (0-<br>Extent of corporate transparency index (0<br>Paying taxes (rank)<br>DTF score for paying taxes (0-100)<br>Payments (number per year)<br>Time (hours per year)<br>Total tax and contribution rate (% of prof<br>Postfiling index (0-100)<br>Stub-Saharan Africa<br>Overall distance to frontier (DTF) sco<br>Getting credit (rank)<br>DTF score for getting credit (0-100)<br>Strength of legal rights index (0-2)<br>Dept hof credit information index (0-8)<br>Credit bureau coverage (% of adults)<br>Protecting minority investors (rank)<br>DTF score for protecting minority investor   |
| Getting electricity (rank)         DTF score for getting electricity (0–100)         Procedures (number)         Time (days)         Cost (% of income per capita)         Reliability of supply and transparency of tariffs index (0–8)         Registering property (rank)         DTF score for registering property (0–100)         Procedures (number)         Time (days)         Cost (% of property value)         Quality of land administration index (0–30)         SUDAN         Ease of doing business rank (1–190)         Starting a business (rank)         DTF score for starting a business (0–100)         Procedures (number)         Time (days)         Cost (% of income per capita)         Minimum capital (% of income per capita)         Diff score for dealing with construction permits (0–100)         Procedures (number)         Time (days)         Dealing with construction permits (vank)         DTF score for dealing with construction permits (0–100)         Procedures (number)         Time (days)  | 90<br>71.14<br>3<br>52<br>52.5<br>0<br>166<br>43.10<br>7<br>47<br>11.8<br>7.0<br><b>170</b><br><b>159</b><br><b>73.51</b><br>10.5<br>36.5<br>27.8<br>0.0<br><b>133</b><br><b>61.63</b><br>15<br>270   | Extent of ownership and control index (0-<br>Extent of corporate transparency index (0<br>Paying taxes (rank)<br>DTF score for paying taxes (0-100)<br>Payments (number per year)<br>Total tax and contribution rate (% of prof<br>Postfiling index (0-100)<br>Sub-Saharan Africa<br>Overall distance to frontier (DTF) scor<br>Getting credit (rank)<br>DTF score for getting credit (0-100)<br>Strength of legal rights index (0-2)<br>Depth of credit information index (0-8)<br>Credit bureau coverage (% of adults)<br>Credit registry coverage (% of adults)<br>Protecting minority investors (rank)<br>DTF score for protecting minority investor<br>Extent of disclosure index (0-10)<br>Extent of director liability index (0-10)  |
| Getting electricity (rank)<br>DTF score for getting electricity (0–100)<br>Procedures (number)<br>Time (days)<br>Cost (% of income per capita)<br>Reliability of supply and transparency of tariffs index (0–8)<br>Registering property (rank)<br>DTF score for registering property (0–100)<br>Procedures (number)<br>Time (days)<br>Cost (% of property value)<br>Quality of land administration index (0–30)<br>SUDAN<br>Ease of doing business rank (1–190)<br>Starting a business (rank)<br>DTF score for starting a business (0–100)<br>Procedures (number)<br>Time (days)<br>Cost (% of income per capita)<br>Minimum capital (% of income per capita)<br>DTF score for dealing with construction permits (0–100)<br>Procedures (number)<br>Time (days)<br>Cost (% of warehouse value)   | 90<br>71.14<br>3<br>52<br>52<br>50<br>0<br>166<br>43.10<br>7<br>7<br>47<br>11.8<br>7.0<br>159<br>73.51<br>10.5<br>36.5<br>27.8<br>0.0<br>133<br>61.63<br>15<br>270<br>0.2.0   | Extent of ownership and control index (0-<br>Extent of corporate transparency index (0<br>Paying taxes (rank)<br>DTF score for paying taxes (0–100)<br>Payments (number per year)<br>Time (hours per year)<br>Total tax and contribution rate (% of prof<br>Postfiling index (0–100)<br>Sub-Saharan Africa<br>Overall distance to frontier (DTF) scot<br>Getting credit (rank)<br>DTF score for getting credit (0–100)<br>Strength of legal rights index (0–2)<br>Credit pureau coverage (% of adults)<br>Credit registry coverage (% of adults)<br>DTF score for protecting minority investor<br>Extent of disclosure index (0–10)<br>Extent of disclosure index (0–10)<br>Extent of disclosure index (0–10)<br>Extent of disclosure index (0–10)<br>Extent of disclosure index (0–10)   |
| Getting electricity (rank)<br>DTF score for getting electricity (0–100)<br>Procedures (number)<br>Time (days)<br>Cost (% of income per capita)<br>Registering property (rank)<br>DTF score for registering property (0–100)<br>Procedures (number)<br>Time (days)<br>Cost (% of property value)<br>Quality of land administration index (0–30)<br>SUDAN<br>Ease of doing business rank (1–190)<br>Starting a business (rank)<br>DTF score for starting a business (0–100)<br>Procedures (number)<br>Time (days)<br>Cost (% of income per capita)<br>Minimum capital (% of income per capita)<br>DTF score for dealing with construction permits (0–100)<br>Procedures (number)<br>Time (days)<br>Cost (% of warehouse value)<br>Building quality control index (0–15)   | 90<br>71.14<br>3<br>52<br>52.5<br>0<br>166<br>43.10<br>7<br>47<br>11.8<br>7.0<br><b>170</b><br><b>170</b><br><b>170</b><br><b>170</b><br><b>159</b><br><b>73.51</b><br>10.5<br>36.5<br>27.8<br>0.0<br><b>133</b><br><b>61.63</b><br>15<br>270<br>2.0<br>10.0  | Extent of ownership and control index (0-<br>Extent of corporate transparency index (0<br>Paying taxes (rank)<br>DTF score for paying taxes (0-100)<br>Payments (number per year)<br>Total tax and contribution rate (% of prof<br>Postfiling index (0-100)<br>Sub-Saharan Africa<br>Overall distance to frontier (DTF) scor<br>Getting credit (rank)<br>DTF score for getting credit (0-100)<br>Strength of legal rights index (0-2)<br>Depth of credit information index (0-8)<br>Credit bureau coverage (% of adults)<br>Credit registry coverage (% of adults)<br>DTF score for protecting minority investor<br>Extent of disclosure index (0-10)<br>Extent of disclosure index (0-10)<br>Extent of shareholder suits index (0-10)<br>Extent of shareholder suits index (0-10)<br>Extent of ownership and control index (0-10)  |
| Getting electricity (rank)<br>DTF score for getting electricity (0-100)<br>Procedures (number)<br>Time (days)<br>Cost (% of income per capita)<br>Reliability of supply and transparency of tariffs index (0-8)<br><b>Registering property</b> (rank)<br>DTF score for registering property (0-100)<br>Procedures (number)<br>Time (days)<br>Cost (% of property value)<br>Quality of land administration index (0-30)<br><b>SUDAN</b><br>Ease of doing business rank (1-190)<br>Starting a business (rank)<br>DTF score for starting a business (0-100)<br>Procedures (number)<br>Time (days)<br>Cost (% of income per capita)<br>Minimum capital (% of income per capita)<br>DEaling with construction permits (rank)<br>DTF score for dealing with construction permits (0-100)<br>Procedures (number)<br>Time (days)<br>Cost (% of warehouse value)<br>Building quality control index (0-15)<br>Getting electricity (rank)  | 90<br>71.14<br>3<br>52<br>52<br>50<br>0<br>166<br>43.10<br>7<br>7<br>47<br>11.8<br>7.0<br>159<br>73.51<br>10.5<br>36.5<br>27.8<br>0.0<br>133<br>61.63<br>15<br>270<br>0.2.0   | Extent of ownership and control index (0-<br>Extent of corporate transparency index (0<br>Paying taxes (rank)<br>DTF score for paying taxes (0-100)<br>Payments (number per year)<br>Time (hours per year)<br>Total tax and contribution rate (% of prof<br>Postfiling index (0-100)<br>Sub-Saharan Africa<br>Overall distance to frontier (DTF) sco<br>Getting credit (cank)<br>DTF score for getting credit (0-100)<br>Strength of legal rights index (0-12)<br>Depth of credit information index (0-8)<br>Credit bureau coverage (% of adults)<br>Credit registry coverage (% of adults)<br>Credit registry coverage (% of adults)<br>DTF score for protecting minority investor<br>Extent of disclosure index (0-10)<br>Extent of shareholder suits index (0-10)<br>Extent of shareholder suits index (0-10)<br>Extent of shareholder rights index (0-10)   |
| Getting electricity (rank)         DTF score for getting electricity (0–100)         Procedures (number)         Time (days)         Cost (% of income per capita)         Reliability of supply and transparency of tariffs index (0–8)         Registering property (rank)         DTF score for registering property (0–100)         Procedures (number)         Time (days)         Cost (% of property value)         Quality of land administration index (0–30)         SUDAN         Ease of doing business rank (1–190)         Starting a business (rank)         DTF score for starting a business (0–100)         Procedures (number)         Time (days)         Cost (% of income per capita)         Minimum capital (% of income per capita)         DTF score for dealing with construction permits (0–100)         Procedures (number)         Time (days)         Cost (% of warehouse value)         Building quality control index (0–15)         Getting electricity (rank)         DTF score for getting electricity (0–100)         Procedures (number)         Time (days)         Cost (% of warehouse value)         Building quality control index (0–15)         Getting electricity (rank) <t< td=""><td>90<br/>71.14<br/>3<br/>52<br/>52.5<br/>0<br/>166<br/>43.10<br/>7<br/>47<br/>11.8<br/>7.0<br/><b>170</b><br/><b>159</b><br/><b>73.51</b><br/>10.5<br/>36.5<br/>27.8<br/>0.0<br/>133<br/><b>61.63</b><br/>15<br/>270<br/>2.0<br/>10.0<br/>100<br/><b>63.5</b><br/>5<br/>5</td><td>Extent of ownership and control index (0-<br/>Extent of corporate transparency index (0<br/>Paying taxes (rank)<br/>DTF score for paying taxes (0-100)<br/>Payments (number per year)<br/>Total tax and contribution rate (% of prof<br/>Postfiling index (0-100)<br/>Sub-Saharan Africa<br/>Overall distance to frontier (DTF) scor<br/>Getting credit (rank)<br/>DTF score for getting credit (0-100)<br/>Strength of legal rights index (0-2)<br/>Depth of credit information index (0-8)<br/>Credit bureau coverage (% of adults)<br/>Credit registry coverage (% of adults)<br/>DTF score for protecting minority investors<br/>(rank)<br/>DTF score for protecting minority investors<br/>Extent of disclosure index (0-10)<br/>Extent of shareholder suits index (0-10)<br/>Extent of shareholder rights index (0-10)<br/>Extent of shareholder rights index (0-10)<br/>Extent of shareholder rights index (0-10)<br/>Extent of ownership and control index (0-<br/>Extent of corporate transparency index (0-</td></t<> | 90<br>71.14<br>3<br>52<br>52.5<br>0<br>166<br>43.10<br>7<br>47<br>11.8<br>7.0<br><b>170</b><br><b>159</b><br><b>73.51</b><br>10.5<br>36.5<br>27.8<br>0.0<br>133<br><b>61.63</b><br>15<br>270<br>2.0<br>10.0<br>100<br><b>63.5</b><br>5<br>5   | Extent of ownership and control index (0-<br>Extent of corporate transparency index (0<br>Paying taxes (rank)<br>DTF score for paying taxes (0-100)<br>Payments (number per year)<br>Total tax and contribution rate (% of prof<br>Postfiling index (0-100)<br>Sub-Saharan Africa<br>Overall distance to frontier (DTF) scor<br>Getting credit (rank)<br>DTF score for getting credit (0-100)<br>Strength of legal rights index (0-2)<br>Depth of credit information index (0-8)<br>Credit bureau coverage (% of adults)<br>Credit registry coverage (% of adults)<br>DTF score for protecting minority investors<br>(rank)<br>DTF score for protecting minority investors<br>Extent of disclosure index (0-10)<br>Extent of shareholder suits index (0-10)<br>Extent of shareholder rights index (0-10)<br>Extent of shareholder rights index (0-10)<br>Extent of shareholder rights index (0-10)<br>Extent of ownership and control index (0-<br>Extent of corporate transparency index (0- |
| Getting electricity (rank)<br>DTF score for getting electricity (0–100)<br>Procedures (number)<br>Time (days)<br>Cost (% of income per capita)<br>Registering property (rank)<br>DTF score for registering property (0–100)<br>Procedures (number)<br>Time (days)<br>Cost (% of property value)<br>Quality of land administration index (0–30)<br>SUDAN<br>Ease of doing business rank (1–190)<br>Starting a business (rank)<br>DTF score for starting a business (0–100)<br>Procedures (number)<br>Time (days)<br>Cost (% of income per capita)<br>Minimum capital (% of income per capita)<br>DEaling with construction permits (rank)<br>DTF score for dealing with construction permits (0–100)<br>Procedures (number)<br>Time (days)<br>Cost (% of warehouse value)<br>Building quality control index (0–15)<br>Getting electricity (rank)<br>DTF score for getting electricity (0–100)  | 90<br>71.14<br>3<br>52<br>52.5<br>0<br>166<br>43.10<br>7<br>47<br>11.8<br>7.0<br>159<br>73.51<br>10.5<br>36.5<br>27.8<br>0.0<br>133<br>61.63<br>15<br>270<br>2.0<br>0<br>10.0<br>110<br>63.26   | Extent of ownership and control index (0-<br>Extent of corporate transparency index (0<br>Paying taxes (rank)<br>DTF score for paying taxes (0–100)<br>Payments (number per year)<br>Time (hours per year)<br>Total tax and contribution rate (% of prof<br>Postfiling index (0–100)<br>Sub-Saharan Africa<br>Overall distance to frontier (DTF) sco<br>Getting credit (rank)<br>DTF score for getting credit (0–100)<br>Strength of legal rights index (0–12)<br>Depth of credit information index (0–8)<br>Credit Dureau coverage (% of adults)<br>Protecting minority investors (rank)<br>DTF score for protecting minority investor<br>Extent of disclosure index (0–10)<br>Extent of shareholder suits index (0–10)<br>Extent of sonership and control index (0–10)<br>Extent of corporate transparency index (0<br>Paying taxes (rank)<br>DTF score for paying taxes (0–100)  |
| Getting electricity (rank)         DTF score for getting electricity (0-100)         Procedures (number)         Time (days)         Cost (% of income per capita)         Reliability of supply and transparency of tariffs index (0-8)         Registering property (rank)         DTF score for registering property (0-100)         Procedures (number)         Time (days)         Cost (% of property value)         Quality of land administration index (0-30)         SUDAN         Ease of doing business rank (1-190)         Starting a business (rank)         DTF score for starting a business (0-100)         Procedures (number)         Time (days)         Cost (% of income per capita)         Minimum capital (% of income per capita)         DTF score for dealing with construction permits (rank)         DTF score for dealing with construction permits (0-100)         Procedures (number)         Time (days)         Cost (% of warehouse value)         Building quality control index (0-15)         Getting electricity (rank)         DTF score for geting electricity (0-100)         Procedures (number)         Time (days)   | 90<br>71.14<br>3<br>52<br>52.5<br>0<br>166<br>43.10<br>7<br>7<br>47<br>11.8<br>7.0<br>159<br>73.51<br>10.5<br>36.5<br>27.8<br>0.0<br>133<br>61.63<br>15<br>270<br>0.0<br>10.0<br>110<br>63.26<br>5<br>70  | Extent of ownership and control index (0-<br>Extent of corporate transparency index (0<br>Paying taxes (rank)<br>DTF score for paying taxes (0-100)<br>Payments (number per year)<br>Total tax and contribution rate (% of prof<br>Postfiling index (0-100)<br>Sub-Saharan Africa<br>Overall distance to frontier (DTF) scor<br>Getting credit (rank)<br>DTF score for getting credit (0-100)<br>Strength of legal rights index (0-12)<br>Depth of credit information index (0-8)<br>Credit bureau coverage (% of adults)<br>Credit registry coverage (% of adults)<br>DTF score for protecting minority investors (rank)<br>DTF score for protecting minority investors<br>Extent of disclosure index (0-10)<br>Extent of shareholder suits index (0-10)<br>Extent of shareholder rights index (0-10)<br>Extent of shareholder rights index (0-10)<br>Extent of shareholder rights index (0-10)<br>Extent of ownership and control index (0-<br>Extent of corporate transparency index (0<br>Paying taxes (rank)<br>DTF score for paying taxes (0-100)<br>Payments (number per year)<br>Time (hours per year)  |
| Getting electricity (rank)         DTF score for getting electricity (0-100)         Procedures (number)         Time (days)         Cost (% of income per capita)         Reliability of supply and transparency of tariffs index (0-8)         Registering property (rank)         DTF score for registering property (0-100)         Procedures (number)         Time (days)         Cost (% of property value)         Quality of land administration index (0-30)         SUDAN         Ease of doing business rank (1-190)         Starting a business (rank)         DTF score for starting a business (0-100)         Procedures (number)         Time (days)         Cost (% of income per capita)         Minimum capital (% of income per capita)         DTF score for dealing with construction permits (rank)         DTF score for dealing with construction permits (0-100)         Procedures (number)         Time (days)         Cost (% of or varehouse value)         Building quality control index (0-15)         Getting electricity (rank)         DTF score for getting electricity (0-100)         Procedures (number)         Time (days)         Cost (% of income per capita)         Building quality control index (0-15)   | 90<br>71.14<br>3<br>52<br>52.5<br>0<br>166<br>43.10<br>7<br>7<br>47<br>11.8<br>7.0<br>159<br>73.51<br>10.5<br>36.5<br>27.8<br>61.63<br>15<br>270<br>0.0<br>133<br>61.63<br>15<br>270<br>0.0<br>10.0<br>10.0<br>63.26<br>5<br>70<br>0  | Extent of ownership and control index (0-<br>Extent of corporate transparency index (0<br>Paying taxes (rank)<br>DTF score for paying taxes (0–100)<br>Payments (number per year)<br>Time (hours per year)<br>Total tax and contribution rate (% of prof<br>Postfiling index (0–100)<br>Stub-Saharan Africa<br>Overall distance to frontier (DTF) sco<br>Getting credit (rank)<br>DTF score for getting credit (0–100)<br>Strength of legal rights index (0–2)<br>Depth of credit information index (0–8)<br>Credit bureau coverage (% of adults)<br>Credit preau coverage (% of adults)<br>Protecting minority investors (rank)<br>DTF score for protecting minority investor<br>Extent of disclosure index (0–10)<br>Extent of director liability index (0–10)<br>Extent of director liability index (0–10)<br>Extent of ownership and control index (0–10)<br>Extent of ownership and control index (0–10)<br>Extent of ownership and control index (0–10)<br>Extent of oprote transparency index (0<br>Paying taxes (rank)<br>DTF score for paying taxes (0–100)<br>Payments (number per year)<br>Time (hours per year)<br>Time (hours per year)  |
| Getting electricity (rank)<br>DTF score for getting electricity (0–100)<br>Procedures (number)<br>Time (days)<br>Cost (% of income per capita)<br>Registering property (rank)<br>DTF score for registering property (0–100)<br>Procedures (number)<br>Time (days)<br>Cost (% of property value)<br>Quality of land administration index (0–30)<br>SUDAN<br>Ease of doing business rank (1–190)<br>Starting a business (rank)<br>DTF score for starting a business (0–100)<br>Procedures (number)<br>Time (days)<br>Cost (% of income per capita)<br>Minimum capital (% of income per capita)<br>Minimum capital (% of income per capita)<br>DTF score for dealing with construction permits (0–100)<br>Procedures (number)<br>Time (days)<br>Cost (% of warehouse value)<br>Building quality control index (0–15)<br>Getting electricity (nank)<br>DTF score for getting electricity (0–100)<br>Procedures (number)<br>Time (days)<br>Cost (% of income per capita)<br>Reliability of supply and transparency of tariffs index (0–8)<br>Registering property (rank)<br>DTF score for registering property (0–100)   | 90<br>71.14<br>3<br>52<br>52.5<br>0<br>166<br>43.10<br>7<br>47<br>11.8<br>7.0<br>159<br>73.51<br>10.5<br>36.5<br>27.8<br>0.0<br>133<br>61.63<br>15<br>270<br>2.0<br>100<br>100<br>63.26<br>5<br>7,01.2<br>3<br>89<br>63.62  | Extent of ownership and control index (0-<br>Extent of corporate transparency index (0<br>Paying taxes (rank)<br>DTF score for paying taxes (0-100)<br>Payments (number per year)<br>Total tax and contribution rate (% of prof<br>Postfiling index (0-100)<br>Sub-Saharan Africa<br>Overall distance to frontier (DTF) scor<br>Getting credit (rank)<br>DTF score for getting credit (0-100)<br>Strength of legal rights index (0-12)<br>Depth of credit information index (0-8)<br>Credit bureau coverage (% of adults)<br>Credit registry coverage (% of adults)<br>DTF score for protecting minority investors (rank)<br>DTF score for protecting minority investors<br>Extent of disclosure index (0-10)<br>Extent of shareholder suits index (0-10)<br>Extent of shareholder rights index (0-10)<br>Extent of shareholder rights index (0-10)<br>Extent of shareholder rights index (0-10)<br>Extent of ownership and control index (0-<br>Extent of corporate transparency index (0<br>Paying taxes (rank)<br>DTF score for paying taxes (0-100)<br>Payments (number per year)<br>Time (hours per year)  |
| Getting electricity (rank)         DTF score for getting electricity (0–100)         Procedures (number)         Time (days)         Cost (% of income per capita)         Reliability of supply and transparency of tariffs index (0–8)         Registering property (rank)         DTF score for registering property (0–100)         Procedures (number)         Time (days)         Cost (% of property value)         Quality of land administration index (0–30)         SUDAN         Ease of doing business rank (1–190)         Starting a business (rank)         DTF score for starting a business (0–100)         Procedures (number)         Time (days)         Cost (% of income per capita)         Minimum capital (% of income per capita)         DTF score for dealing with construction permits (0–100)         Procedures (number)         Time (days)         Cost (% of warehouse value)         Building quality control index (0–15)         Getting electricity (rank)         DTF score for getting electricity (0–100)         Procedures (number)         Time (days)         Cost (% of income per capita)         Building quality control index (0–15)         Getting electricity (rank)  | 90<br>71.14<br>3<br>52<br>52.5<br>0<br>166<br>43.10<br>7<br>7<br>47<br>11.8<br>7.0<br>159<br>73.51<br>10.5<br>36.5<br>27.8<br>36.5<br>27.8<br>61.63<br>15<br>270<br>0.0<br>133<br>61.63<br>15<br>270<br>0.0<br>10.0<br>10.0<br>63.26<br>5<br>70<br>0<br>0<br>10.0<br>110<br>63.26<br>5<br>70<br>0<br>10.0<br>110<br>83.26<br>5<br>70<br>10.0<br>10.0<br>10.0<br>10.0<br>10.0<br>10.0<br>10.0<br>1 | Extent of ownership and control index (0-<br>Extent of corporate transparency index (0<br>Paying taxes (rank)<br>DTF score for paying taxes (0–100)<br>Payments (number per year)<br>Time (hours per year)<br>Total tax and contribution rate (% of prof<br>Postfiling index (0–100)<br>Stub-Saharan Africa<br>Overall distance to frontier (DTF) sco<br>Getting credit (rank)<br>DTF score for getting credit (0–100)<br>Strength of legal rights index (0–2)<br>Depth of credit information index (0–8)<br>Credit bureau coverage (% of adults)<br>Credit preau coverage (% of adults)<br>Protecting minority investors (rank)<br>DTF score for protecting minority investor<br>Extent of disclosure index (0–10)<br>Extent of director liability index (0–10)<br>Extent of director liability index (0–10)<br>Extent of ownership and control index (0–10)<br>Extent of ownership and control index (0–10)<br>Extent of ownership and control index (0–10)<br>Extent of oprote transparency index (0<br>Paying taxes (rank)<br>DTF score for paying taxes (0–100)<br>Payments (number per year)<br>Time (hours per year)<br>Time (hours per year)  |
| Getting electricity (rank)         DTF score for getting electricity (0–100)         Procedures (number)         Time (days)         Cost (% of income per capita)         Reliability of supply and transparency of tariffs index (0–8)         Registering property (rank)         DTF score for registering property (0–100)         Procedures (number)         Time (days)         Cost (% of property value)         Quality of land administration index (0–30)         SUDAN         Ease of doing business rank (1–190)         Starting a business (rank)         DTF score for starting a business (0–100)         Procedures (number)         Time (days)         Cost (% of income per capita)         Minimum capital (% of income per capita)         Diff score for dealing with construction permits (rank)         DTF score for dealing with construction permits (0–100)         Procedures (number)         Time (days)         Cost (% of orgetting electricity (0–100)         Procedures (number)         Time (days)         Cost (% of income per capita)         Building quality control index (0–15)         Getting electricity (rank)         DTF score for getting electricity (0–100)         Procedures (number)  | 90<br>71.14<br>3<br>52<br>52,5<br>0<br>166<br>43.10<br>7<br>47<br>11.8<br>7.0<br><b>170</b><br>159<br>73.51<br>10.5<br>36.5<br>27.8<br>0.0<br>133<br>61.63<br>15<br>270<br>0.0<br>133<br>61.63<br>15<br>270<br>2.0<br>10.0<br>110<br>63.26<br>5,70<br>2.311.2<br>3<br>89<br>9<br>63.62<br>6<br>6  | Extent of ownership and control index (0-<br>Extent of corporate transparency index (0<br>Paying taxes (rank)<br>DTF score for paying taxes (0–100)<br>Payments (number per year)<br>Time (hours per year)<br>Total tax and contribution rate (% of prof<br>Postfiling index (0–100)<br>Stub-Saharan Africa<br>Overall distance to frontier (DTF) sco<br>Getting credit (rank)<br>DTF score for getting credit (0–100)<br>Strength of legal rights index (0–2)<br>Depth of credit information index (0–8)<br>Credit bureau coverage (% of adults)<br>Credit preau coverage (% of adults)<br>Protecting minority investors (rank)<br>DTF score for protecting minority investor<br>Extent of disclosure index (0–10)<br>Extent of director liability index (0–10)<br>Extent of director liability index (0–10)<br>Extent of ownership and control index (0–10)<br>Extent of ownership and control index (0–10)<br>Extent of ownership and control index (0–10)<br>Extent of oprote transparency index (0<br>Paying taxes (rank)<br>DTF score for paying taxes (0–100)<br>Payments (number per year)<br>Time (hours per year)<br>Time (hours per year)  |

| Credit bureau coverage (% of adults)<br>Credit registry coverage (% of adults)  | 0.0<br>0.0  |  |
|---|---|--|
| Protecting minority investors (rank)<br>DTF score for protecting minority investors (0–100)   | 96<br>51.67   |  |
| Extent of disclosure index (0–10)<br>Extent of director liability index (0–10)  | 4   |  |
| Ease of shareholder suits index (0–10)  | 8   |  |
| Extent of shareholder rights index (0–10)   | 4   |  |
| Extent of ownership and control index (0–10)<br>Extent of corporate transparency index (0–10)   | 4<br>3  |  |
| Paying taxes (rank)<br>DTF score for paying taxes (0–100)   | 74<br>75.73   |  |
| Payments (number per year)  | 35  |  |
| Time (hours per year)<br>Total tax and contribution rate (% of profit)  | 110<br>34.7   |  |
| Postfiling index (0–100)  | 77.80   |  |
| •   |   |  |
|   |   |  |
| Latin America & Caribbean   |   |  |
| Overall distance to frontier (DTF) score (0–100)  | 55.72   |  |
| Getting credit (rank)<br>DTF score for getting credit (0–100)   | 159<br>25.00  |  |
| Strength of legal rights index (0–12)   | 5   |  |
| Depth of credit information index (0–8)   | 0   |  |
| Credit bureau coverage (% of adults)<br>Credit registry coverage (% of adults)  | 0.0<br>0.0  |  |
| Protecting minority investors (rank)  | 96  |  |
| DTF score for protecting minority investors (0-100)   | 51.67   |  |
| Extent of disclosure index (0–10)<br>Extent of director liability index (0–10)  | 4   |  |
| Ease of shareholder suits index (0-10)  | 8   |  |
| Extent of shareholder rights index (0–10)   | 4   |  |
| Extent of ownership and control index (0–10)<br>Extent of corporate transparency index (0–10)   | 3   |  |
| Paying taxes (rank)   | 101   |  |
| DTF score for paying taxes (0–100)<br>Payments (number per year)  | 70.26<br>36   |  |
| Time (hours per year)   | 108   |  |
| Total tax and contribution rate (% of profit)<br>Postfiling index (0–100)   | 39.3<br>63.89   |  |
| rostning index (0-100)  | 05.09   |  |
|   |   |  |
|   |   |  |
|   |   |  |
| Sub-Saharan Africa  |   |  |
| Sub-Saharan Africa<br>Overall distance to frontier (DTF) score (0–100)  | 44.46   |  |
| Overall distance to frontier (DTF) score (0–100)<br>Getting credit (rank)   | 173   |  |
| Overall distance to frontier (DTF) score (0–100)           Getting credit (rank)           DTF score for getting credit (0–100)           Strength of legal rights index (0–12)   |   |  |
| Overall distance to frontier (DTF) score (0–100)           Getting credit (rank)           DTF score for getting credit (0–100)           Strength of legal rights index (0–12)           Depth of credit information index (0–8)   | 173<br>15.00<br>3<br>0  |  |
| Overall distance to frontier (DTF) score (0–100)           Getting credit (rank)           DTF score for getting credit (0–100)           Strength of legal rights index (0–12)   | 173<br>15.00<br>3   |  |
| Overall distance to frontier (DTF) score (0–100)           Getting credit (rank)           DTF score for getting credit (0–100)           Strength of legal rights index (0–12)           Depth of credit information index (0–8)           Credit bureau coverage (% of adults)           Credit registry coverage (% of adults)   | 173<br>15.00<br>3<br>0<br>2.4<br>0.0  |  |
| Overall distance to frontier (DTF) score (0–100)         Getting credit (rank)         DTF score for getting credit (0–100)         Strength of legal rights index (0–12)         Depth of credit information index (0–8)         Credit bureau coverage (% of adults)         Credit registry coverage (% of adults)         Protecting minority investors (rank)         DTF score for protecting minority investors (0–100)  | 173<br>15.00<br>3<br>0<br>2.4<br>0.0<br>186<br>23.33  |  |
| Overall distance to frontier (DTF) score (0–100)         Getting credit (rank)         DTF score for getting credit (0–100)         Strength of legal rights index (0–12)         Depth of credit information index (0–8)         Credit burget coverage (% of adults)         Credit registry coverage (% of adults)         Protecting minority investors (rank)         DTF score for protecting minority investors (0–100)         Extent of disclosure index (0–10)  | 173<br>15.00<br>3<br>0<br>2.4<br>0.0<br>186<br>23.33<br>3   |  |
| Overall distance to frontier (DTF) score (0–100)         Getting credit (rank)         DTF score for getting credit (0–100)         Strength of legal rights index (0–12)         Depth of credit information index (0–8)         Credit bureau coverage (% of adults)         Credit registry coverage (% of adults)         Protecting minority investors (rank)         DTF score for protecting minority investors (0–100)  | 173<br>15.00<br>3<br>0<br>2.4<br>0.0<br>186<br>23.33  |  |
| Overall distance to frontier (DTF) score (0–100)         Getting credit (rank)         DTF score for getting credit (0–100)         Strength of legal rights index (0–12)         Depth of credit information index (0–8)         Credit bureau coverage (% of adults)         Credit uregistry coverage (% of adults)         Protecting minority investors (rank)         DTF score for protecting minority investors (0–100)         Extent of disclosure index (0–10)         Extent of director liability index (0–10)         Extent of shareholder suits index (0–10)         Extent of shareholder suits index (0–10)   | 173<br>15.00<br>3<br>0<br>2.4<br>0.0<br>186<br>23.33<br>3<br>1<br>4<br>3  |  |
| Overall distance to frontier (DTF) score (0–100)         Getting credit (rank)         DTF score for getting credit (0–100)         Strength of legal rights index (0–12)         Depth of credit information index (0–8)         Credit bureau coverage (% of adults)         Credit prestore for protecting minority investors (rank)         DTF score for protecting minority investors (0–100)         Extent of disclosure index (0–10)         Ease of shareholder suits index (0–10)  | 173<br>15.00<br>3<br>0<br>2.4<br>0.0<br>186<br>23.33<br>3<br>1<br>4   |  |
| Overall distance to frontier (DTF) score (0–100)         Getting credit (rank)         DTF score for getting credit (0–100)         Strength of legal rights index (0–12)         Depth of credit information index (0–8)         Credit bureau coverage (% of adults)         Credit registry coverage (% of adults)         Protecting minority investors (rank)         DTF score for protecting minority investors (0–100)         Extent of disclosure index (0–10)         Extent of disclosure index (0–10)         Extent of director liability index (0–10)         Extent of shareholder rights index (0–10)         Extent of corporate transparency index (0–10)         Extent of corporate transparency index (0–10)         Extent of corporate transparency index (0–10)  | 173<br>15.00<br>3<br>0<br>2.4<br>0.0<br>186<br><b>23.33</b><br>3<br>1<br>4<br>3<br>2<br>1<br>1<br>4<br>3<br>2<br>1          |  |
| Overall distance to frontier (DTF) score (0–100)         Getting credit (rank)         DTF score for getting credit (0–100)         Strength of legal rights index (0–12)         Depth of credit information index (0–8)         Credit bureau coverage (% of adults)         Credit registry coverage (% of adults)         Protecting minority investors (rank)         DTF score for protecting minority investors (0–100)         Extent of disclosure index (0–10)         Extent of shareholder suits index (0–10)         Extent of shareholder rights index (0–10)         Extent of orporate transparency index (0–10)         Extent of corporate transparency index (0–10)         DTF score for paying | 173<br>15.00<br>3<br>0<br>2.4<br>0.0<br>186<br>23.33<br>3<br>1<br>4<br>3<br>2<br>1<br>4<br>3<br>2<br>1<br>1<br>63<br>51.80  |  |
| Overall distance to frontier (DTF) score (0–100)         Getting credit (rank)         DTF score for getting credit (0–100)         Strength of legal rights index (0–12)         Depth of credit information index (0–8)         Credit bureau coverage (% of adults)         Credit registry coverage (% of adults)         Protecting minority investors (rank)         DTF score for protecting minority investors (0–100)         Extent of disclosure index (0–10)         Extent of disclosure index (0–10)         Extent of director liability index (0–10)         Extent of shareholder rights index (0–10)         Extent of corporate transparency index (0–10)         Extent of corporate transparency index (0–10)         Extent of corporate transparency index (0–10)  | 173<br>15.00<br>3<br>0<br>2.4<br>0.0<br>186<br><b>23.33</b><br>3<br>1<br>4<br>3<br>2<br>1<br>1<br>4<br>3<br>2<br>1          |  |
| Overall distance to frontier (DTF) score (0–100)         Getting credit (rank)         DTF score for getting credit (0–100)         Strength of legal rights index (0–12)         Depth of credit information index (0–8)         Credit bureau coverage (% of adults)         Credit registry coverage (% of adults)         Protecting minority investors (rank)         DTF score for protecting minority investors (0–100)         Extent of disclosure index (0–10)         Extent of director liability index (0–10)         Extent of shareholder rights index (0–10)         Extent of corporate transparency index (0–10)         Extent of properties (rank)         DTF score for paying taxes (0–100)         Paying taxes (rank)         DTF score for paying taxes (0–100)         Payments (number per year)         Time (hours per year)         Total tax and contribution rate (% of profit)   | 173<br>15.00<br>3<br>0<br>2.4<br>0.0<br>186<br>23.33<br>3<br>1<br>4<br>3<br>2<br>1<br>1<br>51.80<br>42<br>42<br>180<br>45.4 |  |
| Overall distance to frontier (DTF) score (0–100)         Getting credit (rank)         DTF score for getting credit (0–100)         Strength of legal rights index (0–12)         Depth of credit information index (0–8)         Credit bureau coverage (% of adults)         Credit persence (% of adults)         Protecting minority investors (rank)         DTF score for protecting minority investors (0–100)         Extent of disclosure index (0–10)         Extent of disclosure index (0–10)         Extent of disclosure index (0–10)         Extent of director liability index (0–10)         Extent of director liability index (0–10)         Extent of director liability index (0–10)         Extent of opage transparency index (0–10)         Extent of schenbelder rights index (0–10)         Paying taxes (rank)         DIF score for paying taxes (0–100)         Payments (number per year)   | 173<br>15.00<br>3<br>0<br>2.4<br>4<br>0.0<br>186<br>23.33<br>3<br>1<br>4<br>3<br>2<br>1<br>1<br>51.80<br>42<br>180          |  |
| Overall distance to frontier (DTF) score (0–100)         Getting credit (rank)         DTF score for getting credit (0–100)         Strength of legal rights index (0–12)         Depth of credit information index (0–8)         Credit bureau coverage (% of adults)         Credit registry coverage (% of adults)         Protecting minority investors (rank)         DTF score for protecting minority investors (0–100)         Extent of disclosure index (0–10)         Extent of director liability index (0–10)         Extent of shareholder rights index (0–10)         Extent of corporate transparency index (0–10)         Extent of properties (rank)         DTF score for paying taxes (0–100)         Paying taxes (rank)         DTF score for paying taxes (0–100)         Payments (number per year)         Time (hours per year)         Total tax and contribution rate (% of profit)   | 173<br>15.00<br>3<br>0<br>2.4<br>0.0<br>186<br>23.33<br>3<br>1<br>4<br>3<br>2<br>1<br>1<br>51.80<br>42<br>42<br>180<br>45.4 |  |

verall distance to frontier (DTF) score (0–100)

| dSit | er to do business 🛛 🗶 Change making it more diffic  | ult to do business   |
|------|---|--|
|      | GNI per capita (US\$)   | 7,670  |
|      | Population  | 178,015  |
|      | Trading across borders (rank)   | 82   |
|      | DTF score for trading across borders (0–100)<br>Time to export  | 73.87  |
|      | Documentary compliance (hours)  | 19   |
|      | Border compliance (hours)   | 27   |
|      | Cost to export<br>Documentary compliance (US\$)   | 63   |
|      | Border compliance (US\$)  | 718  |
|      | Time to import<br>Documentary compliance (hours)  | 14   |
|      | Border compliance (hours)   | 27   |
|      | Cost to import  | 98   |
|      | Documentary compliance (US\$)<br>Border compliance (US\$)   | 842  |
|      |   | 71   |
|      | Enforcing contracts (rank)<br>DTF score for enforcing contracts (0–100)   | 59.67  |
|      | Time (days)   | 645  |
|      | Cost (% of claim)<br>Quality of judicial processes index (0–18)   | 37.3<br>11.5   |
|      |   |  |
|      | Resolving insolvency (rank)   | 127  |
|      | DTF score for resolving insolvency (0–100)<br>Time (years)  | 35.83<br>2.0   |
|      | Cost (% of estate)  | 9.0  |
|      | Recovery rate (cents on the dollar)<br>Strength of insolvency framework index (0–16)  | 43.3<br>4.0  |
|      |   | 6,790  |
|      | GNI per capita (US\$) Population  | 109,643  |
|      | Trading across borders (rank)   | 93   |
|      | DTF score for trading across borders (0–100)  | 71.08  |
|      | Time to export  | 70   |
|      | Documentary compliance (hours)<br>Border compliance (hours)   | 72<br>28   |
|      | Cost to export  |  |
|      | Documentary compliance (US\$)<br>Border compliance (US\$)   | 80<br>425  |
|      | Time to import  | 423  |
|      | Documentary compliance (hours)  | 24<br>48   |
|      | Border compliance (hours)<br>Cost to import   | 40   |
|      | Documentary compliance (US\$)   | 90   |
|      | Border compliance (US\$)  | 875  |
|      | Enforcing contracts (rank)  | 53   |
|      | DTF score for enforcing contracts (0–100)<br>Time (days)  | 63.66<br>595   |
|      | Cost (% of claim)   | 30.3   |
|      | Quality of judicial processes index (0–18)  | 11.5   |
|      | Resolving insolvency (rank)   | 168  |
|      | DTF score for resolving insolvency (0–100)<br>Time (years)  | 0.00   |
|      | Cost (% of estate)  | no practice<br>no practice   |
|      | Recovery rate (cents on the dollar)   |  |
|      |   | 0.0  |
|      | Strength of insolvency framework index (0–16)   | 0.0  |
|      | GNI per capita (US\$)   | 0.0<br><b>2,140</b>  |
|      | GNI per capita (US\$)<br>Population   | 0.0<br><b>2,140</b><br><b>39,578,828</b>   |
|      | GNI per capita (US\$)   | 0.0<br><b>2,140</b>  |
|      | GNI per capita (US\$)<br>Population<br>Trading across borders (rank)<br>DFF score for trading across borders (0–100)<br>Time to export  | 0.0<br><b>2,140</b><br><b>39,578,828</b><br>185<br>19.16   |
|      | GNI per capita (US\$)<br>Population<br>Trading across borders (rank)<br>DTF score for trading across borders (0–100)<br>Time to export<br>Documentary compliance (hours)  | 0.0<br><b>2,140</b><br><b>39,578,828</b><br>185  |
|      | GNI per capita (USS)<br>Population<br>Trading across borders (rank)<br>DTF score for trading across borders (0–100)<br>Time to export<br>Documentary compliance (hours)<br>Border compliance (hours)<br>Cost to export  | 0.0<br><b>2,140</b><br><b>39,578,828</b><br>185<br>19.16<br>190<br>162   |
|      | GNI per capita (US\$)         Population         Trading across borders (rank)         DIF score for trading across borders (0–100)         Time to export         Documentary compliance (hours)         Border compliance (hours)         Cost to export         Documentary compliance (US\$)  | 0.0<br><b>2,140</b><br><b>39,578,828</b><br>185<br>19.16<br>190<br>162<br>428  |
|      | GNI per capita (USS)<br>Population<br>Trading across borders (rank)<br>DTF score for trading across borders (0–100)<br>Time to export<br>Documentary compliance (hours)<br>Border compliance (hours)<br>Cost to export  | 0.0<br>2,140<br>39,578,828<br>185<br>19.16<br>190<br>162<br>428<br>950   |
|      | GNI per capita (USS)<br>Population<br>Trading across borders (rank)<br>DTF score for trading across borders (0–100)<br>Time to export<br>Documentary compliance (hours)<br>Border compliance (hours)<br>Cost to export<br>Documentary compliance (USS)<br>Border compliance (USS)<br>Time to import<br>Documentary compliance (hours)   | 0.0<br>2,140<br>39,578,828<br>185<br>19.16<br>190<br>162<br>428<br>950<br>132  |
|      | GNI per capita (US\$)<br>Population<br>Trading across borders (rank)<br>DTF score for trading across borders (0–100)<br>Time to export<br>Documentary compliance (hours)<br>Border compliance (hours)<br>Cost to export<br>Documentary compliance (US\$)<br>Border compliance (US\$)<br>Border compliance (US\$)<br>Time to import  | 0.0<br>2,140<br>39,578,828<br>185<br>19.16<br>190<br>162<br>428<br>950   |
|      | GNI per capita (US\$)<br>Population<br>Trading across borders (rank)<br>DTF score for trading across borders (0–100)<br>Time to export<br>Documentary compliance (hours)<br>Gost to export<br>Documentary compliance (US\$)<br>Border compliance (US\$)<br>Time to import<br>Documentary compliance (hours)<br>Border compliance (hours)<br>Border compliance (hours)<br>Border compliance (hours)<br>Cost to import<br>Documentary compliance (US\$)   | 0.0<br>2,140<br>39,578,828<br>185<br>19.16<br>190<br>162<br>428<br>950<br>132<br>144<br>420  |
|      | GNI per capita (US\$)<br>Population<br>Trading across borders (rank)<br>DTF score for trading across borders (0–100)<br>Time to export<br>Documentary compliance (hours)<br>Border compliance (hours)<br>Cost to export<br>Documentary compliance (US\$)<br>Border compliance (US\$)<br>Time to import<br>Documentary compliance (hours)<br>Border compliance (hours)<br>Border compliance (hours)<br>Border compliance (hours)   | 0.0<br>2,140<br>39,578,828<br>185<br>19.16<br>190<br>162<br>428<br>950<br>132<br>144   |
|      | GNI per capita (US\$)<br>Population<br>Trading across borders (rank)<br>DTF score for trading across borders (0–100)<br>Time to export<br>Documentary compliance (hours)<br>Border compliance (nours)<br>Cost to export<br>Documentary compliance (US\$)<br>Border compliance (US\$)<br>Time to import<br>Documentary compliance (hours)<br>Border compliance (hours)<br>Border compliance (hours)<br>Border compliance (US\$)<br>Border compliance (US\$)  | 0.0<br>2,140<br>39,578,828<br>185<br>19.16<br>190<br>162<br>428<br>950<br>132<br>144<br>420<br>1,093   |
|      | GNI per capita (US\$)         Population         Trading across borders (rank)         DTF score for trading across borders (0–100)         Time to export         Documentary compliance (hours)         Border compliance (hours)         Cost to export         Documentary compliance (US\$)         Border compliance (US\$)         Border compliance (US\$)         Border compliance (hours)         Documentary compliance (hours)         Border compliance (bours)         Border compliance (hours)         Border compliance (hours)         Border compliance (bours)         Border compliance (bours)         Border compliance (US\$)         Enforcing contracts (rank)         DTF score for enforcing contracts (0–100)   | 0.0<br>2,140<br>39,578,828<br>185<br>19.16<br>190<br>162<br>428<br>950<br>132<br>144<br>420<br>1,093<br>146<br>46.91   |
|      | GNI per capita (US\$)<br>Population<br>Trading across borders (rank)<br>DTF score for trading across borders (0–100)<br>Time to export<br>Documentary compliance (hours)<br>Border compliance (nours)<br>Cost to export<br>Documentary compliance (US\$)<br>Border compliance (US\$)<br>Time to import<br>Documentary compliance (hours)<br>Border compliance (hours)<br>Border compliance (hours)<br>Border compliance (US\$)<br>Border compliance (US\$)  | 0.0<br>2,140<br>39,578,828<br>185<br>19.16<br>190<br>162<br>428<br>950<br>132<br>144<br>420<br>1,093   |
|      | GNI per capita (US\$)         Population         Trading across borders (rank)         DTF score for trading across borders (0–100)         Time to export         Documentary compliance (hours)         Border compliance (hours)         Border compliance (US\$)         Border compliance (US\$)         Border compliance (US\$)         Border compliance (hours)         Border compliance (bours)         Cost to export         Documentary compliance (hours)         Border compliance (hours)         Border compliance (bours)         Cost to import         Documentary compliance (US\$)         Border compliance (US\$)         Enforcing contracts (rank)         DTF score for enforcing contracts (0–100)         Time (days)   | 0.0<br>2,140<br>39,578,828<br>185<br>19.16<br>190<br>162<br>428<br>950<br>132<br>144<br>420<br>1,093<br>146<br>46.91<br>810  |
|      | GNI per capita (US\$)         Population         Trading across borders (rank)         DTF score for trading across borders (0–100)         Time to export         Documentary compliance (hours)         Border compliance (hours)         Cost to export         Documentary compliance (US\$)         Border compliance for enforcing contracts (0–100)         Time (days)         Cost (% of daim)         Quality of judicial processes index (0–18)  | 0.0<br>2,140<br>39,578,828<br>185<br>19.16<br>190<br>162<br>428<br>950<br>132<br>144<br>420<br>1,093<br>146<br>46.91<br>810<br>19.8                                |
|      | GNI per capita (USS)         Population         Trading across borders (rank)         DTF score for trading across borders (0–100)         Time to export         Documentary compliance (hours)         Border compliance (hours)         Documentary compliance (USS)         Border compliance (USS)         Border compliance (hours)         Documentary compliance (hours)         Border compliance (bours)         Border compliance (hours)         Border compliance (hours)         Border compliance (USS)         Enforcing contracts (rank)         DTF score for enforcing contracts (0–100)         Time (days)         Cost (% of claim)         Quality of judicial processes index (0–18)         Resolving insolvency (rank)         DTF score for resolving insolvency (0–100)   | 0.0<br>2,140<br>39,578,828<br>185<br>19.16<br>190<br>162<br>428<br>950<br>132<br>144<br>420<br>1,093<br>146<br>46.91<br>810<br>810<br>19.8<br>3.5<br>154<br>26.39  |
|      | GNI per capita (US\$)         Population         Trading across borders (rank)         DTF score for trading across borders (0–100)         Time to export         Documentary compliance (hours)         Border compliance (hours)         Documentary compliance (US\$)         Border compliance (US\$)         DIF score for renforcing co | 0.0<br>2,140<br>39,578,828<br>185<br>19.16<br>190<br>162<br>428<br>950<br>132<br>144<br>420<br>1,093<br>144<br>46.91<br>810<br>19.8<br>19.8<br>154<br>26.39<br>2.0 |
|      | GNI per capita (USS)         Population         Trading across borders (rank)         DTF score for trading across borders (0–100)         Time to export         Documentary compliance (hours)         Border compliance (hours)         Documentary compliance (USS)         Border compliance (USS)         Border compliance (hours)         Documentary compliance (hours)         Border compliance (bours)         Border compliance (hours)         Border compliance (hours)         Border compliance (USS)         Enforcing contracts (rank)         DTF score for enforcing contracts (0–100)         Time (days)         Cost (% of claim)         Quality of judicial processes index (0–18)         Resolving insolvency (rank)         DTF score for resolving insolvency (0–100)   | 0.0<br>2,140<br>39,578,828<br>185<br>19.16<br>190<br>162<br>428<br>950<br>132<br>144<br>420<br>1,093<br>146<br>46.91<br>810<br>810<br>19.8<br>3.5<br>154<br>26.39  |

Strength of insolvency framework index (0-16)

| SURINAME   |               | Latin America & Caribbean   | 46.07         | GNI per capita (US\$)                                 |
|--|---------------|---|---------------|---|
| Ease of doing business rank (1–190)  | 165           | Overall distance to frontier (DTF) score (0–100)  | 46.87         | Population  |
| Starting a business (rank)   | 186           | Getting credit (rank)   | 177           | Trading across borders                                |
| DTF score for starting a business (0–100)<br>Procedures (number)                               | 48.27<br>13.5 | DTF score for getting credit (0–100)<br>Strength of legal rights index (0–12)                 | 10.00<br>2    | DTF score for trading across<br>Time to export        |
| Time (days)  | 84.5          | Depth of credit information index (0–8)   | 0             | Documentary compliance (I                             |
| Cost (% of income per capita)  | 97.8          | Credit bureau coverage (% of adults)  | 0.0           | Border compliance (hours)                             |
| Minimum capital (% of income per capita)   | 0.3           | Credit registry coverage (% of adults)  | 0.0           | Cost to export  |
| Dealing with construction permits (rank)   | 104           | Protecting minority investors (rank)  | 167           | Documentary compliance (<br>Border compliance (US\$)  |
| DTF score for dealing with construction permits (0–100)  | 66.40         | DTF score for protecting minority investors (0–100)   | 35.00         | Time to import  |
| Procedures (number)  | 10<br>223     | Extent of disclosure index (0–10)   | 1<br>0        | Documentary compliance (                              |
| Time (days)<br>Cost (% of warehouse value)   | 0.2           | Extent of director liability index (0–10)<br>Ease of shareholder suits index (0–10)           | 6             | Border compliance (hours)<br>Cost to import           |
| Building quality control index (0-15)  | 6.5           | Extent of shareholder rights index (0–10)   | 8             | Documentary compliance (                              |
| Getting electricity (rank)   | 131           | Extent of ownership and control index (0–10)<br>Extent of corporate transparency index (0–10) | 4<br>2        | Border compliance (US\$)                              |
| DTF score for getting electricity (0–100)  | 58.55         | Extent of corporate transparency index (0-10)   | 2             | Enforcing contracts (ran                              |
| Procedures (number)  | 4             | Paying taxes (rank)   | 102           | DTF score for enforcing cor                           |
| Time (days)<br>Cost (% of income per capita)   | 113<br>633.7  | DTF score for paying taxes (0–100)<br>Payments (number per year)                              | 69.55<br>30   | Time (days)<br>Cost (% of claim)                      |
| Reliability of supply and transparency of tariffs index (0–8)                                  | 055.7         | Time (hours per year)   | 199           | Quality of judicial processe                          |
|  |               | Total tax and contribution rate (% of profit)   | 27.9          |   |
| Registering property (rank)  | 156           | Postfiling index (0–100)  | 48.85         | Resolving insolvency (ra                              |
| DTF score for registering property (0–100)<br>Procedures (number)                              | 45.95<br>6    |   |               | DTF score for resolving inso<br>Time (years)          |
| Time (days)  | 46            |   |               | Cost (% of estate)                                    |
| Cost (% of property value)   | 13.7          |   |               | Recovery rate (cents on the                           |
| Quality of land administration index (0–30)  | 11.5          |   |               | Strength of insolvency fram                           |
| SWAZILAND<br>Ease of doing business rank (1–190)   | 112           | Sub-Saharan Africa<br>Overall distance to frontier (DTF) score (0–100)                        | 58.82         | GNI per capita (US\$)<br>Population                   |
| Starting a business (rank)   |               | <ul> <li>Getting credit (rank)</li> </ul>   |               | Trading across borders                                |
| DTF score for starting a business (0–100)  | 74.35         | DTF score for getting credit (0–100)  | 55.00         | DTF score for trading acros                           |
| Procedures (number)  | 12            | Strength of legal rights index (0–12)   | 4             | Time to export  |
| Time (days)  | 30<br>16.4    | Depth of credit information index (0–8)   | 7<br>44.2     | Documentary compliance (<br>Border compliance (hours) |
| Cost (% of income per capita)<br>Minimum capital (% of income per capita)                      | 0.3           | Credit bureau coverage (% of adults)<br>Credit registry coverage (% of adults)                | 44.2          | Cost to export  |
|  |               |   |               | Documentary compliance (                              |
| Dealing with construction permits (rank)   | 102           | Protecting minority investors (rank)  | 138           | Border compliance (US\$)                              |
| DTF score for dealing with construction permits (0–100)<br>Procedures (number)                 | 66.72<br>14   | DTF score for protecting minority investors (0–100)<br>Extent of disclosure index (0–10)      | 41.67<br>2    | Time to import<br>Documentary compliance (            |
| Time (days)  | 116           | Extent of director liability index (0–10)   | 5             | Border compliance (hours)                             |
| Cost (% of warehouse value)  | 3.6           | Ease of shareholder suits index (0–10)  | 6             | Cost to import  |
| Building quality control index (0–15)  | 7.0           | Extent of shareholder rights index (0–10)<br>Extent of ownership and control index (0–10)     | 6<br>3        | Documentary compliance (<br>Border compliance (US\$)  |
| Getting electricity (rank)   | 159           | Extent of corporate transparency index (0–10)   | 3             | border compliance (05\$)                              |
| DTF score for getting electricity (0–100)  | 47.24<br>6    |   | 63            | Enforcing contracts (ran                              |
| Procedures (number)<br>Time (days)   | 137           | Paying taxes (rank)<br>DTF score for paying taxes (0–100)                                     | 77.27         | DTF score for enforcing co<br>Time (days)             |
| Cost (% of income per capita)  | 753.7         | Payments (number per year)  | 33            | Cost (% of claim)                                     |
| Reliability of supply and transparency of tariffs index (0-8)                                  | 0             | Time (hours per year)   | 122           | Quality of judicial processe                          |
| Registering property (rank)  | 115           | Total tax and contribution rate (% of profit)<br>Postfiling index (0–100)                     | 35.2<br>83.15 | Resolving insolvency (r                               |
| DTF score for registering property (0–100)   | 57.40         | rostining index (o roo)   | 05.15         | DTF score for resolving ins                           |
| Procedures (number)  | 9             |   |               | Time (years)  |
| Time (days)<br>Cost (% of property value)  | 21<br>7.1     |   |               | Cost (% of estate)<br>Recovery rate (cents on the     |
| Quality of land administration index (0–30)  | 16.0          |   |               | Strength of insolvency fram                           |
| SWEDEN   |               | OECD high income  |               | GNI per capita (US\$)                                 |
| Ease of doing business rank (1–190)  | 10            | Overall distance to frontier (DTF) score (0–100)  | 81.27         | Population  |
| Starting a business (rank)   | 13            | Getting credit (rank)   | 77            | Trading across borders                                |
| DTF score for starting a business (0–100)<br>Procedures (number)                               | 94.67<br>3    | DTF score for getting credit (0–100)<br>Strength of legal rights index (0–12)                 | 55.00<br>6    | DTF score for trading acros<br>Time to export         |
| Time (days)  | 7             | Depth of credit information index (0–8)   | 5             | Documentary compliance (                              |
| Cost (% of income per capita)  | 0.5           | Credit bureau coverage (% of adults)  | 100.0         | Border compliance (hours)                             |
| Minimum capital (% of income per capita)   | 11.1          | Credit registry coverage (% of adults)  | 0.0           | Cost to export  |
| Dealing with construction permits (rank)   | 27            | Protecting minority investors (rank)  | 29            | Documentary compliance (<br>Border compliance (US\$)  |
| DTF score for dealing with construction permits (0-100)  | 77.89         | DTF score for protecting minority investors (0-100)   | 68.33         | Time to import  |
| Procedures (number)  | 8             | Extent of disclosure index (0–10)   | 8             | Documentary compliance (                              |
| Time (days)<br>Cost (% of warehouse value)   | 117<br>2.0    | Extent of director liability index (0–10)<br>Ease of shareholder suits index (0–10)           | 4<br>7        | Border compliance (hours)<br>Cost to import           |
| Building quality control index (0–15)  | 9.0           | Extent of shareholder rights index (0–10)   | 7             | Documentary compliance (                              |
| Getting electricity (rank)   | 6             | Extent of ownership and control index (0–10)<br>Extent of corporate transparency index (0–10) | 7<br>8        | Border compliance (US\$)                              |
| DTF score for getting electricity (0–100)  | 96.21         | Extent of corporate transparency index (0-10)   | õ             | Enforcing contracts (ran                              |
| Procedures (number)  | 3             | Paying taxes (rank)   | 27            | DTF score for enforcing co                            |
| Time (days)  | 52            | DTF score for paying taxes (0–100)  | 85.28         | Time (days)   |
| Cost (% of income per capita)<br>Reliability of supply and transparency of tariffs index (0–8) | 31.2<br>8     | Payments (number per year)<br>Time (hours per year)   | 6<br>122      | Cost (% of claim)<br>Quality of judicial processe     |
|  |               | Total tax and contribution rate (% of profit)   | 49.1          |   |
|  |               | Postfiling index (0–100)  | 90.75         | Becoluing incoluongy /r                               |
| Registering property (rank)  | 9             | rostning index (o 100)  | 90.75         |   |
| DTF score for registering property (0-100)   | 90.11         |   | 90.75         | DTF score for resolving ins                           |
|  |               |   | 90.75         |   |
| DTF score for registering property (0–100)<br>Procedures (number)                              | 90.11<br>1    | rodunnig mack (o rody   | 90.75         |   |

X Change making it more difficult to do business

7,070

|   | GNI per capita (US\$) Population  | 7,070<br>558,368   |
|---|---|--------------------|
|   |   |                    |
|   | Trading across borders (rank)<br>DTF score for trading across borders (0–100)<br>Time to export | 80<br>75.02        |
|   | Documentary compliance (hours)<br>Border compliance (hours)                                     | 12<br>84           |
|   | Cost to export<br>Documentary compliance (US\$)<br>Border compliance (US\$)                     | 40<br>468          |
|   | Time to import<br>Documentary compliance (hours)<br>Border compliance (hours)                   | 24<br>48           |
|   | Cost to import<br>Documentary compliance (US\$)<br>Border compliance (US\$)                     | 40<br>658          |
|   | Enforcing contracts (rank)  | 187                |
|   | DTF score for enforcing contracts (0–100)<br>Time (days)  | 25.94<br>1,715     |
|   | Cost (% of claim)<br>Quality of judicial processes index (0–18)                                 | 37.1<br>3.5        |
|   | Resolving insolvency (rank)<br>DTF score for resolving insolvency (0–100)                       | 135<br>33.98       |
|   | Time (years)  | 5.0                |
|   | Cost (% of estate)<br>Recovery rate (cents on the dollar)                                       | 30.0<br>8.0        |
|   | Strength of insolvency framework index (0–16)   | 9.5                |
|   | GNI per capita (US\$)   | 2,830<br>1,343,098 |
|   | Population  |                    |
| ~ | Trading across borders (rank)<br>DTF score for trading across borders (0–100)<br>Time to export | 32<br>92.92        |
|   | Documentary compliance (hours)<br>Border compliance (hours)                                     | 2<br>2             |
|   | Cost to export<br>Documentary compliance (US\$)<br>Border compliance (US\$)                     | 76<br>134          |
|   | Time to import<br>Documentary compliance (hours)<br>Border compliance (hours)                   | 4<br>3             |
|   | Cost to import<br>Documentary compliance (US\$)<br>Border compliance (US\$)                     | 76<br>134          |
|   | Enforcing contracts (rank)<br>DTF score for enforcing contracts (0–100)                         | 169<br>36,72       |
|   | Time (days)<br>Cost (% of claim)<br>Quality of judicial processes index (0–18)                  | 956<br>56.1<br>7.5 |
|   | Resolving insolvency (rank)<br>DTF score for resolving insolvency (0–100)                       | 114<br>38.90       |
|   | Time (years)<br>Cost (% of estate)  | 2.0<br>14.5        |
|   | Recovery rate (cents on the dollar)<br>Strength of insolvency framework index (0–16)            | 37.4<br>6.0        |
|   | GNI per capita (US\$)   | 54,630             |
|   | Population  | 9,903,122          |
|   | Trading across borders (rank)<br>DTF score for trading across borders (0–100)                   | 18<br>98.04        |
|   | Time to export<br>Documentary compliance (hours)<br>Border compliance (hours)                   | 1<br>2             |
|   | Cost to export<br>Documentary compliance (US\$)<br>Border compliance (US\$)                     | 40<br>55           |
|   | Time to import<br>Documentary compliance (hours)<br>Border compliance (hours)                   | 1<br>0             |
|   | Cost to import<br>Documentary compliance (US\$)<br>Border compliance (US\$)                     | 0<br>0             |
|   | Enforcing contracts (rank)  | 36                 |
|   | DTF score for enforcing contracts (0–100)   | 67.61              |
|   | Time (days)<br>Cost (% of claim)  | 483<br>30.4        |
|   | Quality of judicial processes index (0–18)  | 12.0               |
|   | Resolving insolvency (rank)<br>DTF score for resolving insolvency (0–100)                       | 16<br>79.53        |
|   | Time (years)  | 2.0                |
|   | Cost (% of estate)<br>Recovery rate (cents on the dollar)                                       | 9.0<br>78.1        |
|   | Strength of insolvency framework index (0–16)   | 12.0               |
|   |   |                    |

✓ Reform making it

| SWITZERLANDEase of doing business (rank)73Diff score for starting a business (rank)73Diff score for starting a business (0-100)88.38Procedures (number)6Time (days)10Cost (% of income per capita)2.3Minimum capital (% of income per capita)2.4Dealing with construction permits (0-100)71.73Procedures (number)13Time (days)156Cost (% of warehouse value)0.7Building quality control index (0-15)9.0Getting electricity (rank)7Diff score for getting electricity (0-100)94.41Procedures (number)3Time (days)16Cost (% of income per capita)59.2Registering property (rank)16Diff score for registering property (0-100)86.12Procedures (number)4Time (days)16Cost (% of opperty value)0.3Quality of land administration index (0-30)23.5SyrtLAN ARAB REPUBLICEase of doing business rank (1-190)174Starting a business (nank)133Dif score for dealing with construction permits (nank)16Diff score for dealing with construction permits (0-100)0.00Procedures (number)7.5Time (days)16Cost (% of income per capita)7.9Minimum capital (% of income per capita)84.0Diff score for dealing with construction permits (0-100)0.00Procedures (number) <t< th=""><th></th><th></th><th></th></t<>  |   |       |  |
|--|---|-------|--|
| Starting a business (ank)73DIF score for starting a business (0–100)88.38Procedures (number)6Time (days)10Cost (% of income per capita)2.3Minimum capital (% of income per capita)2.5Dealing with construction permits (ank)62DIF score for dealing with construction permits (0–100)71.73Procedures (number)13Time (days)156Cost (% of warehouse value)0.7Building quality control index (0–15)9.0Getting electricity (rank)7DIF score for getting electricity (0–100)94.41Procedures (number)3Time (days)16Cost (% of income per capita)59.2Registering property (ank)16Cost (% of income per capita)59.2Procedures (number)4Time (days)16Cost (% of property value)0.3Quality of land administration index (0–30)23.5SYRIAAN ARAB REPUBLIC133Dir Score for starting a business (n=100)80.43Procedures (number)7.5Time (days)16Cost (% of income per capita)7.9Minimum capital (% of income per capita)7.9Minimum capital (% of income per capita)84.0Dif score for starting a business (n=100)0.00Procedures (number)7.5Time (days)16Cost (% of income per capita)7.9Minimum capital (% of income per capita)84.0Dif score  |   | 33    |  |
| DFF score for starting a business (0–100)         88.38           Procedures (number)         6           Time (days)         10           Cost (% of income per capita)         2.3           Minimum capital (% of income per capita)         2.5           Dealing with construction permits (ank)         62           Diff score for dealing with construction permits (0–100)         71.73           Procedures (number)         13           Time (days)         156           Cost (% of warehouse value)         0.7           Building quality control index (0–15)         9.0           Getting electricity (rank)         7           DTF score for getting electricity (0–100)         94.41           Procedures (number)         3           Time (days)         39           Cost (% of income per capita)         59.2           Registering property (ank)         16           Cost (% of property value)         0.3           Quality of land administration index (0–30)         23.5           SYRIAN ARAB REPUBLIC         24           Ease of doing business rank (1–190)         174           Starting a business (ank)         133           DTF score for dealing with construction permits (ank)         186           DTF score  |   |       |  |
| Time (days)         10           Cost (% of income per capita)         2.3           Minimum capital (% of income per capita)         2.54           Dealing with construction permits (ank)         62           Dif score for dealing with construction permits (0–100)         71.73           Procedures (number)         13           Time (days)         156           Cost (% of warehouse value)         0.7           Building quality control index (0–15)         9.0           Getting electricity (rank)         7           Dif score for getting electricity (0–100)         94.41           Procedures (number)         3           Time (days)         39           Cost (% of income per capita)         59.2           Registering property (ank)         16           Dif score for registering property (0–100)         86.12           Procedures (number)         4           Time (days)         16           Cost (% of property value)         0.3           Quality of land administration index (0–30)         23.5           Starting a business rank (1–190)         14           Starting a business rank (1–190)         16           Dif score for starting a business (cank)         133           Dif score for starting a busi   | DTF score for starting a business (0–100)               | 88.38 |  |
| Minimum capital (% of income per capita)       25.4         Dealing with construction permits (cank)       62         DIF score for dealing with construction permits (0-100)       71.73         Procedures (number)       13         Time (days)       156         Cost (% of warehouse value)       0.7         Building quality control index (0-15)       9.0         Getting electricity (rank)       7         Dif score for getting electricity (0-100)       94.41         Procedures (number)       3         Time (days)       16         Cost (% of income per capita)       16         Dif score for registering property (0-100)       86.12         Procedures (number)       4         Time (days)       16         Cost (% of property value)       0.3         Quality of land administration index (0-30)       23.5         SYRLAN ARAB REPUBLIC       Ease of doing business rank (1-190)       174         Starting a business (ank)       133         Dif score for capital       84.0         Dealing with construction permits (rank)       186         Dif score for quiting electricity (ank)       16         Dif score for quiting electricity (ank)       153         Dif score for quiting electricity (ank)  | Time (days)   | 10    |  |
| DTF score for dealing with construction permits (0–100)       71.73         Procedures (number)       13         Time (days)       156         Cost (% of warehouse value)       0.7         Building quality control index (0–15)       9.0         Getting electricity (nok)       7         DTF score for getting electricity (0–100)       94.41         Procedures (number)       3         Time (days)       39         Cost (% of income per capita)       59.2         Registering property (rank)       16         DTF score for registering property (0–100)       86.12         Procedures (number)       4         Time (days)       16         Cost (% of property value)       0.3         Quality of land administration index (0–30)       23.5 <b>SYRIAN ARAB REPUBLIC</b> Ease of doing business (nah)       133         DTF score for starting a busines (0–100)       80.43       Procedures (number)         Time (days)       15.5       Cost (% of income per capita)       7.9         Minimum capital (% of income per capita)       7.9       Minimum capital (% of income per capita)       7.9         Minimum capital (% of income per capita)       0.0       Procedures (number)       0.0         Procedures (n  |   |       |  |
| Procedures (number) 13<br>Time (days) 156<br>Cost (% of warehouse value) 0.7<br>Building quality control index (0–15) 9.0<br>Getting electricity (rank) 7<br>DTF score for getting electricity (0–100) 94.4.1<br>Procedures (number) 3<br>Time (days) 39<br>Cost (% of income per capita) 5.9<br>Registering property (rank) 16<br>DTF score for registering property (0–100) 86.12<br>Procedures (number) 4<br>Time (days) 16<br>Cost (% of property value) 0.3<br>Quality of land administration index (0–30) 23.5<br>SYRLAN ARAB REPUBLIC<br>Ease of doing business rank (1–190) 174<br>Starting a business (rank) 133<br>DTF score for starting a business (0–100) 80.43<br>Procedures (number) 7.5<br>Time (days) 15.5<br>Cost (% of income per capita) 7.9<br>Minimum capital (% of income per capita) 84.0<br>Procedures (number) 7.5<br>Time (days) 15.5<br>Cost (% of income per capita) 7.9<br>Minimum capital (% of income per capita) 84.0<br>Procedures (number) 0.000<br>Procedures (number) 1.53<br>DTF score for getting electricity (0–100) 51.999<br>Procedures (number) 1.50<br>DTF score for tegistering property (0–100) 46.88<br>Procedures (number) 1.50<br>DTF score for tegistering property (0–100) 46.88<br>Procedures (number) 1.50<br>DTF score for tegistering property (0–100) 46.83<br>Procedures (number) 3<br>Time (days) 10<br>Cost (% of income per capita) 0.00<br>Dealing with construction permits (0–100) 84.43<br>Procedures (number) 3<br>Time (days) 0.20<br>Cost (% of income per capita) 0.00<br>Dealing with construction permits (0–100) 84.43<br>Procedures (number) 3<br>Time (d |   |       |  |
| Cost (% of warehouse value)0.7Building quality control index (0–15)9.0Getting electricity (rank)7DTF score for getting electricity (0–100)94.41Procedures (number)3Time (days)39Cost (% of income per capita)59.2Reliability of supply and transparency of tariffs index (0–8)7Registering property (rank)16DTF score for registering property (0–100)86.12Procedures (number)4Time (days)16Cost (% of property value)0.3Quality of land administration index (0–30)23.5Starting a business (rank)133DTF score for starting a business (0–100)80.43Procedures (number)7.5Time (days)15.5Cost (% of oncome per capita)7.9Minimum capital (% of income per capita)84.0Dealing with construction permits (rank)186DTF score for dealing with construction permits (b–100)0.00Procedures (number)no practiceCost (% of warehouse value)no practiceBuilding quality control index (0–15)0.0Getting electricity (rank)153DTF score for registering property (0–100)46.88Procedures (number)15Cost (% of income per capita)247.3Reliability of supply and transparency of tariffs index (0–8)0Registering property (ank)16DTF score for setting a business (0–100)46.88Procedures (number)10 <t< td=""><td>Procedures (number)</td><td>13</td><td></td></t<>  | Procedures (number)                                     | 13    |  |
| Building quality control index (0-15)9.0Getting electricity (rank)7DTF score for getting electricity (0-100)94.41Procedures (number)39Cost (% of income per capita)59.2Reliability of supply and transparency of tariffs index (0-8)7Procedures (number)4Time (days)16Cost (% of property (rank)16Cost (% of property value)0.3Quality of land administration index (0-30)23.5SYRLAN ARAB REPUBLICEase of doing business (rank)133DTF score for starting a business (0-100)80.43Procedures (number)7.5Time (days)15.5Cost (% of income per capita)7.9Minimum capital (% of income per capita)7.9Minimum capital (% of income per capita)84.0Dealing with construction permits (rank)186DTF score for dealing with construction permits (0-100)0.0Procedures (number)no practiceCost (% of warehouse value)no practiceCost (% of warehouse value)153DTF score for getting electricity (0-100)51.99Procedures (number)4Cost (% of income per capita)247.3Reliability of supply and transparency of tariffs index (0-8)0Getting electricity (rank)155DTF score for getting property (0-100)46.88Procedures (number)3Cost (% of income per capita)2.0DTF score for registering property (0-100)46.88   |   |       |  |
| DTF score for getting electricity (0-100)       94.41         Procedures (number)       3         Time (days)       39         Cost (% of income per capita)       59.2         Registering property (rank)       16         DTF score for registering property (0-100)       86.12         Procedures (number)       4         Time (days)       16         Cost (% of property value)       0.3         Quality of land administration index (0-30)       23.5         SYRIAN ARAB REPUBLIC       Ease of doing business rank (1-190)         Ease of doing business rank (1-190)       174         Starting a business (rank)       133         DTF score for starting a business (0-100)       80.43         Procedures (number)       7.5         Time (days)       15.5         Cost (% of income per capita)       84.0         Dealing with construction permits (nank)       186         DTF score for dealing with construction permits (0-100)       0.00         Procedures (number)       no practice         Time (days)       no practice         Cost (% of warehouse value)       no practice         Building quality control index (0-15)       0.0         Getting electricity (rank)       155  |   | 9.0   |  |
| Procedures (number)3<br>Time (days)3<br>39<br>Cost (% of income per capita)39<br>39<br>Cost (% of income per capita)39<br>39<br>Cost (% of income per capita)39<br>7Registering property (rank)16<br>DTF score for registering property (0-100)86.12<br>Procedures (number)4<br>4<br>Time (days)16<br>Cost (% of property value)0.3<br>Quality of land administration index (0-30)23.5SYRIAN ARAB REPUBLIC<br>Ease of doing business rank (1-190)174Starting a business (rank)133<br>Procedures (number)7.5<br>Time (days)Time (days)15.5<br>Cost (% of income per capita)84.0Pealing with construction permits (rank)186<br>DTF score for starting a business (0-100)00.00<br>Procedures (number)Proceedures (number)no practice<br>no practice153<br>DTF score for dealing with construction permits (0-100)0.00<br>Derocedures (number)Dealing with construction permits (rank)186<br>DTF score for dealing with construction permits (0-100)0.00<br>Derocedures (number)Diff score for getting electricity (0-100)51.99<br>Procedures (number)55<br>Time (days)146<br>Cost (% of income per capita)Registering property (rank)155<br>DTF score for registering property (0-100)46.88<br>48<br>Cost (% of property value)28.00<br>Quality of land administration index (0-30)Using qualsy control index (0-30)1555<br>Starting a business (rank)16<br>DTF score for tegistering property (0-100)46.83<br>48<br>40<br>40Diff score for dealing with construction permits (0-100)46.83<br>48<br>40<br>4048<br>40<br>41<br>41<br>  |   | '     |  |
| Cost (% of income per capita)59.2Reliability of supply and transparency of tariffs index (0–8)7Registering property (rank)16DTF score for registering property (0–100)86.12Procedures (number)16Cost (% of property value)0.3Quality of land administration index (0–30)2.3SYRIAN ARAB REPUBLICEase of doing business rank (1–190)174Starting a business (rank)133DTF score for starting a business (0–100)80.43Procedures (number)7.5Time (days)15.5Cost (% of income per capita)84.0Dealing with construction permits (rank)186DF score for dealing with construction permits (0–100)0.00Procedures (number)no practiceTime (days)no practiceCost (% of warehouse value)no practiceBuilding quality control index (0–15)0.0Getting electricity (rank)153DTF score for getting electricity (0–100)51.99Procedures (number)5Time (days)146Cost (% of income per capita)247.3Reliability of supply and transparency of tariffs index (0–8)0Registering property (rank)155DTF score for registering property (0–100)46.88Procedures (number)4Time (days)146Cost (% of income per capita)2.0Minimur capital (% of income per capita)2.0Minimur capital (% of income per capita)2.0DTF score for   | Procedures (number)                                     | 3     |  |
| Registering property (rank)16DFF score for registering property (0-100)86.12Procedures (number)4Time (days)16Cost (% of property value)0.3Quality of land administration index (0-30)23.5SYRIAN ARAB REPUBLICEase of doing business (rank)133DFF score for starting a business (0-100)80.43Procedures (number)7.5Time (days)15.5Cost (% of income per capita)7.9Minimum capital (% of income per capita)84.0Dealing with construction permits (rank)186DFF score for dealing with construction permits (b-100)0.00Procedures (number)no practiceTime (days)no practiceCost (% of income per capita)no practiceDid (days)0.0Procedures (number)5Time (days)146Cost (% of income per capita)247.3Reliability of supply and transparency of tariffs index (0-8)0Registering property (rank)155DFF score for registering property (0-100)46.88Procedures (number)4Time (days)48Cost (% of property value)28.0Quality of land administration index (0-30)10.5TALWANY, CHINA3Ease of of getting a business (0-100)94.43Procedures (number)3Time (days)10Cost (% of income per capita)2.0Minimum capital (% of income per capita)0.0DFF score   | Cost (% of income per capita)                           | 59.2  |  |
| DTF score for registering property (0-100)         86.12           Procedures (number)         4           Time (days)         16           Cost (% of property value)         0.3           Quality of land administration index (0-30)         23.5           SYRIAN ARAB REPUBLIC         Ease of doing business rank (1-190)         174           Starting a business (rank)         133           DTF score for starting a business (0-100)         80.43           Procedures (number)         7.5           Time (days)         15.5           Cost (% of income per capita)         84.0           Dealing with construction permits (rank)         186           DTF score for dealing with construction permits (0-100)         0.00           Procedures (number)         no practice           Time (days)         no practice           Building quality control index (0-15)         0.0           Getting electricity (rank)         153           DTF score for getting electricity (0-100)         51.99           Procedures (number)         46           Cost (% of income per capita)         247.3           Reliability of suppt and transparency of tariffs index (0-8)         0           Registering property (rank)         155           DTF score for registe   |   |       |  |
| Time (days)16<br>Cost (% of property value)0.3<br>Quality of land administration index (0-30)23.5SYRIAN ARAB REPUBLICEase of doing business (rank)133<br>DTF score for starting a business (0-100)80.43<br>Procedures (number)7.5Time (days)15.5Cost (% of income per capita)7.9Minimum capital (% of income per capita)84.0Dealing with construction permits (rank)186DF score for dealing with construction permits (0-100)0.00Procedures (number)no practiceTime (days)no practiceCost (% of warehouse value)no practiceBuilding quality control index (0-15)0.0Getting electricity (rank)15.5Cost (% of surpel elevticity (0-100)no practiceBuilding quality control index (0-15)0.0Cetting electricity (rank)15.5Cost (% of surpel elevticity (0-100)Starting property (nank)15.5Cost (% of surpel elevticity (0-100)Starting abusiness (nank)15.5Cost (% of surpel elevticity (0-100)<  |   |       |  |
| Cost (% of property value)0.3Quality of land administration index (0–30)23.5SYRIAN ARAB REPUBLICEase of doing business rank (1–190)174Starting a business (rank)133DTF score for starting a business (0–100)80.43Procedures (number)7.5Time (days)15.5Cost (% of income per capita)84.0Dealing with construction permits (rank)186DTF score for dealing with construction permits (0–100)0.00Procedures (number)no practiceTime (days)no practiceCost (% of warehouse value)no practiceBuilding quality control index (0–15)0.0Getting electricity (rank)153DTF score for getting electricity (0–100)51.99Procedures (number)146Cost (% of income per capita)247.3Reliability of supply and transparency of tariffs index (0–8)0Registering property (ank)155DTF score for registering property (0–100)46.88Procedures (number)4Time (days)48Cost (% of property value)28.0Quality of land administration index (0–30)10.5TAILVAN, CHINA15Ease of doing business rank (1–190)15Starting a business (rank)16DTF score for starting a business (0–100)94.43Procedures (number)10Time (days)10Cost (% of income per capita)2.0Minimum capital (% of income per capita)0.0 <tr< td=""><td></td><td></td><td></td></tr<>  |   |       |  |
| SYRIAN ARAB REPUBLICEase of doing business rank (1–190)174Starting a business (rank)133DIF score for starting a business (0–100)80.43Procedures (number)7.5Time (days)15.5Cost (% of income per capita)7.9Minimum capital (% of income per capita)84.0Dealing with construction permits (rank)186DIF score for dealing with construction permits (0–100)0.00Procedures (number)no practiceTime (days)no practiceBuilding quality control index (0–15)0.0Getting electricity (rank)153DIF score for getting electricity (0–100)5Procedures (number)5Time (days)146Cost (% of income per capita)247.3Reliability of supply and transparency of tariffs index (0–8)0Procedures (number)4Time (days)48Cost (% of property (rank)155DIF score for registering property (0–100)46.88Procedures (number)4Time (days)10DIF score for starting a business (0–100)94.43Procedures (number)10Starting a business (rank)16DIF score for starting a business (0–100)94.63Time (days)10Cost (% of income per capita)0.0Dreading with construction permits (rank)4DIF score for starting a business (0–100)94.43Procedures (number)10Cost (% of income per capita) </td <td>Cost (% of property value)</td> <td>0.3</td> <td></td>  | Cost (% of property value)                              | 0.3   |  |
| Ease of doing business rank (1–190)174Starting a business (rank)133DTF score for starting a business (0–100)80.43Procedures (number)7.5Time (days)15.5Cost (% of income per capita)7.9Minimum capital (% of income per capita)84.0Dealing with construction permits (rank)186DTF score for dealing with construction permits (0–100)0.00Procedures (number)no practiceTime (days)no practiceStarting a business (val)no practiceBuilding quality control index (0–15)0.0Getting electricity (rank)153DTF score for getting electricity (0–100)5Procedures (number)5Time (days)146Cost (% of income per capita)247.3Reliability of supply and transparency of tariffs index (0–8)0Registering property (rank)155DTF score for registering property (0–100)46.88Procedures (number)4Time (days)48Cost (% of property value)28.0Quality of land administration index (0–30)10.5Starting a business (rank)16DTF score for starting a business (0–100)94.43Procedures (number)3Time (days)10Cost (% of income per capita)2.0Minimum capital (% of income per capita)0.0Dealing with construction permits (cank)4DTF score for starting a business (0–100)94.63Procedures (number) <t< th=""><th></th><th>25.5</th><th></th></t<>  |   | 25.5  |  |
| DTF score for starting a business (0–100)80.43Procedures (number)7.5Time (days)15.5Cost (% of income per capita)7.9Minimum capital (% of income per capita)84.0Dealing with construction permits (rank)186DTF score for dealing with construction permits (0–100)0.00Procedures (number)no practiceTime (days)no practiceCost (% of warehouse value)no practiceBuilding quality control index (0–15)0.0Cetting electricity (rank)153DTF score for getting electricity (0–100)51.99Procedures (number)5Time (days)146Cost (% of income per capita)247.3Reliability of supply and transparency of tariffs index (0–8)0Registering property (rank)155DTF score for getting property (0–100)46.88Procedures (number)4Time (days)48Cost (% of property value)28.0Quality of land administration index (0–30)15Starting a business (rank)16DTF score for starting a business (0–100)94.43Procedures (number)3Time (days)10Cost (% of income per capita)2.0Mainimum capital (% of income per capita)0.0DTF score for starting a business (0–100)94.63Procedures (number)10Time (days)10Cost (% of income per capita)2.0Minimum capital (% of income per capita)3.0<   |   | 174   |  |
| Procedures (number)7.5Time (days)15.5Cost (% of income per capita)84.0Dealing with construction permits (rank)186DF score for dealing with construction permits (0-100)0.00Procedures (number)no practiceTime (days)no practiceCost (% of warehouse value)no practiceBuilding quality control index (0-15)0.0Getting electricity (rank)153DF score for getting electricity (0-100)51.99Procedures (number)5Time (days)146Cost (% of income per capita)247.3Reliability of supply and transparency of tariffs index (0-8)0Registering property (rank)155DTF score for registering property (0-100)46.88Procedures (number)4Time (days)48Cost (% of property value)28.0Quality of land administration index (0-30)10.5TAIWAN, CHINA155Starting a business (rank)16DTF score for starting a business (0-100)94.43Procedures (number)3Time (days)10Cost (% of income per capita)2.0Minimum capital (% of income per capita)2.0Minimum capital (% of income per capita)0.0DFF score for starting a business (0-100)94.43Procedures (number)10Time (days)10Cost (% of warehouse value)0.4Building quality control index (0-15)13.0DFF score for getting electr   |   |       |  |
| Cost (% of income per capita)7.9Minimum capital (% of income per capita)84.0Dealing with construction permits (rank)186DIF score for dealing with construction permits (0–100)0.00Procedures (number)no practiceTime (days)no practiceGetting electricity (rank)153DIF score for getting electricity (0–100)51.99Procedures (number)5Time (days)146Cost (% of income per capita)247.3Reliability of supply and transparency of tariffs index (0–8)0Registering property (rank)155DIF score for registering property (0–100)46.88Procedures (number)4Time (days)48Cost (% of property value)28.0Quality of land administration index (0–30)10.5TAILWAN, CHINA15DIF score for starting a business (nank)16DIF score for starting a business (0–100)94.43Procedures (number)3Time (days)10Cost (% of income per capita)2.0Minimum capital (% of income per capita)0.0Deling with construction permits (rank)4DIF score for starting a business (0–100)94.43Procedures (number)10Cost (% of income per capita)0.0Diff score for starting a business (0–100)94.63Procedures (number)10Time (days)10Cost (% of income per capita)2.0Minimum capital (% of income per capita)3.0<   | Procedures (number)                                     |       |  |
| Dealing with construction permits (rank)186DF score for dealing with construction permits (0–100)0.00Procedures (number)no practiceTime (days)no practiceBuilding quality control index (0–15)0.0Getting electricity (rank)153DTF score for getting electricity (0–100)51.99Procedures (number)5Time (days)146Cost (% of income per capita)247.3Reliability of supply and transparency of tariffs index (0–8)0Registering property (rank)155DTF score for registering property (0–100)46.88Procedures (number)4Time (days)48Cost (% of property value)28.0Quality of land administration index (0–30)10.5TALWAN, CHINA16DTF score for starting a business (0–100)94.43Procedures (number)3Time (days)10Cost (% of income per capita)2.0Minimum capital (% of income per capita)0.0Dealing with construction permits (cank)4DTF score for dealing with construction permits (0–100)86.32Procedures (number)10Time (days)93Cost (% of income per capita)0.0Dealing with construction permits (cank)4DTF score for dealing with construction permits (0–100)86.32Procedures (number)10Time (days)22.0Cost (% of income per capita)3.0DIF score for getting electricity (0–100) <td< td=""><td>Cost (% of income per capita)</td><td>7.9</td><td></td></td<>   | Cost (% of income per capita)                           | 7.9   |  |
| DTF score for dealing with construction permits (0-100)0.00Procedures (number)no practiceTime (days)no practiceCost (% of warehouse value)no practiceBuilding quality control index (0-15)0.0Getting electricity (rank)153DTF score for getting electricity (0-100)51.99Procedures (number)5Time (days)146Cost (% of income per capita)247.3Reliability of supply and transparency of tariffs index (0-8)0Registering property (rank)155DTF score for registering property (0-100)46.88Procedures (number)4Time (days)48Cost (% of property value)28.0Quality of land administration index (0-30)10DTF score for starting a business (nank)16DTF score for starting a business (0-100)94.43Procedures (number)3Time (days)10Cost (% of income per capita)2.0Minimum capital (% of income per capita)0.0DEF score for starting a business (nank)4DTF score for dealing with construction permits (nank)4DTF score for dealing with construction permits (0-100)86.32Procedures (number)10Time (days)21Cost (% of income per capita)30DTF score for getting electricity (0-100)99.45Procedures (number)3Time (days)22Cost (% of income per capita)38.9Reliability of supply and trans  |   |       |  |
| Time (days)no practice<br>no practiceCost (% of warehouse value)no practiceBuilding quality control index (0–15)0.0Getting electricity (rank)153DT score for getting electricity (0–100)51.99Procedures (number)5Time (days)146Cost (% of income per capita)247.3Reliability of supply and transparency of tariffs index (0–8)0Registering property (rank)155DTF score for registering property (0–100)46.88Procedures (number)4Time (days)48Cost (% of property value)28.0Quality of land administration index (0–30)10.5TAIWAN, CHINA15Ease of doing business rank (1–190)15Starting a business (rank)16DT score for starting a business (0–100)94.43Procedures (number)3Time (days)10Cost (% of income per capita)0.0Dealing with construction permits (rank)4DT score for dealing with construction permits (0–100)86.32Procedures (number)10Time (days)0.4DT score for getting electricity (0–100)99.45Procedures (number)3DT score for getting electricity (0–100)99.45Procedures (number)3DT score for getting electricity (0–100)99.45Procedures (number)3Time (days)22Cost (% of income per capita)38.9Reliability of supply and transparency   | DTF score for dealing with construction permits (0-100) | 0.00  |  |
| Building quality control index (0-15)0.0Getting electricity (rank)153DTF score for getting electricity (0-100)51.99Procedures (number)5Time (days)146Cost (% of income per capita)247.3Reliability of supply and transparency of tariffs index (0-8)0Registering property (rank)155DTF score for registering property (0-100)46.88Procedures (number)4Time (days)48Cost (% of property value)28.0Quality of land administration index (0-30)10.5TALWAN, CHINA16DTF score for starting a business (nank)16DTF score for starting a business (0-100)94.43Procedures (number)3Time (days)10Cost (% of income per capita)2.0Minimum capital (% of income per capita)0.0Dealing with construction permits (nank)4DT score for dealing with construction permits (0-100)86.32Procedures (number)10Time (days)93Cost (% of warehouse value)0.4Building quality control index (0-15)13.0Getting electricity (rank)3DTF score for registering property (anch)38.9Reliability of supply and transparency of tariffs index (0-8)8Registering property (rank)18DTF score for registering property (nank)18DTF score for registering property (n-100)83.89Procedures (number)3Time (days) <t< td=""><td></td><td></td><td></td></t<>  |   |       |  |
| Getting electricity (ank)153DTF score for getting electricity (0-100)51.99Procedures (number)5Time (days)146Cost (% of income per capita)247.3Reliability of supply and transparency of tariffs index (0-8)0Registering property (rank)155DTF score for registering property (0-100)46.88Procedures (number)4Time (days)48Cost (% of property value)28.0Quality of land administration index (0-30)10.5TAIWAN, CHINAEase of doing business rank (1-190)15Starting a business (nak)16DTF score for starting a business (0-100)94.43Procedures (number)10Cost (% of income per capita)2.0Minimum capital (% of income per capita)2.0Minimum capital (% of income per capita)0.0Dealing with construction permits (rank)4DTF score for dealing with construction permits (0-100)86.32Procedures (number)10Time (days)22Cost (% of warehouse value)0.4Building quality control index (0-15)13.0Getting electricity (rank)3Time (days)22Cost (% of income per capit   |   |       |  |
| DTF score for getting electricity (0–100)51.99Procedures (number)5Time (days)146Cost (% of income per capita)247.3Reliability of supply and transparency of tariffs index (0–8)0Registering property (rank)155DTF score for registering property (0–100)46.88Procedures (number)4Time (days)48Cost (% of property value)28.0Quality of land administration index (0–30)10.5 <b>Starting a business</b> (rank)16DTF score for starting a business (0–100)94.43Procedures (number)3Time (days)10Cost (% of income per capita)2.0Minimum capital (% of income per capita)0.0Dealing with construction permits (0–100)86.32Procedures (number)10Time (days)93Cost (% of warehouse value)0.4Building quality control index (0–15)13.0Getting electricity (rank)3DTF score for registering electricity (0–100)99.45Procedures (number)3Time (days)22Cost (% of income per capita)38.9Reliability of supply and transparency of tariffs index (0–8)8Registering property (rank)18DTF score for registering property (no10)83.89Procedures (number)3Time (days)4Cost (% of income per capita)38.9Procedures (number)3Time (days)4Cost (% of  | Getting electricity (rank)                              | 153   |  |
| Time (days)146<br>Cost (% of income per capita)247.3<br>Reliability of supply and transparency of tariffs index (0–8)Registering property (rank)155<br>DTF score for registering property (0–100)46.88<br>Procedures (number)Procedures (number)4Time (days)48Cost (% of property value)28.0<br>Quality of land administration index (0–30) <b>TAIWAN, CHINA</b><br>Ease of doing business rank (1–190)15 <b>Starting a business</b> (rank)16<br>DTF score for starting a business (0–100)94.4.3<br>Procedures (number)3Time (days)10Cost (% of income per capita)2.0<br>Minimum capital (% of income per capita)DTF score for dealing with construction permits (rank)4<br>DTF score for dealing with construction permits (0–100)Pealing with construction permits (rank)4<br>DT frace (rumber)Time (days)93Cost (% of warehouse value)0.4<br>Building quality control index (0–15)DTF score for dealing with construction permits (rank)3<br>DT score for getting electricity (0–100)Pealing electricity (rank)3<br>DT score for dealing with construction permits (0–100)St (% of income per capita)3.0Getting electricity (rank)3<br>S<br>Procedures (number)Time (days)22Cost (% of income per capita)38.9<br>Reliability of supply and transparency of tariffs index (0–8)Registering property (rank)18<br>DTF score for registering property (0–100)BassProcedures (number)Time (days)4<br>Cost (% of property value)Cost (% of  | DTF score for getting electricity (0-100)               | 51.99 |  |
| Reliability of supply and transparency of tariffs index (0–8)       0         Registering property (rank)       155         DIF score for registering property (0–100)       46.88         Procedures (number)       4         Time (days)       48         Quality of land administration index (0–30)       10.5         TAIWAN, CHINA       15         Ease of doing business rank (1–190)       15         Starting a business (rank)       16         DIF score for starting a business (0–100)       94.43         Procedures (number)       3         Time (days)       10         Cost (% of income per capita)       0.0         Dealing with construction permits (rank)       4         DIF score for dealing with construction permits (0–100)       86.32         Procedures (number)       10         Time (days)       93         Cost (% of warehouse value)       0.4         Building quality control index (0–15)       13.0         Getting electricity (rank)       3         Time (days)       22         Cost (% of income per capita)       38.9         Reliability of supply and transparency of tariffs index (0–8)       8         Registering property (rank)       18         DIF score f  | Time (days)   | 146   |  |
| DTF score for registering property (0–100)         46.88           Procedures (number)         4           Time (days)         48           Cost (% of property value)         28.0           Quality of land administration index (0–30)         10.5 <b>TAIWAN, CHINA Ease of doing business rank (1–190) Ease of doing business rank (1–190)</b> 15 <b>Starting a business (rank)</b> 16           DTF score for starting a business (0–100)         94.43           Procedures (number)         3           Time (days)         10           Cost (% of income per capita)         0.0           Dealing with construction permits (rank)         4           DTF score for dealing with construction permits (0–100)         86.32           Procedures (number)         10           Time (days)         93           Cost (% of warehouse value)         0.4           Building quality control index (0–15)         13.0 <b>Getting electricity (rank)</b> 3           Time (days)         22           Cost (% of income per capita)         38.9           Reliability of supply and transparency of tariffs index (0–8)         8 <b>Registering property (rank)</b> 18   |   |       |  |
| Procedures (number)4Time (days)48Cost (% of property value)28.0Quality of land administration index (0–30)10.5TAIWAN, CHINA15Ease of doing business rank (1–190)15Starting a business (rank)16DTF score for starting a business (0–100)94.43Procedures (number)3Time (days)10Cost (% of income per capita)2.0Minimum capital (% of income per capita)0.0Dealing with construction permits (rank)4DTF score for dealing with construction permits (0–100)86.32Procedures (number)10Time (days)0.4Building quality control index (0–15)13.0Getting electricity (rank)3DTF score for getting electricity (0–100)99.45Procedures (number)3Time (days)22Cost (% of income per capita)38.9Reliability of supply and transparency of tariffs index (0–8)8Registering property (rank)18DTF score for registering property (0–100)83.89Procedures (number)3Time (days)4Cost (% of property value)6.2  |   |       |  |
| Cost (% of property value)28.0Quality of land administration index (0–30)10.5TAIWAN, CHINAEase of doing business rank (1–190)15Starting a business (rank)16DTF score for starting a business (0–100)94.43Procedures (number)3Time (days)10Cost (% of income per capita)0.0Dealing with construction permits (rank)4DTF score for dealing with construction permits (0–100)86.32Procedures (number)10Time (days)93Cost (% of warehouse value)0.4Building quality control index (0–15)13.0Getting electricity (rank)3DTF score for getting electricity (0–100)99.45Procedures (number)3Time (days)22Cost (% of income per capita)38.9Reliability of supply and transparency of tariffs index (0–8)8Registering property (rank)18DTF score for registering property (0–100)83.89Procedures (number)3Time (days)4Cost (% of property value)6.2   |   |       |  |
| Quality of land administration index (0–30)     10.5       TAIWAN, CHINA     Ease of doing business rank (1–190)     15       Starting a business (rank)     16       DTF score for starting a business (0–100)     94.43       Procedures (number)     3       Time (days)     10       Cost (% of income per capita)     2.0       Minimum capital (% of income per capita)     0.0       Dealing with construction permits (rank)     4       DTF score for dealing with construction permits (0–100)     86.32       Procedures (number)     10       Time (days)     0.4       Building quality control index (0–15)     13.0       Getting electricity (rank)     3       DTF score for deginag vitric (vank)     3       DTF score for getting electricity (0–100)     99.45       Procedures (number)     3       Time (days)     22       Cost (% of income per capita)     38.9       Reliability of supply and transparency of tariffs index (0–8)     8       Registering property (rank)     18       DTF score for registering property (0–100)     83.89       Procedures (number)     3       Time (days)     4       Cost (% of property value)     6.2   |   |       |  |
| Ease of doing business rank (1–190)15Starting a business (rank)16DTF score for starting a business (0–100)94.43Procedures (number)3Time (days)10Cost (% of income per capita)2.0Minimum capital (% of income per capita)0.0Dealing with construction permits (rank)4DTF score for dealing with construction permits (o–100)86.32Procedures (number)10Time (days)93Cost (% of warehouse value)0.4Building quality control index (0–15)13.0Getting electricity (rank)3DTF score for getting electricity (0–100)99.45Procedures (number)3Time (days)22Cost (% of income per capita)38.9Reliability of supply and transparency of tariffs index (0–8)8Registering property (rank)18DTF score for registering property (0–100)83.89Procedures (number)3Time (days)4Cost (% of property value)6.2  | Quality of land administration index (0–30)             | 10.5  |  |
| DTF score for starting a business (0–100)         94.43           Procedures (number)         3           Time (days)         10           Cost (% of income per capita)         2.0           Minimum capital (% of income per capita)         0.0           Dealing with construction permits (rank)         4           DTF score for dealing with construction permits (0–100)         86.32           Procedures (number)         10           Time (days)         93           Cost (% of warehouse value)         0.4           Building quality control index (0–15)         13.0           Getting electricity (rank)         3           DTF score for getting electricity (0–100)         99.45           Procedures (number)         3           Time (days)         22           Cost (% of income per capita)         38.9           Registering property (rank)         18           DTF score for registering property (0–100)         83.89           Procedures (number)         3           Time (days)         4           Cost (% of property value)         6.2  |   | 15    |  |
| Procedures (number)       3         Time (days)       10         Cost (% of income per capita)       2.0         Minimum capital (% of income per capita)       0.0         Dealing with construction permits (rank)       4         DTF score for dealing with construction permits (0–100)       86.32         Procedures (number)       10         Time (days)       93         Cost (% of warehouse value)       0.4         Building quality control index (0–15)       13.0         Getting electricity (rank)       3         DTF score for getting electricity (0–100)       99.45         Procedures (number)       3         Time (days)       22         Cost (% of income per capita)       38.9         Reliability of supply and transparency of tariffs index (0–8)       8         Registering property (rank)       18         DTF score for registering property (0–100)       83.89         Procedures (number)       3         Time (days)       4         Cost (% of property value)       6.2  |   |       |  |
| Cost (% of income per capita)       2.0         Minimum capital (% of income per capita)       0.0         Dealing with construction permits (rank)       4         DTF score for dealing with construction permits (0–100)       86.32         Procedures (number)       10         Time (days)       93         Cost (% of warehouse value)       0.4         Building quality control index (0–15)       13.0         Getting electricity (rank)       3         DTF score for getting electricity (0–100)       99.45         Procedures (number)       3         Time (days)       22         Cost (% of income per capita)       38.9         Reliability of supply and transparency of tariffs index (0–8)       8         Registering property (rank)       18         DTF score for registering property (0–100)       83.89         Procedures (number)       3         Time (days)       4         Cost (% of property value)       6.2   | Procedures (number)                                     | 3     |  |
| Dealing with construction permits (rank)       4         DTF score for dealing with construction permits (0–100)       86.32         Procedures (number)       10         Time (days)       93         Cost (% of warehouse value)       0.4         Building quality control index (0–15)       13.0         Getting electricity (rank)       3         DTF score for getting electricity (0–100)       99.45         Procedures (number)       3         Time (days)       22         Cost (% of income per capita)       38.9         Reliability of supply and transparency of tariffs index (0–8)       8         Registering property (rank)       18         DTF score for registering property (0–100)       83.89         Procedures (number)       3         Time (days)       4         Cost (% of property value)       6.2  |   |       |  |
| DTF score for dealing with construction permits (0–100)         86.32           Procedures (number)         10           Time (days)         93           Cost (% of warehouse value)         0.4           Building quality control index (0–15)         13.0           Getting electricity (rank)         3           DTF score for getting electricity (0–100)         99.45           Procedures (number)         3           Time (days)         22           Cost (% of income per capita)         38.9           Reliability of supply and transparency of tariffs index (0–8)         8           Proscedures (number)         3           The score for registering property (cank)         18           DTF score for registering property (0–100)         83.89           Procedures (number)         3           Time (days)         4           Cost (% of property value)         6.2  | Minimum capital (% of income per capita)                | 0.0   |  |
| Procedures (number)         10           Time (days)         93           Cost (% of warehouse value)         0.4           Building quality control index (0–15)         13.0           Getting electricity (rank)         3           DTF score for getting electricity (0–100)         99.45           Procedures (number)         3           Time (days)         22           Cost (% of income per capita)         38.9           Reliability of supply and transparency of tariffs index (0–8)         8           Registering property (rank)         18           DTF score for registering property (0–100)         83.89           Procedures (number)         3           Time (days)         4           Cost (% of property value)         6.2   |   |       |  |
| Cost (% of warehouse value)0.4Building quality control index (0–15)13.0Getting electricity (rank)3DTF score for getting electricity (0–100)99.45Procedures (number)3Time (days)22Cost (% of income per capita)38.9Reliability of supply and transparency of tariffs index (0–8)8Registering property (rank)18DTF score for registering property (0–100)83.89Procedures (number)3Time (days)4Cost (% of property value)6.2  | Procedures (number)                                     | 10    |  |
| Getting electricity (rank)         3           DTF score for getting electricity (0–100)         99.45           Procedures (number)         3           Time (days)         22           Cost (% of income per capita)         38.9           Reliability of supply and transparency of tariffs index (0–8)         8           Registering property (rank)         18           DTF score for registering property (0–100)         83.89           Procedures (number)         3           Time (days)         4           Cost (% of property value)         6.2  | Cost (% of warehouse value)                             | 0.4   |  |
| DTF score for getting electricity (0–100)         99.45           Procedures (number)         3           Time (days)         22           Cost (% of income per capita)         38.9           Reliability of supply and transparency of tariffs index (0–8)         8           Registering property (rank)         18           DTF score for registering property (0–100)         83.89           Procedures (number)         3           Time (days)         4           Cost (% of property value)         6.2   |   |       |  |
| Time (days)     22       Cost (% of income per capita)     38.9       Reliability of supply and transparency of tariffs index (0–8)     8       Registering property (rank)     18       DTF score for registering property (0–100)     83.89       Procedures (number)     3       Time (days)     4       Cost (% of property value)     6.2   | DTF score for getting electricity (0–100)               | 99.45 |  |
| Reliability of supply and transparency of tariffs index (0–8)     8       Registering property (rank)     18       DTF score for registering property (0–100)     83.89       Procedures (number)     3       Time (days)     4       Cost (% of property value)     6.2   | Time (days)   | 22    |  |
| Registering property (rank)         18           DTF score for registering property (0–100)         83.89           Procedures (number)         3           Time (days)         4           Cost (% of property value)         6.2   |   |       |  |
| DTF score for registering property (0–100)         83.89           Procedures (number)         3           Time (days)         4           Cost (% of property value)         6.2  | Registering property (rank)                             | 18    |  |
| Time (days)         4           Cost (% of property value)         6.2   | DTF score for registering property (0-100)              | 83.89 |  |
|  | Time (days)   | 4     |  |
|  |   |       |  |

| OECD high income  | in making it e | u. |
|---|----------------|----|
| Overall distance to frontier (DTF) score (0–100)  | 75.92          |    |
| Getting credit (rank)   | 68             |    |
| DTF score for getting credit (0-100)  | 60.00          |    |
| Strength of legal rights index (0–12)   | 6<br>6         |    |
| Depth of credit information index (0–8)<br>Credit bureau coverage (% of adults)             | 25.6           |    |
| Credit registry coverage (% of adults)  | 0.0            |    |
| Protecting minority investors (rank)  | 108            |    |
| Protecting minority investors (rank)<br>DTF score for protecting minority investors (0–100) | 50.00          |    |
| Extent of disclosure index (0-10)   | 0              |    |
| Extent of director liability index (0–10)   | 5              |    |
| Ease of shareholder suits index (0–10)<br>Extent of shareholder rights index (0–10)         | 5<br>8         |    |
| Extent of ownership and control index (0–10)  | 5              |    |
| Extent of corporate transparency index (0-10)   | 7              |    |
| Paying taxes (rank)   | 19             | •  |
| DTF score for paying taxes (0–100)  | 87.66          |    |
| Payments (number per year)  | 19             |    |
| Time (hours per year)<br>Total tax and contribution rate (% of profit)                      | 63<br>28.8     |    |
| Postfiling index (0–100)  | 83.21          |    |
| ·   |                |    |
|   |                |    |
|   |                |    |
|   |                |    |
| Middle East & North Africa  |                |    |
| Overall distance to frontier (DTF) score (0–100)  | 41.55          |    |
| Getting credit (rank)   | 173            |    |
| DTF score for getting credit (0–100)  | 15.00          |    |
| Strength of legal rights index (0–12)   | 1              |    |
| Depth of credit information index (0-8)   | 2              |    |
| Credit bureau coverage (% of adults)  | 0.0<br>7.1     |    |
| Credit registry coverage (% of adults)  | 7.1            |    |
| Protecting minority investors (rank)  | 89             |    |
| DTF score for protecting minority investors (0–100)   | 53.33          |    |
| Extent of disclosure index (0–10)<br>Extent of director liability index (0–10)              | 7<br>5         |    |
| Ease of shareholder suits index (0–10)  | 3              |    |
| Extent of shareholder rights index (0–10)   | 6              |    |
| Extent of ownership and control index (0–10)  | 5              |    |
| Extent of corporate transparency index (0–10)   | 6              |    |
| Paying taxes (rank)   | 81             |    |
| DTF score for paying taxes (0–100)  | 73.97          |    |
| Payments (number per year)<br>Time (hours per year)   | 20<br>336      |    |
| Total tax and contribution rate (% of profit)   | 42.7           |    |
| Postfiling index (0–100)  | 92.20          |    |
|   |                |    |
|   |                |    |
|   |                |    |
|   |                |    |
| East Asia & Pacific<br>Overall distance to frontier (DTE) score (0–100)                     | 80.07          | _  |
|   |                |    |
| Getting credit (rank)   | 90             | •  |
| DTF score for getting credit (0–100)<br>Strength of legal rights index (0–12)               | 50.00<br>2     |    |
| Depth of credit information index (0–8)   | 8              |    |
| Credit bureau coverage (% of adults)  | 98.4           |    |
| Credit registry coverage (% of adults)  | 0.0            |    |
| Protecting minority investors (rank)  | 24             |    |
| DTF score for protecting minority investors (0-100)   | 70.00          |    |
| Extent of disclosure index (0–10)   | 9              |    |
| Extent of director liability index (0–10)<br>Ease of shareholder suits index (0–10)         | 5              |    |
| Extent of shareholder rights index (0–10)   | 7              |    |
| Extent of ownership and control index (0–10)  | 5              |    |
| Extent of corporate transparency index (0–10)   | 10             |    |
| Paying taxes (rank)   | 56             | ۴  |
| DTF score for paying taxes (0–100)  | 77.96          |    |
| Payments (number per year)  | 11             |    |
| Time (hours per year)<br>Total tax and contribution rate (% of profit)                      | 221<br>34.3    |    |
| Postfiling index (0–100)  | 63.17          |    |
|   |                |    |
|   |                |    |

| easie | er to do business $oldsymbol{x}$ Change making it more difficul                                 | t to do business     |
|-------|---|----------------------|
|       | GNI per capita (US\$)<br>Population   | 81,240<br>8,372,098  |
|       | Trading across borders (rank)   | 38                   |
|       | DTF score for trading across borders (0–100)<br>Time to export                                  | 91.79                |
|       | Documentary compliance (hours)<br>Border compliance (hours)<br>Cost to export                   | 2<br>1               |
|       | Documentary compliance (US\$)<br>Border compliance (US\$)                                       | 75<br>201            |
|       | Time to import<br>Documentary compliance (hours)<br>Border compliance (hours)                   | 2<br>1               |
|       | Cost to import<br>Documentary compliance (US\$)<br>Border compliance (US\$)                     | 75<br>201            |
| V     | Enforcing contracts (rank)  | 45                   |
|       | DTF score for enforcing contracts (0–100)<br>Time (days)  | 66.49<br>510         |
|       | Cost (% of claim)<br>Quality of judicial processes index (0–18)                                 | 24.0<br>10.5         |
|       | Resolving insolvency (rank)<br>DTF score for resolving insolvency (0–100)                       | 45<br>62.63          |
|       | Time (years)  | 3.0                  |
|       | Cost (% of estate)<br>Recovery rate (cents on the dollar)                                       | 4.5<br>46.7          |
|       | Strength of insolvency framework index (0–16)   | 12.0<br><b>1,037</b> |
|       | GNI per capita (US\$)<br>Population   | 18,430,453           |
|       | Trading across borders (rank)<br>DTF score for trading across borders (0–100)<br>Time to export | 176<br>29.83         |
|       | Documentary compliance (hours)<br>Border compliance (hours)<br>Cost to export                   | 48<br>84             |
|       | Documentary compliance (US\$)<br>Border compliance (US\$)                                       | 725<br>1,113         |
|       | Time to import<br>Documentary compliance (hours)<br>Border compliance (hours)                   | 149<br>141           |
|       | Cost to import<br>Documentary compliance (US\$)<br>Border compliance (US\$)                     | 742<br>828           |
|       | Enforcing contracts (rank)<br>DTF score for enforcing contracts (0–100)                         | 161<br>42.58         |
|       | Time (days)<br>Cost (% of claim)<br>Quality of judicial processes index (0–18)                  | 872<br>29.3<br>4.0   |
|       | Resolving insolvency (rank)   | 163                  |
|       | DTF score for resolving insolvency (0–100)<br>Time (years)                                      | 21.44<br>4.1         |
|       | Cost (% of estate)<br>Recovery rate (cents on the dollar)                                       | 16.0<br>10.8         |
|       | Strength of insolvency framework index (0–16)   | 5.0                  |
|       | GNI per capita (US\$)<br>Population   | 23,284<br>23,539,816 |
| v     | Trading across borders (rank)<br>DTF score for trading across borders (0–100)                   | 55<br>84.94          |
|       | Time to export<br>Documentary compliance (hours)<br>Border compliance (hours)                   | 5                    |
|       | Cost to export<br>Documentary compliance (US\$)<br>Border compliance (US\$)                     | 84<br>335            |
|       | Time to import<br>Documentary compliance (hours)<br>Border compliance (hours)                   | 4                    |
|       | Cost to import<br>Documentary compliance (US\$)<br>Border compliance (US\$)                     | 65<br>340            |
| ~     | Enforcing contracts (rank)  | 10                   |
| Ĩ     | DTF score for enforcing contracts (0–100)<br>Time (days)  | 75.11<br>510         |
|       | Cost (% of claim)<br>Quality of judicial processes index (0–18)                                 | 18.3<br>14.0         |
|       | Resolving insolvency (rank)<br>DTF score for resolving insolvency (0–100)                       | 20<br>78.63          |
|       | Time (years)  | 1.9                  |
|       | Cost (% of estate)<br>Recovery rate (cents on the dollar)                                       | 82.2                 |
|       | Strength of insolvency framework index (0–16)   | 11.0                 |

|   |   |              |   | 🗸 F   |
|---|---|--------------|---|---|
|   | TAJIKISTAN<br>Ease of doing business rank (1–190)   | 123          |   | Europe & Central Asia<br>Overall distance to frontier (DTF) score (0–100                      |
|   |   |              |   |   |
| V | Starting a business (rank)<br>DTF score for starting a business (0–100)                             | 57<br>90.54  |   | Getting credit (rank)<br>DTF score for getting credit (0–100)                                 |
|   | Procedures (number)   | 4<br>11      |   | Strength of legal rights index (0–12)<br>Depth of credit information index (0–8)              |
|   | Time (days)<br>Cost (% of income per capita)  | 19.3         |   | Credit bureau coverage (% of adults)  |
|   | Minimum capital (% of income per capita)  | 0.0          |   | Credit registry coverage (% of adults)  |
|   | Dealing with construction permits (rank)  | 136          |   | Protecting minority investors (rank)  |
|   | DTF score for dealing with construction permits (0–100)<br>Procedures (number)                      | 61.21<br>25  |   | DTF score for protecting minority investors (0–100)<br>Extent of disclosure index (0–10)      |
|   | Time (days)   | 182          |   | Extent of director liability index (0-10)   |
|   | Cost (% of warehouse value)<br>Building quality control index (0–15)                                | 2.0<br>12.0  |   | Ease of shareholder suits index (0–10)<br>Extent of shareholder rights index (0–10)           |
|   |   |              |   | Extent of ownership and control index (0–10)  |
|   | Getting electricity (rank)<br>DTF score for getting electricity (0–100)                             | 171<br>35.00 |   | Extent of corporate transparency index (0–10)   |
|   | Procedures (number)<br>Time (days)  | 9<br>133     |   | Paying taxes (rank)<br>DTF score for paying taxes (0–100)                                     |
|   | Cost (% of income per capita)   | 811.5        |   | Payments (number per year)  |
|   | Reliability of supply and transparency of tariffs index (0-8)                                       | 0            |   | Time (hours per year)<br>Total tax and contribution rate (% of profit)                        |
| ~ | Registering property (rank)   | 90           |   | Postfiling index (0–100)  |
|   | DTF score for registering property (0–100)  | 63.50<br>5   |   |   |
|   | Procedures (number)<br>Time (days)  | 36           |   |   |
|   | Cost (% of property value)  | 3.1          |   |   |
|   | Quality of land administration index (0–30)   | 7.5          |   | Sub-Saharan Africa  |
|   | Ease of doing business rank (1–190)   | 137          |   | Overall distance to frontier (DTF) score (0–100   |
|   | Starting a business (rank)  | 162          |   | Getting credit (rank)   |
|   | DTF score for starting a business (0–100)<br>Procedures (number)                                    | 73.03<br>11  |   | DTF score for getting credit (0–100)<br>Strength of legal rights index (0–12)                 |
|   | Time (days)   | 28           |   | Depth of credit information index (0-8)   |
|   | Cost (% of income per capita)<br>Minimum capital (% of income per capita)                           | 42.9<br>0.0  |   | Credit bureau coverage (% of adults)<br>Credit registry coverage (% of adults)                |
|   |   |              |   |   |
| ~ | Dealing with construction permits (rank)<br>DTF score for dealing with construction permits (0–100) | 156<br>56,43 |   | Protecting minority investors (rank)<br>DTF score for protecting minority investors (0–100)   |
|   | Procedures (number)   | 24           |   | Extent of disclosure index (0-10)   |
|   | Time (days)<br>Cost (% of warehouse value)  | 184<br>6.6   |   | Extent of director liability index (0–10)<br>Ease of shareholder suits index (0–10)           |
|   | Building quality control index (0–15)   | 12.0         |   | Extent of shareholder rights index (0-10)   |
|   | Getting electricity (rank)  | 82           |   | Extent of ownership and control index (0–10)<br>Extent of corporate transparency index (0–10) |
|   | DTF score for getting electricity (0-100)   | 73.96        |   |   |
|   | Procedures (number)<br>Time (days)  | 4<br>109     |   | Paying taxes (rank)<br>DTF score for paying taxes (0–100)                                     |
|   | Cost (% of income per capita)<br>Reliability of supply and transparency of tariffs index (0–8)      | 843.8<br>5   |   | Payments (number per year)  |
|   |   | c            |   | Time (hours per year)<br>Total tax and contribution rate (% of profit)                        |
| × | Registering property (rank)<br>DTF score for registering property (0–100)                           | 142<br>50.13 |   | Postfiling index (0–100)  |
|   | Procedures (number)   | 8            |   |   |
|   | Time (days)<br>Cost (% of property value)   | 67<br>5.2    |   |   |
|   | Quality of land administration index (0–30)   | 7.5          |   |   |
|   | THAILAND  |              |   | East Asia & Pacific   |
|   | Ease of doing business rank (1–190)   | 26           |   | Overall distance to frontier (DTF) score (0–100   |
| ~ | Starting a business (rank)<br>DTF score for starting a business (0–100)                             | 36<br>92.34  | ~ | Getting credit (rank)<br>DTF score for getting credit (0–100)                                 |
|   | Procedures (number)   | 5            |   | Strength of legal rights index (0-12)   |
|   | Time (days)<br>Cost (% of income per capita)  | 4.5<br>6.2   |   | Depth of credit information index (0–8)<br>Credit bureau coverage (% of adults)               |
|   | Minimum capital (% of income per capita)  | 0.0          |   | Credit registry coverage (% of adults)  |
|   | Dealing with construction permits (rank)  | 43           | ~ | Protecting minority investors (rank)  |
|   | DTF score for dealing with construction permits (0–100)<br>Procedures (number)                      | 74.58<br>18  |   | DTF score for protecting minority investors (0–100)<br>Extent of disclosure index (0–10)      |
|   | Time (days)   | 104          |   | Extent of director liability index (0–10)   |
|   | Cost (% of warehouse value)<br>Building quality control index (0–15)                                | 0.1<br>11.0  |   | Ease of shareholder suits index (0–10)<br>Extent of shareholder rights index (0–10)           |
|   |   |              |   | Extent of ownership and control index (0-10)  |
| V | Getting electricity (rank)<br>DTF score for getting electricity (0–100)                             | 13<br>90.99  |   | Extent of corporate transparency index (0–10)   |
|   | Procedures (number)   | 4            | V | Paying taxes (rank)   |
|   | Time (days)<br>Cost (% of income per capita)  | 32<br>63.1   |   | DTF score for paying taxes (0–100)<br>Payments (number per year)                              |
|   | Reliability of supply and transparency of tariffs index (0–8)                                       | 7            |   | Time (hours per year)   |
| 7 | Registering property (rank)   | 68           |   | Total tax and contribution rate (% of profit)<br>Postfiling index (0–100)                     |
| Ĩ | DTF score for registering property (0–100)  | 68.75        |   |   |
|   | Procedures (number)<br>Time (days)  | 5<br>7       |   |   |
|   | Cost (% of property value)  | 7.3          |   |   |
|   | Quality of land administration index (0–30)   | 18.0         |   |   |

| <ul> <li>Reform</li> </ul> | n making it e | easier to do business X Change making it more diffic  |                    |
|----------------------------|---------------|---|--------------------|
| 00)                        | 56.86         | GNI per capita (US\$) Population  | 1,110<br>8,734,951 |
|                            | 122           | Trading across borders (rank)   | 149                |
|                            | 40.00<br>1    | DTF score for trading across borders (0–100)<br>Time to export  | 57.17              |
|                            | 7<br>39.4     | Documentary compliance (hours)<br>Border compliance (hours)   | 66<br>75           |
|                            | 0.0           | Cost to export<br>Documentary compliance (US\$)   | 330                |
| 0)                         | 33<br>66.67   | Border compliance (US\$)  | 313                |
| 0)                         | 8             | Time to import<br>Documentary compliance (hours)  | 126                |
|                            | 6<br>6        | Border compliance (hours)<br>Cost to import   | 107                |
|                            | 9<br>4<br>7   | Documentary compliance (US\$)<br>Border compliance (US\$)   | 260<br>223         |
|                            | 132           | Enforcing contracts (rank)  | 54<br>63.49        |
|                            | 62.27         | DTF score for enforcing contracts (0–100)<br>Time (days)  | 430                |
|                            | 6<br>224      | Cost (% of claim)<br>Quality of judicial processes index (0–18)   | 25.5<br>8.0        |
|                            | 65.2<br>40.40 | Resolving insolvency (rank)   | 148                |
|                            |               | DTF score for resolving insolvency (0–100)<br>Time (years)  | 28.76<br>1.7       |
|                            |               | Cost (% of estate)  | 9.0                |
|                            |               | Recovery rate (cents on the dollar)<br>Strength of insolvency framework index (0–16)                                  | 36.0<br>3.0        |
| 00)                        | 54.04         | GNI per capita (US\$)<br>Population   | 900<br>55,572,201  |
| 00)                        | 55            | Trading across borders (rank)   | 182                |
|                            | 65.00<br>5    | DTF score for trading across borders (0–100)<br>Time to export  | 20.21              |
|                            | 8<br>6.2      | Documentary compliance (hours)<br>Border compliance (hours)   | 96<br>96           |
|                            | 0.2           | Cost to export  | 275                |
| -1                         | 129           | Documentary compliance (US\$)<br>Border compliance (US\$)   | 1,160              |
| 0)                         | 45.00<br>2    | <i>Time to import</i><br>Documentary compliance (hours)   | 240                |
|                            | 6<br>8        | Border compliance (hours)<br>Cost to import   | 402                |
|                            | 4<br>2        | Documentary compliance (US\$)<br>Border compliance (US\$)   | 375<br>1,350       |
|                            | 5             | Enforcing contracts (rank)  | 58                 |
|                            | 154<br>55.49  | DTF score for enforcing contracts (0–100)<br>Time (days)  | 61.66<br>515       |
|                            | 60            | Cost (% of claim)   | 14.3               |
|                            | 207<br>44.1   | Quality of judicial processes index (0–18)  | 6.0                |
|                            | 67.17         | Resolving insolvency (rank)<br>DTF score for resolving insolvency (0–100)   | 108<br>39.52       |
|                            |               | Time (years)<br>Cost (% of estate)  | 3.0<br>22.0        |
|                            |               | Recovery rate (cents on the dollar)<br>Strength of insolvency framework index (0–16)                                  | 21.2<br>9.0        |
|                            |               | GNI per capita (US\$)   | 5,640              |
| 00)                        | 77.44         | Population  | 68,863,514         |
|                            | 42<br>70.00   | Trading across borders (rank)<br>DTF score for trading across borders (0–100)   | 57<br>84.10        |
|                            | 7<br>7        | Time to export<br>Documentary compliance (hours)  | 11                 |
|                            | 56.6<br>0.0   | Border compliance (hours)<br>Cost to export   | 51                 |
|                            | 16            | Documentary compliance (US\$)<br>Border compliance (US\$)   | 97<br>223          |
| 0)                         | 73.33<br>10   | Time to import<br>Documentary compliance (hours)  | 4                  |
|                            | 7             | Border compliance (hours)<br>Cost to import   | 50                 |
|                            | 5<br>7        | Documentary compliance (US\$)   | 43                 |
|                            | 7             | Border compliance (US\$)  | 233                |
|                            | 67            | <ul> <li>Enforcing contracts (rank)</li> <li>DTF score for enforcing contracts (0–100)</li> <li>True (day)</li> </ul> | 34<br>67.91        |
|                            | 76.73<br>21   | Time (days)<br>Cost (% of claim)  | 420<br>16.9        |
|                            | 262<br>28.7   | Quality of judicial processes index (0–18)  | 8.5                |
|                            | 73.41         | <ul> <li>Resolving insolvency (rank)</li> <li>DTF score for resolving insolvency (0–100)</li> </ul>                   | 26<br>75.64        |
|                            |               | Time (years)<br>Cost (% of estate)  | 1.5<br>18.0        |
|                            |               | Recovery rate (cents on the dollar)   | 68.0<br>12.5       |
|                            |               | Strength of insolvency framework index (0–16)   | 12.5               |

Note: Most indicator sets refer to a case scenario in the largest business city of an economy, though for 11 economies the data are a population-weighted average for the two largest business cities. For some indicators a result of "no practice" may be recorded for an economy; see the data notes for more details. In starting a business, procedures (number), time (days) and cost (% of income per capita) are calculated as the average of both men and women. For the postfiling index, a result of "not applicable" may be recorded for an economy.

do busir v ci aki .... ..... ✓ Reform making it easies

| TIMOR–LESTE<br>Ease of doing business rank (1–190)  | 178                        | East<br>Over   |
|---|----------------------------|----------------|
|   |                            |                |
| Starting a business (rank)<br>DTF score for starting a business (0–100)                         | 151<br>76.60               | Gett<br>DTF s  |
| Procedures (number)<br>Time (days)  | 4                          | Stren<br>Deptl |
| Cost (% of income per capita)   | 0.5                        | Credi          |
| Minimum capital (% of income per capita)  | 268.6                      | Credi          |
| Dealing with construction permits (rank)  | 159                        | Prot           |
| DTF score for dealing with construction permits (0–100)<br>Procedures (number)                  | 55.29<br>16                | DTF s<br>Exter |
| Time (days)<br>Cost (% of warehouse value)  | 207<br>0.5                 | Exter<br>Ease  |
| Building quality control index (0–15)   | 3.0                        | Exter          |
| Getting electricity (rank)  | 114                        | Exter<br>Exter |
| DTF score for getting electricity (0–100)   | 62.96                      |                |
| Procedures (number)<br>Time (days)  | 3<br>93                    | DTF s          |
| Cost (% of income per capita)<br>Reliability of supply and transparency of tariffs index (0, 8) | 1,258.0<br>0               | Paym<br>Time   |
| Reliability of supply and transparency of tariffs index (0–8)                                   | -                          | Total          |
| Registering property (rank)<br>DTF score for registering property (0–100)                       | 187<br>0.00                | Postf          |
| Procedures (number)   | no practice                |                |
| Time (days)<br>Cost (% of property value)   | no practice<br>no practice |                |
| Quality of land administration index (0–30)   | 0.0                        |                |
| TOGO  |                            | Sub            |
| Ease of doing business rank (1–190)   | 156                        | Over           |
| Starting a business (rank)<br>DTF score for starting a business (0–100)                         | 121<br>82.51               | Gett<br>DTF s  |
| Procedures (number)   | 5                          | Stren          |
| Time (days)<br>Cost (% of income per capita)  | 6<br>66.0                  | Deptl<br>Credi |
| Minimum capital (% of income per capita)  | 31.5                       | Credi          |
| Dealing with construction permits (rank)  | 173                        | Prot           |
| DTF score for dealing with construction permits (0–100)<br>Procedures (number)                  | 47.24<br>11                | DTF s          |
| Time (days)   | 163                        | Exter          |
| Cost (% of warehouse value)<br>Building quality control index (0–15)                            | 13.5<br>3.0                | Ease<br>Exter  |
|   |                            | Exter          |
| Getting electricity (rank)<br>DTF score for getting electricity (0–100)                         | 142<br>54.30               | Exter          |
| Procedures (number)   | 3<br>66                    | Payin          |
| Time (days)<br>Cost (% of income per capita)  | 5,017.6                    | DTF s<br>Paym  |
| Reliability of supply and transparency of tariffs index (0-8)                                   | 0                          | Time<br>Total  |
| Registering property (rank)   | 182                        | Postf          |
| DTF score for registering property (0–100)<br>Procedures (number)                               | 31.57<br>5                 |                |
| Time (days)   | 283                        |                |
| Cost (% of property value)<br>Quality of land administration index (0–30)                       | 9.1<br>6.0                 |                |
| TONGA   |                            | East           |
| Ease of doing business rank (1–190)   | 89                         | Over           |
| Starting a business (rank)<br>DTF score for starting a business (0–100)                         | 53<br>90.81                | Gett<br>DTF s  |
| Procedures (number)   | 4                          | Stren          |
| Time (days)<br>Cost (% of income per capita)  | 16<br>7.1                  | Deptl<br>Credi |
| Minimum capital (% of income per capita)  | 0.0                        | Credi          |
| Dealing with construction permits (rank)  | 13                         | Prot           |
| DTF score for dealing with construction permits (0–100)   | 80.86                      | DTF s          |
| Procedures (number)<br>Time (days)  | 13<br>77                   | Exter          |
| Cost (% of warehouse value)<br>Building quality control index (0–15)                            | 2.0<br>12.0                | Ease<br>Exter  |
|   |                            | Exter          |
| Getting electricity (rank)<br>DTF score for getting electricity (0–100)                         | 74<br>76.28                | Exter          |
| Procedures (number)   | 5<br>42                    | Payin          |
| Time (days)<br>Cost (% of income per capita)  | 42<br>89.9                 | DTF s<br>Paym  |
| Reliability of supply and transparency of tariffs index (0-8)                                   | 4                          | Time<br>Total  |
| Registering property (rank)   | 160                        | Postf          |
| DTF score for registering property (0–100)<br>Procedures (number)                               | 44.64<br>4                 |                |
| Time (days)   | 112                        |                |
| Cost (% of property value)  | 15.1<br>17.0               |                |
| Quality of land administration index (0–30)   |                            |                |

|   |   | orni making it | easi |
|---|---|----------------|------|
|   | East Asia & Pacific<br>Overall distance to frontier (DTF) score (0–100)                       | 40.62          |      |
|   | Getting credit (rank)   | 170            |      |
|   | DTF score for getting credit (0–100)  | 20.00          |      |
|   | Strength of legal rights index (0–12)   | 0<br>4         |      |
|   | Depth of credit information index (0–8)<br>Credit bureau coverage (% of adults)               | 0.0            |      |
|   | Credit registry coverage (% of adults)  | 5.6            |      |
|   | Protecting minority investors (rank)  | 81             |      |
|   | DTF score for protecting minority investors (0-100)   | 55.00          |      |
|   | Extent of disclosure index (0–10)<br>Extent of director liability index (0–10)                | 5<br>4         |      |
|   | Ease of shareholder suits index (0–10)  | 4 5            |      |
|   | Extent of shareholder rights index (0–10)   | 8              |      |
|   | Extent of ownership and control index (0–10)<br>Extent of corporate transparency index (0–10) | 6<br>5         |      |
|   | Extent of corporate datisparency mack (or 10)   | 5              |      |
|   | Paying taxes (rank)<br>DTF score for paying taxes (0–100)                                     | 139<br>60.32   |      |
|   | Payments (number per year)  | 18             |      |
|   | Time (hours per year)   | 276            |      |
|   | Total tax and contribution rate (% of profit)<br>Postfiling index (0–100)                     | 11.2<br>1.38   |      |
|   | rostning index (o roo)  | 1.50           |      |
|   |   |                |      |
|   |   |                |      |
|   |   |                |      |
|   | Sub-Saharan Africa  |                |      |
|   | Overall distance to frontier (DTF) score (0–100)  | 48.88          |      |
| / | Getting credit (rank)   | 142            |      |
|   | DTF score for getting credit (0-100)  | 30.00          |      |
|   | Strength of legal rights index $(0-12)$   | 6<br>0         |      |
|   | Depth of credit information index (0–8)<br>Credit bureau coverage (% of adults)               | 0.0            |      |
|   | Credit registry coverage (% of adults)  | 0.6            |      |
|   | Protecting minority investors (rank)  | 146            |      |
|   | DTF score for protecting minority investors (0–100)   | 40.00          |      |
|   | Extent of disclosure index (0-10)   | 7              |      |
|   | Extent of director liability index (0–10)<br>Ease of shareholder suits index (0–10)           | 1              |      |
|   | Extent of shareholder rights index (0–10)   | 4              |      |
|   | Extent of ownership and control index (0–10)  | 3              |      |
|   | Extent of corporate transparency index (0–10)   | 4              |      |
|   | Paying taxes (rank)   | 173            |      |
|   | DTF score for paying taxes (0–100)<br>Payments (number per year)                              | 44.99<br>49    |      |
|   | Time (hours per year)   | 216            |      |
|   | Total tax and contribution rate (% of profit)   | 48.5           |      |
|   | Postfiling index (0–100)  | 14.85          |      |
|   |   |                |      |
|   |   |                |      |
|   |   |                |      |
|   | East Asia & Pacific   |                |      |
|   | Overall distance to frontier (DTF) score (0–100)  | 63.43          |      |
|   | Getting credit (rank)   | 42             |      |
|   | DTF score for getting credit (0–100)  | 70.00          |      |
|   | Strength of legal rights index (0–12)<br>Depth of credit information index (0–8)              | 10<br>4        |      |
|   | Credit bureau coverage (% of adults)  | 17.0           |      |
|   | Credit registry coverage (% of adults)  | 0.0            |      |
|   | Protecting minority investors (rank)  | 138            |      |
|   | DTF score for protecting minority investors (0-100)   | 41.67          |      |
|   | Extent of disclosure index (0–10)<br>Extent of director liability index (0–10)                | 3              |      |
|   | Ease of shareholder suits index (0–10)  | 9              |      |
|   | Extent of shareholder rights index (0–10)   | 2              |      |
|   | Extent of ownership and control index (0–10)<br>Extent of corporate transparency index (0–10) | 2              |      |
|   | exert of corporate transparency index (0-10)  | 0              |      |
|   | Paying taxes (rank)   | 98             |      |
|   | DTF score for paying taxes (0–100)<br>Payments (number per year)                              | 70.56<br>30    |      |
|   | Time (hours per year)   | 200            |      |
|   | Total tax and contribution rate (% of profit)   | 27.5           |      |
|   | Postfiling index (0–100)  | 52.53          |      |
|   |   |                |      |

| isie | er to do business 🛛 🗶 Change making it more difficult   | to do business     |
|------|---|--------------------|
|      | GNI per capita (US\$)   | 1,861              |
|      | Population  | 1,268,671          |
|      | Trading across borders (rank)<br>DTF score for trading across borders (0–100)<br>Time to export | 98<br>69.90        |
|      | Documentary compliance (hours)<br>Border compliance (hours)<br><i>Cost to export</i>            | 33<br>96           |
|      | Documentary compliance (US\$)<br>Border compliance (US\$)<br>Time to import                     | 100<br>350         |
|      | Documentary compliance (hours)<br>Border compliance (hours)<br>Cost to import                   | 44<br>100          |
|      | Documentary compliance (US\$)<br>Border compliance (US\$)                                       | 115<br>410         |
|      | Enforcing contracts (rank)<br>DTF score for enforcing contracts (0–100)                         | 190<br>6.13        |
|      | Time (days)   | 1,285              |
|      | Cost (% of claim)<br>Quality of judicial processes index (0–18)                                 | 163.2<br>2.5       |
|      | Resolving insolvency (rank)<br>DTF score for resolving insolvency (0–100)                       | 168<br>0.00        |
|      | Time (years)  | no practice        |
|      | Cost (% of estate)<br>Recovery rate (cents on the dollar)                                       | no practice<br>0.0 |
|      | Strength of insolvency framework index (0–16)   | 0.0                |
| _    | GNI per capita (US\$)<br>Population   | 540<br>7,606,374   |
|      | Trading across borders (rank)   | 121                |
|      | DTF score for trading across borders (0–100)<br>Time to export                                  | 63.66<br>11        |
|      | Documentary compliance (hours)<br>Border compliance (hours)<br>Cost to export                   | 67                 |
|      | Documentary compliance (US\$)<br>Border compliance (US\$)<br>Time to import                     | 25<br>163          |
|      | Documentary compliance (hours)<br>Border compliance (hours)<br><i>Cost to import</i>            | 180<br>168         |
|      | Documentary compliance (US\$)<br>Border compliance (US\$)                                       | 252<br>612         |
|      | Enforcing contracts (rank)<br>DTF score for enforcing contracts (0–100)                         | 143<br>48.10       |
|      | Time (days)<br>Cost (% of claim)<br>Quality of judicial processes index (0–18)                  | 488<br>47.5<br>5.0 |
|      | Resolving insolvency (rank)   | 81                 |
|      | DTF score for resolving insolvency (0–100)<br>Time (years)                                      | 46.41<br>3.0       |
|      | Cost (% of estate)  | 15.0               |
|      | Recovery rate (cents on the dollar)<br>Strength of insolvency framework index (0–16)            | 34.0<br>9.0        |
|      | GNI per capita (US\$)   | 4,020              |
|      | Population  | 107,122            |
|      | Trading across borders (rank)<br>DTF score for trading across borders (0–100)<br>Time to export | 103<br>68.20       |
|      | Documentary compliance (hours)<br>Border compliance (hours)<br><i>Cost to export</i>            | 168<br>52          |
|      | Documentary compliance (US\$)<br>Border compliance (US\$)<br>Time to import                     | 70<br>201          |
|      | Documentary compliance (hours)<br>Border compliance (hours)                                     | 72<br>26           |
|      | Cost to import<br>Documentary compliance (US\$)<br>Border compliance (US\$)                     | 148<br>330         |
|      | Enforcing contracts (rank)  | 94                 |
|      | DTF score for enforcing contracts (0–100)<br>Time (days)  | 57.32<br>350       |
|      | Cost (% of claim)<br>Quality of judicial processes index (0–18)                                 | 30.5<br>4.5        |
|      | Resolving insolvency (rank)<br>DTF score for resolving insolvency (0–100)                       | 136<br>33.97       |
|      | Time (years)<br>Cost (% of estate)  | 2.7<br>22.0        |
|      | Recovery rate (cents on the dollar)<br>Strength of insolvency framework index (0–16)            | 28.3<br>6.0        |
|      |   |                    |

| TRINIDAD AND TOBAGO<br>Ease of doing business rank (1–190)   | 102   | Lat<br>Ove   |
|--|---|--|
| Starting a business (rank)   | 71  | Get  |
| DTF score for starting a business (0–100)<br>Procedures (number)   | 88.57<br>7  | DTF<br>Stre  |
| Time (days)  | 10.5  | Dep  |
| Cost (% of income per capita)<br>Minimum capital (% of income per capita)  | 0.8<br>0.0  | Crea<br>Crea   |
| Dealing with construction permits (rank)   | 119   | Pro  |
| DTF score for dealing with construction permits (0-100)  | 64.19   | DTF  |
| Procedures (number)<br>Time (days)   | 16<br>253   | Exte<br>Exte   |
| Cost (% of warehouse value)  | 0.1   | Ease   |
| Building quality control index (0–15)  | 10.0  | Exte<br>Exte   |
| Getting electricity (rank)<br>DTF score for getting electricity (0–100)  | 33<br>84.25   | Exte   |
| Procedures (number)  | 4   | × Pay  |
| Time (days)<br>Cost (% of income per capita)   | 61<br>212.4   | DTF<br>Payr  |
| Reliability of supply and transparency of tariffs index (0–8)  | 6   | Time   |
| Registering property (rank)  | 151   | Tota<br>Post   |
| DTF score for registering property (0–100)<br>Procedures (number)  | 47.50<br>9  |  |
| Time (days)  | 77  |  |
| Cost (% of property value)<br>Quality of land administration index (0–30)  | 7.0<br>12.0   |  |
| TUNISIA  |   | Mie  |
| Ease of doing business rank (1–190)  | 88  | Ove  |
| Starting a business (rank)<br>DTF score for starting a business (0–100)  | 100<br>85.02  | Get<br>DTF   |
| Procedures (number)  | 9   | Stre   |
| Time (days)<br>Cost (% of income per capita)   | 11<br>4.6   | Dep<br>Crea  |
| Minimum capital (% of income per capita)   | 0.0   | Crea   |
| Dealing with construction permits (rank)   | 95  | Pro  |
| DTF score for dealing with construction permits (0–100)<br>Procedures (number)   | 67.49<br>18   | DTF<br>Exte  |
| Time (days)  | 96  | Exte   |
| Cost (% of warehouse value)<br>Building quality control index (0–15)   | 6.2<br>11.0   | Ease<br>Exte   |
| Getting electricity (rank)   | 48  | Exte<br>Exte   |
| DTF score for getting electricity (0–100)  | 82.28   |  |
| Procedures (number)<br>Time (days)   | 4<br>65   | × Pay<br>DTF   |
| Cost (% of income per capita)<br>Reliability of supply and transparency of tariffs index (0–8)   | 712.1<br>6  | Payr<br>Time<br>Tota   |
| Registering property (rank)  | 93  | Post   |
| DTF score for registering property (0–100)<br>Procedures (number)  | 63.21<br>4  |  |
| Time (days)  | 39  |  |
| Cost (% of property value)   | 6.1<br>11.0   |  |
| Quanty OF Idnu duminiStration muex (U=30)  |   |  |
| Quality of land administration index (U=30) TURKEY   |   | Eur  |
| Ease of doing business rank (1–190)  | 60  | Ove  |
| TURKEY   | <b>60</b><br>80<br>87.59  |  |
| TURKEY<br>Ease of doing business rank (1–190)<br>Starting a business (rank)<br>DTF score for starting a business (0–100)<br>Procedures (number)  | 80<br>87.59<br>7  | Ove<br>Get<br>DTF<br>Stre  |
| TURKEY<br>Ease of doing business rank (1–190)<br>Starting a business (rank)<br>DTF score for starting a business (0–100)<br>Procedures (number)<br>Time (days)   | 80<br>87.59   | Ove<br>Get<br>DTF<br>Stre<br>Dep   |
| TURKEY<br>Ease of doing business rank (1–190)<br>Starting a business (rank)<br>DTF score for starting a business (0–100)   | 80<br><mark>87.59</mark><br>7<br>6.5  | Ove<br>Get<br>DTF<br>Stre  |
| TURKEY<br>Ease of doing business rank (1–190)<br>Starting a business (rank)<br>DTF score for starting a business (0–100)<br>Procedures (number)<br>Time (days)<br>Cost (% of income per capita)<br>Minimum capital (% of income per capita)<br>Dealing with construction permits (rank)  | 80<br>87.59<br>7<br>6.5<br>12.8<br>7.8<br>96  | ✓ Get<br>DTF<br>Stre<br>Dep<br>Crea<br>Crea  |
| TURKEY<br>Ease of doing business rank (1–190)<br>Starting a business (rank)<br>DTF score for starting a business (0–100)<br>Procedures (number)<br>Time (days)<br>Cost (% of income per capita)<br>Minimum capital (% of income per capita)<br>Dealing with construction permits (rank)<br>DTF score for dealing with construction permits (0–100)   | 80<br>87.59<br>7<br>6.5<br>12.8<br>7.8  | ✓ Get<br>DTF<br>Stre<br>Dep<br>Crea<br>Crea  |
| TURKEY<br>Ease of doing business rank (1–190)<br>Starting a business (rank)<br>DTF score for starting a business (0–100)<br>Procedures (number)<br>Time (days)<br>Cost (% of income per capita)<br>Minimum capital (% of income per capita)<br>Dealing with construction permits (rank)<br>DTF score for dealing with construction permits (0–100)<br>Procedures (number)<br>Time (days)   | 80<br>87.59<br>7<br>6.5<br>12.8<br>7.8<br>96<br>67.26<br>18<br>103  | <ul> <li>✓ Get<br/>DTF<br/>Stre<br/>Dep<br/>Crea<br/>Crea<br/>Crea<br/>DTF<br/>Exte<br/>Exte</li> </ul>  |
| TURKEY<br>Ease of doing business rank (1–190)<br>Starting a business (rank)<br>DTF score for starting a business (0–100)<br>Procedures (number)<br>Time (days)<br>Cost (% of income per capita)<br>Minimum capital (% of income per capita)<br>Dealing with construction permits (rank)<br>DTF score for dealing with construction permits (0–100)<br>Procedures (number)<br>Time (days)<br>Cost (% of warehouse value)  | 80<br>87.59<br>7<br>6.5<br>12.8<br>7.8<br>96<br>67.26<br>18   | <ul> <li>✓ Get<br/>DTF<br/>Stre<br/>Dep<br/>Crea<br/>Crea<br/>Crea<br/>DEP<br/>DEP<br/>Crea<br/>Crea<br/>Crea<br/>Crea<br/>Crea<br/>Crea<br/>Crea<br/>Crea</li></ul>   |
| TURKEY         Ease of doing business rank (1–190)         Starting a business (rank)         DTF score for starting a business (0–100)         Procedures (number)         Time (days)         Cost (% of income per capita)         Minimum capital (% of income per capita)         Deling with construction permits (rank)         DTF score for dealing with construction permits (0–100)         Procedures (number)         Time (days)         Cost (% of warehouse value)         Building quality control index (0–15)   | 80<br>87.59<br>7<br>6.5<br>12.8<br>7.8<br>96<br>67.26<br>18<br>103<br>4.0   | ✓ Get<br>DTF<br>Stre<br>Dep<br>Crea<br>Crea<br>Crea<br>Pro<br>DTF<br>Exte<br>Ease<br>Exte<br>Ease<br>Exte  |
| TURKEY Ease of doing business rank (1–190) Starting a business (rank) DTF score for starting a business (0–100) Procedures (number) Time (days) Cost (% of income per capita) Minimum capital (% of income per capita) Dealing with construction permits (rank) DTF score for dealing with construction permits (0–100) Procedures (number) Time (days) Cost (% of warehouse value) Building quality control index (0–15) Getting electricity (rank) DTF score for getting electricity (0–100)   | 80<br>87.59<br>7<br>6.5<br>12.8<br>7.8<br>96<br>67.26<br>18<br>103<br>4.0<br>9.5<br>55<br>81.02   | ✓ Get<br>DTF<br>Stre<br>Dep<br>Crec<br>Crec<br>Pro<br>DTF<br>Exte<br>Ease<br>Exte<br>Exte<br>Exte  |
| TURKEY<br>Ease of doing business rank (1–190)<br>Starting a business (rank)<br>DTF score for starting a business (0–100)<br>Procedures (number)<br>Time (days)<br>Cost (% of income per capita)<br>Dealing with construction permits (rank)<br>DTF score for dealing with construction permits (0–100)<br>Procedures (number)<br>Time (days)<br>Cost (% of warehouse value)<br>Building quality control index (0–15)<br>Getting electricity (rank)<br>DTF score for getting electricity (0–100)<br>Procedures (number)   | 80<br>87.59<br>7<br>6.5<br>12.8<br>7.8<br>96<br>67.26<br>18<br>103<br>4.0<br>9.5<br>55  | ✓ Get<br>DTF<br>Stre<br>Dep<br>Crea<br>Crea<br>Crea<br>Pro<br>DTF<br>Exte<br>Ease<br>Exte<br>Ease<br>Exte  |
| TURKEY Ease of doing business rank (1–190) Starting a business (rank) DTF score for starting a business (0–100) Procedures (number) Time (days) Cost (% of income per capita) Minimum capital (% of income per capita) Dealing with construction permits (rank) DTF score for dealing with construction permits (0–100) Procedures (number) Time (days) Cost (% of warehouse value) Building quality control index (0–15) Getting electricity (rank) DTF score for getting electricity (0–100) Procedures (number) Time (days) Cost (% of income per capita)   | 80<br>87.59<br>7<br>6.5<br>12.8<br>7.8<br>96<br>67.26<br>67.26<br>67.26<br>81.03<br>4.0<br>9.5<br>55<br>81.02<br>4<br>55<br>81.02<br>457.7                                    | ✓ Get<br>DTF<br>Stre<br>Dep<br>Crec<br>Crec<br>Pro<br>DTF<br>Exte<br>Ease<br>Exte<br>Ease<br>Exte<br>Exte<br>Ease<br>Exte<br>Ease<br>Exte<br>Ease<br>Exte<br>Ease<br>Exte<br>Exte<br>Ease<br>Exte<br>Ease<br>Exte<br>Ease<br>Exte<br>Ease<br>Exte<br>Ease<br>Exte<br>Ease<br>Exte<br>Ease<br>Exte<br>Ease<br>Exte<br>Ease<br>Exte<br>Ease<br>Exte<br>Ease<br>Exte<br>Ease<br>Exte<br>Ease<br>Exte<br>Ease<br>Exte<br>Ease<br>Exte<br>Ease<br>Exte<br>Ease<br>Exte<br>Ease<br>Exte<br>Ease<br>Exte<br>Ease<br>Exte<br>Ease<br>Exte<br>Ease<br>Exte<br>Ease<br>Exte<br>Ease<br>Exte<br>Ease<br>Exte<br>Ease<br>Exte<br>Ease<br>Exte<br>Ease<br>Exte<br>Ease<br>Exte<br>Ease<br>Exte<br>Ease<br>Exte<br>Ease<br>Exte<br>Ease<br>Exte<br>Ease<br>Exte<br>Ease<br>Exte<br>Ease<br>Exte<br>Ease<br>Exte<br>Ease<br>Exte<br>Ease<br>Exte<br>Ease<br>Exte<br>East<br>Exte<br>East<br>Exte<br>East<br>Exte<br>East<br>Exte<br>East<br>Exte<br>East<br>Exte<br>East<br>Exte<br>East<br>Exte<br>East<br>Exte<br>East<br>Exte<br>East<br>Exte<br>East<br>Exte<br>East<br>Exte<br>East<br>Exte<br>East<br>Exte<br>East<br>Exte<br>East<br>Exte<br>East<br>Exte<br>East<br>Exte<br>East<br>Exte<br>East<br>Exte<br>East<br>Exte<br>East<br>Exte<br>East<br>Exte<br>East<br>Exte<br>East<br>Exte<br>East<br>Exte<br>East<br>Exte<br>East<br>Exte<br>East<br>Exte<br>East<br>Exte<br>East<br>Exte<br>East<br>Exte<br>East<br>Exte<br>East<br>Exte<br>East<br>Exte<br>Exte<br>Exte<br>Exte<br>Exte<br>Exte<br>Exte<br>Ext |
| TURKEY Ease of doing business rank (1–190) Starting a business (rank) DTF score for starting a business (0–100) Procedures (number) Time (days) Cost (% of income per capita) Minimum capital (% of income per capita) Deling with construction permits (rank) DTF score for dealing with construction permits (0–100) Procedures (number) Time (days) Cost (% of warehouse value) Building quality control index (0–15) Getting electricity (rank) DTF score for getting electricity (0–100) Procedures (number) Time (days)  | 80<br>87.59<br>7<br>6.5<br>12.8<br>7.8<br>96<br>67.26<br>18<br>103<br>4.0<br>9.5<br>55<br>81.02<br>4<br>55  | ✓ Get<br>DTF<br>Stre<br>Dep<br>Crea<br>Crea<br>Crea<br>Pro<br>DTF<br>Exte<br>Exte<br>Exte<br>Exte<br>Exte<br>Exte<br>Exte<br>Exte  |
| TURKEY Ease of doing business rank (1–190) Starting a business (rank) DTF score for starting a business (0–100) Procedures (number) Time (days) Cost (% of income per capita) Minimum capital (% of income per capita) Dealing with construction permits (rank) DTF score for dealing with construction permits (0–100) Procedures (number) Time (days) Cost (% of warehouse value) Building quality control index (0–15) Getting electricity (rank) DTF score for getting electricity (0–100) Procedures (number) Time (days) Cost (% of income per capita) Reliability of supply and transparency of tariffs index (0–8) Registering property (rank)   | 80<br>87.59<br>7<br>6.5<br>12.8<br>96<br>67.26<br>18<br>103<br>4.0<br>9.5<br>55<br>81.02<br>4<br>55<br>457.7<br>5<br>46   | ✓ Get<br>DTF<br>Stre<br>Dep<br>Crec<br>Crec<br>Crec<br>Pro<br>DTF<br>Exte<br>Exte<br>Exte<br>Exte<br>Exte<br>Exte<br>Exte<br>Exte  |
| TURKEY<br>Ease of doing business rank (1–190)<br>Starting a business (rank)<br>DTF score for starting a business (0–100)<br>Procedures (number)<br>Time (days)<br>Cost (% of income per capita)<br>Minimum capital (% of income per capita)<br>Dealing with construction permits (rank)<br>DTF score for dealing with construction permits (0–100)<br>Procedures (number)<br>Time (days)<br>Cost (% of warehouse value)<br>Building quality control index (0–15)<br>Getting electricity (rank)<br>DTF score for getting electricity (0–100)<br>Procedures (number)<br>Time (days)<br>Cost (% of income per capita)<br>Reliability of supply and transparency of tariffs index (0–8)  | 80<br>87.59<br>7<br>6.5<br>12.8<br>7.8<br>96<br>67.26<br>18<br>103<br>4.0<br>9.5<br>81.02<br>4<br>55<br>81.02<br>4<br>55<br>81.02<br>4<br>55<br>457.7<br>5<br>6<br>74.67<br>7 | ✓ Get<br>DTF<br>Stre<br>Dep<br>Crec<br>Crec<br>Crec<br>Pro<br>DTF<br>Exte<br>Exte<br>Exte<br>Exte<br>Exte<br>Exte<br>Fay<br>DTF<br>Payn<br>Timm<br>Tota  |
| TURKEY         Ease of doing business rank (1–190)         Starting a business (rank)         DTF score for starting a business (0–100)         Procedures (number)         Time (days)         Cost (% of income per capita)         Minimum capital (% of income per capita)         Dealing with construction permits (rank)         DTF score for dealing with construction permits (0–100)         Procedures (number)         Time (days)         Cost (% of warehouse value)         Building quality control index (0–15)         Getting electricity (rank)         DTF score for getting electricity (0–100)         Procedures (number)         Time (days)         Cost (% of income per capita)         Reliability of supply and transparency of tariffs index (0–8)         Registering property (rank)         DTF score for registering property (0–100)         Procedures (number)         Time (days)         Cost (% of income per capita)         Reliability of supply and transparency of tariffs index (0–8)         Registering property (rank)         DTF score for registering property (0–100)         Procedures (number)         Time (days) | 80<br>87.59<br>7<br>6.5<br>12.8<br>96<br>67.26<br>18<br>103<br>4.0<br>9.5<br>81.02<br>4<br>4.5<br>5<br>81.02<br>4<br>5<br>5<br>457.7<br>5<br>46<br>74.67<br>7<br>7            | ✓ Get<br>DTF<br>Stre<br>Dep<br>Crec<br>Crec<br>Crec<br>Pro<br>DTF<br>Exte<br>Exte<br>Exte<br>Exte<br>Exte<br>Exte<br>Fay<br>DTF<br>Payn<br>Timm<br>Tota  |
| TURKEY Ease of doing business rank (1–190) Starting a business (rank) DTF score for starting a business (0–100) Procedures (number) Time (days) Cost (% of income per capita) Minimum capital (% of income per capita) Deling with construction permits (rank) DTF score for dealing with construction permits (0–100) Procedures (number) Time (days) Cost (% of warehouse value) Building quality control index (0–15) Getting electricity (rank) DTF score for getting electricity (0–100) Procedures (number) Time (days) Cost (% of income per capita) Reliability of supply and transparency of tariffs index (0–8) Registering property (nank) DTF score for registering property (0–100) Procedures (number)   | 80<br>87.59<br>7<br>6.5<br>12.8<br>7.8<br>96<br>67.26<br>18<br>103<br>4.0<br>9.5<br>81.02<br>4<br>55<br>81.02<br>4<br>55<br>81.02<br>4<br>55<br>457.7<br>5<br>6<br>74.67<br>7 | ✓ Get<br>DTF<br>Stre<br>Dep<br>Crec<br>Crec<br>Crec<br>Pro<br>DTF<br>Exte<br>Exte<br>Exte<br>Exte<br>Exte<br>Exte<br>Fay<br>DTF<br>Payn<br>Timm<br>Tota  |

|   |   | ✓ Reform making it | ea |
|---|---|--------------------|----|
|   | Latin America & Caribbean<br>Overall distance to frontier (DTF) score (0                      | -100) 60.68        |    |
|   | Getting credit (rank)   | 55                 |    |
|   | DTF score for getting credit (0-100)  | 65.00              |    |
|   | Strength of legal rights index (0–12)<br>Depth of credit information index (0–8)              | 7                  |    |
|   | Credit bureau coverage (% of adults)  | 75.5               |    |
|   | Credit registry coverage (% of adults)  | 0.0                |    |
|   | Protecting minority investors (rank)<br>DTF score for protecting minority investors (0–       | 62<br>100) 58.33   |    |
|   | Extent of disclosure index (0-10)   | 4                  |    |
|   | Extent of director liability index (0–10)<br>Ease of shareholder suits index (0–10)           | 9                  |    |
|   | Extent of shareholder rights index (0-10)   | 7                  |    |
|   | Extent of ownership and control index (0–10)<br>Extent of corporate transparency index (0–10) | 5                  |    |
| × | Paying taxes (rank)   | 162                |    |
|   | DTF score for paying taxes (0–100)  | 52.22              |    |
|   | Payments (number per year)<br>Time (hours per year)   | 39<br>210          |    |
|   | Total tax and contribution rate (% of profit)   | 36.2               |    |
|   | Postfiling index (0–100)  | 8.00               |    |
|   |   |                    |    |
|   |   |                    |    |
|   |   |                    |    |
|   | Middle East & North Africa<br>Overall distance to frontier (DTF) score (0                     | -100) 63.58        |    |
|   | Getting credit (rank)   | 105                |    |
|   | DTF score for getting credit (0-100)  | 45.00              |    |
|   | Strength of legal rights index (0–12)<br>Depth of credit information index (0–8)              | 3                  |    |
|   | Credit bureau coverage (% of adults)<br>Credit registry coverage (% of adults)                | 0.0<br>26.9        |    |
|   |   |                    |    |
|   | Protecting minority investors (rank)<br>DTF score for protecting minority investors (0–       | 119<br>100) 48.33  |    |
|   | Extent of disclosure index (0-10)   | 4                  |    |
|   | Extent of director liability index (0–10)<br>Ease of shareholder suits index (0–10)           | 7                  |    |
|   | Extent of shareholder rights index (0-10)   | 4                  |    |
|   | Extent of ownership and control index (0–10)<br>Extent of corporate transparency index (0–10) | 3                  |    |
| × | Paying taxes (rank)   | 140                |    |
|   | DTF score for paying taxes (0–100)  | 60.14              |    |
|   | Payments (number per year)<br>Time (hours per year)   | 9<br>145           |    |
|   | Total tax and contribution rate (% of profit)   | 64.1               |    |
|   | Postfiling index (0–100)  | 22.91              |    |
|   |   |                    |    |
|   |   |                    |    |
|   | Europe & Central Asia   |                    |    |
|   | Overall distance to frontier (DTF) score (0   | –100) 69.14        |    |
| / | Getting credit (rank)<br>DTF score for getting credit (0–100)                                 | 77<br>55.00        |    |
|   | Strength of legal rights index (0–12)   | 4                  |    |
|   | Depth of credit information index (0–8)<br>Credit bureau coverage (% of adults)               | 7<br>0.0           |    |
|   | Credit registry coverage (% of adults)  | 80.2               |    |
|   | Protecting minority investors (rank)  | 20                 |    |
|   | DTF score for protecting minority investors (0–<br>Extent of disclosure index (0–10)          | 100) 71.67<br>9    |    |
|   | Extent of director liability index (0-10)   | 5                  |    |
|   | Ease of shareholder suits index (0–10)<br>Extent of shareholder rights index (0–10)           | 6<br>8             |    |
|   | Extent of ownership and control index (0–10)<br>Extent of corporate transparency index (0–10) | 7<br>8             |    |
|   |   |                    |    |
|   | Paying taxes (rank)<br>DTF score for paying taxes (0–100)                                     | 88<br>72.40        |    |
|   | Payments (number per year)  | 11                 |    |
|   | Time (hours per year)<br>Total tax and contribution rate (% of profit)                        | 215.5<br>41.1      |    |
|   | Postfiling index (0–100)  | 50.00              |    |
|   |   |                    |    |

| it easie    | er to do business <b>X</b> Change making it more difficult  | to do business          |
|-------------|---|-------------------------|
| 8           | GNI per capita (US\$)<br>Population   | 15,680<br>1,364,962     |
| 5           | Trading across borders (rank)   | 126<br>62.60            |
| 7<br>6      | DTF score for trading across borders (0–100)<br><i>Time to export</i><br>Documentary compliance (hours) | 32                      |
| 5           | Border compliance (hours)   | 60                      |
| 0           | Cost to export<br>Documentary compliance (US\$)<br>Parder compliance (US\$)                             | 250<br>499              |
| 2<br>3<br>4 | Border compliance (US\$)<br>Time to import  | 499                     |
| 4<br>9      | Documentary compliance (hours)<br>Border compliance (hours)   | 78                      |
| 8<br>7      | Cost to import<br>Documentary compliance (US\$)   | 250                     |
| 5<br>2      | Border compliance (US\$)  | 635                     |
| 2           | Enforcing contracts (rank)<br>DTF score for enforcing contracts (0–100)                                 | 173<br>35.62            |
| 2<br>9      | Time (days)<br>Cost (% of claim)<br>Ouvlituef individ   | 1,340<br>33.5           |
| 0<br>2<br>0 | Quality of judicial processes index (0–18)  | 8.0                     |
| U           | Resolving insolvency (rank)<br>DTF score for resolving insolvency (0–100)                               | 48.48                   |
|             | Time (years)<br>Cost (% of estate)  | 2.5<br>25.0             |
|             | Recovery rate (cents on the dollar)<br>Strength of insolvency framework index (0–16)                    | 26.2<br>11.0            |
| 8           | GNI per capita (US\$)<br>Population   | 3,690<br>11,403,248     |
| 5           | Trading across borders (rank)   | 96                      |
| 0<br>3      | DTF score for trading across borders (0–100)<br>Time to export  | 70.50                   |
| 6<br>0      | Documentary compliance (hours)<br>Border compliance (hours)   | 3<br>50                 |
| 9           | Cost to export<br>Documentary compliance (US\$)   | 200                     |
| 9<br>3      | Border compliance (US\$)<br>Time to import  | 469                     |
| 4<br>7      | Documentary compliance (hours)<br>Border compliance (hours)   | 27<br>80                |
| 5<br>4      | Cost to import<br>Documentary compliance (US\$)   | 144                     |
| 3<br>6      | Border compliance (US\$)  | 596                     |
| 0           | Enforcing contracts (rank)<br>DTF score for enforcing contracts (0–100)                                 | 76<br>59.33             |
| 4<br>9      | Time (days)<br>Cost (% of claim)  | 565<br>21.8             |
| 5<br>1      | Quality of judicial processes index (0–18)  | 7.0                     |
| 1           | Resolving insolvency (rank)<br>DTF score for resolving insolvency (0–100)                               | 63<br>54.53             |
|             | Time (years)<br>Cost (% of estate)  | 1.3<br>7.0              |
|             | Recovery rate (cents on the dollar)<br>Strength of insolvency framework index (0–16)                    | 52.0<br>8.5             |
| 4           | GNI per capita (US\$)   | 11,180                  |
| +<br>7      | Population Trading across borders (rank)  | <b>79,512,426</b><br>71 |
| 0<br>4      | DTF score for trading across borders (0–100)<br>Time to export  | 79.71                   |
| 7<br>0      | Documentary compliance (hours)<br>Border compliance (hours)   | 5<br>16                 |
| 2           | Cost to export<br>Documentary compliance (US\$)   | 87                      |
| 0<br>7      | Border compliance (US\$)<br>Time to import  | 376                     |
| 9<br>5      | Documentary compliance (hours)<br>Border compliance (hours)   | 11<br>41                |
| 6<br>8      | Cost to import<br>Documentary compliance (US\$)   | 142                     |
| 7<br>8      | Border compliance (US\$)  | 655                     |
| 8           | Enforcing contracts (rank)<br>DTF score for enforcing contracts (0–100)                                 | 30<br>68.87             |
| 0<br>1      | Time (days)<br>Cost (% of claim)  | 580<br>24.9             |
| 5<br>1      | Quality of judicial processes index (0–18)  | 13.0                    |
|             | Resolving insolvency (rank)<br>DTF score for resolving insolvency (0–100)                               | 139<br>33.26            |
|             | Time (years)<br>Cost (% of estate)  | 5.0<br>14.5             |
|             | Recovery rate (cents on the dollar)<br>Strength of insolvency framework index (0–16)                    | 15.3<br>8.0             |
|             | - · · · · · · · · · · · · · · · · · · ·   |                         |

| UGANDA<br>Ease of doing business rank (1–190)                           | 122          | Sub-Saharan Africa<br>Overall distance to frontier (DTF) score (0–100)                        | 56.94                  | GNI per capita (US\$) Population  | 41,487,9 |
|---|--------------|---|------------------------|---|----------|
| - · · ·   |              |   |                        |   |          |
| Starting a business (rank)<br>DTF score for starting a business (0–100) | 165<br>72.25 | Getting credit (rank)<br>DTF score for getting credit (0–100)                                 | 55 •<br>65.00          | <ul> <li>Trading across borders (rank)</li> <li>DTF score for trading across borders (0–100)</li> </ul> | 62       |
| Procedures (number)   | 13           | Strength of legal rights index (0–12)   | 6                      | Time to export  | 02       |
| īme (days)  | 24           | Depth of credit information index (0–8)   | 7                      | Documentary compliance (hours)  |          |
| Lost (% of income per capita)   | 33.6         | Credit bureau coverage (% of adults)  | 6.4                    | Border compliance (hours)   |          |
| Ainimum capital (% of income per capita)                                | 0.0          | Credit registry coverage (% of adults)  | 0.0                    | Cost to export  |          |
| Dealing with construction permits (rank)                                | 148          | Protecting minority investors (rank)  | 108                    | Documentary compliance (US\$)<br>Border compliance (US\$)   |          |
| TF score for dealing with construction permits (GLIK)                   | 58.37        | DTF score for protecting minority investors (0–100)   | 50.00                  | Time to import  |          |
| rocedures (number)  | 18           | Extent of disclosure index (0–10)   | 3                      | Documentary compliance (hours)  |          |
| ime (days)  | 122          | Extent of director liability index (0-10)   | 5                      | Border compliance (hours)   |          |
| ost (% of warehouse value)  | 8.0          | Ease of shareholder suits index (0–10)  | 7                      | Cost to import  |          |
| Building quality control index (0–15)                                   | 8.0          | Extent of shareholder rights index (0–10)   | 4                      | Documentary compliance (US\$)   |          |
| Getting electricity (rank)  | 173          | Extent of ownership and control index (0–10)<br>Extent of corporate transparency index (0–10) | 5<br>6                 | Border compliance (US\$)  |          |
| DTF score for getting electricity (0–100)                               | 34.11        | Extent of corporate transparency index (0-10)   | 0                      | Enforcing contracts (rank)  |          |
| rocedures (number)  | 6            | Paying taxes (rank)   | 84                     | DTF score for enforcing contracts (0–100)   | 60       |
| ime (days)  | 66           | DTF score for paying taxes (0-100)  | 73.10                  | Time (days)   |          |
| ost (% of income per capita)  | 7,508.4      | Payments (number per year)  | 31                     | Cost (% of claim)   | 1        |
| eliability of supply and transparency of tariffs index (0–8)            | 0            | Time (hours per year)   | 195                    | Quality of judicial processes index (0–18)  |          |
|   | 121          | Total tax and contribution rate (% of profit)   | 33.7                   |   |          |
| egistering property (rank)  | 124          | Postfiling index (0–100)  | 72.28                  | Resolving insolvency (rank)   | 2        |
| TF score for registering property (0–100)                               | 54.99        |   |                        | DTF score for resolving insolvency (0–100)  | 3        |
| rocedures (number)<br>me (days)   | 10<br>42     |   |                        | Time (years)<br>Cost (% of estate)  |          |
| ost (% of property value)   | 42<br>3.1    |   |                        | Recovery rate (cents on the dollar)   |          |
| uality of land administration index (0–30)                              | 10.5         |   |                        | Strength of insolvency framework index (0–16)   |          |
| JKRAINE   |              | Europe & Central Asia   |                        | GNI per capita (US\$)   | 2,       |
| ase of doing business rank (1–190)                                      | 76           | Overall distance to frontier (DTF) score (0–100)  | 65.75                  | Population  | 45,004,  |
| tarting a business (rank)   | 52           | Getting credit (rank)   | 29                     | Trading across borders (rank)   |          |
| TF score for starting a business (0–100)                                | 91.05        | DTF score for getting credit (0–100)  | 75.00                  | DTF score for trading across borders (0–100)  | 6        |
| rocedures (number)  | 6            | Strength of legal rights index (0–12)   | 8                      | Time to export  |          |
| me (days)   | 6.5          | Depth of credit information index (0–8)   | 7                      | Documentary compliance (hours)<br>Border compliance (hours)   |          |
| ost (% of income per capita)<br>inimum capital (% of income per capita) | 0.8<br>0.0   | Credit bureau coverage (% of adults)<br>Credit registry coverage (% of adults)                | 47.3<br>0.0            | Cost to export  |          |
| minum capital ( // of income per capita)                                | 0.0          | creat registry coverage ( // or addits)   | 0.0                    | Documentary compliance (US\$)   |          |
| ealing with construction permits (rank)                                 | 35           | <ul> <li>Protecting minority investors (rank)</li> </ul>                                      | 81                     | Border compliance (US\$)  |          |
| TF score for dealing with construction permits (0–100)                  | 75.81        | DTF score for protecting minority investors (0–100)   | 55.00                  | Time to import  |          |
| rocedures (number)  | 10           | Extent of disclosure index (0-10)   | 7                      | Documentary compliance (hours)  |          |
| me (days)   | 76           | Extent of director liability index (0–10)   | 2                      | Border compliance (hours)   |          |
| ost (% of warehouse value)  | 3.1          | Ease of shareholder suits index (0–10)  | 6                      | Cost to import  |          |
| uilding quality control index (0–15)                                    | 8.0          | Extent of shareholder rights index (0–10)<br>Extent of ownership and control index (0–10)     | 5<br>5                 | Documentary compliance (US\$)<br>Border compliance (US\$)   |          |
| etting electricity (rank)   | 128          | Extent of corporate transparency index (0–10)   | 8                      | Bolder compliance (03\$)  |          |
| TF score for getting electricity (0–100)                                | 58.80        |   |                        | Enforcing contracts (rank)  |          |
| rocedures (number)  |              | <ul> <li>Paying taxes (rank)</li> </ul>   | 43                     | DTF score for enforcing contracts (0-100)   | 5        |
| ime (days)  | 281          | DTF score for paying taxes (0-100)  | 80.77                  | Time (days)   |          |
| ost (% of income per capita)  | 525.2        | Payments (number per year)  | 5                      | Cost (% of claim)   |          |
| eliability of supply and transparency of tariffs index (0–8)            | 6            | Time (hours per year)   | 327.5                  | Quality of judicial processes index (0–18)  |          |
|   | 64           | Total tax and contribution rate (% of profit)   | 37.8                   | Deceluing incolumns (reals)   |          |
| egistering property (rank)<br>TF score for registering property (0–100) | 69.61        | Postfiling index (0–100)  | 85.95                  | Resolving insolvency (rank)<br>DTF score for resolving insolvency (0–100)                               | 2        |
| rocedures (number)  | 09.01        |   |                        | Time (years)  | 2        |
| me (days)   | 17           |   |                        | Cost (% of estate)  |          |
| ost (% of property value)   | 1.8          |   |                        | Recovery rate (cents on the dollar)   |          |
| uality of land administration index (0–30)                              | 14.5         |   |                        | Strength of insolvency framework index (0–16)   |          |
| INITED ARAB EMIRATES  |              | Middle East & North Africa  |                        | GNI per capita (US\$)   | 40,      |
| ase of doing business rank (1–190)                                      | 21           | Overall distance to frontier (DTF) score (0–100)  | 78.73                  | Population  | 9,269,   |
| arting a business (rank)  | 51           | <ul> <li>Getting credit (rank)</li> </ul>   | 90                     | Trading across borders (rank)   |          |
| IF score for starting a business (0–100)                                | 91.16        | DTF score for getting credit (0–100)  | 50.00                  | DTF score for trading across borders (0–100)  | 7        |
| ocedures (number)   | 4.5          | Strength of legal rights index (0–12)   | 2                      | Time to export  |          |
| ne (days)   | 8.5          | Depth of credit information index (0–8)   | 8                      | Documentary compliance (hours)  |          |
| ost (% of income per capita)<br>inimum capital (% of income per capita) | 13.4<br>0.0  | Credit bureau coverage (% of adults)  | 54.5                   | Border compliance (hours)   |          |
| minum capital ( 70 or income per capita)                                | 0.0          | Credit registry coverage (% of adults)  | 8.8                    | Cost to export<br>Documentary compliance (US\$)   |          |
| ealing with construction permits (rank)                                 | 2            | Protecting minority investors (rank)  | 10                     | Border compliance (US\$)  |          |
| F score for dealing with construction permits (0–100)                   | 86.38        | DTF score for protecting minority investors (0–100)   | 75.00                  | Time to import  |          |
| ocedures (number)   | 14           | Extent of disclosure index (0-10)   | 10                     | Documentary compliance (hours)  |          |
| me (days)   | 50.5         | Extent of director liability index (0-10)   | 9                      | Border compliance (hours)   |          |
| ost (% of warehouse value)  | 2.3          | Ease of shareholder suits index (0–10)  | 4                      | Cost to import  |          |
| uilding quality control index (0–15)                                    | 15.0         | Extent of shareholder rights index (0–10)<br>Extent of ownership and control index (0–10)     | 6<br>9                 | Documentary compliance (US\$)<br>Border compliance (US\$)   |          |
| etting electricity (rank)   | 1            | Extent of corporate transparency index (0–10)   | 9<br>7                 | Solder compliance (054)   |          |
| TF score for getting electricity (0–100)                                | 99.92        |   |                        | Enforcing contracts (rank)  |          |
| rocedures (number)  | 2            | Paying taxes (rank)   | 1                      | DTF score for enforcing contracts (0-100)   | 7        |
| me (days)   | 10           | DTF score for paying taxes (0-100)  | 99.44                  | Time (days)   |          |
| ost (% of income per capita)  | 25.2         | Payments (number per year)  | 4                      | Cost (% of claim)   |          |
| eliability of supply and transparency of tariffs index (0–8)            | 8            | Time (hours per year)   | 12                     | Quality of judicial processes index (0–18)  |          |
| egistering property (rank)  | 10           | Total tax and contribution rate (% of profit)<br>Postfiling index (0–100)                     | 15.9<br>not applicable | Resolving insolvency (rank)   |          |
| IF score for registering property (0—100)                               | 90.02        |   | пот аррисаріе 👂        | DTF score for resolving insolvency (rank)   | 4        |
| rocedures (number)  | 90.02        |   |                        | Time (years)  | 4        |
| me (days)   | 1.5          |   |                        | Cost (% of estate)  |          |
|   |              |   |                        |   |          |
| ost (% of property value)<br>uality of land administration index (0–30) | 0.2<br>21.0  |   |                        | Recovery rate (cents on the dollar)<br>Strength of insolvency framework index (0–16)                    |          |

×

|   | UNITED KINGDOM<br>Ease of doing business rank (1–190)   | 7                      | OI<br>Ov    |
|---|---|------------------------|-------------|
|   | Starting a business (rank)  | 14                     | Ge          |
|   | DTF score for starting a business (0–100)<br>Procedures (number)                                    | 94.58<br>4             | DT          |
|   | Time (days)   | 4.5                    | Dep         |
|   | Cost (% of income per capita)<br>Minimum capital (% of income per capita)                           | 0.0<br>0.0             | Cre<br>Cre  |
|   |   |                        |             |
|   | Dealing with construction permits (rank)<br>DTF score for dealing with construction permits (0–100) | 14<br>80.39            | Pro<br>DTI  |
|   | Procedures (number)   | 9<br>86                | Ext         |
|   | Time (days)<br>Cost (% of warehouse value)  | 1.0                    | Ext<br>Eas  |
|   | Building quality control index (0–15)   | 9.0                    | Ext<br>Ext  |
|   | Getting electricity (rank)  | 9                      | Ext         |
|   | DTF score for getting electricity (0–100)<br>Procedures (number)                                    | 93.29<br>3             | Pa          |
|   | Time (days)   | 79                     | DT          |
|   | Cost (% of income per capita)<br>Reliability of supply and transparency of tariffs index (0–8)      | 24.9<br>8              | Pay<br>Tim  |
|   | Registering property (rank)   | 47                     | Tot<br>Pos  |
|   | DTF score for registering property (0–100)  | 74.51                  | 10.         |
|   | Procedures (number)<br>Time (days)  | 6<br>21.5              |             |
|   | Cost (% of property value)  | 4.8                    |             |
|   | Quality of land administration index (0–30)   | 24.5                   |             |
| _ | UNITED STATES<br>Ease of doing business rank (1–190)  | 6                      | 01<br>0v    |
|   | Starting a business (rank)  | 49                     | Ge          |
|   | DTF score for starting a business (0-100)   | 91.23                  | DTI         |
|   | Procedures (number)<br>Time (days)  | 6<br>5.6               | Stre<br>Der |
|   | Cost (% of income per capita)   | 1.1                    | Cre         |
|   | Minimum capital (% of income per capita)  | 0.0                    | Cre         |
|   | Dealing with construction permits (rank)<br>DTF score for dealing with construction permits (0–100) | 36<br>75.77            | Pro<br>DTI  |
|   | Procedures (number)   | 15.8                   | Ext         |
|   | Time (days)<br>Cost (% of warehouse value)  | 80.6<br>0.9            | Ext<br>Eas  |
|   | Building quality control index (0–15)   | 10.0                   | Ext         |
|   | Getting electricity (rank)  | 49                     | Ext<br>Ext  |
|   | DTF score for getting electricity (0–100)<br>Procedures (number)                                    | 82.14<br>4.8           | Pa          |
|   | Time (days)   | 89.6                   | DT          |
|   | Cost (% of income per capita)<br>Reliability of supply and transparency of tariffs index (0–8)      | 23.7<br>7.2            | Pay<br>Tim  |
|   |   |                        | Tot         |
|   | Registering property (rank)<br>DTF score for registering property (0–100)                           | 37<br>76.80            | Pos         |
|   | Procedures (number)<br>Time (days)  | 4.4<br>15.2            |             |
|   | Cost (% of property value)  | 2.5                    |             |
|   | Quality of land administration index (0–30)   | 17.6                   |             |
|   | URUGUAY<br>Ease of doing business rank (1–190)  | 94                     | La<br>Ov    |
| • | Starting a business (rank)  | 61                     | Ge          |
|   | DTF score for starting a business (0–100)   | 89.80                  | DT          |
|   | Procedures (number)<br>Time (days)  | 5<br>6.5               | Stre<br>De  |
|   | Cost (% of income per capita)<br>Minimum capital (% of income per capita)                           | 22.5<br>0.0            | Cre         |
|   |   |                        |             |
|   | Dealing with construction permits (rank)<br>DTF score for dealing with construction permits (0–100) | 161<br>54.90           | Pro<br>DT   |
|   | Procedures (number)   | 21                     | Ext         |
|   | Time (days)<br>Cost (% of warehouse value)  | 251<br>1.0             | Ext<br>Eas  |
|   | Building quality control index (0–15)   | 8.0                    | Ext<br>Ext  |
|   | Getting electricity (rank)  | 50                     | Ext         |
|   | DTF score for getting electricity (0–100)<br>Procedures (number)                                    | 82.12<br>5             | 🖌 Pa        |
|   | Time (days)   | 48                     | DT          |
|   | Cost (% of income per capita)<br>Reliability of supply and transparency of tariffs index (0–8)      | 11.4<br>6              | Pay<br>Tim  |
|   |   |                        | Tot         |
|   | Registering property (rank)<br>DTF score for registering property (0–100)                           | 112<br>57.59           | Pos         |
|   |   |                        |             |
|   | Procedures (number)   | 9<br>66                |             |
|   |   | 9<br>66<br>7.0<br>22.5 |             |

|   | 🗸 Reform making it ea | sie |
|---|-----------------------|-----|
| OECD high income  |                       |     |
| Overall distance to frontier (DTF) score (0-  | -100) 82.22           |     |
| Getting credit (rank)   | 29                    |     |
| DTF score for getting credit (0–100)  | 75.00                 |     |
| Strength of legal rights index (0–12)<br>Depth of credit information index (0–8)    | /                     |     |
| Credit bureau coverage (% of adults)  | 100.0                 |     |
| Credit registry coverage (% of adults)  | 0.0                   |     |
| Protecting minority investors (rank)  | 10                    |     |
| DTF score for protecting minority investors (0-1                                    |                       |     |
| Extent of disclosure index (0–10)   | 10<br>7               |     |
| Extent of director liability index (0–10)<br>Ease of shareholder suits index (0–10) | 8                     |     |
| Extent of shareholder rights index (0–10)   | 7                     |     |
| Extent of ownership and control index $(0-10)$                                      | 5                     |     |
| Extent of corporate transparency index (0–10)                                       | 8                     |     |
| Paying taxes (rank)   | 23                    |     |
| DTF score for paying taxes (0–100)  | 86.70                 |     |
| Payments (number per year)<br>Time (hours per year)                                 | 8<br>110              |     |
| Total tax and contribution rate (% of profit)                                       | 30.7                  |     |
| Postfiling index (0–100)  | 71.00                 |     |
|   |                       |     |
|   |                       |     |
|   |                       |     |
|   |                       |     |
| OECD high income  |                       |     |
| Overall distance to frontier (DTF) score (0-  | -100) 82.54           |     |
| Getting credit (rank)   | 2                     |     |
| DTF score for getting credit (0–100)<br>Strength of legal rights index (0–12)       | 95.00<br>11           |     |
| Depth of credit information index (0–12)  | 8                     |     |
| Credit bureau coverage (% of adults)  | 100.0                 |     |
| Credit registry coverage (% of adults)  | 0.0                   |     |
| Protecting minority investors (rank)  | 42                    |     |
| DTF score for protecting minority investors (0-1                                    |                       |     |
| Extent of disclosure index (0–10)   | 7.4                   |     |
| Extent of director liability index (0–10)<br>Ease of shareholder suits index (0–10) | 8.6<br>9              |     |
| Extent of shareholder rights index (0–10)   | 4                     |     |
| Extent of ownership and control index (0–10)  | 4.4                   |     |
| Extent of corporate transparency index (0–10)                                       | 5.4                   |     |
| Paying taxes (rank)   | 36                    |     |
| DTF score for paying taxes (0–100)  | 84.13                 |     |
| Payments (number per year)  | 10.6                  |     |
| Time (hours per year)<br>Total tax and contribution rate (% of profit)              | 175<br>43.8           |     |
| Postfiling index (0–100)  | 94.04                 |     |
|   |                       |     |
|   |                       |     |
|   |                       |     |
|   |                       |     |
| Latin America & Caribbean   |                       |     |
| Overall distance to frontier (DTF) score (0-  | -100) 61.99           |     |
| Getting credit (rank)   | 68                    |     |
| DTF score for getting credit (0–100)  | 60.00<br>4            |     |
| Strength of legal rights index (0–12)<br>Depth of credit information index (0–8)    | 8                     |     |
| Credit bureau coverage (% of adults)  | 100.0                 |     |
| Credit registry coverage (% of adults)  | 100.0                 |     |
| Protecting minority investors (rank)  | 132                   |     |
| DTF score for protecting minority investors (0-1                                    |                       |     |
| Extent of disclosure index (0–10)   | 3                     |     |
| Extent of director liability index (0–10)<br>Ease of shareholder suits index (0–10) | 4                     |     |
| Extent of shareholder rights index (0–10)   | 5                     |     |
| Extent of ownership and control index (0–10)  | 5                     |     |
| Extent of corporate transparency index (0–10)                                       | 1                     |     |
| Paying taxes (rank)   | 106                   |     |
| DTF score for paying taxes (0–100)  | 69.26                 |     |
| Payments (number per year)<br>Time (hours per year)                                 | 20<br>190             |     |
| Total tax and contribution rate (% of profit)                                       | 41.8                  |     |
| Postfiling index (0–100)  | 49.54                 |     |
|   |                       |     |

| naking it ea   | sier to do business X Change making it more diff                                     |                      |
|----------------|--|----------------------|
| 82.22          | GNI per capita (US\$)<br>Population  | 42,390<br>65,637,239 |
| 29             | Trading across borders (rank)  | 28                   |
| 75.00<br>7     | DTF score for trading across borders (0–100)<br>Time to export                       | 93.76                |
| 8              | Documentary compliance (hours)   | 4                    |
| 100.0<br>0.0   | Border compliance (hours)<br>Cost to export  | 24                   |
| 10             | Documentary compliance (US\$)  | 25<br>280            |
| 75.00          | Border compliance (US\$)<br>Time to import   | 200                  |
| 10<br>7        | Documentary compliance (hours)<br>Border compliance (hours)                          | 2                    |
| 8              | Cost to import   |                      |
| 7<br>5         | Documentary compliance (US\$)<br>Border compliance (US\$)                            | 0<br>0               |
| 8              | Enforcing contracts (rank)   | 31                   |
| 23             | DTF score for enforcing contracts (0–100)  | 68.69                |
| 86.70<br>8     | Time (days)<br>Cost (% of claim)   | 437<br>45.7          |
| 110            | Quality of judicial processes index (0–18)   | 15.0                 |
| 30.7<br>71.00  | Resolving insolvency (rank)  | 14                   |
|                | DTF score for resolving insolvency (0–100)   | 80.24                |
|                | Time (years)<br>Cost (% of estate)   | 1.0<br>6.0           |
|                | Recovery rate (cents on the dollar)<br>Strength of insolvency framework index (0–16) | 85.2<br>11.0         |
|                | GNI per capita (US\$)  | 56,180               |
| 82.54          | Population   | 323,127,513          |
| 2              | Trading across borders (rank)  | 36                   |
| 95.00<br>11    | DTF score for trading across borders (0–100)<br>Time to export                       | 92.01                |
| 8              | Documentary compliance (hours)   | 1.5                  |
| 100.0<br>0.0   | Border compliance (hours)<br>Cost to export  | 1.5                  |
| 40             | Documentary compliance (US\$)  | 60                   |
| 42<br>64.67    | Border compliance (US\$)<br>Time to import   | 175                  |
| 7.4<br>8.6     | Documentary compliance (hours)<br>Border compliance (hours)                          | 7.5<br>1.5           |
| 9              | Cost to import   |                      |
| 4<br>4.4       | Documentary compliance (US\$)<br>Border compliance (US\$)                            | 100<br>175           |
| 5.4            | • •  |                      |
| 36             | Enforcing contracts (rank)<br>DTF score for enforcing contracts (0–100)              | 16<br>72.61          |
| 84.13<br>10.6  | Time (days)<br>Cost (% of claim)   | 420<br>30.5          |
| 175            | Quality of judicial processes index (0–18)   | 13.8                 |
| 43.8<br>94.04  | Resolving insolvency (rank)  | 3                    |
|                | DTF score for resolving insolvency (0-100)   | 91.07                |
|                | Time (years)<br>Cost (% of estate)   | 1.0<br>10.0          |
|                | Recovery rate (cents on the dollar)<br>Strength of insolvency framework index (0–16) | 82.1<br>15.0         |
|                | GNI per capita (US\$)  | 15,230               |
| 61.99          | Population   | 3,444,006            |
| 68             | Trading across borders (rank)  | 151                  |
| 60.00<br>4     | DTF score for trading across borders (0–100)<br>Time to export                       | 56.29                |
| 8              | Documentary compliance (hours)   | 24                   |
| 100.0<br>100.0 | Border compliance (hours)<br>Cost to export  | 120                  |
|                | Documentary compliance (US\$)  | 231                  |
| 132<br>43.33   | Border compliance (US\$)<br>Time to import   | 1,095                |
| 3<br>4         | Documentary compliance (hours)<br>Border compliance (hours)                          | 72<br>6              |
| 8              | Cost to import   |                      |
| 5<br>5         | Documentary compliance (US\$)<br>Border compliance (US\$)                            | 285<br>375           |
| 1              | • • •  |                      |
| 106            | Enforcing contracts (rank)<br>DTF score for enforcing contracts (0–100)              | 112<br>54.44         |
| 69.26          | Time (days)  | 725                  |
| 20<br>190      | Cost (% of claim)<br>Quality of judicial processes index (0–18)                      | 23.2<br>7.0          |
| 41.8<br>49.54  | Resolving insolvency (rank)  | 66                   |
| -J.J4          | DTF score for resolving insolvency (0-100)   | 52.15                |
|                | Time (years)<br>Cost (% of estate)   | 1.8<br>7.0           |
|                | Recovery rate (cents on the dollar)  | 41.7                 |

Recovery rate (cents on the dollar) Strength of insolvency framework index (0–16) 41.7

9.5

✓ Reform making it easier to do business
★ Change making it more difficult to do business

|   | UZBEKISTAN<br>Ease of doing business rank (1–190)  | 74  |   | Europe & Central Asia<br>Overall distance to frontie   |
|---|--|---|---|--|
| ~ | Starting a business (rank)   | 11  |   | Getting credit (rank)  |
| Ĩ | DTF score for starting a business (0–100)  | 95.54   |   | DTF score for getting credit (   |
|   | Procedures (number)<br>Time (days)   | 3<br>5  |   | Strength of legal rights index<br>Depth of credit information in   |
|   | Cost (% of income per capita)  | 3.1   |   | Credit bureau coverage (% o  |
|   | Minimum capital (% of income per capita)   | 0.0   |   | Credit registry coverage (% o  |
| r | Dealing with construction permits (rank)<br>DTF score for dealing with construction permits (0–100)  | 135<br>61.26  | ~ | Protecting minority inves  |
|   | Procedures (number)  | 17  |   | Extent of disclosure index (0-   |
|   | Time (days)<br>Cost (% of warehouse value)   | 246<br>3.4  |   | Extent of director liability ind<br>Ease of shareholder suits inde   |
|   | Building quality control index (0-15)  | 11.0  |   | Extent of shareholder rights i   |
| ~ | Getting electricity (rank)   | 27  |   | Extent of ownership and cont<br>Extent of corporate transpare  |
|   | DTF score for getting electricity (0–100)<br>Procedures (number)   | 85.50<br>4  | ~ | Paying taxes (rank)  |
|   | Time (days)  | 88  |   | DTF score for paying taxes (0  |
|   | Cost (% of income per capita)<br>Reliability of supply and transparency of tariffs index (0–8)   | 883.1<br>8  |   | Payments (number per year)<br>Time (hours per year)  |
|   | Registering property (rank)  | 73  |   | Total tax and contribution rat<br>Postfiling index (0–100)   |
|   | DTF score for registering property (0–100)   | 66.34   |   | rostning mack (o 100)  |
|   | Procedures (number)<br>Time (davs)   | 9<br>46   |   |  |
|   | Cost (% of property value)   | 1.2   |   |  |
|   | Quality of land administration index (0–30)  | 18.5  |   | Foot Asia & Dovidia  |
|   | VANUATU<br>Ease of doing business rank (1–190)   | 90  |   | East Asia & Pacific<br>Overall distance to frontie   |
|   | Starting a business (rank)   | 128   |   | Getting credit (rank)  |
|   | DTF score for starting a business (0–100)<br>Procedures (number)   | 81.23<br>7  |   | DTF score for getting credit (<br>Strength of legal rights index   |
|   | Time (days)  | 18  |   | Depth of credit information in   |
|   | Cost (% of income per capita)<br>Minimum capital (% of income per capita)  | 44.4<br>0.0   |   | Credit bureau coverage (% o<br>Credit registry coverage (% o   |
|   | Dealing with construction permits (rank)   | 151   |   | Protecting minority inves  |
|   | DTF score for dealing with construction permits (0–100)  | 57.58   |   | DTF score for protecting mind  |
|   | Procedures (number)<br>Time (days)   | 14<br>124   |   | Extent of disclosure index (0-<br>Extent of director liability ind   |
|   | Cost (% of warehouse value)<br>Building quality control index (0–15)   | 7.8<br>5.0  |   | Ease of shareholder suits inde<br>Extent of shareholder rights i   |
|   |  |   |   | Extent of ownership and cont   |
|   | Getting electricity (rank)<br>DTF score for getting electricity (0–100)  | 86<br>72.01   |   | Extent of corporate transpare  |
|   | Procedures (number)<br>Time (days)   | 4<br>120  |   | Paying taxes (rank)<br>DTF score for paying taxes (0   |
|   | Cost (% of income per capita)  | 1,090.4   |   | Payments (number per year)   |
|   | Reliability of supply and transparency of tariffs index (0–8)  | 5   |   | Time (hours per year)<br>Total tax and contribution rat  |
|   | Registering property (rank)<br>DTF score for registering property (0–100)  | 80<br>65.63   |   | Postfiling index (0-100)   |
|   | Procedures (number)  | 4   |   |  |
|   | Time (days)<br>Cost (% of property value)  | 58<br>7.0   |   |  |
|   | Quality of land administration index (0-30)  |   |   |  |
|   |  | 18.5  |   | Latin America & Caribb   |
|   | VENEZUELA, RB  |   |   |  |
| v | Ease of doing business rank (1–190)  | 188   |   | Overall distance to frontie  |
| × | Ease of doing business rank (1–190)<br>Starting a business (rank)<br>DTF score for starting a business (0–100)   | <b>188</b><br>190<br>25.00  |   | Overall distance to frontie<br>Getting credit (rank)<br>DTF score for getting credit (f  |
| × | Ease of doing business rank (1–190) Starting a business (rank) DTF score for starting a business (0–100) Procedures (number)   | <b>188</b><br>190<br>25.00<br>20  |   | Overall distance to frontie<br>Getting credit (rank)<br>DTF score for getting credit (<br>Strength of legal rights index   |
| × | Ease of doing business rank (1–190) Starting a business (rank) DTF score for starting a business (0–100) Procedures (number) Time (days) Cost (% of income per capita)   | <b>188</b><br>190<br><b>25.00</b><br>20<br>230<br>351.6   |   | Overall distance to frontie<br>Getting credit (rank)<br>DTF score for getting credit ((<br>Strength of legal rights index<br>Depth of credit information in<br>Credit bureau coverage (% o   |
| × | Ease of doing business rank (1–190) Starting a business (rank) DTF score for starting a business (0–100) Procedures (number) Time (days) Cost (% of income per capita) Minimum capital (% of income per capita)  | <b>188</b><br>190<br><b>25.00</b><br>20<br>230<br>351.6<br>0.0  |   | Overall distance to frontie<br>Getting credit (rank)<br>DTF score for getting credit (l<br>Strength of legal rights index<br>Depth of credit information in<br>Credit bureau coverage (% o<br>Credit registry coverage (% o  |
| × | Ease of doing business rank (1–190) Starting a business (rank) DTF score for starting a business (0–100) Procedures (number) Time (days) Cost (% of income per capita) Minimum capital (% of income per capita) Dealing with construction permits (rank)   | <b>188</b><br>190<br><b>25.00</b><br>20<br>230<br>351.6   |   | Overall distance to frontie<br>Getting credit (rank)<br>DTF score for getting credit (f<br>Strength of legal rights index<br>Depth of credit information in<br>Credit bureau coverage (% o<br>Credit registry coverage (% o<br>Protecting minority inves   |
| x | Ease of doing business rank (1–190) Starting a business (rank) DTF score for starting a business (0–100) Procedures (number) Time (days) Cost (% of income per capita) Minimum capital (% of income per capita) Dealing with construction permits (rank) DTF score for dealing with construction permits (0–100) Procedures (number)   | <b>188</b><br>190<br>25.00<br>20<br>230<br>351.6<br>0.0<br>143<br>59.27<br>11   |   | Overall distance to frontie<br>Getting credit (rank)<br>DTF score for getting credit (f<br>Strength of legal rights index<br>Depth of credit information in<br>Credit bureau coverage (% o<br>Credit registry coverage (% o<br>Protecting minority inves<br>DTF score for protecting min<br>Extent of disclosure index (0-   |
| x | Ease of doing business rank (1–190) Starting a business (rank) DTF score for starting a business (0–100) Procedures (number) Time (days) Cost (% of income per capita) Minimum capital (% of income per capita) Dealing with construction permits (rank) DTF score for dealing with construction permits (0–100) Procedures (number) Time (days) Cost (% of warehouse value)   | 188<br>190<br>25.00<br>230<br>351.6<br>0.0<br>143<br>59.27<br>11<br>434<br>1.8  |   | Overall distance to frontie<br>Getting credit (rank)<br>DTF score for getting credit (f<br>Strength of legal rights index<br>Depth of credit information in<br>Credit bureau coverage (% o<br>Credit registry coverage (% o<br>Protecting minority inves<br>DTF score for protecting minor   |
| × | Ease of doing business rank (1–190) Starting a business (rank) DTF score for starting a business (0–100) Procedures (number) Time (days) Cost (% of income per capita) Minimum capital (% of income per capita) DEaling with construction permits (rank) DTF score for dealing with construction permits (0–100) Procedures (number) Time (days)   | 188<br>190<br>25.00<br>230<br>351.6<br>0.0<br>143<br>59.27<br>11<br>434   |   | Overall distance to frontie<br>Getting credit (rank)<br>DTF score for getting credit (t<br>Strength of legal rights index<br>Depth of credit information in<br>Credit bureau coverage (% o<br>Credit registry coverage (% o<br>Protecting minority inves<br>DTF score for protecting minor<br>Extent of disclosure index (O-<br>Extent of director liability ind<br>Ease of shareholder suits ind<br>Extent of shareholder suits ind   |
| × | Ease of doing business rank (1–190) Starting a business (rank) DTF score for starting a business (0–100) Procedures (number) Time (days) Cost (% of income per capita) Dealing with construction permits (rank) DTF score for dealing with construction permits (0–100) Procedures (number) Time (days) Cost (% of warehouse value) Building quality control index (0–15) Getting electricity (rank)   | 188<br>190<br>25.00<br>230<br>351.6<br>0.0<br>143<br>59.27<br>11<br>434<br>4.8<br>10.5<br>186   |   | Overall distance to frontie<br>Getting credit (rank)<br>DTF score for getting credit (<br>Strength of legal rights index<br>Depth of credit information in<br>Credit bureau coverage (% o<br>Credit registry coverage (% o<br>Protecting minority inves<br>DTF score for protecting mino<br>Extent of disclosure index (O<br>Extent of director liability ind<br>Ease of shareholder suits ind   |
| x | Ease of doing business rank (1–190) Starting a business (rank) DTF score for starting a business (0–100) Procedures (number) Time (days) Cost (% of income per capita) Minimum capital (% of income per capita) DEling with construction permits (rank) DTF score for dealing with construction permits (0–100) Procedures (number) Time (days) Cost (% of warehouse value) Building quality control index (0–15)  | 188           190           25.00           20           230           351.6           0.0           143           59.27           11           434           1.8           10.5          |   | Overall distance to frontie<br>Getting credit (rank)<br>DTF score for getting credit (<br>Strength of legal rights index<br>Depth of credit information in<br>Credit bureau coverage (% o<br>Credit registry coverage (% o<br>Protecting minority inves<br>DTF score for protecting minor<br>Extent of disclosure index (O-<br>Extent of director liability ind<br>Ease of shareholder suits ind<br>Extent of overship and con<br>Extent of ocroporate transpare   |
| × | Ease of doing business rank (1–190) Starting a business (rank) DTF score for starting a business (0–100) Procedures (number) Time (days) Cost (% of income per capita) Minimum capital (% of income per capita) DEaling with construction permits (rank) DTF score for dealing with construction permits (0–100) Procedures (number) Time (days) Cost (% of warehouse value) Building quality control index (0–15) Getting electricity (rank) DTF score for getting electricity (0–100) Procedures (number) Time (days)  | 188<br>190<br>25.00<br>20<br>230<br>351.6<br>0.0<br>143<br>59.27<br>11<br>434<br>4.8<br>10.5<br>186<br>16.85<br>6<br>208  |   | Overall distance to frontie<br>Getting credit (rank)<br>DTF score for getting credit (<br>Strength of legal rights index<br>Depth of credit information in<br>Credit bureau coverage (% o<br>Credit registry coverage (% o<br>Protecting minority inves<br>DTF score for protecting mino-<br>Extent of disclosure index (0-<br>Extent of disclosure index index<br>Extent of shareholder rights i<br>Extent of sownership and com<br>Extent of corporate transpare<br>Paying taxes (rank)<br>DTF score for paying taxes (0   |
| × | Ease of doing business rank (1–190) Starting a business (rank) DTF score for starting a business (0–100) Procedures (number) Time (days) Cost (% of income per capita) Minimum capital (% of income per capita) DEaling with construction permits (rank) DTF score for dealing with construction permits (0–100) Procedures (number) Time (days) Cost (% of warehouse value) Building quality control index (0–15) Getting electricity (rank) DTF score for getting electricity (0–100) Procedures (number)  | 188<br>190<br>25.00<br>20<br>230<br>351.6<br>0.0<br>143<br>59.27<br>11<br>1<br>434<br>1.8<br>10.5<br>186<br>16.85<br>6  |   | Overall distance to frontie<br>Getting credit (rank)<br>DTF score for getting credit (<br>Strength of legal rights index<br>Depth of credit information in<br>Credit bureau coverage (% o<br>Credit registry coverage (% o<br>Protecting minority inves<br>DTF score for protecting minor<br>Extent of disclosure index (0-<br>Extent of disclosure index (0-<br>Extent of disclosure index (0-<br>Extent of director liability ind<br>Ease of shareholder rights i<br>Extent of shareholder rights i<br>Extent of ownership and com<br>Extent of corporate transpare<br>Paying taxes (rank)<br>DTF score for paying taxes (0)<br>Payments (number per year) |
| × | Ease of doing business rank (1–190) Starting a business (rank) DTF score for starting a business (0–100) Procedures (number) Time (days) Cost (% of income per capita) Minimum capital (% of income per capita) Dealing with construction permits (rank) DTF score for dealing with construction permits (0–100) Procedures (number) Time (days) Cost (% of warehouse value) Building quality control index (0–15) Getting electricity (rank) DTF score for getting electricity (0–100) Procedures (number) Time (days) Cost (% of income per capita)  | 188<br>190<br>25.00<br>230<br>351.6<br>0.0<br>143<br>59.27<br>11<br>434<br>1.8<br>10.5<br>186<br>16.85<br>6<br>208<br>16,713.5  |   | Overall distance to frontie<br>Getting credit (rank)<br>DTF score for getting credit (<br>Strength of legal rights index<br>Depth of credit information in<br>Credit bureau coverage (% o<br>Credit registry coverage (% o<br>Protecting minority inves<br>DTF score for protecting minor<br>Extent of disclosure index (O<br>Extent of director liability ind<br>Ease of shareholder suits ind<br>Extent of shareholder rights i<br>Extent of orporate transpare<br>Extent of corporate transpare<br>Paying taxes (rank)<br>DTF score for paying taxes (0<br>Payments (number per year)   |
| × | Ease of doing business rank (1–190) Starting a business (rank) DTF score for starting a business (0–100) Procedures (number) Time (days) Cost (% of income per capita) Minimum capital (% of income per capita) Dealing with construction permits (rank) DTF score for dealing with construction permits (0–100) Procedures (number) Time (days) Cost (% of warehouse value) Building quality control index (0–15) Getting electricity (rank) DTF score for getting electricity (0–100) Procedures (number) Time (days) Cost (% of spepty and transparency of tariffs index (0–8) Registering property (rank) DTF score for registering property (0–100)   | 188<br>190<br>25.00<br>20<br>230<br>351.6<br>0.0<br>143<br>59.27<br>11<br>434<br>1.8<br>10.5<br>186<br>16.85<br>6<br>208<br>16,713.5<br>0<br>16,713.5<br>0                                |   | Overall distance to frontie<br>Getting credit (rank)<br>DTF score for getting credit (f<br>Strength of legal rights index<br>Depth of credit information in<br>Credit bureau coverage (% of<br>Credit registry coverage (% of<br>Protecting minority inves<br>DTF score for protecting minority<br>Extent of disclosure index (0-<br>Extent of director liability ind<br>Extent of ownership and cont<br>Extent of ownership and cont<br>Extent of corporate transpare<br>Paying taxes (rank)<br>DTF score for paying taxes (0)<br>Payments (number per year)<br>Total tax and contribution rat  |
| x | Ease of doing business rank (1–190) Starting a business (rank) DTF score for starting a business (0–100) Procedures (number) Time (days) Cost (% of income per capita) Minimum capital (% of income per capita) DEaling with construction permits (rank) DTF score for dealing with construction permits (0–100) Procedures (number) Time (days) Cost (% of warehouse value) Building quality control index (0–15) Getting electricity (rank) DTF score for getting electricity (0–100) Procedures (number) Time (days) Cost (% of income per capita) Reliability of supply and transparency of tariffs index (0–8) Registering property (rank) DTF score for registering property (0–100) Procedures (number) Time (days)   | 188<br>190<br>25.00<br>20<br>351.6<br>0.0<br>143<br>59.27<br>11<br>434<br>4.8<br>10.5<br>186<br>16.85<br>6 208<br>16,713.5<br>0<br>135<br>52.29<br>9 52                                   |   | Overall distance to frontie<br>Getting credit (rank)<br>DTF score for getting credit (f<br>Strength of legal rights index<br>Depth of credit information in<br>Credit bureau coverage (% of<br>Credit registry coverage (% of<br>Protecting minority inves<br>DTF score for protecting minority<br>Extent of disclosure index (0-<br>Extent of director liability ind<br>Extent of ownership and cont<br>Extent of ownership and cont<br>Extent of corporate transpare<br>Paying taxes (rank)<br>DTF score for paying taxes (0)<br>Payments (number per year)<br>Total tax and contribution rat  |
| x | Ease of doing business rank (1–190)         Starting a business (rank)         DTF score for starting a business (0–100)         Procedures (number)         Time (days)         Cost (% of income per capita)         Minimum capital (% of income per capita)         Dealing with construction permits (rank)         DTF score for dealing with construction permits (0–100)         Procedures (number)         Time (days)         Cost (% of warehouse value)         Building quality control index (0–15)         Getting electricity (rank)         DTF score for getting electricity (0–100)         Procedures (number)         Time (days)         Cost (% of income per capita)         Reliability of supply and transparency of tariffs index (0–8)         Registering property (rank)         DTF score for registering property (0–100)         Procedures (number)         Time (days)         Cost (% of income per capita)         Reliability of supply and transparency of tariffs index (0–8)         Representing property (rank)         DTF score for registering property (0–100) | 188<br>190<br>25.00<br>20<br>230<br>351.6<br>0.0<br>143<br>59.27<br>111<br>434<br>1.8<br>10.5<br>186<br>6<br>6<br>8<br>6<br>8<br>6<br>6<br>208<br>16,713.5<br>0<br>135<br>52.29<br>9<br>9 |   | Overall distance to frontie<br>Getting credit (rank)<br>DTF score for getting credit (f<br>Strength of legal rights index<br>Depth of credit information in<br>Credit bureau coverage (% of<br>Credit registry coverage (% of<br>Protecting minority inves<br>DTF score for protecting minority<br>Extent of disclosure index (0-<br>Extent of director liability ind<br>Extent of ownership and cont<br>Extent of ownership and cont<br>Extent of corporate transpare<br>Paying taxes (rank)<br>DTF score for paying taxes (0)<br>Payments (number per year)<br>Total tax and contribution rat  |

|  | in making it cas |                              |
|--|------------------|------------------------------|
| Europe & Central Asia Dverall distance to frontier (DTF) score (0–100)                   | 66.33            | GNI per c<br>Population      |
| Getting credit (rank)  | 55               | Trading ac                   |
| DTF score for getting credit (0–100)   | 65.00            | DTF score fo                 |
| trength of legal rights index (0–12)   | 6                | Time to exp                  |
| Depth of credit information index (0–8)  | 7                | Documentar                   |
| Credit bureau coverage (% of adults)   | 40.1<br>0.0      | Border comp                  |
| redit registry coverage (% of adults)  | 0.0              | Cost to expo<br>Documentar   |
| Protecting minority investors (rank)   | 62               | Border com                   |
| OTF score for protecting minority investors (0–100)                                      | 58.33            | Time to imp                  |
| xtent of disclosure index (0–10)   | 8                | Documentar                   |
| xtent of director liability index (0–10)<br>ase of shareholder suits index (0–10)        | 3<br>7           | Border comp<br>Cost to imp   |
| Extent of shareholder rights index (0–10)  | 6                | Documentar                   |
| extent of ownership and control index (0–10)   | 4                | Border com                   |
| xtent of corporate transparency index (0–10)   | 7                |                              |
| louing toxog (ronk)  | 78               | Enforcing<br>DTF score for   |
| Paying taxes (rank) OTF score for paying taxes (0–100)                                   | 74.78            | Time (days)                  |
| Payments (number per year)   | 10               | Cost (% of c                 |
| ime (hours per year)   | 181              | Quality of ju                |
| otal tax and contribution rate (% of profit)   | 38.3             |                              |
| ostfiling index (0–100)  | 48.39            | Resolving                    |
|  |                  | DTF score fo<br>Time (years) |
|  |                  | Cost (% of e                 |
|  |                  | Recovery rat                 |
|  |                  | Strength of                  |
| ast Asia & Pacific   |                  | GNI per c                    |
| Overall distance to frontier (DTF) score (0–100)   | 63.08            | Population                   |
| Getting credit (rank)  | 29               | Trading ac                   |
| OTF score for getting credit (0–100)   | 75.00            | DTF score for                |
| trength of legal rights index (0–12)   | 11               | Time to exp                  |
| Depth of credit information index (0–8)  | 4<br>9.4         | Documentar                   |
| Tredit bureau coverage (% of adults)<br>Tredit registry coverage (% of adults)           | 0.0              | Border comp<br>Cost to expo  |
|  |                  | Documentar                   |
| Protecting minority investors (rank)   | 108              | Border comp                  |
| DTF score for protecting minority investors (0–100)                                      | 50.00            | Time to imp                  |
| extent of disclosure index (0–10)<br>Extent of director liability index (0–10)           | 5<br>6           | Documentar<br>Border comp    |
| ase of shareholder suits index (0–10)  | 5                | Cost to imp                  |
| xtent of shareholder rights index (0–10)   | 8                | Documentar                   |
| xtent of ownership and control index (0–10)  | 2                | Border com                   |
| xtent of corporate transparency index (0–10)   | 4                | Enforcing                    |
| Paying taxes (rank)  | 57               | DTF score fo                 |
| DTF score for paying taxes (0–100)   | 77.85            | Time (days)                  |
| Payments (number per year)   | 31               | Cost (% of o                 |
| ime (hours per year)<br>otal tax and contribution rate (% of profit)                     | 120<br>8.5       | Quality of ju                |
| Postfiling index (0–100)   | 69.04            | Resolving                    |
| •  |                  | DTF score for                |
|  |                  | Time (years)                 |
|  |                  | Cost (% of e<br>Recovery rat |
|  |                  | Strength of i                |
| atin America & Caribbean   |                  | GNI per c                    |
| Overall distance to frontier (DTF) score (0–100)   | 30.87            | Population                   |
| Getting credit (rank)  | 122              | Trading ac                   |
| DTF score for getting credit (0–100)   | 40.00            | DTF score for                |
| itrength of legal rights index (0–12)  | 1<br>7           | Time to exp                  |
| Depth of credit information index (0—8)<br>Credit bureau coverage (% of adults)          | 27.4             | Documentar<br>Border comp    |
| Credit registry coverage (% of adults)   | 0.0              | Cost to expo                 |
|  |                  | Documentar                   |
| Protecting minority investors (rank)   | 177              | Border comp                  |
| DTF score for protecting minority investors (0–100)<br>Extent of disclosure index (0–10) | 26.67<br>3       | Time to imp<br>Documentar    |
| Extent of director liability index (0–10)  | 2                | Border com                   |
| ase of shareholder suits index (0–10)  | 3                | Cost to imp                  |
| xtent of shareholder rights index (0–10)   | 2                | Documentar                   |
| Extent of ownership and control index (0–10)   | 3                | Border com                   |
| xtent of corporate transparency index (0–10)   | 3                | Enforcing                    |
| Paying taxes (rank)  | 189              | DTF score fo                 |
| OTF score for paying taxes (0–100)   | 15.18            | Time (days)                  |
| Payments (number per year)   | 70               | Cost (% of o                 |
| ime (hours per year)<br>otal tax and contribution rate (% of profit)                     | 792<br>65.0      | Quality of ju                |
| ostfiling index (0–100)  | 19.72            | Resolving                    |
| v · ·  |                  | DTF score fo                 |
|  |                  | Time (years)<br>Cost (% of e |
|  |                  |                              |

| ier to do business                      | ✗ Change making it more diff                  | ficult to do business |
|---|---|-----------------------|
| GNI per capita<br>Population            | a (US\$)                                      | 2,220<br>31,848,200   |
| Trading across                          |   |                       |
| DTF score for trac                      | ling across borders (0–100)                   | 168<br>44.31          |
| Time to export<br>Documentary com       |   | 174                   |
| Border complianc<br>Cost to export      | e (hours)                                     | 112                   |
| Documentary con                         |   | 292                   |
| Border complianc<br>Time to import      | e (US\$)                                      | 278                   |
| Documentary con<br>Border compliance    |   | 174<br>111            |
| Cost to import                          | . ,   |                       |
| Documentary con<br>Border complianc     |   | 292<br>278            |
| Enforcing contr                         | racts (rank)                                  | 39                    |
| DTF score for enfo                      | orcing contracts (0–100)                      | 67.26                 |
| Time (days)<br>Cost (% of claim)        |   | 225<br>20.5           |
| Quality of judicial                     | processes index (0–18)                        | 6.0                   |
| Resolving insol                         |   | 87                    |
| Time (years)                            | olving insolvency (0–100)                     | 45.00<br>2.0          |
| Cost (% of estate<br>Recovery rate (cer |   | 10.0<br>37.2          |
|   | rency framework index (0–16)                  | 8.0                   |
| GNI per capita                          | a (US\$)                                      | 2,815                 |
| Population                              |   | 270,402               |
| Trading across<br>DTF score for trac    | borders (rank)<br>ling across borders (0–100) | 143<br>59.13          |
| Time to export<br>Documentary com       | poliance (bours)                              | 72                    |
| Border compliance                       |   | 38                    |
| Cost to export<br>Documentary com       | npliance (US\$)                               | 190                   |
| Border compliance<br>Time to import     |   | 709                   |
| Documentary con                         |   | 48                    |
| Border complianc<br>Cost to import      | e (hours)                                     | 126                   |
| Documentary con<br>Border complianc     |   | 183<br>681            |
| Enforcing contr                         |   | 135                   |
| DTF score for enfo                      | orcing contracts (0–100)                      | 49.27                 |
| Time (days)<br>Cost (% of claim)        | 1   | 430<br>56.0           |
| Quality of judicial                     | processes index (0-18)                        | 6.5                   |
| Resolving insol                         | vency (rank)<br>olving insolvency (0–100)     | 96<br>43.04           |
| Time (years)                            |   | 2.6                   |
| Cost (% of estate<br>Recovery rate (cer |   | 38.0<br>45.1          |
|   | ency framework index (0–16)                   | 6.0                   |
| GNI per capita<br>Population            | a (US\$)                                      | 9,258<br>31,568,179   |
| Trading across                          | borders (rank)                                | 187                   |
|   | ling across borders (0–100)                   | 7.93                  |
| Documentary con                         |   | 528                   |
| Border complianc<br>Cost to export      | e (hours)                                     | 288                   |
| Documentary con<br>Border compliance    |   | 375<br>1,250          |
| Time to import                          |   |                       |
| Documentary con<br>Border complianc     |   | 1,090<br>240          |
| Cost to import                          |   |                       |
| Documentary con<br>Border complianc     |   | 400<br>1,500          |
| Enforcing contr                         | racts (rank)                                  | 147                   |
| DTF score for enfo                      | orcing contracts (0–100)                      | 46.89<br>720          |
| Time (days)<br>Cost (% of claim)        |   | 43.7                  |
| Quality of judicial                     | processes index (0–18)                        | 7.0                   |
| Resolving insol                         |   | 165                   |
| Time (years)                            | blving insolvency (0–100)                     | 18.66<br>4.0          |
| Cost (% of estate<br>Recovery rate (cer |   | 38.0<br>5.6           |
|   | rency framework index (0–16)                  | 5.0                   |
|   |   |                       |

| ase of doing business rank (1–190)   | 68  | East Asia & Pacific<br>Overall distance to frontier (DTF) score (0–100)   | 67.93   | GNI per capita (US\$)<br>Population  | 2,0<br>92,701,1  |
|--|---|---|---|--|--|
| tarting a business (rank)  | 123   | <ul> <li>Getting credit (rank)</li> </ul>   | 29  | <ul> <li>Trading across borders (rank)</li> </ul>  |  |
| DTF score for starting a business (0–100)  | 82.02   | DTF score for getting credit (0–100)  | 75.00   | DTF score for trading across borders (0–100)   | 70   |
| rocedures (number)   | 9   | Strength of legal rights index (0–12)   | 8   | Time to export   |  |
| ime (days)   | 22  | Depth of credit information index (0-8)   | 7   | Documentary compliance (hours)   |  |
| ost (% of income per capita)<br>Ainimum capital (% of income per capita)   | 6.5<br>0.0  | Credit bureau coverage (% of adults)<br>Credit registry coverage (% of adults)  | 19.7<br>51.0  | Border compliance (hours)<br>Cost to export  |  |
| ininium capital (70 of income per capita)  | 0.0   | credit registry coverage ( /o or addits)  | 51.0  | Documentary compliance (US\$)  |  |
| ealing with construction permits (rank)  | 20  | Protecting minority investors (rank)  | 81  | Border compliance (US\$)   |  |
| TF score for dealing with construction permits (0-100)   | 79.03   | DTF score for protecting minority investors (0-100)   | 55.00   | Time to import   |  |
| rocedures (number)   | 10  | Extent of disclosure index (0–10)   | 7   | Documentary compliance (hours)   |  |
| ime (days)   | 166   | Extent of director liability index (0–10)   | 4   | Border compliance (hours)  |  |
| ost (% of warehouse value)<br>uilding quality control index (0–15)   | 0.7<br>12.0   | Ease of shareholder suits index (0–10)<br>Extent of shareholder rights index (0–10)   | 2<br>7  | Cost to import<br>Documentary compliance (US\$)  |  |
| unuing quality control index (0–15)  | 12.0  | Extent of ownership and control index (0–10)  | 6   | Border compliance (US\$)   |  |
| Getting electricity (rank)   | 64  | Extent of corporate transparency index (0–10)   | 7   | border compliance (05\$)   |  |
| TF score for getting electricity (0-100)   | 78.69   |   |   | <ul> <li>Enforcing contracts (rank)</li> </ul>   |  |
| rocedures (number)   | 5   | <ul> <li>Paying taxes (rank)</li> </ul>   | 86  | DTF score for enforcing contracts (0–100)  | 60   |
| ime (days)   | 46  | DTF score for paying taxes (0–100)  | 72.77   | Time (days)  |  |
| ost (% of income per capita)   | 1,191.8   | Payments (number per year)  | 14  | Cost (% of claim)  | 1  |
| eliability of supply and transparency of tariffs index (0-8)   | ) 6   | Time (hours per year)<br>Total tax and contribution rate (% of profit)  | 498<br>38.1   | Quality of judicial processes index (0–18)   |  |
| egistering property (rank)   | 63  | Postfiling index (0–100)  | 95.71   | Resolving insolvency (rank)  |  |
| TF score for registering property (0–100)  | 70.61   |   | 55.71   | DTF score for resolving insolvency (0–100)   | 35   |
| rocedures (number)   | 5   |   |   | Time (years)   | J.   |
| me (days)  | 57.5  |   |   | Cost (% of estate)   |  |
| ost (% of property value)  | 0.6   |   |   | Recovery rate (cents on the dollar)  | 2  |
| uality of land administration index (0–30)   | 14.0  |   |   | Strength of insolvency framework index (0–16)  |  |
| VEST BANK AND GAZA   |   | Middle East & North Africa  |   | GNI per capita (US\$)  | 3,   |
| ase of doing business rank (1–190)   | 114   | Overall distance to frontier (DTF) score (0–100)  | 58.68   | Population   | 4,551,   |
| tarting a business (rank)  |   | <ul> <li>Getting credit (rank)</li> </ul>   | 20  | Trading across borders (rank)  |  |
| TF score for starting a business (0–100)   | 69.59   | DTF score for getting credit (0–100)  | 80.00   | DTF score for trading across borders (0-100)   | 8  |
| rocedures (number)   | 10.5  | Strength of legal rights index (0–12)   | 8   | Time to export   |  |
| me (days)  | 43.5  | Depth of credit information index (0–8)   | 8   | Documentary compliance (hours)   |  |
| ost (% of income per capita)   | 45.1<br>0.0   | Credit bureau coverage (% of adults)  | 0.0   | Border compliance (hours)  |  |
| linimum capital (% of income per capita)   | 0.0   | Credit registry coverage (% of adults)  | 19.0  | Cost to export<br>Documentary compliance (US\$)  |  |
| ealing with construction permits (rank)  | 154   | Protecting minority investors (rank)  | 160   | Border compliance (US\$)   |  |
| TF score for dealing with construction permits (0–100)   |   | DTF score for protecting minority investors (0–100)   | 38.33   | Time to import   |  |
| rocedures (number)   | 20  | Extent of disclosure index (0–10)   | 6   | Documentary compliance (hours)   |  |
| ime (days)   | 108   | Extent of director liability index (0–10)   | 5   | Border compliance (hours)  |  |
| ost (% of warehouse value)   | 13.9  | Ease of shareholder suits index (0–10)  | 6   | Cost to import   |  |
| uilding quality control index (0–15)   | 12.0  | Extent of shareholder rights index (0–10)   | 2   | Documentary compliance (US\$)  |  |
| etting electricity (rank)  | 87  | Extent of ownership and control index (0–10)<br>Extent of corporate transparency index (0–10)   | 1<br>3  | Border compliance (US\$)   |  |
| TF score for getting electricity (0–100)   | 71.46   | Extent of corporate transparency index (o 10)   | 5   | Enforcing contracts (rank)   |  |
| rocedures (number)   | 5   | Paying taxes (rank)   | 109   | DTF score for enforcing contracts (0–100)  | 5.   |
| ime (days)   | 47  | DTF score for paying taxes (0-100)  | 68.84   | Time (days)  |  |
| ost (% of income per capita)   | 1,475.3   | Payments (number per year)  | 28  | Cost (% of claim)  |  |
| eliability of supply and transparency of tariffs index (0-8)   | ) 4   | Time (hours per year)   | 162   | Quality of judicial processes index (0–18)   |  |
| egistering property (rank)   | 94  | Total tax and contribution rate (% of profit)   | 15.3  | Bacalying incoluoney (rank)  |  |
| TF score for registering property (0–100)  | 62.71   | Postfiling index (0–100)  | 34.47   | Resolving insolvency (rank)<br>DTF score for resolving insolvency (0–100)  |  |
|  | 7   |   |   | Time (years)   | no pra   |
| rocedures (number)   | 51  |   |   | Cost (% of estate)   |  |
| rocedures (number)<br>ime (davs)   |   |   |   |  | 10 DIA   |
| ime (days)   | 3.0   |   |   | Recovery rate (cents on the dollar)  | no pra   |
|  |   |   |   |  | no pra   |
| me (days)<br>ost (% of property value)<br>uality of land administration index (0–30)   | 3.0   | Middle East & North Africa  |   | Recovery rate (cents on the dollar)<br>Strength of insolvency framework index (0–16)   |  |
| me (days)<br>sst (% of property value)<br>uality of land administration index (0–30)<br><b>(EMEN, REP.</b>   | 3.0   | Middle East & North Africa<br>Overall distance to frontier (DTF) score (0–100)  | 33.00   | Recovery rate (cents on the dollar)  | 1,   |
| me (days)<br>st (% of property value)<br>uality of land administration index (0–30)<br>EMEN, REP.<br>ase of doing business rank (1–190)  | 3.0<br>13.5   | Overall distance to frontier (DTF) score (0–100)<br>Getting credit (rank)   | 186   | Recovery rate (cents on the dollar)<br>Strength of insolvency framework index (0–16)<br>GNI per capita (US\$)  | 1,<br>27,584,  |
| ne (days)<br>st (% of property value)<br>uality of land administration index (0–30)<br><b>EMEN, REP.</b><br>see of doing business rank (1–190)<br><b>Exarting a business</b> (rank)<br>IF score for starting a business (0–100)  | 3.0<br>13.5<br><b>186</b><br>163<br>72.68   | Overall distance to frontier (DTF) score (0–100)<br>Getting credit (rank)<br>DTF score for getting credit (0–100)   | 186<br>0.00   | Recovery rate (cents on the dollar)<br>Strength of insolvency framework index (0–16)<br>GNI per capita (US\$)<br>Population<br>Trading across borders (rank)<br>DTF score for trading across borders (0–100)   | 1,<br>27,584,  |
| ne (days)<br>st (% of property value)<br>uality of land administration index (0–30)<br>EMEN, REP.<br>see of doing business rank (1–190)<br>warting a business (rank)<br>(F score for starting a business (0–100)<br>ocedures (number)  | 3.0<br>13.5<br><b>186</b><br>163<br>72.68<br>6.5  | Overall distance to frontier (DTF) score (0–100)           Getting credit (rank)           DTF score for getting credit (0–100)           Strength of legal rights index (0–12)   | 186<br>0.00<br>0  | Recovery rate (cents on the dollar)<br>Strength of insolvency framework index (0–16)<br>GNI per capita (US\$)<br>Population<br>Trading across borders (rank)<br>DTF score for trading across borders (0–100)<br>Time to export   | 1,<br>27,584,  |
| me (days)<br>st (% of property value)<br>uality of land administration index (0–30)<br><b>EMEN, REP.</b><br>ase of doing business rank (1–190)<br>warting a business (rank)<br>IF score for starting a business (0–100)<br>occedures (number)<br>me (days)   | 3.0<br>13.5<br><b>186</b><br>163<br>72.68<br>6.5<br>40.5  | Overall distance to frontier (DTF) score (0–100)           Getting credit (rank)           DTF score for getting credit (0–100)           Strength of legal rights index (0–12)           Depth of credit information index (0–8)   | 186<br>0.00<br>0<br>0   | Recovery rate (cents on the dollar)<br>Strength of insolvency framework index (0–16)<br>GNI per capita (USS)<br>Population<br>Trading across borders (rank)<br>DTF score for trading across borders (0–100)<br>Time to export<br>Documentary compliance (hours)  | 1,<br>27,584,<br>no pra  |
| ne (days)<br>st (% of property value)<br>uality of land administration index (0–30)<br><b>EMEN, REP.</b><br>see of doing business rank (1–190)<br><b>Carting a business (rank)</b><br>(F score for starting a business (0–100)<br>ocedures (number)<br>ne (days)<br>st (% of income per capita)  | 3.0<br>13.5<br><b>186</b><br>163<br>72.68<br>6.5<br>40.5<br>73.5  | Overall distance to frontier (DTF) score (0–100)           Getting credit (rank)           DTF score for getting credit (0–100)           Strength of legal rights index (0–12)           Depth of credit information index (0–8)           Credit bureau coverage (% of adults)  | 186<br>0.00<br>0<br>0<br>0.0  | Recovery rate (cents on the dollar)<br>Strength of insolvency framework index (0–16)<br>GNI per capita (USS)<br>Population<br>Trading across borders (rank)<br>DTF score for trading across borders (0–100)<br>Time to export<br>Documentary compliance (hours)<br>Border compliance (hours)   | 1,<br>27,584,<br>no pra  |
| me (days)<br>st (% of property value)<br>uality of land administration index (0–30)<br>(EMEN, REP.<br>ase of doing business rank (1–190)<br>tarting a business (rank)<br>IF score for starting a business (0–100)<br>occedures (number)<br>me (days)<br>st (% of income per capita)  | 3.0<br>13.5<br><b>186</b><br>163<br>72.68<br>6.5<br>40.5  | Overall distance to frontier (DTF) score (0–100)           Getting credit (rank)           DTF score for getting credit (0–100)           Strength of legal rights index (0–12)           Depth of credit information index (0–8)   | 186<br>0.00<br>0<br>0   | Recovery rate (cents on the dollar)<br>Strength of insolvency framework index (0–16)<br>GNI per capita (US\$)<br>Population<br>Trading across borders (rank)<br>DTF score for trading across borders (0–100)<br><i>Time to export</i><br>Documentary compliance (hours)<br>Border compliance (hours)<br>Cost to export   | 1,<br>27,584,<br>no pra  |
| me (days)<br>st (% of property value)<br>uality of land administration index (0–30)<br><b>EMEN, REP.</b><br>ase of doing business rank (1–190)<br>tarting a business (rank)<br>IF score for starting a business (0–100)<br>ocedures (number)<br>me (days)<br>st (% of income per capita)<br>inimum capital (% of income per capita)  | 3.0<br>13.5<br><b>186</b><br>163<br>72.68<br>6.5<br>40.5<br>73.5  | Overall distance to frontier (DTF) score (0–100)           Getting credit (rank)           DTF score for getting credit (0–100)           Strength of legal rights index (0–12)           Depth of credit information index (0–8)           Credit bureau coverage (% of adults)  | 186<br>0.00<br>0<br>0<br>0.0  | Recovery rate (cents on the dollar)<br>Strength of insolvency framework index (0–16)<br>GNI per capita (USS)<br>Population<br>Trading across borders (rank)<br>DTF score for trading across borders (0–100)<br>Time to export<br>Documentary compliance (hours)<br>Border compliance (hours)   | 1,<br>27,584,<br>no pra<br>no pra  |
| me (days)<br>st (% of property value)<br>uality of land administration index (0–30)<br><b>TEMEN, REP.</b><br>ase of doing business rank (1–190)<br>tarting a business (rank)<br>TF score for starting a business (0–100)<br>rocedures (number)<br>me (days)<br>st (% of income per capita)<br>inimum capital (% of income per capita)<br>ealing with construction permits (rank)<br>TF score for dealing with construction permits (0–100)   | 3.0<br>13.5<br><b>186</b><br>163<br>72.68<br>6.5<br>40.5<br>73.5<br>0.0<br>186<br>0.00  | Overall distance to frontier (DTF) score (0–100)           Getting credit (rank)           DTF score for getting credit (0–100)           Strength of legal rights index (0–12)           Depth of credit information index (0–8)           Credit bureau coverage (% of adults)           Credit registry coverage (% of adults)           Protecting minority investors (rank)           DTF score for protecting minority investors (0–100)  | 186<br>0.00<br>0<br>0.0<br>1.3<br>132<br>43.33  | Recovery rate (cents on the dollar)<br>Strength of insolvency framework index (0–16)<br>GNI per capita (US\$)<br>Population<br>Trading across borders (rank)<br>DIT score for trading across borders (0–100)<br><i>Time to export</i><br>Documentary compliance (hours)<br>Border compliance (hours)<br>Cost to export<br>Documentary compliance (US\$)<br>Border compliance (US\$)<br>Border compliance (US\$)<br>Time to import  | 1,<br>27,584,<br>no pra<br>no pra  |
| me (days)<br>ost (% of property value)<br>uality of land administration index (0–30)<br>(EMIEN, REP.<br>ase of doing business rank (1–190)<br>tarting a business (rank)<br>TF score for starting a business (0–100)<br>rocedures (number)<br>me (days)<br>ost (% of income per capita)<br>linimum capital (% of income per capita)<br>ealing with construction permits (rank)<br>TF score for dealing with construction permits (0–100)<br>rocedures (number)  | 3.0<br>13.5<br><b>186</b><br>163<br>72.68<br>6.5<br>40.5<br>73.5<br>0.0<br>186<br>0.00<br>no practice   | Overall distance to frontier (DTF) score (0–100)           Getting credit (rank)           DTF score for getting credit (0–100)           Strength of legal rights index (0–12)           Depth of credit information index (0–8)           Credit bureau coverage (% of adults)           Credit registry coverage (% of adults)           Protecting minority investors (rank)           DTF score for protecting minority investors (0–100)           Extent of disclosure index (0–10)  | 186<br>0.00<br>0<br>0.0<br>1.3<br>132<br>43.33<br>6   | Recovery rate (cents on the dollar)<br>Strength of insolvency framework index (0–16)<br>GNI per capita (US\$)<br>Population<br>Trading across borders (rank)<br>DTF score for trading across borders (0–100)<br>Time to export<br>Documentary compliance (hours)<br>Border compliance (hours)<br>Cost to export<br>Documentary compliance (US\$)<br>Border compliance (US\$)<br>Border compliance (US\$)<br>Time to import<br>Documentary compliance (hours)   | 1,<br>27,584,<br>no pra<br>no pra<br>no pra<br>no pra<br>no pra  |
| me (days)<br>sst (% of property value)<br>uality of land administration index (0–30)<br><b>'EMEN, REP.</b><br>ase of doing business rank (1–190)<br><b>tarting a business</b> (rank)<br>TF score for starting a business (0–100)<br>occedures (number)<br>me (days)<br>ost (% of income per capita)<br>inimum capital (% of income per capita)<br><b>ealing with construction permits</b> (rank)<br>TF score for dealing with construction permits (0–100)<br>rocedures (number)<br>me (days)  | 3.0<br>13.5<br><b>186</b><br>163<br>72.68<br>6.5<br>40.5<br>73.5<br>0.0<br>186<br>0.00<br>no practice<br>no practice  | Overall distance to frontier (DTF) score (0–100)           Getting credit (rank)           DTF score for getting credit (0–100)           Strength of legal rights index (0–12)           Depth of credit information index (0–8)           Credit bureau coverage (% of adults)           Credit registry coverage (% of adults)           Protecting minority investors (rank)           DTF score for protecting minority investors (0–100)           Extent of disclosure index (0–10)           Extent of director liability index (0–10)  | 186<br>0.00<br>0<br>0.0<br>1.3<br>132<br>43.33<br>6<br>4  | Recovery rate (cents on the dollar)<br>Strength of insolvency framework index (0–16)<br>GNI per capita (USS)<br>Population<br>Trading across borders (rank)<br>DTF score for trading across borders (0–100)<br>Time to export<br>Documentary compliance (hours)<br>Border compliance (hours)<br>Cost to export<br>Documentary compliance (USS)<br>Border compliance (USS)<br>Time to import<br>Documentary compliance (hours)<br>Border compliance (hours)<br>Border compliance (hours)  | 1,<br>27,584,<br>no pra<br>no pra<br>no pra<br>no pra<br>no pra  |
| me (days)<br>st (% of property value)<br>uality of land administration index (0–30)<br><b>TEMEN, REP.</b><br>ase of doing business rank (1–190)<br>tatring a business (rank)<br>TF score for starting a business (0–100)<br>occedures (number)<br>me (days)<br>st (% of income per capita)<br>linimum capital (% of income per capita)<br>ealing with construction permits (rank)<br>TF score for dealing with construction permits (0–100)<br>occedures (number)<br>me (days)<br>st (% of warehouse value)  | 3.0<br>13.5<br><b>186</b><br>163<br>72.68<br>6.5<br>40.5<br>73.5<br>0.0<br>186<br>0.00<br>no practice<br>no practice  | Overall distance to frontier (DTF) score (0–100)           Getting credit (rank)           DTF score for getting credit (0–100)           Strength of legal rights index (0–12)           Depth of credit information index (0–8)           Credit bureau coverage (% of adults)           Credit registry coverage (% of adults)           Protecting minority investors (rank)           DTF score for protecting minority investors (0–100)           Extent of disclosure index (0–10)           Ease of shareholder suits index (0–10)   | 186<br>0.00<br>0<br>0.0<br>1.3<br>132<br>43.33<br>6<br>4<br>3   | Recovery rate (cents on the dollar)<br>Strength of insolvency framework index (0–16)<br>GNI per capita (US\$)<br>Population<br>Trading across borders (rank)<br>DTF score for trading across borders (0–100)<br>Time to export<br>Documentary compliance (hours)<br>Border compliance (hours)<br>Cost to export<br>Documentary compliance (US\$)<br>Border compliance (US\$)<br>Border compliance (US\$)<br>Time to import<br>Documentary compliance (hours)<br>Border compliance (hours)<br>Border compliance (hours)<br>Border compliance (hours)<br>Border compliance (hours)<br>Border compliance (hours)<br>Border compliance (hours)   | 1,<br>27,584,<br>no pra<br>no pra<br>no pra<br>no pra  |
| me (days)<br>st (% of property value)<br>uality of land administration index (0–30)<br><b>EMEN, REP.</b><br>ase of doing business rank (1–190)<br>tarting a business (rank)<br>IF score for starting a business (0–100)<br>occdures (number)<br>me (days)<br>st (% of income per capita)<br>inimum capital (% of income per capita)<br>ealing with construction permits (rank)<br>IF score for dealing with construction permits (0–100)<br>occdures (number)<br>me (days)<br>st (% of warehouse value)  | 3.0<br>13.5<br><b>186</b><br>163<br>72.68<br>6.5<br>40.5<br>73.5<br>0.0<br>186<br>0.00<br>no practice<br>no practice  | Overall distance to frontier (DTF) score (0–100)           Getting credit (rank)           DTF score for getting credit (0–100)           Strength of legal rights index (0–12)           Depth of credit information index (0–8)           Credit bureau coverage (% of adults)           Credit registry coverage (% of adults)           Protecting minority investors (rank)           DTF score for protecting minority investors (0–100)           Extent of disclosure index (0–10)           Extent of director liability index (0–10)  | 186<br>0.00<br>0<br>0.0<br>1.3<br>132<br>43.33<br>6<br>4  | Recovery rate (cents on the dollar)<br>Strength of insolvency framework index (0–16)<br>GNI per capita (US\$)<br>Population<br>Trading across borders (rank)<br>DTF score for trading across borders (0–100)<br>Time to export<br>Documentary compliance (hours)<br>Border compliance (hours)<br>Cost to export<br>Documentary compliance (US\$)<br>Border compliance (US\$)<br>Border compliance (hours)<br>Border compliance (hours)<br>Cost to import<br>Documentary compliance (US\$)  | 1,<br>27,584,<br>no pra-<br>no pra-<br>no pra-<br>no pra-<br>no pra-<br>no pra-<br>no pra-<br>no pra-<br>no pra-   |
| me (days)<br>sst (% of property value)<br>uality of land administration index (0–30)<br><b>(EMEN, REP.)</b><br><b>ase of doing business rank (1–190)</b><br><b>tarting a business rank (0–100)</b><br>(TF score for starting a business (0–100)<br>orcedures (number)<br>me (days)<br>st (% of income per capita)<br>linimum capital (% of income per capita)<br><b>ealing with construction permits</b> (rank)<br>TF score for dealing with construction permits (0–100)<br>orcedures (number)<br>me (days)<br>st (% of warehouse value)<br>uilding quality control index (0–15)<br><b>etting electricity</b> (rank)  | 3.0<br>13.5<br><b>186</b><br>163<br>72.68<br>6.5<br>40.5<br>73.5<br>0.0<br>186<br>0.00<br>no practice<br>no practice<br>no practice<br>no practice  | Overall distance to frontier (DTF) score (0–100)           Getting credit (rank)           DTF score for getting credit (0–100)           Strength of legal rights index (0–12)           Depth of credit information index (0–8)           Credit bureau coverage (% of adults)           Credit registry coverage (% of adults)           Protecting minority investors (rank)           DTF score for protecting minority investors (0–10)           Extent of disclosure index (0–10)           Extent of director liability index (0–10)           Extent of shareholder suits index (0–10)           Extent of shareholder suits index (0–10)           Extent of shareholder rights index (0–10)   | 186<br>0.00<br>0<br>0.0<br>1.3<br>132<br>43.33<br>6<br>4<br>3<br>5  | Recovery rate (cents on the dollar)<br>Strength of insolvency framework index (0–16)<br>GNI per capita (US\$)<br>Population<br>Trading across borders (rank)<br>DTF score for trading across borders (0–100)<br>Time to export<br>Documentary compliance (hours)<br>Border compliance (hours)<br>Border compliance (US\$)<br>Border compliance (hours)<br>Border compliance (lUS\$)<br>Border compliance (US\$)<br>Border compliance (US\$)  | 1,<br>27,584,<br>no pra<br>no pra<br>no pra<br>no pra<br>no pra<br>no pra<br>no pra<br>no pra  |
| me (days)<br>ost (% of property value)<br>uality of land administration index (0–30)<br><b>(EMEN, REP.)</b><br><b>ase of doing business rank (1–190)</b><br><b>tarting a business (rank)</b><br><b>TF score for starting a business (0–100)</b><br>rocedures (number)<br>me (days)<br>ost (% of income per capita)<br>linimum capital (% of income per capita)<br><b>ealing with construction permits (rank)</b><br><b>TF score for dealing with construction permits (0–100)</b><br>rocedures (number)<br>me (days)<br>ost (% of warehouse value)<br>uilding quality control index (0–15)<br><b>etting electricity (rank)</b><br><b>TF score for getting electricity (0–100)</b>  | 3.0<br>13.5<br>186<br>163<br>72.68<br>6.5<br>40.5<br>73.5<br>0.0<br>186<br>0.00<br>no practice<br>no practice<br>no practice<br>no practice<br>no practice<br>no practice   | Overall distance to frontier (DTF) score (0–100)         Getting credit (rank)         DTF score for getting credit (0–100)         Strength of legal rights index (0–12)         Depth of credit information index (0–8)         Credit bureau coverage (% of adults)         Credit toureau coverage (% of adults)         Credit toureau coverage (% of adults)         Protecting minority investors (rank)         DTF score for protecting minority investors (0–100)         Extent of disclosure index (0–10)         Extent of director liability index (0–10)         Extent of shareholder suits index (0–10)         Extent of shareholder suits index (0–10)         Extent of ownership and control index (0–10)         Extent of corporate transparency index (0–10)  | 186<br>0.00<br>0<br>0.0<br>1.3<br>132<br>43.33<br>6<br>4<br>3<br>5<br>4<br>4<br>4   | Recovery rate (cents on the dollar)<br>Strength of insolvency framework index (0–16)<br>GNU per capita (US\$)<br>Population<br>Trading across borders (rank)<br>DTF score for trading across borders (0–100)<br>Time to export<br>Documentary compliance (hours)<br>Border compliance (hours)<br>Cost to export<br>Documentary compliance (US\$)<br>Border compliance (US\$)<br>Time to import<br>Documentary compliance (hours)<br>Border compliance (hours)<br>Border compliance (hours)<br>Border compliance (hours)<br>Border compliance (US\$)<br>Border compliance (US\$)  | 1,<br>27,584,<br>no pra<br>no pra<br>no pra<br>no pra<br>no pra<br>no pra<br>no pra<br>no pra  |
| ime (days)<br>ost (% of property value)<br>uality of land administration index (0–30)<br><b>fentEN, REP.</b><br><b>ase of doing business rank (1–190)</b><br><b>tarting a business</b> (rank)<br><b>TF score for starting a business (0–100)</b><br>rocedures (number)<br>ime (days)<br>ost (% of income per capita)<br>tinimum capital (% of income per capita)<br><b>realing with construction permits (rank)</b><br><b>TF score for dealing with construction permits (0–100)</b><br>rocedures (number)<br>ime (days)<br>ost (% of warehouse value)<br>uilding quality control index (0–15)<br><b>ietting electricity (rank)</b><br><b>TF score for getting electricity (0–100)</b><br>rocedures (number)   | 3.0<br>13.5<br>186<br>163<br>72.68<br>6.5<br>40.5<br>73.5<br>0.0<br>186<br>0.00<br>no practice<br>no practice<br>no practice<br>no practice<br>no practice<br>no practice<br>no practice<br>no practice<br>no practice  | Overall distance to frontier (DTF) score (0–100)         Getting credit (rank)         DTF score for getting credit (0–100)         Strength of legal rights index (0–12)         Depth of credit information index (0–8)         Credit bureau coverage (% of adults)         Credit registry coverage (% of adults)         Protecting minority investors (rank)         DTF score for protecting minority investors (0–100)         Extent of disclosure index (0–10)         Extent of disclosure index (0–10)         Extent of shareholder rights index (0–10)         Extent of shareholder rights index (0–10)         Extent of shareholder sights index (0–10)         Extent of ownership and control index (0–10)         Extent of ownership and control index (0–10)         Extent of ownership and control index (0–10)         Extent of stareholder suits index (0–10)         Extent of stareholder suits index (0–10)         Extent of ownership and control index (0–10)         Extent of corporate transparency index (0–10)         Extent of corporate transparency index (0–10)         Extent of stareholder suits index (0–10) | 186<br>0.00<br>0<br>0.00<br>1.3<br>132<br>43.33<br>6<br>4<br>3<br>5<br>4<br>4<br>4<br>80  | Recovery rate (cents on the dollar)<br>Strength of insolvency framework index (0–16)<br>GNI per capita (US\$)<br>Population<br>Trading across borders (rank)<br>DTF score for trading across borders (0–100)<br>Time to export<br>Documentary compliance (hours)<br>Border compliance (hours)<br>Cost to export<br>Documentary compliance (US\$)<br>Border compliance (hours)<br>Border compliance (US\$)<br>Border compliance (US\$)   | 1,<br>27,584,<br>no pra<br>no pra<br>no pra<br>no pra<br>no pra<br>no pra<br>no pra<br>no pra<br>no pra  |
| ime (days)<br>ost (% of property value)<br>uality of land administration index (0–30)<br>(EMEN, REP.<br>ase of doing business rank (1–190)<br>tarting a business (rank)<br>TF score for starting a business (0–100)<br>rocedures (number)<br>ime (days)<br>ost (% of income per capita)<br>tinimum capital (% of income per capita)<br>tinimum (apita)<br>tinimum capital (% of income per capita)<br>tinimum capita | 3.0<br>13.5<br><b>186</b><br>163<br>72.68<br>6.5<br>40.5<br>73.5<br>0.0<br>186<br>0.00<br>no practice<br>no practice<br>no practice<br>no practice<br>no practice<br>no practice<br>no practice   | Overall distance to frontier (DTF) score (0–100)         Getting credit (rank)         DTF score for getting credit (0–100)         Strength of legal rights index (0–12)         Depth of credit information index (0–2)         Deth of credit information index (0–8)         Credit bureau coverage (% of adults)         Credit registry coverage (% of adults)         Protecting minority investors (rank)         DTF score for protecting minority investors (0–100)         Extent of disclosure index (0–10)         Extent of director liability index (0–10)         Extent of ovenreship and control index (0–10)         Extent of comporate transparency index (0–10)         Extent of corporate transparency index (0–10)         DTF score for paying taxes (7ank)         DTF score for paying taxes (0–100)  | 186<br>0.00<br>0<br>0.0<br>1.3<br>132<br>43.33<br>6<br>4<br>3<br>5<br>4<br>4<br>3<br>5<br>4<br>4<br>4<br>3<br>5<br>7<br>4<br>1<br>80<br>74.13 | Recovery rate (cents on the dollar)<br>Strength of insolvency framework index (0–16)<br>GNI per capita (US\$)<br>Population<br>Trading across borders (rank)<br>DTF score for trading across borders (0–100)<br>Time to export<br>Documentary compliance (hours)<br>Border compliance (hours)<br>Border compliance (US\$)<br>Border compliance (hours)<br>Border compliance (hours)<br>Border compliance (hours)<br>Border compliance (hours)<br>Border compliance (hours)<br>Border compliance (hours)<br>Border compliance (luS\$)<br>Border compliance (US\$)<br>Border compli        | 1,<br>27,584,<br>no pra<br>no pra<br>no pra<br>no pra<br>no pra<br>no pra<br>no pra<br>no pra  |
| me (days)<br>ost (% of property value)<br>uality of land administration index (0–30)<br><b>(EMEN, REP.<br/>ase of doing business rank (1–190)</b><br><b>tarting a business (rank)</b><br><b>TF score for starting a business (0–100)</b><br>rocedures (number)<br>me (days)<br>ost (% of income per capita)<br>linimum capital (% of income per capita)<br><b>ealing with construction permits (rank)</b><br><b>TF score for dealing with construction permits (0–100)</b><br>rocedures (number)<br>me (days)<br>ost (% of warehouse value)<br>uilding quality control index (0–15)<br><b>etting electricity (rank)</b><br><b>TF score for getting electricity (0–100)</b><br>rocedures (number)<br>me (days)<br>ost (% of income per capita)  | 3.0<br>13.5<br>186<br>163<br>72.68<br>6.5<br>40.5<br>73.5<br>0.0<br>186<br>0.00<br>no practice<br>no practice<br>no practice<br>no practice<br>no practice<br>no practice<br>no practice<br>no practice   | Overall distance to frontier (DTF) score (0–100)         Getting credit (rank)         DTF score for getting credit (0–100)         Strength of legal rights index (0–12)         Depth of credit information index (0–8)         Credit bureau coverage (% of adults)         Credit registry coverage (% of adults)         Credit registry coverage (% of adults)         Protecting minority investors (rank)         DTF score for protecting minority investors (0–100)         Extent of director liability index (0–10)         Extent of director liability index (0–10)         Extent of shareholder suits index (0–10)         Extent of corporate transparency index (0–10)         Extent of overship and control index (0–10)         Extent of orporate transparency index (0–10)         Paying taxes (rank)         DTF score for paying taxes (0–100)         Payments (number per year)  | 186<br>0.00<br>0<br>0.0<br>1.3<br>132<br>43.33<br>6<br>4<br>4<br>3<br>5<br>4<br>4<br>4<br>80<br>74.13<br>44                                   | Recovery rate (cents on the dollar)<br>Strength of insolvency framework index (0–16)<br>GNU per capita (US\$)<br>Population<br>Trading across borders (rank)<br>DTF score for trading across borders (0–100)<br><i>Time to export</i><br>Documentary compliance (hours)<br>Border compliance (hours)<br>Cost to export<br>Documentary compliance (US\$)<br>Border compliance (US\$)<br>Time to import<br>Documentary compliance (hours)<br>Border compliance (hours)<br>Cost to import<br>Documentary compliance (US\$)<br>Border compliance (US\$)<br>Cost (0 import<br>Documentary compliance (LS\$)<br>Border compliance (US\$)<br>Cost (% of claim)  | 1,<br>27,584,<br>no pra<br>no pra<br>no pra<br>no pra<br>no pra<br>no pra<br>no pra<br>no pra  |
| me (days)<br>st (% of property value)<br>uality of Jand administration index (0–30)<br><b>TEMEN, REP.</b><br>ase of doing business rank (1–190)<br>tatring a business (rank)<br>TF score for starting a business (0–100)<br>occdures (number)<br>me (days)<br>st (% of income per capita)<br>linimum capital (% of income per capita)<br>ealing with construction permits (rank)<br>TF score for dealing with construction permits (0–100)<br>occdures (number)<br>me (days)<br>st (% of warehouse value)<br>uilding quality control index (0–15)<br>etting electricity (rank)<br>TF score for getting electricity (0–100)<br>occdures (number)<br>me (days)<br>st (% of income per capita)  | 3.0<br>13.5<br>186<br>163<br>72.68<br>6.5<br>40.5<br>73.5<br>0.0<br>186<br>0.00<br>no practice<br>no practice<br>no practice<br>no practice<br>no practice<br>no practice<br>no practice<br>no practice   | Overall distance to frontier (DTF) score (0–100)         Getting credit (rank)         DTF score for getting credit (0–100)         Strength of legal rights index (0–12)         Depth of credit information index (0–8)         Credit bureau coverage (% of adults)         Credit registry coverage (% of adults)         Potecting minority investors (rank)         DTF score for protecting minority investors (0–100)         Extent of disclosure index (0–10)         Extent of disclosure index (0–10)         Extent of shareholder rights index (0–10)         Extent of shareholder rights index (0–10)         Extent of shareholder rights index (0–10)         Extent of shareholder suits index (0–10)         Extent of shareholder suits index (0–10)         Extent of ownership and control index (0–10)         Extent of corporate transparency index (0–10)         Extent of corporate transparency index (0–10)         Extent of corporate transparency index (0–10)         Paying taxes (rank)         DTF score for paying taxes (0–100)         Paying taxes (rank)         DTF score for paying taxes (0–100)         Paying taxes (rank)         DTF score for paying taxes (0–100)         Paying taxes (rank)         DTF score for paying taxes (0–100)         Paying taxes (rank)  | 186<br>0.00<br>0<br>0.0<br>1.3<br>132<br>43.33<br>6<br>4<br>3<br>5<br>4<br>4<br>3<br>5<br>4<br>4<br>4<br>3<br>5<br>7<br>4<br>1<br>80<br>74.13 | Recovery rate (cents on the dollar)<br>Strength of insolvency framework index (0–16)<br>GNI per capita (US\$)<br>Population<br>Trading across borders (rank)<br>DTF score for trading across borders (0–100)<br>Time to export<br>Documentary compliance (hours)<br>Border compliance (hours)<br>Border compliance (US\$)<br>Border compliance (hours)<br>Border compliance (hours)<br>Border compliance (hours)<br>Border compliance (hours)<br>Border compliance (hours)<br>Border compliance (hours)<br>Border compliance (luS\$)<br>Border compliance (US\$)<br>Border compli        | 1,<br>27,584,<br>no pra<br>no pra<br>no pra<br>no pra<br>no pra<br>no pra<br>no pra<br>no pra  |
| me (days)<br>sst (% of property value)<br>uality of Jand administration index (0–30)<br><b>(EMEN, REP.)</b><br>ase of doing business rank (1–190)<br><b>tarting a business</b> (rank)<br>TF score for starting a business (0–100)<br>occedures (number)<br>me (days)<br>sot (% of income per capita)<br>ealing with construction permits (rank)<br>TF score for dealing with construction permits (0–100)<br>occedures (number)<br>me (days)<br>sot (% of warehouse value)<br>uilding quality control index (0–15)<br>etting electricity (rank)<br>TF score for getting electricity (0–100)<br>occedures (number)<br>me (days)<br>sot (% of income per capita)<br>etting electricity (rank)<br>TF score for getting electricity (0–100)<br>occedures (number)<br>me (days)<br>sot (% of income per capita)<br>eliability of supply and transparency of tariffs index (0–8)   | 3.0<br>13.5<br>186<br>163<br>72.68<br>6.5<br>40.5<br>73.5<br>0.0<br>186<br>0.00<br>no practice<br>no practice<br>no practice<br>no practice<br>no practice<br>no practice<br>no practice<br>no practice   | Overall distance to frontier (DTF) score (0–100)         Getting credit (rank)         DTF score for getting credit (0–100)         Strength of legal rights index (0–12)         Depth of credit information index (0–8)         Credit bureau coverage (% of adults)         Credit registry coverage (% of adults)         Credit registry coverage (% of adults)         Protecting minority investors (rank)         DTF score for protecting minority investors (0–100)         Extent of director liability index (0–10)         Extent of director liability index (0–10)         Extent of shareholder suits index (0–10)         Extent of corporate transparency index (0–10)         Extent of overship and control index (0–10)         Extent of orporate transparency index (0–10)         Paying taxes (rank)         DTF score for paying taxes (0–100)         Payments (number per year)  | 186<br>0.00<br>0<br>0.0<br>0.0<br>1.3<br>132<br>43.33<br>6<br>4<br>3<br>5<br>4<br>4<br>4<br>4<br>80<br>74.13<br>44<br>4<br>248                | Recovery rate (cents on the dollar)<br>Strength of insolvency framework index (0–16)<br>GNU per capita (US\$)<br>Population<br>Trading across borders (rank)<br>DTF score for trading across borders (0–100)<br><i>Time to export</i><br>Documentary compliance (hours)<br>Border compliance (hours)<br>Cost to export<br>Documentary compliance (US\$)<br>Border compliance (US\$)<br>Time to import<br>Documentary compliance (hours)<br>Border compliance (hours)<br>Cost to import<br>Documentary compliance (US\$)<br>Border compliance (US\$)<br>Cost (0 import<br>Documentary compliance (LS\$)<br>Border compliance (US\$)<br>Cost (% of claim)  | 1,<br>27,584,<br>no pra<br>no pra<br>no pra<br>no pra<br>no pra<br>no pra<br>no pra  |
| me (days)<br>sst (% of property value)<br>uality of land administration index (0–30)<br><b>EMEN, REP.</b><br>ase of doing business rank (1–190)<br>tarting a business (rank)<br>TF score for starting a business (0–100)<br>ocedures (number)<br>me (days)<br>sst (% of income per capita)<br>inimum capital (% of income per capita)<br>ealing with construction permits (rank)<br>TF score for dealing with construction permits (0–100)<br>ocedures (number)<br>me (days)<br>sst (% of warehouse value)<br>uilding quality control index (0–15)<br>etting electricity (rank)<br>TF score for getting electricity (0–100)<br>ocedures (number)<br>me (days)<br>sst (% of income per capita)<br>etting electricity (rank)<br>TF score for getting electricity (0–100)<br>ocedures (number)<br>me (days)<br>sst (% of income per capita)<br>eliability of supply and transparency of tariffs index (0–8)<br>egistering property (rank)<br>TF score for registering property (0–100)  | 3.0<br>13.5<br>186<br>163<br>72.68<br>6.5<br>40.5<br>73.5<br>0.0<br>186<br>0.00<br>no practice<br>no practice   | Overall distance to frontier (DTF) score (0–100)           Getting credit (rank)           DTF score for getting credit (0–100)           Strength of legal rights index (0–12)           Depth of credit information index (0–8)           Credit bureau coverage (% of adults)           Credit registry coverage (% of adults)           Protecting minority investors (rank)           DTF score for protecting minority investors (0–100)           Extent of disclosure index (0–10)           Extent of director liability index (0–10)           Extent of shareholder suits index (0–10)           Extent of corporate transparency index (0–10)           Extent of corporate transparency index (0–10)           Extent of source transparency index (0–10)           Extent of propring taxes (0–100)           Paying taxes (rank)           DTF score for paying taxes (0–100)           Paying taxes (rank)           DTF score for paying taxes (0–100)           Payments (number per year)           Time (hours per year)           Total tax and contribution rate (% of profit)  | 186<br>0.00<br>0<br>0.0<br>1.3<br>132<br>43.33<br>6<br>4<br>3<br>5<br>4<br>4<br>3<br>5<br>4<br>4<br>4<br>0<br>74.13<br>44<br>248              | Recovery rate (cents on the dollar)<br>Strength of insolvency framework index (0–16)<br>GNI per capita (US\$)<br>Population<br>Trading across borders (rank)<br>DTF score for trading across borders (0–100)<br>Time to export<br>Documentary compliance (hours)<br>Border compliance (hours)<br>Cost to export<br>Documentary compliance (US\$)<br>Border compliance (US\$)<br>Border compliance (hours)<br>Cost to import<br>Documentary compliance (hours)<br>Border compliance (US\$)<br>Border compliance (US\$)<br>Border compliance (US\$)<br>Border compliance (US\$)<br>Enforcing contracts (rank)<br>DTF score for enforcing contracts (0–100)<br>Time (days)<br>Cost (% of claim)<br>Quality of judicial processes index (0–18)<br>Resolving insolvency (rank)<br>DTF score for resolving insolvency (0–100)  | 1,<br>27,584,<br>no pra<br>no pra<br>no pra<br>no pra<br>no pra<br>no pra<br>no pra<br>4   |
| me (days)<br>ost (% of property value)<br>uality of land administration index (0–30)<br><b>(EMEN, REP.)</b><br>ase of doing business rank (1–190)<br>tarting a business (rank)<br>TF score for starting a business (0–100)<br>rocedures (number)<br>me (days)<br>ost (% of income per capita)<br>ealing with construction permits (rank)<br>TF score for dealing with construction permits (0–100)<br>rocedures (number)<br>me (days)<br>ost (% of warehouse value)<br>uilding quality control index (0–15)<br>etting electricity (rank)<br>TF score for getting electricity (0–100)<br>rocedures (number)<br>me (days)<br>ost (% of income per capita)<br>etting electricity (rank)<br>TF score for getting electricity (0–100)<br>rocedures (number)<br>me (days)<br>ost (% of income per capita)<br>eliability of supply and transparency of tariffs index (0–8)<br>egistering property (rank)<br>TF score for registering property (0–100)<br>rocedures (number)   | 3.0<br>13.5<br>186<br>163<br>72.68<br>6.5<br>40.5<br>73.5<br>0.0<br>186<br>0.00<br>no practice<br>no p | Overall distance to frontier (DTF) score (0–100)           Getting credit (rank)           DTF score for getting credit (0–100)           Strength of legal rights index (0–12)           Depth of credit information index (0–8)           Credit bureau coverage (% of adults)           Credit registry coverage (% of adults)           Protecting minority investors (rank)           DTF score for protecting minority investors (0–100)           Extent of disclosure index (0–10)           Extent of director liability index (0–10)           Extent of shareholder suits index (0–10)           Extent of corporate transparency index (0–10)           Extent of corporate transparency index (0–10)           Extent of source transparency index (0–10)           Extent of propring taxes (0–100)           Paying taxes (rank)           DTF score for paying taxes (0–100)           Paying taxes (rank)           DTF score for paying taxes (0–100)           Payments (number per year)           Time (hours per year)           Total tax and contribution rate (% of profit)  | 186<br>0.00<br>0<br>0.0<br>1.3<br>132<br>43.33<br>6<br>4<br>3<br>5<br>4<br>4<br>3<br>5<br>4<br>4<br>4<br>0<br>74.13<br>44<br>248              | Recovery rate (cents on the dollar)<br>Strength of insolvency framework index (0–16)<br>GNI per capita (US\$)<br>Population<br>Trading across borders (rank)<br>DTF score for trading across borders (0–100)<br><i>Time to export</i><br>Documentary compliance (hours)<br>Border compliance (hours)<br>Border compliance (US\$)<br>Border compliance (US\$)<br>Border compliance (hours)<br>Border compliance (hours)<br>Border compliance (hours)<br>Border compliance (hours)<br>Border compliance (US\$)<br>Border complianc | 1,<br>27,584,<br>no pra<br>no pra<br>no pra<br>no pra<br>no pra<br>no pra<br>4   |
| me (days)<br>ost (% of property value)<br>uality of land administration index (0–30)<br><b>ZENTENJ, REP.</b><br>ase of doing business rank (1–190)<br>tarting a business (rank)<br>TF score for starting a business (0–100)<br>rocedures (number)<br>me (days)<br>ost (% of income per capita)<br>ealing with construction permits (rank)<br>TF score for dealing with construction permits (0–100)<br>rocedures (number)<br>me (days)<br>ost (% of warehouse value)<br>uilding quality control index (0–15)<br>etting electricity (rank)<br>TF score for getting electricity (0–100)<br>rocedures (number)<br>me (days)<br>ost (% of income per capita)<br>etting electricity (rank)<br>TF score for getting electricity (0–100)<br>rocedures (number)<br>me (days)<br>ost (% of income per capita)<br>eliability of supply and transparency of tariffs index (0–8)<br>egistering property (rank)<br>TF score for registering property (0–100)  | 3.0<br>13.5<br>186<br>163<br>72.68<br>6.5<br>40.5<br>73.5<br>0.0<br>186<br>0.00<br>no practice<br>no practice   | Overall distance to frontier (DTF) score (0–100)           Getting credit (rank)           DTF score for getting credit (0–100)           Strength of legal rights index (0–12)           Depth of credit information index (0–8)           Credit bureau coverage (% of adults)           Credit registry coverage (% of adults)           Protecting minority investors (rank)           DTF score for protecting minority investors (0–100)           Extent of disclosure index (0–10)           Extent of director liability index (0–10)           Extent of shareholder suits index (0–10)           Extent of corporate transparency index (0–10)           Extent of corporate transparency index (0–10)           Extent of source transparency index (0–10)           Extent of propring taxes (0–100)           Paying taxes (rank)           DTF score for paying taxes (0–100)           Payments (number per year)           Time (hours per year)           Total tax and contribution rate (% of profit)   | 186<br>0.00<br>0<br>0.0<br>1.3<br>132<br>43.33<br>6<br>4<br>3<br>5<br>4<br>4<br>3<br>5<br>4<br>4<br>4<br>0<br>74.13<br>44<br>248              | Recovery rate (cents on the dollar)<br>Strength of insolvency framework index (0–16)<br>GNI per capita (US\$)<br>Population<br>Trading across borders (rank)<br>DTF score for trading across borders (0–100)<br>Time to export<br>Documentary compliance (hours)<br>Border compliance (hours)<br>Cost to export<br>Documentary compliance (US\$)<br>Border compliance (US\$)<br>Border compliance (hours)<br>Cost to import<br>Documentary compliance (hours)<br>Border compliance (US\$)<br>Border compliance (US\$)<br>Border compliance (US\$)<br>Border compliance (US\$)<br>Enforcing contracts (rank)<br>DTF score for enforcing contracts (0–100)<br>Time (days)<br>Cost (% of claim)<br>Quality of judicial processes index (0–18)<br>Resolving insolvency (rank)<br>DTF score for resolving insolvency (0–100)  | no pra<br>1,<br>27,584,<br>no pra<br>no pra<br>no pra<br>no pra<br>no pra<br>no pra<br>no pra<br>10 pr |

✓ Reform making it easier to do business
★ Change making it more difficult to do business

|   | AMBIA  |   |   | Sub-Saharan Africa  |   | GNI per capita (US\$)  | 1,300  |
|---|--|---|---|---|---|--|--|
| E   | ase of doing business rank (1–190)   | 85  |   | Overall distance to frontier (DTF) score (0–100)  | 64.50   | Population   | 16,591,390   |
| _   | <b>y</b> , ,   |   |   |   |   |  |  |
|   | tarting a business (rank)  | 101   | ~ | Getting credit (rank)   | 2   |  | 150  |
|   | TF score for starting a business (0–100)   | 84.89   |   | DTF score for getting credit (0–100)  | 95.00   | DTF score for trading across borders (0–100)   | 56.88  |
|   | rocedures (number)   | 7   |   | Strength of legal rights index (0–12)   | 11  | Time to export   |  |
|   | ime (days)   | 8.5   |   | Depth of credit information index (0–8)   | 8   | Documentary compliance (hours)   | 96   |
|   | ost (% of income per capita)   | 34.2  |   | Credit bureau coverage (% of adults)  | 8.7   | Border compliance (hours)  | 120  |
| M   | Iinimum capital (% of income per capita)   | 0.0   |   | Credit registry coverage (% of adults)  | 0.0   | Cost to export   |  |
|   |  |   |   |   |   | Documentary compliance (US\$)  | 200  |
|   | ealing with construction permits (rank)  | 69  |   | Protecting minority investors (rank)  | 89  | Border compliance (US\$)   | 370  |
|   | TF score for dealing with construction permits (0–100)   | 71.04   |   | DTF score for protecting minority investors (0–100)   | 53.33   | Time to import   |  |
|   | rocedures (number)   | 10  |   | Extent of disclosure index (0–10)   | 4   | Documentary compliance (hours)   | 72   |
|   | ime (days)   | 189   |   | Extent of director liability index (0–10)   | 6   | Border compliance (hours)  | 120  |
|   | ost (% of warehouse value)   | 3.1   |   | Ease of shareholder suits index (0–10)  | 7   | Cost to import   |  |
| B   | uilding quality control index (0–15)   | 10.0  |   | Extent of shareholder rights index (0–10)   | 6   | Documentary compliance (US\$)  | 175  |
|   |  |   |   | Extent of ownership and control index (0–10)  | 5   | Border compliance (US\$)   | 380  |
| G   | ietting electricity (rank)   | 155   |   | Extent of corporate transparency index (0–10)   | 4   |  |  |
| D   | TF score for getting electricity (0–100)   | 49.92   |   |   |   | Enforcing contracts (rank)   | 128  |
| P   | rocedures (number)   | 6   | ~ | Paying taxes (rank)   | 15  | DTF score for enforcing contracts (0–100)  | 51.74  |
| Ti  | ime (days)   | 117   |   | DTF score for paying taxes (0–100)  | 88.71   | Time (days)  | 611  |
| C   | ost (% of income per capita)   | 588.5   |   | Payments (number per year)  | 11  | Cost (% of claim)  | 38.7   |
| R   | eliability of supply and transparency of tariffs index (0-8)   | 0   |   | Time (hours per year)   | 164   | Quality of judicial processes index (0–18)   | 7.0  |
|   |  |   |   | Total tax and contribution rate (% of profit)   | 15.6  |  |  |
| R   | egistering property (rank)   | 149   |   | Postfiling index (0–100)  | 85.94   | Resolving insolvency (rank)  | 89   |
|   | TF score for registering property (0–100)  | 48.69   |   | · · · · · · · · · · · · · · · · · · ·   |   | DTF score for resolving insolvency (0–100)   | 44.85  |
|   | rocedures (number)   | 6   |   |   |   | Time (years)   | 1.0  |
|   | ime (days)   | 45  |   |   |   | Cost (% of estate)   | 9.0  |
|   |  | 45<br>9.9   |   |   |   |  | 9.0<br>48.5  |
|   | iost (% of property value)   |   |   |   |   | Recovery rate (cents on the dollar)  |  |
| Q   | uality of land administration index (0–30)   | 7.0   |   |   |   | Strength of insolvency framework index (0–16)  | 6.0  |
|   | IMBABWE  |   |   | Sub-Saharan Africa  |   | GNI per capita (US\$)  | 940  |
| E   | ase of doing business rank (1–190)   | 159   |   | Overall distance to frontier (DTF) score (0–100)  | 48.47   | Population   | 16,150,362   |
| 🖌 St  | tarting a business (rank)  | 180   | ~ | Getting credit (rank)   | 105   | Trading across borders (rank)  | 153  |
|   | TF score for starting a business (0–100)   | 59.28   | ^ | DTF score for getting credit (0–100)  | 45.00   | DTF score for trading across borders (0–100)   | 55.47  |
|   | rocedures (number)   | 39.20   |   | Strength of legal rights index (0–12)   | 45.00   | Time to export   | 55.47  |
|   |  | 0   |   |   | 3   | nne to export  |  |
|   |  | 9   |   | Danth of gradit information index (0, 0)  | 4   | Desumentary compliance (heurs)   | 00   |
| Ti  | ime (days)   | 61  |   | Depth of credit information index (0–8)   | 4   | Documentary compliance (hours)   | 99   |
| Ti<br>Ci  | ime (days)<br>iost (% of income per capita)  | 61<br>110.0   |   | Credit bureau coverage (% of adults)  | 32.0  | Border compliance (hours)  | 99<br>74   |
| Ti<br>Ci  | ime (days)   | 61  |   |   |   | Border compliance (hours)<br>Cost to export  | 74   |
| Ti<br>Ci<br>M   | ime (days)<br>ost (% of income per capita)<br>inimum capital (% of income per capita)  | 61<br>110.0<br>0.0  |   | Credit bureau coverage (% of adults)<br>Credit registry coverage (% of adults)  | 32.0<br>3.2   | Border compliance (hours)<br><i>Cost to export</i><br>Documentary compliance (US\$)  | 74<br>170  |
| Ti<br>Ci<br>M   | ime (days)<br>ost (% of income per capita)<br>Animimum capital (% of income per capita)<br>Realing with construction permits (rank)  | 61<br>110.0<br>0.0<br>175   |   | Credit bureau coverage (% of adults)<br>Credit registry coverage (% of adults)<br>Protecting minority investors (rank)  | 32.0<br>3.2<br>89   | Border compliance (hours)<br>Cost to export<br>Documentary compliance (US\$)<br>Border compliance (US\$)   | 74   |
| Ti<br>Ci<br>M<br>D  | ime (days)<br>ost (% of income per capita)<br>finimum capital (% of income per capita)<br>Pealing with construction permits (rank)<br>ITF score for dealing with construction permits (0–100)  | 61<br>110.0<br>0.0<br>175<br>44.73  |   | Credit bureau coverage (% of adults)<br>Credit registry coverage (% of adults)<br><b>Protecting minority investors</b> (rank)<br>DTF score for protecting minority investors (0–100)  | 32.0<br>3.2<br>89<br>53.33  | Border compliance (hours)<br>Cost to export<br>Documentary compliance (US\$)<br>Border compliance (US\$)<br>Time to import   | 74<br>170<br>285   |
| Ti<br>Ci<br>M<br>D<br>Pi  | ime (days)<br>ost (% of income per capita)<br>linimum capital (% of income per capita)<br>Pealing with construction permits (rank)<br>ITF score for dealing with construction permits (0–100)<br>rocedures (number)  | 61<br>110.0<br>0.0<br>175<br>44.73<br>10  |   | Credit bureau coverage (% of adults)<br>Credit registry coverage (% of adults)<br><b>Protecting minority investors</b> (rank)<br>DTF score for protecting minority investors (0–100)<br>Extent of disclosure index (0–10)   | 32.0<br>3.2<br>89<br>53.33<br>8   | Border compliance (hours)<br>Cost to export<br>Documentary compliance (US\$)<br>Border compliance (US\$)<br>Time to import<br>Documentary compliance (hours)   | 74<br>170<br>285<br>81   |
| Ti<br>Cu<br>M<br>D<br>Pi<br>Ti  | ime (days)<br>ost (% of income per capita)<br>linimum capital (% of income per capita)<br><b>Pealing with construction permits</b> (rank)<br><b>TF score for dealing with construction permits</b> (0–100)<br>rocedures (number)<br>ime (days)   | 61<br>110.0<br>0.0<br>175<br>44.73<br>10<br>238   |   | Credit bureau coverage (% of adults)<br>Credit registry coverage (% of adults)<br><b>Protecting minority investors</b> (rank)<br>DTF score for protecting minority investors (0–100)<br>Extent of disclosure index (0–10)<br>Extent of director liability index (0–10)  | 32.0<br>3.2<br>89<br>53.33<br>8<br>2  | Border compliance (hours)<br>Cost to export<br>Documentary compliance (US\$)<br>Border compliance (US\$)<br>Time to import<br>Documentary compliance (hours)<br>Border compliance (hours)  | 74<br>170<br>285   |
| Ti<br>Cu<br>M<br>D<br>D<br>Ti<br>Cu   | ime (days)<br>ost (% of income per capita)<br>linimum capital (% of income per capita)<br><b>Pealing with construction permits</b> (rank)<br><b>ITF score for dealing with construction permits (0–100)</b><br>rocedures (number)<br>ime (days)<br>ost (% of warehouse value)  | 61<br>110.0<br>0.0<br>175<br>44.73<br>10<br>238<br>22.5   |   | Credit bureau coverage (% of adults)<br>Credit registry coverage (% of adults)<br><b>Protecting minority investors</b> (rank)<br>DTF score for protecting minority investors (0–100)<br>Extent of disclosure index (0–10)<br>Extent of director liability index (0–10)<br>Ease of shareholder suits index (0–10)  | 32.0<br>3.2<br>89<br>53.33<br>8<br>2<br>5   | Border compliance (hours)<br>Cost to export<br>Documentary compliance (US\$)<br>Border compliance (US\$)<br>Time to import<br>Documentary compliance (hours)<br>Border compliance (hours)<br>Cost to import  | 74<br>170<br>285<br>81<br>228  |
| Ti<br>Cu<br>M<br>D<br>D<br>Ti<br>Cu   | ime (days)<br>ost (% of income per capita)<br>linimum capital (% of income per capita)<br><b>Pealing with construction permits</b> (rank)<br><b>TF score for dealing with construction permits</b> (0–100)<br>rocedures (number)<br>ime (days)   | 61<br>110.0<br>0.0<br>175<br>44.73<br>10<br>238   |   | Credit bureau coverage (% of adults)<br>Credit registry coverage (% of adults)<br><b>Protecting minority investors</b> (rank)<br>DTF score for protecting minority investors (0–100)<br>Extent of disclosure index (0–10)<br>Extent of birector liability index (0–10)<br>Ease of shareholder suits index (0–10)<br>Extent of shareholder rights index (0–10)   | 32.0<br>3.2<br>89<br>53.33<br>8<br>2<br>5<br>7  | Border compliance (hours)<br>Cost to export<br>Documentary compliance (US\$)<br>Border compliance (US\$)<br>Time to import<br>Documentary compliance (hours)<br>Border compliance (hours)<br>Cost to import<br>Documentary compliance (US\$)   | 74<br>170<br>285<br>81<br>228<br>150   |
| Ti<br>Cu<br>M<br>D<br>Pi<br>Ti<br>Cu<br>Bi  | ime (days)<br>ost (% of income per capita)<br>linimum capital (% of income per capita)<br><b>Pealing with construction permits</b> (rank)<br>ITF score for dealing with construction permits (0–100)<br>rocedures (number)<br>ime (days)<br>ost (% of warehouse value)<br>uilding quality control index (0–15)   | 61<br>110.0<br>0.0<br>175<br>44.73<br>10<br>238<br>22.5<br>9.0  |   | Credit bureau coverage (% of adults)<br>Credit registry coverage (% of adults)<br><b>Protecting minority investors</b> (rank)<br>DTF score for protecting minority investors (0–100)<br>Extent of disclosure index (0–10)<br>Extent of director liability index (0–10)<br>Extent of shareholder suits index (0–10)<br>Extent of shareholder rights index (0–10)<br>Extent of shareholder control index (0–10)   | 32.0<br>3.2<br>89<br>53.33<br>8<br>2<br>5<br>7<br>7<br>5  | Border compliance (hours)<br>Cost to export<br>Documentary compliance (US\$)<br>Border compliance (US\$)<br>Time to import<br>Documentary compliance (hours)<br>Border compliance (hours)<br>Cost to import  | 74<br>170<br>285<br>81<br>228  |
| Ti<br>Ci<br>M<br>D<br>Pi<br>Ti<br>Ci<br>Bi  | ime (days)<br>ost (% of income per capita)<br>(inimum capital (% of income per capita)<br><b>Pealing with construction permits</b> (rank)<br><b>TF score for dealing with construction permits</b> (0–100)<br>rocedures (number)<br>ime (days)<br>ost (% of warehouse value)<br>uilding quality control index (0–15)<br><b>Setting electricity</b> (rank)  | 61<br>110.0<br>0.0<br>175<br>44.73<br>10<br>238<br>22.5<br>9.0<br>161   |   | Credit bureau coverage (% of adults)<br>Credit registry coverage (% of adults)<br><b>Protecting minority investors</b> (rank)<br>DTF score for protecting minority investors (0–100)<br>Extent of disclosure index (0–10)<br>Extent of birector liability index (0–10)<br>Ease of shareholder suits index (0–10)<br>Extent of shareholder rights index (0–10)   | 32.0<br>3.2<br>89<br>53.33<br>8<br>2<br>5<br>7  | Border compliance (hours)<br>Cost to export<br>Documentary compliance (US\$)<br>Border compliance (US\$)<br>Time to import<br>Documentary compliance (hours)<br>Border compliance (hours)<br>Cost to import<br>Documentary compliance (US\$)<br>Border compliance (US\$)   | 74<br>170<br>285<br>81<br>228<br>150<br>562  |
| Ti<br>Cu<br>M<br>D<br>Pi<br>Ti<br>G<br>Bi<br>Bi   | ime (days)<br>ost (% of income per capita)<br>finimum capital (% of income per capita)<br>Pealing with construction permits (rank)<br>TF score for dealing with construction permits (0–100)<br>rocedures (number)<br>ime (days)<br>ost (% of warehouse value)<br>uiding quality control index (0–15)<br>ietting electricity (rank)<br>TF score for getting electricity (0–100)  | 61<br>110.0<br>0.0<br>175<br>44.73<br>10<br>238<br>22.5<br>9.0<br>161<br>44.90  |   | Credit bureau coverage (% of adults)<br>Credit registry coverage (% of adults)<br><b>Protecting minority investors</b> (rank)<br>DTF score for protecting minority investors (0–100)<br>Extent of disclosure index (0–10)<br>Extent of director liability index (0–10)<br>Ease of shareholder suits index (0–10)<br>Extent of shareholder suits index (0–10)<br>Extent of ownership and control index (0–10)<br>Extent of corporate transparency index (0–10)   | 32.0<br>3.2<br>89<br>53.33<br>8<br>2<br>5<br>7<br>7<br>5<br>5<br>5  | Border compliance (hours)<br>Cost to export<br>Documentary compliance (US\$)<br>Border compliance (US\$)<br>Time to import<br>Documentary compliance (hours)<br>Border compliance (hours)<br>Cost to import<br>Documentary compliance (US\$)<br>Border compliance (US\$)<br>Border compliance (US\$)   | 74<br>170<br>285<br>81<br>228<br>150<br>562<br>166   |
| Ti<br>Cu<br>M<br>D<br>Pi<br>Ti<br>G<br>Bi<br>Bi   | ime (days)<br>ost (% of income per capita)<br>(inimum capital (% of income per capita)<br><b>Pealing with construction permits</b> (rank)<br><b>TF score for dealing with construction permits</b> (0–100)<br>rocedures (number)<br>ime (days)<br>ost (% of warehouse value)<br>uilding quality control index (0–15)<br><b>Setting electricity</b> (rank)  | 61<br>110.0<br>0.0<br>175<br>44.73<br>10<br>238<br>22.5<br>9.0<br>161<br>44.90<br>6   |   | Credit bureau coverage (% of adults)<br>Credit registry coverage (% of adults)<br><b>Protecting minority investors</b> (rank)<br>DTF score for protecting minority investors (0–100)<br>Extent of disclosure index (0–10)<br>Extent of director liability index (0–10)<br>Extent of shareholder sults index (0–10)<br>Extent of shareholder rights index (0–10)<br>Extent of comporate transparency index (0–10)<br>Extent of corporate transparency index (0–10)<br><b>Paying taxes</b> (rank)   | 32.0<br>3.2<br>89<br>53.33<br>8<br>2<br>5<br>7<br>7<br>5<br>5<br>5<br>143   | Border compliance (hours)<br>Cost to export<br>Documentary compliance (US\$)<br>Border compliance (US\$)<br>Time to import<br>Documentary compliance (hours)<br>Border compliance (hours)<br>Cost to import<br>Documentary compliance (US\$)<br>Border compliance (US\$)<br>Enforcing contracts (rank)<br>DTF score for enforcing contracts (0–100)  | 74<br>170<br>285<br>81<br>228<br>150<br>562  |
| Ti<br>Cu<br>M<br>D<br>Pi<br>Ti<br>Cu<br>Bi<br>G<br>O<br>Pi  | ime (days)<br>ost (% of income per capita)<br>finimum capital (% of income per capita)<br>Pealing with construction permits (rank)<br>TF score for dealing with construction permits (0–100)<br>rocedures (number)<br>ime (days)<br>ost (% of warehouse value)<br>uiding quality control index (0–15)<br>ietting electricity (rank)<br>TF score for getting electricity (0–100)  | 61<br>110.0<br>0.0<br>175<br>44.73<br>10<br>238<br>22.5<br>9.0<br>161<br>44.90  |   | Credit bureau coverage (% of adults)<br>Credit registry coverage (% of adults)<br><b>Protecting minority investors</b> (rank)<br>DTF score for protecting minority investors (0–100)<br>Extent of disclosure index (0–10)<br>Extent of director liability index (0–10)<br>Extent of shareholder suits index (0–10)<br>Extent of shareholder rights index (0–10)<br>Extent of convership and control index (0–10)<br>Extent of corporate transparency index (0–10) | 32.0<br>3.2<br>89<br>53.33<br>8<br>2<br>5<br>7<br>7<br>5<br>5<br>5<br>5<br>143<br>58.83                                     | Border compliance (hours)<br>Cost to export<br>Documentary compliance (US\$)<br>Border compliance (US\$)<br>Time to import<br>Documentary compliance (hours)<br>Border compliance (hours)<br>Cost to import<br>Documentary compliance (US\$)<br>Border compliance (US\$)<br>Border compliance (US\$)<br>Enforcing contracts (rank)<br>DTF score for enforcing contracts (0–100)<br>Time (days)   | 74<br>170<br>285<br>81<br>228<br>150<br>562<br>166   |
| Ti<br>Cu<br>M<br>D<br>Pu<br>Ti<br>Cu<br>Bu<br>G<br>D<br>Ti<br>Ti  | ime (days)<br>ost (% of income per capita)<br>linimum capital (% of income per capita)<br><b>Pealing with construction permits</b> (rank)<br>ITF score for dealing with construction permits (0–100)<br>rocedures (number)<br>ime (days)<br>iost (% of warehouse value)<br>uilding quality control index (0–15)<br><b>Sietting electricity</b> (rank)<br>ITF score for getting electricity (0–100)<br>rocedures (number)   | 61<br>110.0<br>0.0<br>175<br>44.73<br>10<br>238<br>22.5<br>9.0<br>161<br>44.90<br>6   |   | Credit bureau coverage (% of adults)<br>Credit registry coverage (% of adults)<br>Protecting minority investors (rank)<br>DTF score for protecting minority investors (0–100)<br>Extent of disclosure index (0–10)<br>Extent of shareholder suits index (0–10)<br>Extent of shareholder rights index (0–10)<br>Extent of shareholder rights index (0–10)<br>Extent of shareholder rights index (0–10)<br>Extent of corporate transparency index (0–10)<br>Paying taxes (rank)<br>DTF score for paying taxes (0–100)<br>Payments (number per year)   | 32.0<br>3.2<br>89<br>53.33<br>8<br>2<br>5<br>7<br>7<br>5<br>5<br>5<br>143   | Border compliance (hours)<br>Cost to export<br>Documentary compliance (US\$)<br>Border compliance (US\$)<br>Time to import<br>Documentary compliance (hours)<br>Border compliance (hours)<br>Cost to import<br>Documentary compliance (US\$)<br>Border compliance (US\$)<br>Enforcing contracts (rank)<br>DTF score for enforcing contracts (0–100)  | 74<br>170<br>285<br>81<br>228<br>150<br>562<br>166<br>38.73  |
| Ti<br>D<br>Pi<br>Ti<br>Ci<br>Bi<br>G<br>D<br>Ti<br>Ci   | ime (days)<br>ost (% of income per capita)<br>linimum capital (% of income per capita)<br><b>Pealing with construction permits</b> (rank)<br>ITF score for dealing with construction permits (0–100)<br>rocedures (number)<br>ime (days)<br>ost (% of warehouse value)<br>uilding quality control index (0–15)<br><b>Setting electricity</b> (rank)<br>TF score for getting electricity (0–100)<br>rocedures (number)<br>ime (days)  | 61<br>110.0<br>0.0<br>175<br>44.73<br>238<br>22.5<br>9.0<br>161<br>44.90<br>6<br>106  |   | Credit bureau coverage (% of adults)<br>Credit registry coverage (% of adults)<br><b>Protecting minority investors</b> (rank)<br>DTF score for protecting minority investors (0–100)<br>Extent of disclosure index (0–10)<br>Extent of director liability index (0–10)<br>Extent of shareholder suits index (0–10)<br>Extent of shareholder rights index (0–10)<br>Extent of convership and control index (0–10)<br>Extent of corporate transparency index (0–10) | 32.0<br>3.2<br>89<br>53.33<br>8<br>2<br>5<br>7<br>7<br>5<br>5<br>5<br>5<br>143<br>58.83                                     | Border compliance (hours)<br>Cost to export<br>Documentary compliance (US\$)<br>Border compliance (US\$)<br>Time to import<br>Documentary compliance (hours)<br>Border compliance (hours)<br>Cost to import<br>Documentary compliance (US\$)<br>Border compliance (US\$)<br>Border compliance (US\$)<br>Enforcing contracts (rank)<br>DTF score for enforcing contracts (0–100)<br>Time (days)   | 74<br>170<br>285<br>81<br>228<br>150<br>562<br>166<br>38.73<br>410   |
| Ti<br>D<br>Pi<br>Ti<br>Ci<br>Bi<br>G<br>D<br>Ti<br>Ci   | ime (days)<br>ost (% of income per capita)<br>linimum capital (% of income per capita)<br>Pealing with construction permits (rank)<br>TF score for dealing with construction permits (0–100)<br>rocedures (number)<br>ime (days)<br>ost (% of warehouse value)<br>uilding quality control index (0–15)<br>Setting electricity (rank)<br>TF score for getting electricity (0–100)<br>rocedures (number)<br>ime (days)<br>ost (% of income per capita)   | 61<br>110.0<br>0.0<br>175<br>44.73<br>10<br>238<br>22.5<br>9.0<br>161<br>44.90<br>6<br>106<br>2,602.6   |   | Credit bureau coverage (% of adults)<br>Credit registry coverage (% of adults)<br>Protecting minority investors (rank)<br>DTF score for protecting minority investors (0–100)<br>Extent of disclosure index (0–10)<br>Extent of shareholder suits index (0–10)<br>Extent of shareholder rights index (0–10)<br>Extent of shareholder rights index (0–10)<br>Extent of shareholder rights index (0–10)<br>Extent of corporate transparency index (0–10)<br>Paying taxes (rank)<br>DTF score for paying taxes (0–100)<br>Payments (number per year)   | 32.0<br>3.2<br>89<br>53.33<br>8<br>2<br>5<br>7<br>7<br>5<br>5<br>5<br>143<br>58.83<br>51                                    | Border compliance (hours)<br>Cost to export<br>Documentary compliance (US\$)<br>Border compliance (US\$)<br>Time to import<br>Documentary compliance (hours)<br>Border compliance (hours)<br>Cost to import<br>Documentary compliance (US\$)<br>Border compliance (US\$)<br>Border compliance (US\$)<br>Enforcing contracts (rank)<br>DTF score for enforcing contracts (0–100)<br>Time (days)<br>Cost (% of claim)  | 74<br>170<br>285<br>81<br>228<br>150<br>562<br>166<br>38.73<br>410<br>83.1                                       |
| Ti<br>C<br>M<br>D<br>P<br>I<br>Ti<br>C<br>C<br>B<br>B<br>G<br>G<br>D<br>P<br>I<br>Ti<br>C<br>C<br>R   | ime (days)<br>ost (% of income per capita)<br>linimum capital (% of income per capita)<br>Pealing with construction permits (rank)<br>TF score for dealing with construction permits (0–100)<br>rocedures (number)<br>ime (days)<br>ost (% of warehouse value)<br>uilding quality control index (0–15)<br>Setting electricity (rank)<br>TF score for getting electricity (0–100)<br>rocedures (number)<br>ime (days)<br>ost (% of income per capita)   | 61<br>110.0<br>0.0<br>175<br>44.73<br>10<br>238<br>22.5<br>9.0<br>161<br>44.90<br>6<br>106<br>2,602.6   |   | Credit bureau coverage (% of adults)<br>Credit registry coverage (% of adults)<br><b>Protecting minority investors</b> (rank)<br>DTF score for protecting minority investors (0–100)<br>Extent of disclosure index (0–(0)<br>Extent of director liability index (0–10)<br>Extent of shareholder suits index (0–10)<br>Extent of shareholder suits index (0–10)<br>Extent of comporate transparency index (0–10)<br>Extent of corporate transparency index (0–10)<br>Paying taxes (rank)<br>DTF score for paying taxes (0–100)<br>Payments (number per year)<br>Time (hours per year)  | 32.0<br>3.2<br>89<br>53.33<br>8<br>2<br>5<br>7<br>7<br>5<br>5<br>5<br>143<br>58.83<br>51<br>242                             | Border compliance (hours)<br>Cost to export<br>Documentary compliance (US\$)<br>Border compliance (US\$)<br>Time to import<br>Documentary compliance (hours)<br>Border compliance (hours)<br>Cost to import<br>Documentary compliance (US\$)<br>Border compliance (US\$)<br>Border compliance (US\$)<br>Enforcing contracts (rank)<br>DTF score for enforcing contracts (0–100)<br>Time (days)<br>Cost (% of claim)  | 74<br>170<br>285<br>81<br>228<br>150<br>562<br>166<br>38.73<br>410<br>83.1                                       |
| ti<br>C<br>M<br>D<br>P<br>P<br>Ti<br>C<br>C<br>B<br>B<br>D<br>D<br>P<br>I<br>Ti<br>C<br>C<br>R<br>R   | ime (days)<br>ost (% of income per capita)<br>linimum capital (% of income per capita)<br><b>Pealing with construction permits</b> (rank)<br>ITF score for dealing with construction permits (0–100)<br>rocedures (number)<br>ime (days)<br>ost (% of warehouse value)<br>uilding quality control index (0–15)<br><b>ietting electricity</b> (rank)<br>ITF score for getting electricity (0–100)<br>rocedures (number)<br>ime (days)<br>ost (% of income per capita)<br>eliability of supply and transparency of tariffs index (0–8)   | 61<br>110.0<br>0.0<br>175<br>44.73<br>10<br>238<br>22.5<br>9.0<br>101<br>44.90<br>6<br>106<br>2,602.6<br>0                                      |   | Credit bureau coverage (% of adults)<br>Credit registry coverage (% of adults)<br>Protecting minority investors (rank)<br>DTF score for protecting minority investors (0–100)<br>Extent of disclosure index (0–10)<br>Extent of disclosure index (0–10)<br>Extent of shareholder suits index (0–10)<br>Extent of shareholder suits index (0–10)<br>Extent of shoreship and control index (0–10)<br>Extent of corporate transparency index (0–10)<br>Paying taxes (rank)<br>DTF score for paying taxes (0–100)<br>Payments (number per year)<br>Time (hours per year)<br>Total tax and contribution rate (% of profit)   | 32.0<br>3.2<br>89<br>53.33<br>8<br>2<br>5<br>7<br>7<br>5<br>5<br>7<br>7<br>5<br>5<br>1<br>43<br>58.83<br>51<br>242<br>231.6 | Border compliance (hours)<br>Cost to export<br>Documentary compliance (US\$)<br>Border compliance (US\$)<br>Time to import<br>Documentary compliance (hours)<br>Border compliance (hours)<br>Cost to import<br>Documentary compliance (US\$)<br>Border compliance (US\$)<br>Border compliance (US\$)<br>Border compliance (US\$)<br>Border compliance (US\$)<br>DTF score for enforcing contracts (0–100)<br>Time (days)<br>Cost (% of claim)<br>Quality of judicial processes index (0–18)  | 74<br>170<br>285<br>81<br>228<br>150<br>562<br>166<br>38,73<br>410<br>83.1<br>6.0                                |
| ti<br>C<br>M<br>D<br>P<br>P<br>Ti<br>C<br>C<br>B<br>B<br>D<br>D<br>P<br>P<br>Ti<br>C<br>C<br>R<br>R<br>R<br>R<br>D  | ime (days)<br>ost (% of income per capita)<br>linimum capital (% of income per capita)<br><b>bealing with construction permits</b> (rank)<br><b>TF score for dealing with construction permits</b> (0–100)<br>orocedures (number)<br>ime (days)<br>ost (% of warehouse value)<br>uilding quality control index (0–15)<br><b>betting electricity</b> (rank)<br><b>TF score for getting electricity</b> (0–100)<br>orocedures (number)<br>ime (days)<br>ost (% of income per capita)<br>eliability of supply and transparency of tariffs index (0–8)<br><b>tegistering property</b> (rank)   | 61<br>110.0<br>0.0<br>175<br>44.73<br>238<br>22.5<br>9.0<br>161<br>44.90<br>6<br>106<br>2,602.6<br>0<br>0<br>108                                |   | Credit bureau coverage (% of adults)<br>Credit registry coverage (% of adults)<br>Protecting minority investors (rank)<br>DTF score for protecting minority investors (0–100)<br>Extent of disclosure index (0–10)<br>Extent of disclosure index (0–10)<br>Extent of shareholder suits index (0–10)<br>Extent of shareholder suits index (0–10)<br>Extent of shareholder rights index (0–10)<br>Extent of comership and control index (0–10)<br>Extent of corporate transparency index (0–10)<br>Paying taxes (rank)<br>DTF score for paying taxes (0–100)<br>Payments (number per year)<br>Time (hours per year)<br>Total tax and contribution rate (% of profit)    | 32.0<br>3.2<br>89<br>53.33<br>8<br>2<br>5<br>7<br>7<br>5<br>5<br>7<br>7<br>5<br>5<br>1<br>43<br>58.83<br>51<br>242<br>231.6 | Border compliance (hours)<br>Cost to export<br>Documentary compliance (US\$)<br>Border compliance (US\$)<br>Time to import<br>Documentary compliance (hours)<br>Border compliance (hours)<br>Cost to import<br>Documentary compliance (US\$)<br>Border compliance (US\$)<br>Border compliance (US\$)<br>Enforcing contracts (rank)<br>DTF score for enforcing contracts (0–100)<br>Time (days)<br>Cost (% of claim)<br>Quality of judicial processes index (0–18)<br>Resolving insolvency (rank)   | 74<br>170<br>285<br>81<br>228<br>150<br>562<br>166<br>38.73<br>410<br>83.1<br>6.0                                |
| Ti<br>C<br>M<br>D<br>D<br>P<br>I<br>Ti<br>C<br>C<br>B<br>B<br>D<br>D<br>D<br>D<br>D<br>C<br>C<br>R<br>R<br>R<br>R<br>P<br>I<br>Ti<br>I<br>C<br>C<br>P<br>I<br>Ti<br>I<br>C<br>C<br>N<br>D<br>D<br>D<br>D<br>D<br>D<br>D<br>D<br>D<br>D<br>D<br>D<br>D<br>D<br>D<br>D<br>D | ime (days)<br>ost (% of income per capita)<br>linimum capital (% of income per capita)<br><b>Pealing with construction permits</b> (rank)<br>ITF score for dealing with construction permits (0–100)<br>rocedures (number)<br>ime (days)<br>ost (% of warehouse value)<br>uilding quality control index (0–15)<br><b>Setting electricity</b> (rank)<br>ITF score for getting electricity (0–100)<br>rocedures (number)<br>ime (days)<br>ost (% of income per capita)<br>eliability of income per capita)<br>eliability of income per capita)<br>eliability of supply and transparency of tariffs index (0–8)<br><b>Registering property</b> (rank)<br>ITF score for registering property (0–100) | 61<br>110.0<br>0.0<br>175<br>44.73<br>44.73<br>238<br>22.5<br>9.0<br>161<br>44.90<br>6<br>106<br>2,602.6<br>0<br>0<br>108<br>58.21              |   | Credit bureau coverage (% of adults)<br>Credit registry coverage (% of adults)<br>Protecting minority investors (rank)<br>DTF score for protecting minority investors (0–100)<br>Extent of disclosure index (0–10)<br>Extent of disclosure index (0–10)<br>Extent of shareholder suits index (0–10)<br>Extent of shareholder suits index (0–10)<br>Extent of shareholder rights index (0–10)<br>Extent of comership and control index (0–10)<br>Extent of corporate transparency index (0–10)<br>Paying taxes (rank)<br>DTF score for paying taxes (0–100)<br>Payments (number per year)<br>Time (hours per year)<br>Total tax and contribution rate (% of profit)    | 32.0<br>3.2<br>89<br>53.33<br>8<br>2<br>5<br>7<br>7<br>5<br>5<br>7<br>7<br>5<br>5<br>1<br>43<br>58.83<br>51<br>242<br>231.6 | Border compliance (hours)<br>Cost to export<br>Documentary compliance (US\$)<br>Border compliance (US\$)<br>Time to import<br>Documentary compliance (hours)<br>Border compliance (hours)<br>Cost to import<br>Documentary compliance (US\$)<br>Border compliance (US\$)<br>Border compliance (US\$)<br>Enforcing contracts (rank)<br>DTF score for enforcing contracts (0–100)<br>Time (days)<br>Cost (% of daim)<br>Quality of judicial processes index (0–18)<br>Resolving insolvency (rank)<br>DTF score for resolving insolvency (0–100)  | 74<br>170<br>285<br>81<br>228<br>150<br>562<br>166<br>38.73<br>410<br>83.1<br>6.0<br>155<br>26.21                |
| Ti CC<br>M<br>D<br>D<br>PI<br>Ti CC<br>B<br>B<br>D<br>D<br>P<br>P<br>Ti<br>Ti<br>CC<br>R<br>R<br>C<br>C<br>R<br>R<br>Ti<br>Ti<br>Ti   | ime (days)<br>ost (% of income per capita)<br>linimum capital (% of income per capita)<br>Pealing with construction permits (rank)<br>ITF score for dealing with construction permits (0–100)<br>rocedures (number)<br>ime (days)<br>ost (% of warehouse value)<br>uilding quality control index (0–15)<br><b>ietting electricity</b> (rank)<br>ITF score for getting electricity (0–100)<br>rocedures (number)<br>ime (days)<br>eliability of supply and transparency of tariffs index (0–8)<br><b>registering property</b> (rank)<br>ITF score for registering property (0–100)<br>rocedures (number)<br>ime (days)  | 61<br>110.0<br>0.0<br>175<br>44.73<br>10<br>238<br>22.5<br>9.0<br>161<br>44.90<br>6<br>106<br>2,602.6<br>0<br>108<br>58.21<br>5<br>5<br>5<br>36 |   | Credit bureau coverage (% of adults)<br>Credit registry coverage (% of adults)<br>Protecting minority investors (rank)<br>DTF score for protecting minority investors (0–100)<br>Extent of disclosure index (0–10)<br>Extent of disclosure index (0–10)<br>Extent of shareholder suits index (0–10)<br>Extent of shareholder suits index (0–10)<br>Extent of shareholder rights index (0–10)<br>Extent of comership and control index (0–10)<br>Extent of corporate transparency index (0–10)<br>Paying taxes (rank)<br>DTF score for paying taxes (0–100)<br>Payments (number per year)<br>Time (hours per year)<br>Total tax and contribution rate (% of profit)    | 32.0<br>3.2<br>89<br>53.33<br>8<br>2<br>5<br>7<br>7<br>5<br>5<br>7<br>7<br>5<br>5<br>1<br>43<br>58.83<br>51<br>242<br>231.6 | Border compliance (hours)<br>Cost to export<br>Documentary compliance (US\$)<br>Border compliance (US\$)<br>Time to import<br>Documentary compliance (hours)<br>Border compliance (hours)<br>Cost to import<br>Documentary compliance (US\$)<br>Border compliance (US\$)<br>Cost (% of claim)<br>Quality of judicial processes index (0–18)<br>Resolving insolvency (rank)<br>DTF score for resolving insolvency (0–100)<br>Time (years)<br>Cost (% of estate)   | 74<br>170<br>285<br>81<br>228<br>150<br>562<br>166<br>38.73<br>410<br>83.1<br>6.0<br>155<br>26.21<br>3.3<br>22.0 |
| Ti Ti<br>CC<br>D<br>P<br>Ti<br>CC<br>B<br>B<br>D<br>P<br>Ti<br>CC<br>R<br>R<br>R<br>D<br>D<br>Ti<br>CC<br>R<br>Ti<br>CC<br>C<br>R<br>R<br>Ti<br>CC<br>C<br>C<br>C<br>C<br>C<br>C<br>C<br>C<br>C<br>C<br>C<br>C<br>C<br>C<br>C<br>C<br>C                                   | ime (days)<br>ost (% of income per capita)<br>linimum capital (% of income per capita)<br><b>Pealing with construction permits</b> (rank)<br>ITF score for dealing with construction permits (0–100)<br>rocedures (number)<br>ime (days)<br>ost (% of warehouse value)<br>uilding quality control index (0–15)<br><b>Setting electricity</b> (rank)<br>ITF score for getting electricity (0–100)<br>rocedures (number)<br>ime (days)<br>ost (% of income per capita)<br>eliability of supply and transparency of tariffs index (0–8)<br><b>Registering property</b> (rank)<br>ITF score for registering property (0–100)<br>rocedures (number)   | 61<br>110.0<br>0.0<br>175<br>44.73<br>10<br>238<br>22.5<br>9.0<br>161<br>44.90<br>6<br>2,602.6<br>0<br>0<br>108<br>58.21<br>5                   |   | Credit bureau coverage (% of adults)<br>Credit registry coverage (% of adults)<br>Protecting minority investors (rank)<br>DTF score for protecting minority investors (0–100)<br>Extent of disclosure index (0–10)<br>Extent of disclosure index (0–10)<br>Extent of shareholder suits index (0–10)<br>Extent of shareholder suits index (0–10)<br>Extent of shareholder rights index (0–10)<br>Extent of comership and control index (0–10)<br>Extent of corporate transparency index (0–10)<br>Paying taxes (rank)<br>DTF score for paying taxes (0–100)<br>Payments (number per year)<br>Time (hours per year)<br>Total tax and contribution rate (% of profit)    | 32.0<br>3.2<br>89<br>53.33<br>8<br>2<br>5<br>7<br>7<br>5<br>5<br>7<br>7<br>5<br>5<br>1<br>43<br>58.83<br>51<br>242<br>231.6 | Border compliance (hours)<br>Cost to export<br>Documentary compliance (US\$)<br>Border compliance (US\$)<br>Time to import<br>Documentary compliance (hours)<br>Border compliance (hours)<br>Cost to import<br>Documentary compliance (US\$)<br>Border compliance (US\$)<br>Bo | 74<br>170<br>285<br>81<br>228<br>150<br>562<br>166<br>38.73<br>410<br>83.1<br>6.0<br>155<br>26.21<br>3.3         |

## Doing Business 2018



## Labor Market Regulation

Regulation of the labor market is an important aspect of the business environment that can influence employment dynamics and productivity.<sup>1</sup> Labor market imperfections can negatively affect job quality and job creation.<sup>2</sup> Regulation can mitigate market failures and contribute to a more productive allocation of labor resources within an economy. While reforms toward more flexible labor regulation could increase employment,<sup>3</sup> labor under-regulation can also have negative impacts by, for example, creating an unsafe workplace or undermining worker quality of life. By setting the right incentives and deterrents for both employers and employees, labor regulation could contribute to labor mobility and productivity growth.4

The challenge in developing labor policies is to avoid the extremes of both over- and under-regulation by balancing labor flexibility with worker protection. More flexible regulation may allow an economy to better adjust to economic shocks, variations in the business cycle and long-term structural shifts, such as technological and demographic changes. Data collected for Doing Business 2018 show that 64.7% of economies allow the use of fixed-term contracts for permanent tasks and 78.9% do not have restrictions on night work. In 21.4% of economies the law requires the employer to reassign or retrain a worker before making that worker redundant.

On the other hand, a lack of worker protection can lead to lower standards of living and—with unhealthy and unmotivated employees-poor firm productivity. Doing Business 2018 data show that 68.9% of economies provide at least five fully-paid days of sick leave annually. The under-regulation of the labor market may disproportionally affect specific groups. For female employees, discrimination in access to employment and persistent gaps in income may discourage them from entering the labor market or participating in it to their full potential. Doing Business 2018 data show that 48% of economies prohibit genderbased discrimination in hiring and 40.5% mandate equal remuneration for work of equal value.

In recent years Doing Business has developed a more nuanced approach to its labor market indicators by expanding its methodological scope, going beyond the areas traditionally measured by the report. Historically, Doing Business measured flexibility in the regulation of employment as it relates to the hiring and redundancy of employees and the scheduling of working hours. However, several new components were added since Doing Business 2016, including the availability of at least five fully-paid days of sick leave a year, length of paid maternity leave, unemployment protection, gender nondiscrimination in hiring and equal remuneration for work of equal value. This methodological expansion stemmed from a collaborative dialogue with interested stakeholders and the International Labor Organization. The changes implemented were aimed at providing a more comprehensive measure by setting the right balance in labor market regulation. The *Doing Business* labor market indicators serve as an essential resource for academics, journalists, private sector researchers and others interested in labor market regulation.

## NOTES

- 1. Martin and Scarpetta 2012.
- 2. World Bank 2012.
- 3. Amin 2007.
- 4. Martin and Scarpetta 2012.

## LABOR MARKET REGULATION DATA

|                         |  |   | Hiring   |  |  |  |   | Working hours  |  |                             |   |   |                                |  |  |
|-------------------------|--|---|--|--|--|--|---|--|--|-----------------------------|---|---|--------------------------------|--|--|
| Economy                 | Fixed-term contracts prohibited for permanent tasks? | Maximum length of fixed-term<br>contracts (months)ª | Minimum wage for a cashier,<br>age 19, with one year of work<br>experience (US\$/month) <sup>b</sup> | Ratio of minimum wage to<br>value added per worker | Maximum length of<br>probationary period (months) <sup>c</sup> | Maximum number of working<br>days per week | Premium for night work<br>(% of hourly pay) | Premium for work on weekly<br>rest day (% of hourly pay) | Premium for overtime work<br>(% of hourly pay) | Restrictions on night work? | Whether non-pregnant and<br>non-nursing women can work<br>the same night hours as men | Restrictions on weekly holiday<br>work? | Restrictions on overtime work? | Paid annual leave<br>(working days) <sup>d</sup> |  |
| Afghanistan             | No   | No limit  | 0.0  | 0.0  | 3.0  | 6.0  | 15.0  | 50.0   | 25.0   | Yes                         | No  | No                                      | Yes                            | 20.0   |  |
| Albania                 | Yes  | No limit  | 182.3  | 0.4  | 3.0  | 5.5  | 50.0  | 25.0   | 25.0   | Yes                         | Yes   | No                                      | No                             | 20.0   |  |
| Algeria                 | Yes  | No limit  | 187.1  | 0.3  | 6.0  | 6.0  | 0.0   | 0.0  | 50.0   | Yes                         | No  | No                                      | No                             | 22.0   |  |
| Angola                  | No   | 120.0   | 148.4  | 0.3  | 3.0  | 6.0  | 10.0  | 75.0   | 20.0   | Yes                         | Yes   | Yes                                     | No                             | 22.0   |  |
| Antigua and Barbuda     | No   | No limit  | 604.9  | 0.4  | 3.0  | 6.0  | 0.0   | 0.0  | 50.0   | No                          | Yes   | No                                      | No                             | 12.0   |  |
| Argentina               | Yes  | 60.0  | 936.7  | 0.6  | 3.0  | 5.5  | 13.0  | 100.0  | 50.0   | No                          | Yes   | No                                      | No                             | 18.0   |  |
| Armenia                 | Yes  | No limit  | 117.0  | 0.3  | 3.0  | 6.0  | 30.0  | 100.0  | 50.0   | No                          | Yes   | No                                      | No                             | 20.0   |  |
| Australia               | No   | No limit  | 2,068.3  | 0.3  | 6.0  | 6.0  | 25.0  | 100.0  | 50.0   | No                          | Yes   | No                                      | No                             | 20.0   |  |
| Austria                 | No   | No limit  | 1,590.5  | 0.3  | 1.0  | 5.5  | 67.0  | 100.0  | 50.0   | Yes                         | Yes   | No                                      | No                             | 25.0   |  |
| Azerbaijan              | No   | 60.0  | 95.5   | 0.2  | 3.0  | 6.0  | 40.0  | 100.0  | 100.0  | Yes                         | No  | No                                      | Yes                            | 17.0   |  |
| Bahamas, The            | No   | No limit  | 867.5  | 0.3  | 0.0  | 5.0  | 0.0   | 0.0  | 50.0   | No                          | Yes   | No                                      | No                             | 11.7   |  |
| Bahrain                 | No   | 60.0  | 0.0  | 0.0  | 3.0  | 6.0  | 0.0   | 0.0  | 37.5   | No                          | Yes   | No                                      | No                             | 30.0   |  |
| Bangladesh (Chittagong) | No   | No limit  | 0.0  | 0.0  | 3.0  | 5.5  | 0.0   | 0.0  | 100.0  | No                          | Yes   | No                                      | No                             | 17.0   |  |
| Bangladesh (Dhaka)      | No   | No limit  | 0.0  | 0.0  | 3.0  | 5.5  | 0.0   | 0.0  | 100.0  | No                          | Yes   | No                                      | No                             | 17.0   |  |
| Barbados                | No   | No limit  | 518.2  | 0.3  | n.a.   | 5.0  | 0.0   | 0.0  | 50.0   | No                          | Yes   | No                                      | No                             | 20.3   |  |
| Belarus                 | No   | No limit  | 156.9  | 0.2  | 3.0  | 6.0  | 20.0  | 100.0  | 100.0  | No                          | Yes   | No                                      | No                             | 18.0   |  |
| Belgium                 | No   | No limit  | 2,280.1  | 0.4  | 0.0  | 6.0  | 0.0   | 0.0  | 50.0   | Yes                         | Yes   | Yes                                     | No                             | 20.0   |  |
| Belize                  | No   | No limit  | 332.0  | 0.6  | 6.0  | 6.0  | 0.0   | 50.0   | 50.0   | No                          | Yes   | No                                      | Yes                            | 12.0   |  |
| Benin                   | No   | 48.0  | 70.2   | 0.6  | 2.0  | 6.0  | 0.0   | 0.0  | 12.0   | No                          | Yes   | No                                      | No                             | 24.0   |  |
| Bhutan                  | No   | No limit  | 54.1   | 0.2  | 6.0  | 6.0  | 0.0   | 0.0  | 0.0  | No                          | Yes   | No                                      | No                             | 15.0   |  |
| Bolivia <sup>h</sup>    | Yes  | 24.0  | 291.7  | 0.7  | 3.0  | 6.0  | 25.0  | 100.0  | 100.0  | No                          | No  | No                                      | No                             | 21.7   |  |
| Bosnia and Herzegovina  | No   | 36.0  | 232.5  | 0.4  | 6.0  | 6.0  | 25.0  | 15.0   | 25.0   | No                          | Yes   | No                                      | No                             | 20.0   |  |
| Botswana                | No   | No limit  | 84.5   | 0.1  | 3.0  | 6.0  | 0.0   | 100.0  | 50.0   | No                          | Yes   | No                                      | No                             | 15.0   |  |
| Brazil (Rio de Janeiro) | Yes  | 24.0  | 382.0  | 0.4  | 3.0  | 6.0  | 20.0  | 0.0  | 50.0   | Yes                         | Yes   | No                                      | No                             | 26.0   |  |
| Brazil (São Paulo)      | Yes  | 24.0  | 348.9  | 0.3  | 3.0  | 6.0  | 20.0  | 0.0  | 60.0   | Yes                         | Yes   | No                                      | No                             | 26.0   |  |
| Brunei Darussalam       | No   | No limit  | 0.0  | 0.0  | n.a.   | 6.0  | 0.0   | 50.0   | 50.0   | No                          | Yes   | No                                      | No                             | 11.7   |  |
| Bulgaria                | No   | 36.0  | 266.8  | 0.3  | 6.0  | 6.0  | 7.6   | 0.0  | 50.0   | Yes                         | Yes   | No                                      | Yes                            | 20.0   |  |
| Burkina Faso            | No   | No limit  | 90.8   | 0.9  | 2.0  | 6.0  | 0.0   | 0.0  | 15.0   | No                          | Yes   | Yes                                     | No                             | 22.0   |  |
| Burundi                 | No   | No limit  | 2.4  | 0.1  | 6.0  | 6.0  | 35.0  | 0.0  | 35.0   | No                          | Yes   | No                                      | No                             | 21.0   |  |
| Cabo Verde              | Yes  | 60.0  | 115.3  | 0.3  | 2.0  | 6.0  | 25.0  | 100.0  | 35.0   | No                          | Yes   | No                                      | No                             | 22.0   |  |
| Cambodia                | No   | 24.0  | 0.0  | 0.0  | 1.0  | 6.0  | 30.0  | 0.0  | 50.0   | No                          | Yes   | No                                      | No                             | 19.3   |  |
| Cameroon                | No   | 48.0  | 72.2   | 0.4  | 2.0  | 6.0  | 0.0   | 0.0  | 20.0   | No                          | Yes   | No                                      | No                             | 25.0   |  |

|  |   | F   | Redunda   | ncy rule  | s                           |                                  |                                  | Redun<br>co  |   |   |   |  | Job   | quality                                      |  |  |   |
|--|---|---|---|---|-----------------------------|----------------------------------|----------------------------------|--|---|---|---|--|---|--|--|--|---|
| Dismissal due to redundancy<br>allowed by law? | Third-party notification if<br>1 worker is dismissed? | Third-party approval if 1 worker<br>is dismissed? | Third-party notification if<br>9 workers are dismissed? | Third-party approval if<br>9 workers are dismissed? | Retraining or reassignment? | Priority rules for redundancies? | Priority rules for reemployment? | Notice period for redundancy<br>dismissal (weeks of salary) <sup>d</sup> | S everance pay for redundancy<br>dismissal (weeks of salary) <sup>d</sup> | Equal remuneration for work of equal value? | Gender non-discrimination in<br>hiring? | Paid/unpaid maternity leave<br>mandated by law? <sup>f</sup> | Minimum length of maternity<br>leave (calendar days) <sup>g</sup> | Receive 100% of wages on<br>maternity leave? | Availability of five fully paid<br>days of sick leave? | Whether an unemployment<br>protection scheme exists after<br>one year of employment <sup>i</sup> | Minimum duration of<br>contribution period (in months)<br>for unemployment protection |
| Yes  | Yes   | No  | Yes   | Yes   | No                          | No                               | Yes                              | 4.3  | 17.3  | No  | No                                      | Yes  | 90  | Yes  | Yes  | No   | n.a.  |
| Yes  | No  | No  | No  | No  | No                          | No                               | Yes                              | 10.1   | 10.7  | Yes   | Yes                                     | Yes  | 365   | No   | No   | Yes  | 12.0  |
| Yes  | Yes   | No  | Yes   | No  | Yes                         | Yes                              | No                               | 4.3  | 13.0  | Yes   | No                                      | Yes  | 98  | Yes  | No   | No   | 36.0  |
| Yes  | Yes   | Yes   | Yes   | Yes   | No                          | No                               | Yes                              | 4.3  | 13.6  | Yes   | No                                      | Yes  | 90  | Yes  | No   | No   | n.a.  |
| Yes  | No  | No  | No  | No  | Yes                         | Yes                              | No                               | 3.4  | 12.8  | No  | Yes                                     | Yes  | 91  | No   | Yes  | No   | n.a.  |
| Yes  | No  | No  | No  | No  | No                          | No                               | No                               | 7.2  | 23.1  | Yes   | Yes                                     | Yes  | 90  | Yes  | Yes  | Yes  | 6.0   |
| Yes  | No  | No  | No  | No  | Yes                         | No                               | No                               | 8.7  | 4.3   | No  | No                                      | Yes  | 140   | Yes  | No   | No   | n.a.  |
| Yes  | No  | No  | No  | No  | Yes                         | No                               | No                               | 3.3  | 8.7   | Yes   | Yes                                     | Yes  | 126   | No   | Yes  | Yes  | 0.0   |
| Yes  | Yes   | No  | Yes   | No  | No                          | Yes                              | Yes                              | 2.0  | 0.0   | Yes   | No                                      | Yes  | 112   | Yes  | Yes  | Yes  | 12.0  |
| Yes  | Yes   | No  | Yes   | No  | No                          | Yes                              | No                               | 8.7  | 13.0  | No  | Yes                                     | Yes  | 126   | Yes  | Yes  | Yes  | 6.5   |
| Yes  | Yes   | No  | Yes   | No  | No                          | No                               | Yes                              | 2.0  | 10.7  | No  | Yes                                     | Yes  | 91  | Yes  | Yes  | Yes  | 12.0  |
| Yes  | Yes   | No  | Yes   | No  | No                          | Yes                              | No                               | 4.3  | 60.7  | No  | No                                      | Yes  | 60  | Yes  | Yes  | Yes  | 0.0   |
| Yes  | Yes   | No  | Yes   | No  | No                          | Yes                              | Yes                              | 4.3  | 26.7  | No  | No                                      | Yes  | 112   | Yes  | Yes  | No   | n.a.  |
| Yes  | Yes   | No  | Yes   | No  | No                          | Yes                              | Yes                              | 4.3  | 26.7  | No  | No                                      | Yes  | 112   | Yes  | Yes  | No   | n.a.  |
| Yes  | No  | No  | Yes   | No  | No                          | No                               | Yes                              | 3.7  | 12.5  | No  | No                                      | Yes  | 84  | Yes  | No   | Yes  | 12.0  |
| Yes  | No  | No  | No  | No  | Yes                         | Yes                              | No                               | 8.7  | 13.0  | Yes   | No                                      | Yes  | 126   | Yes  | Yes  | Yes  | 0.0   |
| Yes  | No  | No  | No  | No  | No                          | No                               | No                               | 19.7   | 0.0   | Yes   | Yes                                     | Yes  | 105   | No   | Yes  | No   | 14.4  |
| Yes  | Yes   | No  | Yes   | No  | No                          | No                               | No                               | 4.7  | 8.3   | No  | No                                      | Yes  | 98  | No   | Yes  | No   | n.a.  |
| Yes  | Yes   | No  | Yes   | No  | No                          | Yes                              | Yes                              | 4.3  | 7.3   | Yes   | Yes                                     | Yes  | 98  | Yes  | Yes  | No   | n.a.  |
| Yes  | Yes   | No  | Yes   | No  | No                          | No                               | No                               | 8.3  | 0.0   | Yes   | Yes                                     | Yes  | 56  | Yes  | Yes  | No   | n.a.  |
| No   | n.a.  | n.a.  | n.a.  | n.a.  | n.a.                        | n.a.                             | n.a.                             | n.a.   | n.a.  | Yes   | No                                      | Yes  | 90  | Yes  | Yes  | No   | n.a.  |
| Yes  | No  | No  | Yes   | No  | Yes                         | No                               | Yes                              | 2.0  | 7.2   | Yes   | Yes                                     | Yes  | 365   | No   | Yes  | Yes  | 8.0   |
| Yes  | Yes   | No  | Yes   | No  | No                          | Yes                              | Yes                              | 3.8  | 16.8  | No  | No                                      | Yes  | 84  | No   | Yes  | No   | n.a.  |
| Yes  | No  | No  | No  | No  | No                          | No                               | No                               | 6.6  | 8.9   | No  | Yes                                     | Yes  | 120   | Yes  | Yes  | Yes  | 12.0  |
| Yes  | No  | No  | No  | No  | No                          | No                               | No                               | 6.6  | 8.9   | No  | Yes                                     | Yes  | 120   | Yes  | Yes  | Yes  | 12.0  |
| Yes  | No  | No  | No  | No  | No                          | No                               | No                               | 3.0  | 0.0   | No  | No                                      | Yes  | 91  | Yes  | Yes  | No   | n.a.  |
| Yes  | No  | No  | No  | No  | No                          | No                               | No                               | 4.3  | 4.3   | Yes   | Yes                                     | Yes  | 410   | No   | Yes  | Yes  | 9.0   |
| Yes  | No  | No  | Yes   | No  | No                          | Yes                              | Yes                              | 4.3  | 6.1   | Yes   | No                                      | Yes  | 98  | Yes  | Yes  | No   | n.a.  |
| Yes  | No  | No  | Yes   | No  | No                          | Yes                              | Yes                              | 8.7  | 7.2   | No  | Yes                                     | Yes  | 84  | Yes  | No   | No   | n.a.  |
| Yes  | Yes   | No  | Yes   | No  | No                          | Yes                              | No                               | 2.1  | 15.2  | No  | No                                      | Yes  | 60  | Yes  | Yes  | Yes  | 6.0   |
| Yes  | No  | No  | Yes   | No  | No                          | Yes                              | Yes                              | 7.9  | 11.4  | No  | Yes                                     | Yes  | 90  | No   | No   | No   | n.a.  |
| Yes  | Yes   | Yes   | Yes   | Yes   | No                          | Yes                              | Yes                              | 11.6   | 8.3   | No  | No                                      | Yes  | 98  | Yes  | Yes  | No   | n.a.  |

|                          |   |   | Hiring   |  |  |  |   |  | Wor  | king ho                     | urs   |   |                                |  |
|--------------------------|---|---|--|--|--|--|---|--|--|-----------------------------|---|---|--------------------------------|--|
| Economy                  | Fixed-term contracts prohibited<br>for permanent tasks? | Maximum length of fixed-term<br>contracts (months) <sup>a</sup> | Minimum wage for a cashier,<br>age 19, with one year of work<br>experience (US\$/month) <sup>b</sup> | Ratio of minimum wage to<br>value added per worker | Maximum length of<br>probationary period (months) <sup>c</sup> | Maximum number of working<br>days per week | Premium for night work<br>(% of hourly pay) | Premium for work on weekly<br>rest day (% of hourly pay) | Premium for overtime work<br>(% of hourly pay) | Restrictions on night work? | Whether non-pregnant and<br>non-nursing women can work<br>the same night hours as men | Restrictions on weekly holiday<br>work? | Restrictions on overtime work? | Paid annual leave<br>(working days) <sup>d</sup> |
| Canada                   | No  | No limit  | 1,565.7  | 0.3  | 3.0  | 6.0  | 0.0   | 0.0  | 50.0   | No                          | Yes   | No                                      | Yes                            | 10.0   |
| Central African Republic | Yes   | 24.0  | 77.1   | 1.4  | 2.0  | 6.0  | 0.0   | 50.0   |  | No                          | Yes   | Yes                                     | No                             | 25.3   |
| Chad                     | No  | 48.0  | 111.4  | 0.9  | 3.0  | 6.0  | 0.0   | 0.0  | 10.0   | Yes                         | No  | No                                      | No                             | 24.7   |
| Chile                    | No  | 12.0  | 393.9  | 0.2  | n.a.   | 6.0  | 0.0   | 30.0   | 50.0   | No                          | Yes   | No                                      | No                             | 15.0   |
| China (Beijing)          | No  | No limit  | 290.1  | 0.3  | 6.0  | 6.0  | 0.0   | 100.0  | 50.0   | No                          | Yes   | No                                      | No                             | 6.7  |
| China (Shanghai)         | No  | No limit  | 353.0  | 0.4  | 6.0  | 6.0  | 34.0  | 100.0  | 50.0   | No                          | Yes   | No                                      | No                             | 6.7  |
| Colombia                 | No  | No limit  | 267.5  | 0.3  | 2.0  | 6.0  | 35.0  | 75.0   | 25.0   | No                          | Yes   | No                                      | No                             | 15.0   |
| Comoros                  | No  | 36.0  | 0.0  | 0.0  | 6.0  | 6.0  | 28.3  | 0.0  | 25.0   | No                          | Yes   | Yes                                     | No                             | 22.0   |
| Congo, Dem. Rep.         | Yes   | 48.0  | 65.0   | 1.0  | 1.0  | 6.0  | 25.0  | 0.0  | 37.5   | Yes                         | Yes   | No                                      | No                             | 13.0   |
| Congo, Rep.              | Yes   | 24.0  | 198.6  | 0.7  | 4.0  | 6.0  | 0.0   | 0.0  | 13.7   | No                          | Yes   | Yes                                     | Yes                            | 29.7   |
| Costa Rica               | Yes   | 12.0  | 588.3  | 0.4  | 3.0  | 6.0  | 0.0   | 100.0  | 50.0   | Yes                         | No  | No                                      | No                             | 12.0   |
| Côte d'Ivoire            | No  | 24.0  | 103.7  | 0.4  | 2.0  | 6.0  | 37.5  | 0.0  | 23.8   | No                          | Yes   | No                                      | No                             | 27.4   |
| Croatia                  | Yes   | No limit  | 497.1  | 0.3  | 6.0  | 6.0  | 0.0   | 0.0  | 0.0  | Yes                         | Yes   | Yes                                     | No                             | 20.0   |
| Cyprus                   | No  | 30.0  | 1,076.2  | 0.4  | 24.0   | 5.5  | 0.0   | 100.0  | 100.0  | No                          | Yes   | No                                      | No                             | 20.0   |
| Czech Republic           | No  | 108.0   | 559.6  | 0.3  | 3.0  | 6.0  | 10.0  | 10.0   | 25.0   | No                          | Yes   | No                                      | No                             | 20.0   |
| Denmark                  | No  | No limit  | 0.0  | 0.0  | 3.0  | 6.0  | 0.0   | 0.0  | 0.0  | No                          | Yes   | No                                      | No                             | 25.0   |
| Djibouti                 | Yes   | 24.0  | 0.0  | 0.0  | 2.0  | 6.0  | 0.0   | 0.0  | 0.0  | No                          | Yes   | No                                      | Yes                            | 30.0   |
| Dominica                 | No  | No limit  | 344.9  | 0.4  | 6.0  | 6.0  | 0.0   | 100.0  | 50.0   | No                          | Yes   | No                                      | No                             | 13.3   |
| Dominican Republic       | Yes   | No limit  | 334.7  | 0.4  | 3.0  | 5.5  | 0.0   | 100.0  | 35.0   | No                          | Yes   | Yes                                     | No                             | 16.7   |
| Ecuador                  | Yes   | No limit  | 434.8  | 0.6  | 3.0  | 5.0  | 25.0  | 100.0  | 50.0   | No                          | Yes   | No                                      | Yes                            | 12.0   |
| Egypt, Arab Rep.         | No  | No limit  | 0.0  | 0.0  | 3.0  | 6.0  | 0.0   | 0.0  | 35.0   | No                          | Yes   | No                                      | No                             | 24.0   |
| El Salvador              | Yes   | No limit  | 252.7  | 0.5  | 1.0  | 6.0  | 25.0  | 100.0  | 125.0  | Yes                         | Yes   | Yes                                     | No                             | 11.0   |
| Equatorial Guinea        | Yes   | 24.0  | 745.9  | 0.8  | 1.0  | 6.0  | 25.0  | 50.0   | 25.0   | No                          | Yes   | Yes                                     | No                             | 22.0   |
| Eritrea                  | Yes   | No limit  | 0.0  | 0.0  | 3.0  | 6.0  | 0.0   | 0.0  | 25.0   | No                          | Yes   | No                                      | No                             | 19.0   |
| Estonia                  | Yes   | 120.0   | 533.2  | 0.2  | 4.0  | 5.0  | 25.0  | 0.0  | 50.0   | Yes                         | Yes   | No                                      | No                             | 24.0   |
| Ethiopia                 | Yes   | No limit  | 0.0  | 0.0  | 1.5  | 6.0  | 0.0   | 0.0  | 25.0   | No                          | Yes   | No                                      | No                             | 18.3   |
| Fiji                     | No  | No limit  | 296.3  | 0.5  | 3.0  | 6.0  | 4.3   | 0.0  | 50.0   | No                          | Yes   | No                                      | No                             | 10.0   |
| Finland                  | Yes   | 60.0  | 2,026.1  | 0.3  | 6.0  | 6.0  | 15.7  | 100.0  | 50.0   | No                          | Yes   | No                                      | No                             | 30.0   |
| France                   | Yes   | 18.0  | 1,765.1  | 0.3  | 2.0  | 6.0  | 7.5   | 20.0   | 25.0   | Yes                         | Yes   | Yes                                     | No                             | 30.3   |
| Gabon                    | No  | 48.0  | 275.0  | 0.3  | 6.0  | 6.0  | 0.0   | 0.0  | 10.0   | No                          | Yes   | No                                      | No                             | 24.0   |
| Gambia, The              | No  | No limit  | 0.0  | 0.0  | 12.0   | 7.0  | 0.0   | 0.0  | 0.0  | No                          | Yes   | No                                      | No                             | 0.0  |
| Georgia                  | No  | 30.0  | 17.7   | 0.0  | 6.0  | 7.0  | 0.0   | 0.0  | 0.0  | No                          | Yes   | No                                      | No                             | 24.0   |

|  |   |   |   |   |  |                                  |                                  | Dealer   | dar   |   |   |  |   |  |  |  |   |
|--|---|---|---|---|--|----------------------------------|----------------------------------|--|---|---|---|--|---|--|--|--|---|
|  |   | F   | Redunda   | ncy rule  | s                                      |                                  |                                  | Redun<br>co:   |   |   |   |  | Job   | quality                                      |  |  |   |
| Dismissal due to redundancy<br>allowed by law? | Third-party notification if<br>1 worker is dismissed? | Third-party approval if 1 worker<br>is dismissed? | Third-party notification if<br>9 workers are dismissed? | Third-party approval if<br>9 workers are dismissed? | Retraining or reassignment? $^{\circ}$ | Priority rules for redundancies? | Priority rules for reemployment? | Notice period for redundancy<br>dismissal (weeks of salary) <sup>d</sup> | S everance pay for redundancy<br>dismissal (weeks of salary) <sup>d</sup> | Equal remuneration for work of equal value? | Gender non-discrimination in<br>hiring? | Paid/unpaid maternity leave<br>mandated by law? <sup>†</sup> | Minimum length of maternity<br>leave (calendar days) <sup>g</sup> | Receive 100% of wages on<br>maternity leave? | Availability of five fully paid<br>days of sick leave? | Whether an unemployment<br>protection scheme exists after<br>one year of employment <sup>i</sup> | Minimum duration of<br>contribution period (in months)<br>for unemployment protection |
| Yes  | No  | No  | No  | No  | No                                     | No                               | No                               | 5.0  | 5.0   | Yes   | No                                      | Yes  | 105   | No   | No   | Yes  | 3.2   |
| Yes  | Yes   | No  | Yes   | Yes   | No                                     | Yes                              | Yes                              | 4.3  | 17.3  | No  | No                                      | Yes  | 98  | No   | Yes  | No   | n.a.  |
| Yes  | Yes   | No  | Yes   | No  | No                                     | Yes                              | Yes                              | 7.2  | 5.8   | Yes   | Yes                                     | Yes  | 98  | No   | Yes  | No   | n.a.  |
| Yes  | Yes   | No  | Yes   | No  | No                                     | No                               | No                               | 4.3  | 23.1  | No  | No                                      | Yes  | 126   | Yes  | No   | Yes  | 12.0  |
| Yes  | Yes   | No  | Yes   | No  | Yes                                    | Yes                              | Yes                              | 4.3  | 23.1  | No  | Yes                                     | Yes  | 98  | Yes  | Yes  | Yes  | 12.0  |
| Yes  | Yes   | No  | Yes   | No  | Yes                                    | Yes                              | Yes                              | 4.3  | 23.1  | No  | Yes                                     | Yes  | 128   | Yes  | Yes  | Yes  | 12.0  |
| Yes  | No  | No  | No  | No  | No                                     | No                               | No                               | 0.0  | 16.7  | No  | No                                      | Yes  | 126   | Yes  | Yes  | Yes  | 12.0  |
| Yes  | Yes   | No  | Yes   | No  | No                                     | Yes                              | Yes                              | 8.7  | 5.0   | Yes   | Yes                                     | Yes  | 98  | Yes  |  | No   | n.a.  |
| Yes  | Yes   | Yes   | Yes   | Yes   | No                                     | Yes                              | Yes                              | 10.3   | 0.0   | No  | Yes                                     | Yes  | 98  | No   | No   | No   | n.a.  |
| Yes  | Yes   | Yes   | Yes   | Yes   | No                                     | Yes                              | Yes                              | 8.7  | 6.9   | No  | No                                      | Yes  | 105   | Yes  | Yes  | No   | n.a.  |
| Yes  | No  | No  | No  | No  | No                                     | No                               | No                               | 4.3  | 14.4  | No  | No                                      | Yes  | 120   | Yes  | Yes  | No   | n.a.  |
| Yes  | No  | No  | Yes   | No  | No                                     | No                               | Yes                              | 5.8  | 7.3   | Yes   | Yes                                     | Yes  | 98  | Yes  | Yes  | No   | n.a.  |
| Yes  | Yes   | No  | Yes   | No  | No                                     | Yes                              | Yes                              | 7.9  | 7.2   | Yes   | Yes                                     | Yes  | 208   | Yes  | Yes  | Yes  | 9.0   |
| Yes  | Yes   | No  | Yes   | No  | Yes                                    | No                               | Yes                              | 5.7  | 0.0   | Yes   | Yes                                     | Yes  | 126   | No   | No   | Yes  | 6.0   |
| Yes  | No  | No  | No  | No  | No                                     | No                               | No                               | 8.7  | 11.6  | Yes   | Yes                                     | Yes  | 196   | No   | No   | Yes  | 12.0  |
| Yes  | No  | No  | No  | No  | No                                     | No                               | No                               | 0.0  | 0.0   | Yes   | Yes                                     | Yes  | 126   | No   | Yes  | Yes  | 12.0  |
| Yes  | Yes   | No  | Yes   | No  | No                                     | No                               | Yes                              | 4.3  | 0.0   | Yes   | Yes                                     | Yes  | 98  | Yes  | Yes  | No   | n.a.  |
| Yes  | No  | No  | No  | No  | No                                     | No                               | Yes                              | 10.1   | 9.3   | No  | No                                      | Yes  | 84  | No   | No   | No   | n.a.  |
| Yes  | No  | No  | No  | No  | No                                     | No                               | No                               | 4.0  | 22.2  | No  | No                                      | Yes  | 98  | Yes  | No   | No   | n.a.  |
| Yes  | Yes   | No  | Yes   | No  | No                                     | No                               | No                               | 0.0  | 31.8  | Yes   | No                                      | Yes  | 84  | Yes  | No   | No   | n.a.  |
| Yes  | Yes   | Yes   | Yes   | Yes   | No                                     | Yes                              | No                               | 10.1   | 26.7  | No  | No                                      | Yes  | 90  | Yes  | No   | Yes  | 6.0   |
| Yes  | No  | No  | No  | No  | No                                     | No                               | No                               | 0.0  | 22.9  | No  | No                                      | Yes  | 112   | Yes  | No   | No   | n.a.  |
| Yes  | Yes   | Yes   | Yes   | Yes   | No                                     | Yes                              | Yes                              | 4.3  | 34.3  | Yes   | No                                      | Yes  | 84  | No   | Yes  | No   | n.a.  |
| Yes  | No  | No  | No  | No  | No                                     | No                               | No                               | 3.1  | 12.3  | No  | No                                      | Yes  | 60  | Yes  | Yes  | No   | n.a.  |
| Yes  | No  | No  | No  | No  | Yes                                    | Yes                              | No                               | 8.6  | 4.3   | Yes   | Yes                                     | Yes  | 140   | Yes  | No   | Yes  | 12.0  |
| Yes  | No  | No  | Yes   | No  | Yes                                    | Yes                              | No                               | 8.7  | 10.5  | No  | No                                      | Yes  | 90  | Yes  | Yes  | No   | n.a.  |
| Yes  | Yes   | No  | Yes   | No  | No                                     | No                               | No                               | 4.3  | 5.3   | No  | Yes                                     | Yes  | 84  | Yes  | Yes  | No   | n.a.  |
| Yes  | Yes   | No  | Yes   | No  | Yes                                    | No                               | Yes                              | 10.1   | 0.0   | Yes   | Yes                                     | Yes  | 105   | No   | Yes  | Yes  | 6.0   |
| Yes  | No  | No  | Yes   | No  | Yes                                    | Yes                              | Yes                              | 7.2  | 4.6   | Yes   | Yes                                     | Yes  | 112   | Yes  | No   | Yes  | 4.0   |
| Yes  | Yes   | Yes   | Yes   | Yes   | No                                     | Yes                              | Yes                              | 14.4   | 4.3   | No  | No                                      | Yes  | 98  | Yes  | Yes  | No   | n.a.  |
| Yes  | No  | No  | No  | No  | No                                     | Yes                              | Yes                              | 26.0   | 26.0  | No  | No                                      | Yes  | 180   | Yes  | Yes  | No   | n.a.  |
| Yes  | No  | No  | No  | No  | No                                     | No                               | No                               | 4.3  | 4.3   | No  | No                                      | Yes  | 183   | Yes  | Yes  | No   | n.a.  |

|                      |   |   | Hiring   |  |  |  |   |  | Wor  | king ho                     | ours  |   |                                |  |
|----------------------|---|---|--|--|--|--|---|--|--|-----------------------------|---|---|--------------------------------|--|
| Economy              | Fixed-term contracts prohibited<br>for permanent tasks? | Maximum length of fixed-term<br>contracts (months) <sup>a</sup> | Minimum wage for a cashier,<br>age 19, with one year of work<br>experience (US\$/month) <sup>b</sup> | Ratio of minimum wage to<br>value added per worker | Maximum length of<br>probationary period (months) <sup>c</sup> | Maximum number of working<br>days per week | Premium for night work<br>(% of hourly pay) | Premium for work on weekly<br>rest day (% of hourly pay) | Premium for overtime work<br>(% of hourly pay) | Restrictions on night work? | Whether non-pregnant and<br>non-nursing women can work<br>the same night hours as men | Restrictions on weekly holiday<br>work? | Restrictions on overtime work? | Paid annual leave<br>(working days) <sup>d</sup> |
| Germany              | No  | No limit  | 1,736.1  | 0.3  | 6.0  | 6.0  | 0.0   | 0.0  | 0.0  | No                          | Yes   | No                                      | No                             | 24.0   |
| Ghana                | No  | No limit  | 45.4   | 0.2  | n.a.   | 5.0  | 0.0   | 0.0  | 0.0  | No                          | Yes   | No                                      | No                             | 15.0   |
| Greece               | Yes   | No limit  | 687.5  | 0.3  | 12.0   | 6.0  | 25.0  | 75.0   | 27.5   | No                          | Yes   | Yes                                     | No                             | 22.3   |
| Grenada              | Yes   | No limit  | 250.4  | 0.2  | 1.0  | 6.0  | 0.0   | 0.0  | 50.0   | No                          | Yes   | No                                      | No                             | 13.3   |
| Guatemala            | Yes   | No limit  | 411.2  | 0.7  | 2.0  | 6.0  | 0.0   | 50.0   | 50.0   | Yes                         | Yes   | Yes                                     | Yes                            | 15.0   |
| Guinea               | No  | 24.0  | 50.0   | 0.7  | 1.0  | 6.0  | 20.0  | 0.0  | 30.0   | No                          | Yes   | Yes                                     | No                             | 30.0   |
| Guinea-Bissau        | Yes   | 12.0  | 0.0  | 0.0  | 1.0  | 6.0  | 25.0  | 50.0   | 0.0  | No                          | No  | No                                      | No                             | 21.0   |
| Guyana               | No  | No limit  | 202.9  | 0.4  | n.a.   | 5.5  | 0.0   | 0.0  | 50.0   | Yes                         | Yes   | Yes                                     | Yes                            | 12.0   |
| Haiti                | No  | No limit  | 154.1  | 1.5  | 0.0  | 6.0  | 50.0  | 50.0   | 50.0   | No                          | Yes   | No                                      | No                             | 13.0   |
| Honduras             | Yes   | 24.0  | 460.4  | 1.6  | 2.0  | 6.0  | 25.0  | 100.0  | 37.5   | Yes                         | Yes   | No                                      | No                             | 16.7   |
| Hong Kong SAR, China | No  | No limit  | 885.3  | 0.2  | 1.0  | 6.0  | 0.0   | 0.0  | 0.0  | No                          | Yes   | No                                      | No                             | 10.3   |
| Hungary              | No  | 60.0  | 465.9  | 0.3  | 3.0  | 5.0  | 15.0  | 50.0   | 50.0   | No                          | Yes   | No                                      | Yes                            | 21.3   |
| Iceland              | No  | 24.0  | 2,079.3  | 0.3  | 3.0  | 6.0  | 0.9   | 0.8  | 1.4  | No                          | Yes   | No                                      | No                             | 24.0   |
| India (Delhi)        | No  | No limit  | 217.6  | 1.0  | 3.0  | 6.0  | 0.0   | 0.0  | 100.0  | Yes                         | No  | Yes                                     | Yes                            | 15.0   |
| India (Mumbai)       | No  | No limit  | 134.1  | 0.6  | 3.0  | 6.0  | 0.0   | 0.0  | 100.0  | Yes                         | No  | Yes                                     | Yes                            | 21.0   |
| Indonesia (Jakarta)  | Yes   | 36.0  | 248.9  | 0.6  | 3.0  | 6.0  | 0.0   | 0.0  | 75.0   | No                          | Yes   | No                                      | No                             | 12.0   |
| Indonesia (Surabaya) | Yes   | 36.0  | 244.5  | 0.6  | 3.0  | 6.0  | 0.0   | 0.0  | 75.0   | No                          | Yes   | No                                      | No                             | 12.0   |
| Iran, Islamic Rep.   | No  | No limit  | 300.8  | 0.5  | 1.0  | 6.0  | 35.0  | 40.0   | 40.0   | No                          | Yes   | No                                      | No                             | 24.0   |
| Iraq                 | Yes   | 12.0  | 120.4  | 0.1  | 3.0  | 6.0  | 0.0   | 50.0   | 50.0   | Yes                         | No  | No                                      | No                             | 23.0   |
| Ireland              | No  | No limit  | 1,832.8  | 0.3  | 12.0   | 6.0  | 0.0   | 0.0  | 0.0  | No                          | Yes   | No                                      | No                             | 20.0   |
| Israel               | No  | No limit  | 1,280.4  | 0.3  | n.a.   | 5.5  | 0.0   | 50.0   | 25.0   | No                          | Yes   | Yes                                     | No                             | 18.0   |
| Italy                | No  | 36.0  | 1,973.7  | 0.5  | 2.0  | 6.0  | 15.0  | 30.0   | 15.0   | No                          | Yes   | No                                      | No                             | 26.0   |
| Jamaica              | No  | No limit  | 213.7  | 0.4  | 3.0  | 6.0  | 0.0   | 100.0  | 0.0  | No                          | Yes   | No                                      | No                             | 11.7   |
| Japan (Osaka)        | No  | No limit  | 1,329.5  | 0.3  | n.a.   | 6.0  | 25.0  | 35.0   | 25.0   | No                          | Yes   | No                                      | Yes                            | 15.3   |
| Japan (Tokyo)        | No  | No limit  | 1,403.3  | 0.3  | n.a.   | 6.0  | 25.0  | 35.0   | 25.0   | No                          | Yes   | No                                      | Yes                            | 15.3   |
| Jordan               | No  | No limit  | 299.4  | 0.6  | 3.0  | 6.0  | 0.0   | 50.0   | 25.0   | Yes                         | No  | No                                      | Yes                            | 18.7   |
| Kazakhstan           | No  | No limit  | 91.4   | 0.1  | 3.0  | 6.0  | 50.0  | 50.0   | 50.0   | No                          | Yes   | No                                      | No                             | 18.0   |
| Kenya                | No  | No limit  | 233.2  | 1.1  | 12.0   | 6.0  | 0.0   | 0.0  | 50.0   | No                          | Yes   | No                                      | No                             | 21.0   |
| Kiribati             | No  | No limit  | 173.7  | 0.5  | n.a.   | 5.0  | 0.0   | 0.0  | 0.0  | Yes                         | Yes   | No                                      | Yes                            | 30.0   |
| Korea, Rep.          | No  | 24.0  | 967.7  | 0.3  | 3.0  | 6.0  | 50.0  | 50.0   | 50.0   | No                          | Yes   | No                                      | No                             | 17.0   |
| Kosovo               | No  | No limit  | 150.0  | 0.3  | 6.0  | 6.0  | 30.0  | 50.0   | 30.0   | No                          | Yes   | No                                      | No                             | 21.0   |
| Kuwait               | No  | No limit  | 198.6  | 0.0  | 3.0  | 6.0  | 0.0   | 50.0   | 25.0   | No                          | No  | Yes                                     | Yes                            | 30.0   |

|  |   | F   | Redunda   | ncy rule  | s                           |                                  |                                  | Redun<br>co  |  |   |   |  | Job   | quality                                      |  |  |   |
|--|---|---|---|---|-----------------------------|----------------------------------|----------------------------------|--|--|---|---|--|---|--|--|--|---|
| Dismissal due to redundancy<br>allowed by law? | Third-party notification if<br>1 worker is dismissed? | Third-party approval if 1 worker<br>is dismissed? | Third-party notification if<br>9 workers are dismissed? | Third-party approval if<br>9 workers are dismissed? | Retraining or reassignment? | Priority rules for redundancies? | Priority rules for reemployment? | Notice period for redundancy<br>dismissal (weeks of salary) <sup>d</sup> | S everance pay for redundancy dismissal (weeks of salary) <sup>d</sup> | Equal remuneration for work of equal value? | Gender non-discrimination in<br>hiring? | Paid/unpaid maternity leave<br>mandated by law? <sup>f</sup> | Minimum length of maternity<br>leave (calendar days) <sup>g</sup> | Receive 100% of wages on<br>maternity leave? | Availability of five fully paid<br>days of sick leave? | Whether an unemployment<br>protection scheme exists after<br>one year of employment <sup>i</sup> | Minimum duration of<br>contribution period (in months)<br>for unemployment protection |
| Yes  | Yes   | No  | Yes   | No  | Yes                         | Yes                              | No                               | 10.0   | 11.6   | No  | Yes                                     | Yes  | 98  | Yes  | Yes  | Yes  | 12.0  |
| Yes  | Yes   | Yes   | Yes   | Yes   | No                          | No                               | No                               | 3.6  | 46.2   | No  | No                                      | Yes  | 84  | Yes  | No   | No   | n.a.  |
| Yes  | No  | No  | Yes   | Yes   | No                          | Yes                              | No                               | 0.0  | 15.9   | Yes   | Yes                                     | Yes  | 119   | Yes  | No   | Yes  | 4.0   |
| Yes  | No  | No  | No  | No  | No                          | No                               | No                               | 7.2  | 5.3  | Yes   | Yes                                     | Yes  | 84  | No   | Yes  | No   | n.a.  |
| Yes  | No  | No  | No  | No  | No                          | No                               | No                               | 0.0  | 27.0   | No  | No                                      | Yes  | 84  | Yes  | Yes  | No   | n.a.  |
| Yes  | Yes   | No  | Yes   | No  | No                          | No                               | No                               | 4.3  | 5.8  | Yes   | Yes                                     | Yes  | 98  | Yes  | No   | No   | n.a.  |
| Yes  | Yes   | Yes   | Yes   | Yes   | No                          | Yes                              | Yes                              | 0.0  | 26.0   | No  | No                                      | Yes  | 60  | Yes  | Yes  | No   | n.a.  |
| Yes  | Yes   | No  | Yes   | No  | No                          | No                               | No                               | 4.3  | 7.0  | Yes   | Yes                                     | Yes  | 91  | No   | No   | No   | n.a.  |
| Yes  | No  | No  | No  | No  | No                          | No                               | No                               | 10.1   | 0.0  | No  | No                                      | Yes  | 42  | Yes  | Yes  | No   | n.a.  |
| Yes  | Yes   | Yes   | Yes   | Yes   | No                          | Yes                              | No                               | 7.2  | 23.1   | No  | Yes                                     | Yes  | 84  | Yes  | Yes  | No   | n.a.  |
| Yes  | No  | No  | No  | No  | No                          | No                               | No                               | 4.3  | 1.4  | No  | Yes                                     | Yes  | 70  | No   | No   | Yes  | 0.0   |
| Yes  | No  | No  | No  | No  | No                          | No                               | No                               | 6.2  | 7.2  | No  | Yes                                     | Yes  | 168   | No   | Yes  | Yes  | 12.0  |
| Yes  | No  | No  | No  | No  | No                          | No                               | No                               | 13.0   | 0.0  | Yes   | Yes                                     | Yes  | 90  | No   | Yes  | Yes  | 3.0   |
| Yes  | Yes   | No  | Yes   | No  | No                          | Yes                              | Yes                              | 4.3  | 11.4   | No  | Yes                                     | Yes  | 182   | Yes  | No   | No   | n.a.  |
| Yes  | Yes   | No  | Yes   | No  | No                          | Yes                              | Yes                              | 4.3  | 11.4   | No  | Yes                                     | Yes  | 182   | Yes  | No   | No   | n.a.  |
| Yes  | Yes   | Yes   | Yes   | Yes   | Yes                         | No                               | No                               | 0.0  | 57.8   | No  | No                                      | Yes  | 90  | Yes  | Yes  | No   | n.a.  |
| Yes  | Yes   | Yes   | Yes   | Yes   | Yes                         | No                               | No                               | 0.0  | 57.8   | No  | No                                      | Yes  | 90  | Yes  | Yes  | No   | n.a.  |
| Yes  | Yes   | Yes   | Yes   | Yes   | No                          | No                               | No                               | 0.0  | 23.1   | No  | No                                      | Yes  | 270   | No   | No   | Yes  | 6.0   |
| Yes  | Yes   | Yes   | Yes   | Yes   | No                          | No                               | No                               | 0.0  | 10.7   | No  | Yes                                     | Yes  | 98  | Yes  | Yes  | No   | n.a.  |
| Yes  | No  | No  | Yes   | No  | No                          | No                               | No                               | 3.7  | 10.7   | Yes   | Yes                                     | Yes  | 182   | No   | No   | No   | 24.0  |
| Yes  | No  | No  | No  | No  | No                          | No                               | No                               | 4.3  | 23.1   | Yes   | Yes                                     | Yes  | 98  | Yes  | No   | Yes  | 12.0  |
| Yes  | Yes   | No  | Yes   | No  | Yes                         | Yes                              | Yes                              | 4.5  | 0.0  | Yes   | No                                      | Yes  | 150   | No   | No   | Yes  | 3.0   |
| Yes  | No  | No  | No  | No  | No                          | No                               | No                               | 4.0  | 10.0   | No  | No                                      | Yes  | 56  | Yes  | Yes  | No   | n.a.  |
| Yes  | No  | No  | No  | No  | No                          | No                               | No                               | 4.3  | 0.0  | No  | Yes                                     | Yes  | 98  | No   | No   | Yes  | 12.0  |
| Yes  | No  | No  | No  | No  | No                          | No                               | No                               | 4.3  | 0.0  | No  | Yes                                     | Yes  | 98  | No   | No   | Yes  | 12.0  |
| Yes  | Yes   | Yes   | Yes   | Yes   | No                          | No                               | Yes                              | 4.3  | 0.0  | No  | No                                      | Yes  | 70  | Yes  | Yes  | No   | 36.0  |
| Yes  | Yes   | No  | Yes   | No  | No                          | No                               | No                               | 4.3  | 4.3  | No  | Yes                                     | Yes  | 126   | Yes  | Yes  | Yes  | 0.0   |
| Yes  | Yes   | No  | Yes   | No  | No                          | Yes                              | No                               | 4.3  | 2.1  | Yes   | Yes                                     | Yes  | 90  | Yes  | Yes  | No   | n.a.  |
| Yes  | Yes   | No  | Yes   | No  | Yes                         | No                               | No                               | 3.7  | 0.0  | Yes   | Yes                                     | Yes  | 84  | No   | Yes  | No   | n.a.  |
| Yes  | Yes   | No  | Yes   | No  | No                          | No                               | Yes                              | 4.3  | 23.1   | No  | Yes                                     | Yes  | 90  | Yes  | No   | Yes  | 6.0   |
| Yes  | No  | No  | No  | No  | Yes                         | Yes                              | Yes                              | 4.3  | 7.2  | Yes   | Yes                                     | Yes  | 270   | No   | Yes  | No   | n.a.  |
| Yes  | No  | No  | No  | No  | No                          | No                               | No                               | 13.0   | 15.1   | No  | No                                      | Yes  | 70  | Yes  | Yes  | Yes  | 6.0   |

|                       |   |   | Hiring   |  |  |  |   |  | Wor  | king ho                     | urs   |   |                                |  |
|-----------------------|---|---|--|--|--|--|---|--|--|-----------------------------|---|---|--------------------------------|--|
| Economy               | Fixed-term contracts prohibited<br>for permanent tasks? | Maximum length of fixed-term<br>contracts (months) <sup>a</sup> | Minimum wage for a cashier,<br>age 19, with one year of work<br>experience (US\$/month) <sup>b</sup> | Ratio of minimum wage to<br>value added per worker | Maximum length of<br>probationary period (months) <sup>c</sup> | Maximum number of working<br>days per week | Premium for night work<br>(% of hourly pay) | Premium for work on weekly<br>rest day (% of hourly pay) | Premium for overtime work<br>(% of hourly pay) | Restrictions on night work? | Whether non-pregnant and<br>non-nursing women can work<br>the same night hours as men | Restrictions on weekly holiday<br>work? | Restrictions on overtime work? | Paid annual leave<br>(working days) <sup>d</sup> |
| Kyrgyz Republic       | Yes   | 60.0  | 17.4   | 0.1  | 3.0  | 6.0  | 50.0  | 100.0  | 50.0   | No                          | Yes   | No                                      | No                             | 20.0   |
| Lao PDR               | No  | 36.0  | 105.8  | 0.4  | 2.0  | 6.0  | 15.0  | 150.0  | 50.0   | No                          | Yes   | No                                      | No                             | 15.0   |
| Latvia                | Yes   | 60.0  | 434.6  | 0.2  | 3.0  | 5.5  | 50.0  | 0.0  | 100.0  | No                          | Yes   | No                                      | No                             | 20.0   |
| Lebanon               | No  | 24.0  | 438.9  | 0.5  | 3.0  | 5.5  | 0.0   | 50.0   | 50.0   | No                          | Yes   | No                                      | Yes                            | 15.0   |
| Lesotho               | No  | No limit  | 140.7  | 0.8  | 4.0  | 6.0  | 0.0   | 100.0  | 25.0   | Yes                         | Yes   | No                                      | No                             | 12.0   |
| Liberia               | No  | No limit  | 141.4  | 2.5  | 3.0  | 5.5  | 0.0   | 0.0  | 50.0   | No                          | Yes   | No                                      | Yes                            | 16.5   |
| Libya                 | No  | 48.0  | 323.7  | 0.5  | 1.0  | 6.0  | 0.0   | 0.0  | 50.0   | No                          | Yes   | No                                      | No                             | 30.0   |
| Lithuania             | No  | 60.0  | 433.5  | 0.2  | 3.0  | 5.5  | 50.0  | 100.0  | 50.0   | No                          | Yes   | No                                      | No                             | 20.7   |
| Luxembourg            | Yes   | 24.0  | 2,764.4  | 0.3  | 6.0  | 5.5  | 0.0   | 70.0   | 40.0   | No                          | Yes   | Yes                                     | No                             | 25.0   |
| Macedonia, FYR        | No  | 60.0  | 262.5  | 0.4  | 6.0  | 6.0  | 35.0  | 50.0   | 35.0   | Yes                         | Yes   | No                                      | No                             | 20.0   |
| Madagascar            | Yes   | 24.0  | 55.7   | 0.9  | 3.0  | 6.0  | 30.0  | 40.0   | 30.0   | No                          | Yes   | No                                      | No                             | 24.0   |
| Malawi                | Yes   | No limit  | 27.5   | 0.5  | 12.0   | 6.0  | 0.0   | 0.0  | 50.0   | No                          | Yes   | No                                      | No                             | 18.0   |
| Malaysia              | No  | No limit  | 257.2  | 0.2  | n.a.   | 6.0  | 0.0   | 100.0  | 50.0   | No                          | Yes   | No                                      | No                             | 13.3   |
| Maldives              | No  | 24.0  | 0.0  | 0.0  | 3.0  | 6.0  | 0.0   | 50.0   | 25.0   | No                          | Yes   | No                                      | No                             | 30.0   |
| Mali                  | Yes   | 72.0  | 67.4   | 0.5  | 6.0  | 6.0  | 0.0   | 0.0  | 10.0   | No                          | Yes   | No                                      | No                             | 22.0   |
| Malta                 | No  | 48.0  | 837.4  | 0.3  | 6.0  | 6.0  | 0.0   | 100.0  | 50.0   | No                          | Yes   | No                                      | No                             | 24.0   |
| Marshall Islands      | No  | No limit  | 517.5  | 0.8  | n.a.   | 7.0  | 0.0   | 0.0  | 0.0  | No                          | Yes   | No                                      | No                             | 0.0  |
| Mauritania            | No  | 24.0  | 90.8   | 0.6  | 1.0  | 6.0  | 0.0   | 0.0  | 15.0   | No                          | Yes   | Yes                                     | No                             | 18.0   |
| Mauritius             | No  | 24.0  | 236.8  | 0.2  | n.a.   | 6.0  | 0.0   | 100.0  | 50.0   | No                          | Yes   | No                                      | No                             | 17.0   |
| Mexico (Mexico City)  | Yes   | No limit  | 151.7  | 0.1  | 1.0  | 6.0  | 0.0   | 25.0   | 100.0  | No                          | Yes   | No                                      | Yes                            | 12.0   |
| Mexico (Monterrey)    | Yes   | No limit  | 151.7  | 0.1  | 1.0  | 6.0  | 0.0   | 25.0   | 100.0  | No                          | Yes   | No                                      | Yes                            | 12.0   |
| Micronesia, Fed. Sts. | No  | No limit  | 361.7  | 0.7  | n.a.   | 7.0  | 0.0   | 0.0  | 50.0   | No                          | Yes   | No                                      | No                             | 0.0  |
| Moldova               | Yes   | No limit  | 110.4  | 0.5  | 0.5  | 6.0  | 50.0  | 100.0  | 50.0   | Yes                         | Yes   | Yes                                     | No                             | 20.0   |
| Mongolia              | No  | No limit  | 116.9  | 0.3  | 3.0  | 5.0  | 0.0   | 50.0   | 50.0   | No                          | Yes   | No                                      | Yes                            | 16.0   |
| Montenegro            | No  | 24.0  | 218.9  | 0.3  | 6.0  | 6.0  | 40.0  | 0.0  | 40.0   | No                          | No  | No                                      | No                             | 20.7   |
| Morocco               | Yes   | 12.0  | 268.3  | 0.8  | 1.5  | 6.0  | 0.0   | 0.0  | 25.0   | No                          | Yes   | Yes                                     | No                             | 19.5   |
| Mozambique            | Yes   | 72.0  | 103.4  | 1.3  | 3.0  | 6.0  | 25.0  | 100.0  | 50.0   | No                          | Yes   | Yes                                     | No                             | 24.0   |
| Myanmar               | No  | No limit  | 68.3   | 0.4  | n.a.   | 6.0  | 0.0   | 100.0  | 100.0  | Yes                         | Yes   | No                                      | No                             | 10.0   |
| Namibia               | No  | No limit  | 0.0  | 0.0  | n.a.   | 5.5  | 6.0   | 100.0  | 50.0   | No                          | Yes   | No                                      | No                             | 20.0   |
| Nepal                 | Yes   | No limit  | 89.1   | 0.9  | 12.0   | 6.0  | 0.0   | 50.0   | 50.0   | No                          | No  | No                                      | No                             | 18.0   |
| Netherlands           | No  | 24.0  | 931.8  | 0.2  | 2.0  | 5.5  | 0.0   | 0.0  | 0.0  | No                          | Yes   | No                                      | No                             | 20.0   |
| New Zealand           | No  | No limit  | 1,942.8  | 0.4  | 3.0  | 7.0  | 0.0   | 0.0  | 0.0  | No                          | Yes   | No                                      | No                             | 20.0   |

|  |   |   |   |   |  |                                  |                                  | Rodum  | dancy   |   |   |  |   |  |  |  |   |
|--|---|---|---|---|--|----------------------------------|----------------------------------|--|---|---|---|--|---|--|--|--|---|
|  |   | F   | Redunda   | ncy rule  | s  |                                  |                                  | Redun<br>co  |   |   |   |  | Job   | quality                                      |  |  |   |
| Dismissal due to redundancy<br>allowed by law? | Third-party notification if<br>1 worker is dismissed? | Third-party approval if 1 worker<br>is dismissed? | Third-party notification if<br>9 workers are dismissed? | Third-party approval if<br>9 workers are dismissed? | Retraining or reassignment? <sup>e</sup> | Priority rules for redundancies? | Priority rules for reemployment? | Notice period for redundancy<br>dismissal (weeks of salary) <sup>d</sup> | S everance pay for redundancy<br>dismissal (weeks of salary) <sup>d</sup> | Equal remuneration for work of equal value? | Gender non-discrimination in<br>hiring? | Paid/unpaid maternity leave<br>mandated by law? <sup>f</sup> | Minimum length of maternity<br>leave (calendar days) <sup>g</sup> | Receive 100% of wages on<br>maternity leave? | Availability of five fully paid<br>days of sick leave? | Whether an unemployment<br>protection scheme exists after<br>one year of employment <sup>i</sup> | Minimum duration of<br>contribution period (in months)<br>for unemployment protection |
| Yes  | No  | No  | No  | No  | No                                       | No                               | No                               | 4.3  | 13.0  | No  | No                                      | Yes  | 126   | No   | No   | Yes  | 12.0  |
| Yes  | Yes   | No  | Yes   | No  | No                                       | No                               | No                               | 6.4  | 27.7  | No  | No                                      | Yes  | 105   | Yes  | Yes  | No   | n.a.  |
| Yes  | No  | No  | No  | No  | Yes                                      | Yes                              | No                               | 4.3  | 8.7   | Yes   | Yes                                     | Yes  | 112   | No   | No   | Yes  | 12.0  |
| Yes  | Yes   | No  | Yes   | No  | No                                       | Yes                              | Yes                              | 8.7  | 0.0   | No  | No                                      | Yes  | 70  | Yes  | Yes  | No   | n.a.  |
| Yes  | No  | No  | No  | No  | No                                       | No                               | No                               | 4.3  | 10.7  | Yes   | No                                      | Yes  | 84  | Yes  | Yes  | No   | n.a.  |
| Yes  | Yes   | No  | Yes   | No  | No                                       | Yes                              | Yes                              | 4.3  | 21.3  | Yes   | Yes                                     | Yes  | 98  | Yes  | Yes  | No   | n.a.  |
| Yes  | Yes   | No  | Yes   | No  | No                                       | No                               | No                               | 4.3  | 15.2  | Yes   | No                                      | Yes  | 98  | Yes  | Yes  | No   | n.a.  |
| Yes  | No  | No  | No  | No  | Yes                                      | Yes                              | No                               | 8.7  | 15.9  | Yes   | Yes                                     | Yes  | 126   | Yes  | Yes  | No   | 18.0  |
| Yes  | Yes   | No  | Yes   | No  | No                                       | No                               | Yes                              | 17.3   | 4.3   | Yes   | Yes                                     | Yes  | 112   | Yes  | Yes  | Yes  | 6.0   |
| Yes  | No  | No  | No  | No  | No                                       | No                               | No                               | 4.3  | 8.7   | No  | Yes                                     | Yes  | 270   | Yes  | Yes  | Yes  | 12.0  |
| Yes  | No  | No  | Yes   | Yes   | No                                       | Yes                              | Yes                              | 5.8  | 8.9   | No  | No                                      | Yes  | 98  | Yes  | Yes  | No   | n.a.  |
| Yes  | No  | No  | No  | No  | No                                       | No                               | No                               | 4.3  | 12.3  | Yes   | Yes                                     | Yes  | 56  | Yes  | Yes  | No   | n.a.  |
| Yes  | No  | No  | Yes   | No  | No                                       | No                               | No                               | 6.7  | 17.2  | No  | No                                      | Yes  | 60  | Yes  | Yes  | No   | n.a.  |
| Yes  | No  | No  | No  | No  | No                                       | No                               | No                               | 7.2  | 0.0   | No  | Yes                                     | Yes  | 60  | Yes  | Yes  | No   | n.a.  |
| Yes  | Yes   | No  | Yes   | No  | No                                       | Yes                              | Yes                              | 4.3  | 9.3   | No  | No                                      | Yes  | 98  | Yes  | Yes  | No   | n.a.  |
| Yes  | No  | No  | No  | No  | No                                       | Yes                              | Yes                              | 7.3  | 0.0   | Yes   | Yes                                     | Yes  | 126   | No   | Yes  | Yes  | 6.0   |
| Yes  | No  | No  | No  | No  | No                                       | No                               | No                               | 0.0  | 0.0   | No  | No                                      | No   | n.a.  | n.a.   | No   | No   | n.a.  |
| Yes  | Yes   | No  | Yes   | No  | No                                       | Yes                              | Yes                              | 4.3  | 6.1   | No  | Yes                                     | Yes  | 98  | Yes  | Yes  | No   | n.a.  |
| Yes  | Yes   | No  | Yes   | No  | No                                       | Yes                              | No                               | 4.3  | 69.3  | Yes   | Yes                                     | Yes  | 98  | Yes  | Yes  | Yes  | 6.0   |
| Yes  | Yes   | Yes   | Yes   | Yes   | No                                       | Yes                              | Yes                              | 0.0  | 22.0  | No  | Yes                                     | Yes  | 84  | Yes  | No   | No   | n.a.  |
| Yes  | Yes   | Yes   | Yes   | Yes   | No                                       | Yes                              | Yes                              | 0.0  | 22.0  | No  | Yes                                     | Yes  | 84  | Yes  | No   | No   | n.a.  |
| Yes  | No  | No  | No  | No  | No                                       | No                               | No                               | 0.0  | 0.0   | No  | No                                      | No   | n.a.  | n.a.   | No   | No   | n.a.  |
| Yes  | Yes   | No  | Yes   | No  | Yes                                      | Yes                              | No                               | 8.7  | 15.0  | No  | Yes                                     | Yes  | 126   | Yes  | Yes  | Yes  | 9.0   |
| Yes  | No  | No  | No  | No  | No                                       | No                               | No                               | 4.3  | 4.3   | No  | No                                      | Yes  | 120   | Yes  | Yes  | Yes  | 9.0   |
| Yes  | No  | No  | No  | No  | Yes                                      | No                               | No                               | 4.3  | 6.9   | Yes   | Yes                                     | Yes  | 45  | Yes  | Yes  | Yes  | 12.0  |
| Yes  | Yes   | Yes   | Yes   | Yes   | Yes                                      | Yes                              | Yes                              | 7.2  | 13.5  | Yes   | Yes                                     | Yes  | 98  | Yes  | No   | No   | 36.0  |
| Yes  | Yes   | No  | Yes   | No  | No                                       | No                               | No                               | 4.3  | 33.2  | No  | No                                      | Yes  | 60  | Yes  | No   | No   | n.a.  |
| Yes  | No  | No  | No  | No  | No                                       | No                               | No                               | 4.3  | 18.8  | No  | No                                      | Yes  | 98  | No   | Yes  | No   | 36.0  |
| Yes  | Yes   | No  | Yes   | No  | No                                       | No                               | No                               | 4.3  | 5.3   | Yes   | Yes                                     | Yes  | 84  | Yes  | Yes  | No   | n.a.  |
| Yes  | Yes   | Yes   | Yes   | Yes   | No                                       | Yes                              | Yes                              | 4.3  | 22.9  | No  | No                                      | Yes  | 52  | Yes  | No   | No   | n.a.  |
| Yes  | Yes   | Yes   | Yes   | Yes   | Yes                                      | Yes                              | No                               | 8.7  | 7.2   | Yes   | Yes                                     | Yes  | 112   | Yes  | No   | Yes  | 6.0   |
| Yes  | No  | No  | No  | No  | Yes                                      | No                               | No                               | 0.0  | 0.0   | No  | Yes                                     | No   | n.a.  | No   | Yes  | No   | n.a.  |

|  |   |   | Hiring   |  |  |  |   |  | Wor  | king ho                     | urs   |   |                                |  |
|--|---|---|--|--|--|--|---|--|--|-----------------------------|---|---|--------------------------------|--|
| Economy                                | Fixed-term contracts prohibited<br>for permanent tasks? | Maximum length of fixed-term<br>contracts (months) <sup>a</sup> | Minimum wage for a cashier,<br>age 19, with one year of work<br>experience (US\$/month) <sup>b</sup> | Ratio of minimum wage to<br>value added per worker | Maximum length of<br>probationary period (months) <sup>c</sup> | Maximum number of working<br>days per week | Premium for night work<br>(% of hourly pay) | Premium for work on weekly<br>rest day (% of hourly pay) | Premium for overtime work<br>(% of hourly pay) | Restrictions on night work? | Whether non-pregnant and<br>non-nursing women can work<br>the same night hours as men | Restrictions on weekly holiday<br>work? | Restrictions on overtime work? | Paid annual leave<br>(working days) <sup>d</sup> |
| Nicaragua                              | No  | No limit  | 227.3  | 0.9  | 1.0  | 6.0  | 0.0   | 100.0  | 100.0  | Yes                         | Yes   | Yes                                     | Yes                            | 30.0   |
| Niger                                  | Yes   | 48.0  | 52.6   | 0.8  | 6.0  | 6.0  | 37.5  | 0.0  | 10.0   | No                          | Yes   | No                                      | No                             | 22.0   |
| Nigeria (Kano)                         | No  | No limit  | 81.8   | 0.2  | n.a.   | 6.0  | 0.0   | 0.0  | 0.0  | No                          | Yes   | No                                      | No                             | 6.0  |
| Nigeria (Lagos)                        | No  | No limit  | 81.8   | 0.2  | n.a.   | 6.0  | 0.0   | 0.0  | 0.0  | No                          | Yes   | No                                      | No                             | 6.0  |
| Norway                                 | No  | 48.0  | 3,286.3  | 0.3  | 6.0  | 6.0  | 0.0   | 0.0  | 40.0   | Yes                         | Yes   | Yes                                     | No                             | 21.0   |
| Oman <sup>h</sup>                      | No  | No limit  | 845.3  | 0.5  | 3.0  | 5.0  | 50.0  | 100.0  | 25.0   | Yes                         | No  | No                                      | Yes                            | 22.0   |
| Pakistan (Karachi)                     | Yes   | 9.0   | 129.8  | 0.6  | 3.0  | 6.0  | 0.0   | 100.0  | 100.0  | Yes                         | No  | Yes                                     | No                             | 14.0   |
| Pakistan (Lahore)                      | Yes   | 9.0   | 129.8  | 0.6  | 3.0  | 6.0  | 0.0   | 100.0  | 100.0  | Yes                         | No  | Yes                                     | No                             | 14.0   |
| Palau                                  | No  | No limit  | 693.5  | 0.5  | n.a.   | 7.0  | 0.0   | 0.0  | 0.0  | No                          | Yes   | No                                      | No                             | 0.0  |
| Panama                                 | Yes   | 12.0  | 558.8  | 0.4  | 3.0  | 6.0  | 13.0  | 50.0   | 50.0   | No                          | Yes   | Yes                                     | Yes                            | 22.0   |
| Papua New Guinea                       | No  | No limit  | 213.0  | 0.6  | n.a.   | 6.0  | 0.0   | 0.0  | 50.0   | No                          | Yes   | No                                      | No                             | 11.0   |
| Paraguay                               | Yes   | No limit  | 365.0  | 0.7  | 1.0  | 6.0  | 30.0  | 100.0  | 50.0   | Yes                         | Yes   | No                                      | Yes                            | 20.0   |
| Peru                                   | Yes   | 60.0  | 258.3  | 0.3  | 3.0  | 6.0  | 35.0  | 100.0  | 25.0   | No                          | Yes   | No                                      | No                             | 13.0   |
| Philippines                            | No  | No limit  | 293.5  | 0.6  | 6.0  | 6.0  | 10.0  | 30.0   | 25.0   | No                          | Yes   | No                                      | No                             | 5.0  |
| Poland                                 | No  | 33.0  | 540.2  | 0.4  | 3.0  | 5.5  | 20.0  | 100.0  | 50.0   | No                          | Yes   | No                                      | No                             | 22.0   |
| Portugal                               | Yes   | 36.0  | 735.2  | 0.3  | 3.0  | 6.0  | 25.0  | 50.0   | 31.3   | No                          | Yes   | Yes                                     | No                             | 22.0   |
| Puerto Rico (U.S.)                     | No  | No limit  | 1,256.7  | 0.3  | 9.0  | 7.0  | 0.0   | 100.0  | 50.0   | No                          | Yes   | No                                      | No                             | 11.0   |
| Qatar                                  | No  | No limit  | 0.0  | 0.0  | 6.0  | 6.0  | 0.0   | 0.0  | 25.0   | Yes                         | Yes   | No                                      | Yes                            | 22.0   |
| Romania                                | Yes   | 60.0  | 365.7  | 0.3  | 3.0  | 5.0  | 25.0  | 100.0  | 75.0   | No                          | Yes   | No                                      | No                             | 20.0   |
| Russian Federation<br>(Moscow)         | Yes   | 60.0  | 299.0  | 0.3  | 3.0  | 6.0  | 20.0  | 100.0  | 50.0   | No                          | Yes   | Yes                                     | No                             | 22.0   |
| Russian Federation<br>(St. Petersburg) | Yes   | 60.0  | 272.5  | 0.2  | 3.0  | 6.0  | 20.0  | 100.0  | 50.0   | No                          | Yes   | Yes                                     | No                             | 22.0   |
| Rwanda                                 | No  | No limit  | 0.0  | 0.0  | 6.0  | 6.0  | 0.0   | 0.0  | 0.0  | No                          | Yes   | No                                      | No                             | 19.3   |
| Samoa                                  | No  | No limit  | 207.6  | 0.4  | 3.0  | 6.0  | 0.0   | 0.0  | 50.0   | No                          | Yes   | No                                      | No                             | 10.0   |
| San Marino                             | Yes   | 18.0  | 2,147.1  | 0.4  | 1.6  | 6.0  | 35.0  | 0.0  | 26.3   | No                          | Yes   | No                                      | No                             | 26.0   |
| São Tomé and Príncipe                  | Yes   | 36.0  | 71.0   | 0.3  | 1.0  | 6.0  | 25.0  | 100.0  | 37.5   | No                          | No  | Yes                                     | No                             | 26.0   |
| Saudi Arabia                           | No  | 48.0  | 0.0  | 0.0  | 3.0  | 6.0  | 0.0   | 50.0   | 50.0   | No                          | No  | Yes                                     | No                             | 23.3   |
| Senegal                                | Yes   | 24.0  | 160.9  | 1.1  | 2.0  | 6.0  | 38.0  | 0.0  | 10.0   | No                          | Yes   | Yes                                     | Yes                            | 24.3   |
| Serbia                                 | Yes   | 24.0  | 212.0  | 0.3  | 6.0  | 6.0  | 26.0  | 110.0  | 26.0   | No                          | Yes   | No                                      | No                             | 20.0   |
| Seychelles                             | No  | No limit  | 575.5  | 0.3  | 6.0  | 6.0  | 0.0   | 100.0  | 50.0   | No                          | Yes   | No                                      | No                             | 21.0   |
| Sierra Leone                           | Yes   | No limit  | 84.5   | 1.1  | 6.0  | 5.5  | 15.0  | 100.0  | 50.0   | No                          | Yes   | No                                      | No                             | 23.0   |
| Singapore                              | No  | No limit  | 0.0  | 0.0  | 6.0  | 6.0  | 0.0   | 100.0  | 50.0   | No                          | Yes   | No                                      | No                             | 10.7   |

|  |   |   |   |   |                              |                                  |                                  | Deduc  | dan ar  |   |   |  |   |  |  |  |   |
|--|---|---|---|---|------------------------------|----------------------------------|----------------------------------|--|---|---|---|--|---|--|--|--|---|
|  |   | F   | Redunda   | ncy rule  | s                            |                                  |                                  | Redun<br>co  |   |   |   |  | Job   | quality                                      |  |  |   |
| Dismissal due to redundancy<br>allowed by law? | Third-party notification if<br>1 worker is dismissed? | Third-party approval if 1 worker<br>is dismissed? | Third-party notification if<br>9 workers are dismissed? | Third-party approval if<br>9 workers are dismissed? | Retraining or reassignment?° | Priority rules for redundancies? | Priority rules for reemployment? | Notice period for redundancy<br>dismissal (weeks of salary) <sup>d</sup> | S everance pay for redundancy<br>dismissal (weeks of salary) <sup>d</sup> | Equal remuneration for work of equal value? | Gender non-discrimination in<br>hiring? | Paid/unpaid maternity leave<br>mandated by law? <sup>f</sup> | Minimum length of maternity<br>leave (calendar days) <sup>g</sup> | Receive 100% of wages on<br>maternity leave? | Availability of five fully paid<br>days of sick leave? | Whether an unemployment<br>protection scheme exists after<br>one year of employment <sup>i</sup> | Minimum duration of<br>contribution period (in months)<br>for unemployment protection |
| Yes  | No  | No  | No  | No  | No                           | No                               | No                               | 0.0  | 14.9  | No  | Yes                                     | Yes  | 84  | Yes  | No   | No   | n.a.  |
| Yes  | Yes   | No  | Yes   | No  | Yes                          | Yes                              | Yes                              | 4.3  | 9.7   | Yes   | Yes                                     | Yes  | 98  | Yes  | Yes  | No   | n.a.  |
| Yes  | No  | No  | Yes   | No  | No                           | Yes                              | No                               | 3.2  | 0.0   | No  | No                                      | Yes  | 84  | No   | Yes  | No   | n.a.  |
| Yes  | No  | No  | Yes   | No  | No                           | Yes                              | No                               | 3.2  | 0.0   | No  | No                                      | Yes  | 84  | No   | Yes  | No   | n.a.  |
| Yes  | No  | No  | No  | No  | Yes                          | Yes                              | Yes                              | 8.7  | 0.0   | Yes   | Yes                                     | Yes  | 343   | No   | Yes  | Yes  | 0.0   |
| No   | n.a.  | n.a.  | n.a.  | n.a.  | n.a.                         | n.a.                             | n.a.                             | n.a.   | n.a.  | No  | No                                      | Yes  | 50  | Yes  | Yes  | No   | n.a.  |
| Yes  | No  | No  | No  | No  | No                           | Yes                              | Yes                              | 4.3  | 22.9  | No  | No                                      | Yes  | 84  | Yes  | Yes  | No   | n.a.  |
| Yes  | No  | No  | No  | No  | No                           | Yes                              | Yes                              | 4.3  | 22.9  | No  | No                                      | Yes  | 84  | Yes  | Yes  | No   | n.a.  |
| Yes  | No  | No  | No  | No  | No                           | No                               | No                               | 0.0  | 0.0   | No  | No                                      | No   | n.a.  | n.a.   | No   | No   | n.a.  |
| Yes  | Yes   | Yes   | Yes   | Yes   | No                           | Yes                              | No                               | 0.0  | 18.1  | No  | No                                      | Yes  | 98  | Yes  | Yes  | No   | n.a.  |
| Yes  | No  | No  | No  | No  | No                           | No                               | No                               | 3.3  | 9.2   | No  | No                                      | Yes  | 0   | n.a.   | Yes  | No   | n.a.  |
| Yes  | Yes   | Yes   | Yes   | Yes   | No                           | No                               | Yes                              | 10.8   | 18.6  | Yes   | No                                      | Yes  | 126   | No   | Yes  | No   | n.a.  |
| Yes  | Yes   | Yes   | Yes   | Yes   | No                           | No                               | Yes                              | 0.0  | 11.4  | Yes   | No                                      | Yes  | 98  | Yes  | Yes  | No   | n.a.  |
| Yes  | Yes   | No  | Yes   | No  | No                           | Yes                              | No                               | 4.3  | 23.1  | Yes   | No                                      | Yes  | 60  | Yes  | No   | No   | n.a.  |
| Yes  | No  | No  | No  | No  | No                           | Yes                              | Yes                              | 10.1   | 8.7   | No  | Yes                                     | Yes  | 140   | Yes  | No   | Yes  | 12.0  |
| Yes  | Yes   | No  | Yes   | No  | Yes                          | No                               | No                               | 7.9  | 9.1   | Yes   | Yes                                     | Yes  | 120   | Yes  | No   | Yes  | 12.0  |
| Yes  | No  | No  | No  | No  | No                           | Yes                              | Yes                              | 0.0  | 0.0   | No  | Yes                                     | Yes  | 56  | Yes  | Yes  | Yes  | 6.0   |
| Yes  | No  | No  | No  | No  | No                           | No                               | No                               | 7.2  | 16.0  | No  | No                                      | Yes  | 50  | Yes  | Yes  | No   | n.a.  |
| Yes  | No  | No  | No  | No  | No                           | Yes                              | Yes                              | 4.0  | 0.0   | Yes   | Yes                                     | Yes  | 126   | No   | Yes  | Yes  | 12.0  |
| Yes  | Yes   | No  | Yes   | No  | Yes                          | Yes                              | No                               | 8.7  | 8.7   | No  | Yes                                     | Yes  | 140   | Yes  | Yes  | Yes  | 0.0   |
| Yes  | Yes   | No  | Yes   | No  | Yes                          | Yes                              | No                               | 8.7  | 8.7   | No  | Yes                                     | Yes  | 140   | Yes  | Yes  | Yes  | 0.0   |
| Yes  | Yes   | No  | Yes   | No  | No                           | Yes                              | No                               | 4.3  | 8.7   | No  | No                                      | Yes  | 84  | Yes  | Yes  | No   | n.a.  |
| Yes  | No  | No  | No  | No  | No                           | No                               | No                               | 3.3  | 0.0   | Yes   | No                                      | Yes  | 28  | Yes  | Yes  | No   | n.a.  |
| Yes  | Yes   | Yes   | Yes   | Yes   | No                           | Yes                              | Yes                              | 0.0  | 0.0   | No  | No                                      | Yes  | 630   | No   | Yes  | Yes  | 9.0   |
| Yes  | Yes   | Yes   | Yes   | Yes   | No                           | No                               | Yes                              | 4.3  | 26.0  | No  | No                                      | Yes  | 98  | Yes  | No   | No   | n.a.  |
| Yes  | No  | No  | No  | No  | No                           | No                               | No                               | 8.6  | 15.2  | No  | No                                      | Yes  | 70  | Yes  | Yes  | Yes  | 12.0  |
| Yes  | Yes   | No  | Yes   | No  | No                           | Yes                              | Yes                              | 4.3  | 10.5  | No  | No                                      | Yes  | 98  | Yes  | Yes  | No   | n.a.  |
| Yes  | No  | No  | No  | No  | Yes                          | No                               | Yes                              | 0.0  | 7.7   | Yes   | Yes                                     | Yes  | 135   | Yes  | No   | Yes  | 12.0  |
| Yes  | Yes   | Yes   | Yes   | Yes   | No                           | No                               | No                               | 4.3  | 7.6   | No  | No                                      | Yes  | 98  | No   | Yes  | No   | n.a.  |
| Yes  | Yes   | No  | Yes   | No  | Yes                          | Yes                              | Yes                              | 13.0   | 62.5  | No  | No                                      | Yes  | 84  | Yes  | Yes  | No   | n.a.  |
| Yes  | No  | No  | Yes   | No  | No                           | No                               | No                               | 3.0  | 0.0   | No  | No                                      | Yes  | 105   | Yes  | Yes  | No   | n.a.  |

|                                   |   |   | Hiring   |  |  |  |   |  | Wor  | king ho                     | ours  |   |                                |  |
|-----------------------------------|---|---|--|--|--|--|---|--|--|-----------------------------|---|---|--------------------------------|--|
| Economy                           | Fixed-term contracts prohibited<br>for permanent tasks? | Maximum length of fixed-term<br>contracts (months) <sup>a</sup> | Minimum wage for a cashier,<br>age 19, with one year of work<br>experience (US\$/month) <sup>b</sup> | Ratio of minimum wage to<br>value added per worker | Maximum length of<br>probationary period (months) <sup>c</sup> | Maximum number of working<br>days per week | Premium for night work<br>(% of hourly pay) | Premium for work on weekly<br>rest day (% of hourly pay) | Premium for overtime work<br>(% of hourly pay) | Restrictions on night work? | Whether non-pregnant and<br>non-nursing women can work<br>the same night hours as men | Restrictions on weekly holiday<br>work? | Restrictions on overtime work? | Paid annual leave<br>(working days) <sup>d</sup> |
| Slovak Republic                   | No  | 24.0  | 502.1  | 0.3  | 3.0  | 6.0  | 20.0  | 0.0  | 25.0   | No                          | Yes   | No                                      | No                             | 25.0   |
| Slovenia                          | Yes   | 24.0  | 919.8  | 0.3  | 6.0  | 6.0  | 75.0  | 100.0  | 30.0   | No                          | Yes   | No                                      | No                             | 22.0   |
| Solomon Islands                   | No  | No limit  | 114.5  | 0.4  | n.a.   | 6.0  | 0.0   | 0.0  | 50.0   | No                          | No  | No                                      | No                             | 15.0   |
| Somalia                           | No  | No limit  | 0.0  | 0.0  | n.a.   | 6.0  | 0.0   | 0.0  | 25.0   | No                          | No  | No                                      | No                             | 80.0   |
| South Africa                      | Yes   | No limit  | 285.5  | 0.4  | n.a.   | 6.0  | 0.0   | 100.0  | 50.0   | Yes                         | Yes   | No                                      | No                             | 18.3   |
| South Sudan                       | No  | 48.0  | 0.0  | 0.0  | 3.0  | 0.0  | 0.0   | 0.0  | 50.0   | No                          | No  | No                                      | No                             | 23.3   |
| Spain                             | Yes   | 48.0  | 1,005.9  | 0.3  | 6.0  | 5.5  | 6.6   | 0.0  | 0.0  | No                          | Yes   | No                                      | No                             | 22.0   |
| Sri Lanka                         | No  | No limit  | 75.1   | 0.2  | n.a.   | 5.5  | 0.0   | 0.0  | 50.0   | Yes                         | No  | No                                      | No                             | 14.0   |
| St. Kitts and Nevis               | No  | No limit  | 563.3  | 0.3  | 3.0  | 0.0  | 0.0   | 0.0  | 50.0   | No                          | Yes   | No                                      | No                             | 14.0   |
| St. Lucia                         | No  | 24.0  | 0.0  | 0.0  | 3.0  | 6.0  | 0.0   | 100.0  | 50.0   | No                          | Yes   | No                                      | No                             | 21.0   |
| St. Vincent and the<br>Grenadines | No  | No limit  | 311.9  | 0.4  | 6.0  | 6.0  | 0.0   | 0.0  | 50.0   | No                          | Yes   | No                                      | No                             | 18.7   |
| Sudan                             | No  | 48.0  | 67.1   | 0.2  | 3.0  | 6.0  | 0.0   | 0.0  | 50.0   | No                          | No  | No                                      | No                             | 23.3   |
| Suriname                          | No  | No limit  | 215.4  | 0.2  | 2.0  | 6.0  | 0.0   | 100.0  | 50.0   | No                          | Yes   | No                                      | No                             | 16.0   |
| Swaziland                         | No  | No limit  | 130.5  | 0.3  | 3.0  | 5.5  | 0.0   | 0.0  | 50.0   | No                          | Yes   | No                                      | No                             | 15.0   |
| Sweden                            | No  | 24.0  | 0.0  | 0.0  | 6.0  | 5.5  | 0.0   | 0.0  | 0.0  | No                          | Yes   | Yes                                     | No                             | 25.0   |
| Switzerland                       | No  | 120.0   | 0.0  | 0.0  | 3.0  | 6.0  | 25.0  | 50.0   | 25.0   | Yes                         | Yes   | Yes                                     | No                             | 20.0   |
| Syrian Arab Republic              | No  | 60.0  | 35.2   | 0.2  | 3.0  | 6.0  | 0.0   | 100.0  | 37.5   | No                          | No  | Yes                                     | No                             | 21.7   |
| Taiwan, China                     | Yes   | No limit  | 649.8  | 0.2  | n.a.   | 6.0  | 0.0   | 100.0  | 33.0   | No                          | Yes   | No                                      | No                             | 12.7   |
| Tajikistan                        | Yes   | No limit  | 60.4   | 0.4  | 3.0  | 6.0  | 50.0  | 100.0  | 100.0  | Yes                         | Yes   | No                                      | No                             | 18.0   |
| Tanzania                          | Yes   | No limit  | 54.5   | 0.4  | 6.0  | 6.0  | 5.0   | 100.0  | 50.0   | No                          | Yes   | No                                      | No                             | 20.0   |
| Thailand                          | Yes   | No limit  | 229.4  | 0.3  | 0.0  | 6.0  | 0.0   | 0.0  | 50.0   | No                          | Yes   | No                                      | No                             | 6.0  |
| Timor-Leste                       | Yes   | 36.0  | 115.0  | 0.4  | 1.0  | 6.0  | 25.0  | 100.0  | 50.0   | No                          | Yes   | Yes                                     | No                             | 12.0   |
| Тодо                              | Yes   | 48.0  | 92.0   | 1.1  | 2.0  | 6.0  | 0.0   | 0.0  | 20.0   | No                          | Yes   | No                                      | No                             | 30.0   |
| Tonga <sup>h</sup>                | No  | No limit  | 0.0  | 0.0  | n.a.   | 0.0  | 0.0   | 0.0  | 0.0  | No                          | Yes   | Yes                                     | No                             | 0.0  |
| Trinidad and Tobago               | No  | No limit  | 411.9  | 0.2  | n.a.   | 6.0  | 0.0   | 100.0  | 50.0   | No                          | Yes   | No                                      | No                             | 10.0   |
| Tunisia                           | No  | 48.0  | 243.4  | 0.5  | 6.0  | 6.0  | 0.0   | 100.0  | 25.0   | No                          | No  | No                                      | No                             | 19.0   |
| Turkey                            | Yes   | No limit  | 616.3  | 0.4  | 2.0  | 6.0  | 0.0   | 100.0  | 50.0   | Yes                         | No  | No                                      | No                             | 18.0   |
| Uganda                            | No  | No limit  | 1.9  | 0.0  | 12.0   | 6.0  | 0.0   | 0.0  | 50.0   | No                          | Yes   | No                                      | No                             | 21.0   |
| Ukraine                           | Yes   | No limit  | 133.8  | 0.5  | 3.0  | 5.5  | 20.0  | 100.0  | 100.0  | No                          | No  | Yes                                     | Yes                            | 18.0   |
| United Arab Emirates              | No  | No limit  | 0.0  | 0.0  | 6.0  | 6.0  | 0.0   | 50.0   | 25.0   | No                          | No  | Yes                                     | No                             | 26.0   |
| United Kingdom                    | No  | No limit  | 1,409.2  | 0.3  | 6.0  | 6.0  | 0.0   | 0.0  | 0.0  | No                          | Yes   | No                                      | No                             | 28.0   |

|  |   |  |   |   |                              |                                  |                                  | Redun  | dancv  |   |                                      |  |   |  |  |  |   |
|--|---|--|---|---|------------------------------|----------------------------------|----------------------------------|--|--|---|--------------------------------------|--|---|--|--|--|---|
|  |   | F  | Redunda   | ncy rule  | s                            |                                  |                                  | CO   |  |   | 1                                    |  | Job   | quality                                      |  | 1  |   |
| Dismissal due to redundancy<br>allowed by law? | Third-party notification if<br>1 worker is dismissed? | Third-party approval if 1 worker is dismissed? | Third-party notification if<br>9 workers are dismissed? | Third-party approval if<br>9 workers are dismissed? | Retraining or reassignment?* | Priority rules for redundancies? | Priority rules for reemployment? | Notice period for redundancy<br>dismissal (weeks of salary) <sup>d</sup> | S everance pay for redundancy dismissal (weeks of salary) <sup>d</sup> | Equal remuneration for work of equal value? | Gender non-discrimination in hiring? | Paid/unpaid maternity leave<br>mandated by law? <sup>†</sup> | Minimum length of maternity<br>leave (calendar days) <sup>g</sup> | Receive 100% of wages on<br>maternity leave? | Availability of five fully paid<br>days of sick leave? | Whether an unemployment<br>protection scheme exists after<br>one year of employment <sup>1</sup> | Minimum duration of<br>contribution period (in months)<br>for unemployment protection |
| Yes  | Yes   | No   | Yes   | No  | Yes                          | No                               | No                               | 11.6   | 7.2  | Yes   | Yes                                  | Yes  | 238   | No   | No   | No   | 24.0  |
| Yes  | No  | No   | No  | No  | No                           | Yes                              | No                               | 5.3  | 5.3  | Yes   | Yes                                  | Yes  | 105   | Yes  | Yes  | Yes  | 9.0   |
| Yes  | Yes   | No   | Yes   | No  | No                           | No                               | No                               | 4.3  | 10.7   | No  | No                                   | Yes  | 84  | No   | Yes  | No   | n.a.  |
| Yes  | No  | No   | No  | No  | No                           | No                               | No                               | 4.3  | 23.1   | No  | No                                   | Yes  | 98  | No   | No   | No   | n.a.  |
| Yes  | Yes   | No   | Yes   | No  | Yes                          | No                               | No                               | 4.0  | 5.3  | Yes   | No                                   | Yes  | 120   | No   | Yes  | Yes  | 0.0   |
| Yes  | Yes   | Yes  | Yes   | Yes   | No                           | No                               | No                               | 4.3  | 21.7   | No  | No                                   | Yes  | 56  | Yes  | Yes  | No   | n.a.  |
| Yes  | Yes   | No   | Yes   | No  | No                           | No                               | No                               | 2.1  | 15.2   | Yes   | No                                   | Yes  | 112   | Yes  | No   | Yes  | 12.0  |
| Yes  | Yes   | Yes  | Yes   | Yes   | No                           | No                               | No                               | 4.3  | 54.2   | No  | No                                   | Yes  | 84  | Yes  | Yes  | No   | n.a.  |
| Yes  | No  | No   | No  | No  | No                           | No                               | Yes                              | 8.7  | 0.0  | No  | No                                   | Yes  | 91  | No   | No   | No   | n.a.  |
| Yes  | Yes   | No   | Yes   | No  | No                           | No                               | No                               | 3.7  | 9.3  | Yes   | Yes                                  | Yes  | 91  | No   | Yes  | No   | n.a.  |
| Yes  | No  | No   | Yes   | No  | No                           | No                               | Yes                              | 4.0  | 10.0   | No  | No                                   | Yes  | 91  | No   | Yes  | No   | n.a.  |
| Yes  | Yes   | Yes  | Yes   | Yes   | No                           | No                               | No                               | 4.3  | 21.7   | No  | No                                   | Yes  | 56  | Yes  | Yes  | No   | n.a.  |
| Yes  | Yes   | Yes  | Yes   | Yes   | No                           | No                               | No                               | 0.0  | 8.8  | No  | No                                   | No   | n.a.  | n.a.   | No   | No   | n.a.  |
| Yes  | No  | No   | Yes   | No  | No                           | Yes                              | No                               | 5.9  | 8.7  | No  | No                                   | Yes  | 14  | Yes  | Yes  | No   | n.a.  |
| Yes  | No  | No   | Yes   | No  | Yes                          | Yes                              | Yes                              | 14.4   | 0.0  | Yes   | Yes                                  | Yes  | 480   | No   | No   | Yes  | 6.0   |
| Yes  | No  | No   | No  | No  | No                           | No                               | No                               | 10.1   | 0.0  | Yes   | Yes                                  | Yes  | 98  | No   | Yes  | Yes  | 12.0  |
| Yes  | Yes   | Yes  | Yes   | Yes   | No                           | No                               | No                               | 8.7  | 0.0  | No  | No                                   | Yes  | 120   | Yes  | No   | No   | n.a.  |
| Yes  | Yes   | No   | Yes   | No  | Yes                          | No                               | Yes                              | 3.8  | 11.6   | Yes   | Yes                                  | Yes  | 56  | Yes  | No   | Yes  | 12.0  |
| Yes  | Yes   | No   | Yes   | No  | Yes                          | Yes                              | No                               | 8.7  | 13.0   | Yes   | Yes                                  | Yes  | 140   | Yes  | No   | No   | 18.0  |
| Yes  | Yes   | Yes  | Yes   | Yes   | No                           | No                               | Yes                              | 4.0  | 5.3  | Yes   | Yes                                  | Yes  | 84  | Yes  | Yes  | No   | n.a.  |
| Yes  | No  | No   | No  | No  | No                           | No                               | No                               | 4.3  | 31.7   | No  | No                                   | Yes  | 90  | Yes  | Yes  | Yes  | 6.0   |
| Yes  | Yes   | No   | Yes   | No  | No                           | No                               | No                               | 3.6  | 0.0  | No  | No                                   | Yes  | 84  | Yes  | Yes  | No   | n.a.  |
| Yes  | Yes   | No   | Yes   | No  | No                           | Yes                              | Yes                              | 4.3  | 8.8  | Yes   | Yes                                  | Yes  | 98  | Yes  | Yes  | No   | n.a.  |
| No   | No  | No   | No  | No  | No                           | No                               | No                               | n.a.   | n.a.   | No  | No                                   | No   | n.a.  | n.a.   | No   | No   | n.a.  |
| Yes  | No  | No   | Yes   | No  | No                           | No                               | No                               | 6.4  | 14.1   | No  | Yes                                  | Yes  | 98  | Yes  | Yes  | No   | n.a.  |
| Yes  | Yes   | Yes  | Yes   | Yes   | Yes                          | Yes                              | Yes                              | 4.3  | 17.2   | No  | No                                   | Yes  | 30  | No   | Yes  | No   | n.a.  |
| Yes  | No  | No   | No  | No  | No                           | No                               | Yes                              | 6.7  | 23.1   | Yes   | Yes                                  | Yes  | 112   | No   | Yes  | Yes  | 6.0   |
| Yes  | No  | No   | No  | No  | No                           | No                               | No                               | 8.7  | 0.0  | Yes   | No                                   | Yes  | 84  | Yes  | Yes  | No   | n.a.  |
| Yes  | No  | No   | No  | No  | Yes                          | Yes                              | Yes                              | 8.7  | 4.3  | No  | Yes                                  | Yes  | 126   | Yes  | Yes  | Yes  | 6.0   |
| Yes  | No  | No   | No  | No  | No                           | No                               | No                               | 4.3  | 0.0  | No  | No                                   | Yes  | 45  | Yes  | Yes  | No   | n.a.  |
| Yes  | No  | No   | No  | No  | No                           | No                               | No                               | 5.3  | 4.0  | Yes   | Yes                                  | Yes  | 14  | No   | No   | Yes  | 0.0   |

|                                  |   |   | Hiring   |  |  |  |   |  | Wor  | king ho                     | ours  |   |                                |  |
|----------------------------------|---|---|--|--|--|--|---|--|--|-----------------------------|---|---|--------------------------------|--|
| Economy                          | Fixed-term contracts prohibited<br>for permanent tasks? | Maximum length of fixed-term<br>contracts (months) <sup>a</sup> | Minimum wage for a cashier,<br>age 19, with one year of work<br>experience (US\$/month) <sup>b</sup> | Ratio of minimum wage to<br>value added per worker | Maximum length of<br>probationary period (months) <sup>c</sup> | Maximum number of working<br>days per week | Premium for night work<br>(% of hourly pay) | Premium for work on weekly<br>rest day (% of hourly pay) | Premium for overtime work<br>(% of hourly pay) | Restrictions on night work? | Whether non-pregnant and<br>non-nursing women can work<br>the same night hours as men | Restrictions on weekly holiday<br>work? | Restrictions on overtime work? | Paid annual leave<br>(working days) <sup>d</sup> |
| United States<br>(Los Angeles)   | No  | No limit  | 1,762.1  | 0.2  | n.a.   | 6.0  | 0.0   | 0.0  | 50.0   | No                          | Yes   | No                                      | No                             | 0.0  |
| United States<br>(New York City) | No  | No limit  | 1,846.0  | 0.3  | n.a.   | 6.0  | 0.0   | 0.0  | 50.0   | No                          | Yes   | No                                      | No                             | 0.0  |
| Uruguay                          | No  | No limit  | 628.1  | 0.3  | n.a.   | 6.0  | 0.0   | 100.0  | 100.0  | No                          | Yes   | No                                      | No                             | 21.0   |
| Uzbekistan                       | Yes   | 60.0  | 129.2  | 0.5  | 3.0  | 6.0  | 50.0  | 100.0  | 100.0  | No                          | Yes   | No                                      | No                             | 15.0   |
| Vanuatu                          | No  | No limit  | 271.5  | 0.7  | 6.0  | 6.0  | 0.0   | 50.0   | 25.0   | No                          | No  | No                                      | No                             | 17.0   |
| Venezuela, RB <sup>h</sup>       | Yes   | 24.0  | 1,217.0  | 6.0  | 1.0  | 5.0  | 30.0  | 50.0   | 50.0   | Yes                         | Yes   | Yes                                     | No                             | 19.3   |
| Vietnam                          | No  | 72.0  | 168.4  | 0.7  | 1.0  | 6.0  | 30.0  | 0.0  | 50.0   | No                          | Yes   | No                                      | No                             | 13.0   |
| West Bank and Gaza               | No  | 24.0  | 371.3  | 0.8  | 6.0  | 6.0  | 0.0   | 150.0  | 50.0   | Yes                         | No  | Yes                                     | No                             | 12.0   |
| Yemen, Rep.                      | No  | No limit  | 75.7   | 0.5  | 6.0  | 6.0  | 15.0  | 100.0  | 50.0   | No                          | No  | No                                      | No                             | 30.0   |
| Zambia                           | Yes   | No limit  | 176.4  | 0.8  | n.a.   | 6.0  | 4.3   | 100.0  | 50.0   | No                          | Yes   | No                                      | No                             | 24.0   |
| Zimbabwe                         | No  | No limit  | 304.5  | 2.2  | 3.0  | 6.0  | 0.0   | 0.0  | 50.0   | No                          | Yes   | No                                      | No                             | 22.0   |

a. Including renewals.

b. Economies for which 0.0 is shown have no minimum wage in the private sector.

c. Some answers are not applicable (n.a.) for economies in which there is no statutory provision for a probationary period.

d. Average for workers with 1, 5 and 10 years of tenure.

e. Whether the law requires the employer to reassign or retrain a worker before making the worker redundant.

f. If no maternity leave is mandated by law, parental leave is measured if applicable.

g. The minimum number of days that legally have to be paid by the government, the employer or both.

h. Some answers are not applicable (n.a.) for economies where dismissal due to redundancy is disallowed.

i. Some answers are not applicable (n.a.) for economies that do not have an unemployment protection scheme.

The following data were collected jointly with the World Bank Group's Women, Business and the Law team:

• Can non-pregnant and non-nursing women work the same night hours as men?

• Equal remuneration for work of equal value?

• Gender non-discrimination in hiring?

• Paid/unpaid maternity leave mandated by law?

• Minimum length of maternity leave (calendar days)?

• Receive 100% of wages on maternity leave?

|  |   | F   | Redunda   | ncy rule  | s  |                                  |                                  | Redun<br>co  |  |   |   |  | Job   | quality                                      |  |  |   |
|--|---|---|---|---|--|----------------------------------|----------------------------------|--|--|---|---|--|---|--|--|--|---|
| Dismissal due to redundancy<br>allowed by law? | Third-party notification if<br>1 worker is dismissed? | Third-party approval if 1 worker<br>is dismissed? | Third-party notification if<br>9 workers are dismissed? | Third-party approval if<br>9 workers are dismissed? | Retraining or reassignment? <sup>®</sup> | Priority rules for redundancies? | Priority rules for reemployment? | Notice period for redundancy<br>dismissal (weeks of salary) <sup>d</sup> | Severance pay for redundancy<br>dismissal (weeks of salary) <sup>d</sup> | Equal remuneration for work of equal value? | Gender non-discrimination in<br>hiring? | Paid/unpaid maternity leave<br>mandated by law? <sup>f</sup> | Minimum length of maternity<br>leave (calendar days) <sup>g</sup> | Receive 100% of wages on<br>maternity leave? | Availability of five fully paid<br>days of sick leave? | Whether an unemployment<br>protection scheme exists after<br>one year of employment <sup>i</sup> | Minimum duration of<br>contribution period (in months)<br>for unemployment protection |
| Yes  | No  | No  | No  | No  | No                                       | No                               | No                               | 0.0  | 0.0  | No  | Yes                                     | Yes  | 0   | n.a.   | Yes  | Yes  | 12.0  |
| Yes  | No  | No  | No  | No  | No                                       | No                               | No                               | 0.0  | 0.0  | No  | Yes                                     | Yes  | 0   | n.a.   | Yes  | Yes  | 6.0   |
| Yes  | No  | No  | No  | No  | No                                       | No                               | No                               | 0.0  | 20.8   | No  | Yes                                     | Yes  | 98  | Yes  | No   | Yes  | 6.0   |
| Yes  | No  | No  | Yes   | No  | Yes                                      | Yes                              | No                               | 8.7  | 8.7  | No  | No                                      | Yes  | 126   | Yes  | Yes  | Yes  | 0.0   |
| Yes  | No  | No  | No  | No  | No                                       | No                               | No                               | 9.3  | 23.1   | No  | No                                      | Yes  | 84  | No   | Yes  | No   | n.a.  |
| No   | n.a.  | n.a.  | n.a.  | n.a.  | n.a.                                     | n.a.                             | n.a.                             | n.a.   | n.a.   | No  | Yes                                     | Yes  | 182   | Yes  | Yes  | Yes  | 12.0  |
| Yes  | No  | No  | Yes   | Yes   | Yes                                      | No                               | No                               | 0.0  | 24.6   | Yes   | Yes                                     | Yes  | 180   | Yes  | Yes  | Yes  | 12.0  |
| Yes  | Yes   | No  | Yes   | No  | No                                       | No                               | No                               | 4.3  | 23.1   | No  | No                                      | Yes  | 84  | Yes  | Yes  | No   | n.a.  |
| Yes  | Yes   | No  | Yes   | No  | No                                       | No                               | Yes                              | 4.3  | 23.1   | No  | No                                      | Yes  | 70  | Yes  | Yes  | No   | n.a.  |
| Yes  | Yes   | No  | Yes   | No  | No                                       | No                               | No                               | 4.3  | 46.2   | Yes   | Yes                                     | Yes  | 84  | Yes  | Yes  | No   | n.a.  |
| Yes  | Yes   | No  | Yes   | No  | Yes                                      | No                               | No                               | 13.0   | 12.3   | No  | Yes                                     | Yes  | 98  | Yes  | Yes  | No   | n.a.  |

# Doing Business 2018



# Acknowledgments

Data collection and analysis for Doing Business 2018 were conducted by a team led by Santiago Croci (Acting Manager, Doing Business) under the general direction of Rita Ramalho (Acting Director, Global Indicators Group, Development Economics). Overall guidance for the preparation of the report was provided by Shantayanan Devarajan (Senior Director, Development Economics) and Paul Romer (Senior Vice President and Chief Economist of the World Bank). The project was managed with the support of Adrian Gonzalez, Valentina Saltane and Hulya Ulku. Other team members included Nadine Abi Chakra, Ahmad AlKhuzam, Jean Arlet, Yuriy Valentinovich Avramov, Erica Bosio, Édgar Chávez, Maria Magdalena Chiquier, Cyriane Marie Coste, Baria Nabil Daye, Christian De la Medina Soto, Marie Lily Delion, Laura Diniz, Faiza El Fezzazi El Maziani, Imane Fahli, Cécile Ferro, Dorina Georgieva, Pelayo Gonzalez-Escalada Mena, Maksym lavorskyi, Nan Jiang, Herve Kaddoura, Klaus Adolfo Koch-Saldarriaga, Olena Koltko, Magdalini Konidari, Khrystyna Kushnir, Nicole Anouk Leger, Tiziana Londero, Silvia Carolina Lopez Rocha, Raman Maroz, Brendan Meighan, Margherita Mellone, Nuno Filipe Mendes Dos Santos, Frédéric Meunier, Joanna Nasr, Marie-Jeanne Ndiaye, Albert Nogués i Comas, Nadia Novik, Kennedy Oyugi Okoyo, Tigran Parvanyan, Esperanza Pastor Nuñez De Castro, Madwa-Nika Phanord-Cadet, Martin Andres Poveda Amarfil, María Antonia Quesada Gámez, Parvina Rakhimova, Morgann Courtney Reeves,

Anna Reva, Margarida Rodrigues, Julie Ryan, Jayashree Srinivasan, Mihaela Stangu, Erick Tjong, Camille Henri Vaillon, María Adelaida Vélez Posada, Jerry Wu, Yelizaveta Yanovich, Marilyne Florence Mafoboue Youbi, Inés Zabalbeitia Múgica, Philip Christopher Zager, Yasmin Zand, Mugiao Zhang and Geyi Zheng. Rami Abdulaziz Al Shaibani, Nyanya Browne, Melissa Bueno, Daniel De la Hormaza, Joseph El-Cassabgui, Francesca Ermice, Ismael Eduardo Wilson Franco Gonzales, Xu Han, Marcy Jagdeo Adekoya, Edison Jakurti, Zain Jarrar, Sarp Yanki Kalfa, Valeriya Khoroshun, Chung Myung Kim, Jamie Lee-Brown, Yousef Majzoub, Ahmed Medhat M Garoub, Marie Parent, Izabela Prager, Victoria Ryan, Egiimaa Tsolmonbaatar, Gergana Tsvetanova, Yarmi Jose Vidal Horscheck, Hong Jing Wang, David Weinstein, Anthony Paul Winszman, Xinyu Wu, Rongpeng Yang and Mohamed W. Zakaria assisted in the months before publication. Thomas Moullier and Keiko Sakoda contributed to the writing of the chapter on dealing with construction permits.

The online service of the *Doing Business* database is managed by Varun Doiphode, Fengsheng Huang, Manoj Mathew, Arun Chakravarthi Nageswaran, Kunal Patel, Kamalesh Sengaonkar, Bishal Raj Thakuri, Vinod Thottikkatu, and Hashim Zia. The *Doing Business 2018* outreach strategy is managed by Indira Chand, under the general direction of Phillip Jeremy Hay with support from World Bank Group communications colleagues around the world. The team is grateful for the valuable comments provided by colleagues, both within and outside the World Bank Group, and for the guidance provided by World Bank Group Executive Directors. The team would especially like to acknowledge the comments and guidance of Gabi George Afram, Miah Rahmat Ali, Ashani Chanuka Alles, Amjad Bashir, Karim Ouled Belayachi, Eugene Bempon, Lilia Burunciuc, Cesar Calderon, Mierta Capaul, Efrem Zephnath Chilima, Ted Haoguan Chu, Amila Indeewari Dahanayake, Fernando Dancausa, Annette Dixon, Simeon Djankov, Christian Eigen-Zucchi, Jorge Familiar Calderon, Manuela V. Ferro, Alvaro Gonzalez, Cemile Hacibeyoglu, Lucia Hanmer, Caroline Heider, Andras Horvai, Joyce Antoine Ibrahim, Jane Jamieson, Aphichoke Kotikula, Aart Kraay, Esperanza Lasagabaster, Yue Li,

John Litwack, Gladys Lopez-Acevedo, William F. Maloney, Trimor Mici, Mamo Esmelealem Mihretu, Andrei Mikhnev, Ashish Narain, Claudia Nassif, Tatiana Nenova, Juri Oka, Sandie Okoro, Alice Ouedraogo, Madalina Papahagi, Samuel Pienkangura, Martin Rama, M. Masrur Reaz, Massimiliano Santini, Jaehyang So, Sylvia Solf, The Corporate Registers Forum, Moussa Traore, Yvonne M. Tsikata, Linda Van Gelder, Carlos Alberto Vegh Gramont, Julien Vilquin, John Wille, Ali Zafa and Albert G. Zeufack.

The paying taxes project was conducted in collaboration with PwC, led by Stef van Weeghel.

Bronwen Brown edited the manuscript. Corporate Visions, Inc. designed the report and the graphs. Doing Business would not be possible without the expertise and generous input of a network of more than 13,000 local partners, including legal experts, business consultants, accountants, freight forwarders, government officials and other professionals routinely administering or advising on the relevant legal and regulatory requirements in the 190 economies covered. Contact details for local partners are available on the Doing Business website at http:// www.doingbusiness.org.

The names of the local partners wishing to be acknowledged individually are listed below. The global and regional contributors listed are firms that have completed multiple questionnaires in their various offices around the world.

#### **GLOBAL CONTRIBUTORS**

ADVOCATES FOR INTERNATIONAL DEVELOPMENT AMERICAN BAR ASSOCIATION, SECTION OF INTERNATIONAL LAW BAKER & MCKENZIE RDO DELOITTE DENTONS DI A PIPER FΥ FIABCI, THE INTERNATIONAL REAL ESTATE FEDERATION GRANT THORNTON GRATA INTERNATIONAL IUS LABORIS - ALLIANCE OF LABOR, EMPLOYMENT, RENEFITS AND PENSIONS I AW FIRMS KPMG LAW SOCIETY OF ENGLAND AND WALES LEX MUNDI, ASSOCIATION OF INDEPENDENT LAW FIRMS PW/C REED SMITH LLP RUSSELL BEDFORD INTERNATIONAL WHITE & CASE

#### **REGIONAL CONTRIBUTORS**

A.P. MOLLER - MAERSK GROUP AL TAMIMI & COMPANY ARIAS LAW ASHURST LLP ASSOCIATION OF CONSUMER CREDIT INFORMATION SUPPLIERS (ACCIS) BOGA & ASSOCIATES CENTIL LAW DFDL ENSAFRICA EVERSHEDS SUTHERIAND GARCÍA & BODÁN IOHN W FEOOKS & CO I EXINCORP MAYER BROWN SCHOENHERR SORAINEN TALAL ABU-GHAZALEH LEGAL (TAG-LEGAL) TRANSUNION INTERNATIONAL VDA - VIEIRA DE ALMEIDA & ASSOCIADOS

Haidar Barak

GROUP LLC

COMPANY

PRAELEGAL

Chantal Grut

Naheed Habibi

Khan Hadawal

Nadia Bazidwal

RGM INTERNATIONAL

THE ASIA FOUNDATION

Sultan Magsood Fazel

Hasibullah Ghaforzai

QADERDAN ELECTRICITY

ROSENSTOCK LEGAL SERVICES

DA AFGHANISTAN BANK

DA AFGHANISTAN BANK

#### **AFGHANISTAN**

Tagi Ahmad A.F. FERGUSON & CO., CHARTERED ACCOUNTANTS, A MEMBER FIRM OF PWC NFTWORK

Gloria Ahmadi KAKAR ADVOCATS

Bari Alkozai PRAELEGAL

Shaheryar Aziz A.F. FERGUSON & CO., CHARTERED ACCOUNTANTS, A MEMBER FIRM OF PWC NETWORK

Mazhar Bangash RIAA BARKER GILLETTE AFG Mohammad Afzal Hassanzada DA AFGHANISTAN BANK Khalid Hatam

RIAA BARKER GILLETTE AFG

Saduddin Haziq AFGHAN UNITED BANK

Hussain Ali Hekmat IKMAL ENGINEERING CONSTRUCTION COMPANY

Rashid Ibrahim A.F. FERGUSON & CO., CHARTERED ACCOUNTANTS, A MEMBER FIRM OF PWC NETWORK

Waheed Igbal LEGAL ORACLES

Sanzar Kakar AFGHANISTAN HOLDING GROUP

M. Wissal Khan LEGAL ORACLES

Thomas Kraemer KAKAR ADVOCATS

Khalid Massoudi MASNAD LEGAL CONSULTANCY

Ghulam Reza Mohammady KAKAR ADVOCATS

Sagib Naseer A.F. FERGUSON & CO. CHARTERED ACCOUNTANTS, A MEMBER FIRM OF PWC NFTWORK

Abdul Nasser Nazari RAINBOW CONSULTING SERVICES

Tarig Nazarwall DEHSABZ CITY DEVELOPMENT AUTHORITY, INDEPENDENT BOARD OF KABUL NEW CITY DEVELOPMENT

Habibullah Pirzada ACCL INTERNATIONAL

Habiburahman Oaderdan QADERDAN ELECTRICITY COMPANY

Shakir Rahimi PRAELEGAL

Tamsil Rashid AFGHANISTAN INTERNATIONAL BANK

Irisglyn Rivero RGM INTERNATIONAL GROUP LLC

Abdul Wahid Rizwanzai RIAA BARKER GILLETTE AFG

Ali Saberi IKMAL ENGINEERING CONSTRUCTION COMPANY

Abdul Sami Sabir DA AFGHANISTAN BANK

Zahid Safi RIAA BARKER GILLETTE AFG

Abdul Nasser Sahak DA AFGHANISTAN BANK

Saeeq Shajjan SHAJJAN & ASSOCIATES

Aali Shan Ahmed ICON TRADING AND FORWARDING COMPANY Haris Syed Raza GERRY'S DNATA PVT. LTD.

Mohammad Taimur Taimur DA AFGHANISTAN BANK

Roshan Kumar Thapa RGM INTERNATIONAL GROUP LLC

Madan Upadhyay RGM INTERNATIONAL GROUPTIC

Najibullah Wardak MINISTRY OF FINANCE

Maseeh Ahmad Wassil DA AFGHANISTAN BANK

Rohullah Zarif ACCL INTERNATIONAL

#### ALBANIA

WOLE THEISS

Aniola Aliai OPTIMA LÉGAL AND FINANCIAL

Artur Asllani TONUCCI & PARTNERS

Artan Babaramo GENERAL DIRECTORATE OF TAXATION

Sabina Baboci KALO & ASSOCIATES

Eglantina Bakiu Lala BITRI & BAKIU LAW FIRM

Ledia Beçi HOXHA, MEMI & HOXHA

Renis Bega Нохна, Мемі & Нохна

Boiken Bendo BENDO LAW, ADVOCATES & LEGAL CONSULTANTS

Jona Bica FΥ

Artan Bozo BOZO & ASSOCIATES LAW FIRM

Njazuela Braholli GIIKA & ASSOCIATES

Irma Caca BOGA & ASSOCIATES

Doris Carcani ALBANIAN ENERGY REGULATOR (ERE)

Megi Caushi AVANNTIVE CONSULTING SH.P.K.

Rozana Çelmeta GENERAL DIRECTORATE OF TAXATION

llir Daci OPTIMA I EGAI AND FINANCIAI

Besnik Duraj DRAKOPOULOS LAW FIRM

Ana Dylgjeri BANK OF ALBANIA

Sokol Elmazaj BOGA & ASSOCIATES

Dorina Fezollari AVANNTIVE CONSULTING SH.P.K.

Lorena Gega PRICEWATERHOUSECOOPERS AUDIT SH.P.K.

Enida Gerxholli REGISTRY OF SECURITY PIEDGES

Gjergji Gjika GIIKA & ASSOCIATES Valbona Gjonçari

**BOGA & ASSOCIATES** Shirli Gorenca

KALO & ASSOCIATES

Bojana Hajdini DRAKOPOULOS LAW FIRM

Esa Hala TONUCCI & PARTNERS

Ergys Hasani

GJIKA & ASSOCIATES Shpati Hoxha

НОХНА, МЕМІ & НОХНА

Elira Hroni KALO & ASSOCIATES

Evis Jani GJIKA & ASSOCIATES

Brunilda Jegeni REGISTRY OF SECURITY

PLEDGES Ilir Johollari

НОХНА, МЕМІ & НОХНА

Bledar Kabashi MINISTRY OF JUSTICE

Neritan Kallfa TONUCCI & PARTNERS

Miranda Kapllani RENIMPEX & CO

Olta Kaziai AVANNTIVE CONSULTING SH.P.K.

Migena Kolonja BOGA & ASSOCIATES

Rudi Laze BOZO & ASSOCIATES LAW FIRM

Gilda Lika BENDO LAW, ADVOCATES & LEGAL CONSULTANTS

Petraq Lika OSHEE (OPERATORI I SHPERNDARJES SE ENERGJISE ELEKTRIKE)

Arbër Hoshi OPTIMA LEGAL AND FINANCIAL

Tetis Lubonja MINISTRY OF JUSTICE

Rezarta Matai TIRANA DISTRICT COURT Andi Memi

НОХНА, МЕМІ & НОХНА Eglon Metalia

FY Naim Mete

GENERAL DIRECTORATE OF TAXATION Aigest Milo KALO & ASSOCIATES

Orgita Milo BOGA & ASSOCIATES

1. "PwC" refers to the network of member firms of PricewaterhouseCoopers International Limited (PwCIL), or, as the context requires, individual member firms of the PwC network. Each member firm is a separate legal entity and does not act as agent of PwCIL or any other member firm. PwCIL does not provide any services to clients. PwCIL is not responsible or liable for the acts or omissions of any of its member firms nor can it control the exercise of their professional judgment or bind them in any way. No member firm is responsible or liable for the acts or omissions of any other member firm nor can it control the exercise of another member firm's professional judgment or bind another member firm or PwCIL in any way.

Hugh C. Marshall

MARSHALL & CO.

FRANCIS TRADING

AGENCY LIMITED

Septimus A. Rhudd

Stedroy Roache

Andrea Roberts

ROBERTS & CO.

Safiva Roberts

ROBERTS & CO.

GROUP LTD.

Sharon Simmons

I AND REGISTRY

Owren Smith

AUTHORITY

AUTHORITY

Arthur Thomas

Marietta Warren

ARGENTINA

Ignacio Acedo

AROGADOS

Pablo J. Alliani

Marina Altieri

ALLIANI & BRUZZON

Jose María Allonca

DE DIOS & GOYENA

Ignacio E. Aramburu

Sebastian Ariel Uberti

Ariadna Artopoulos

M & M ROMCHII

AROGADOS

Vanesa Balda

CITY OF BUENOS AIRES

María Fernanda Arturi

CENTRAL BANK OF ARGENTINA

Mercedes Balado Bevilacqua

VITALE, MANOFE & FEILBOGEN

Gonzalo Carlos Ballester

Maria Laura Barbosa

Federico Martín Basile

ZANG, BERGEL &

VIÑES ABOGADOS

M & M BOMCHII

Néstor J. Belgrano

M. & M. BOMCHIL

J.P. O'FARRELL ABOGADOS

MBB BALADO BEVILACQUA

ESTUDIO MOLTEDO

PETROBRAS

Lucas Abal

INTERFREIGHT I TD.

Megan Samuel-Fields

DEVELOPMENT CONTROL

Eleanor R. Solomon

Frederick Southwell

DEVELOPMENT CONTROL

THOMAS, JOHN & CO.

**RIVERA & ASOCIADOS** 

Cecilia Andrea Acosta

ĞONZALEZ & FERRARO MILA

MBB BALADO BEVILACQUA

ALLONCA ABOGADOS LEGAL

& BUSINESS CONSULTING

ABOGADOS CONSULTORES

CLARKE & CLARKE

SAMUEL FIELDS CONSULTING

RHUDD & ASSOCIATES

ANTIGUA PUBLIC UTILITIES AUTHORITY (APUA)

ANTIGUA BARBUDA SOCIAL SECURITY BOARD

David Matthias

Gloria Martin

Eno Muja BOGA & ASSOCIATES

Kristo Myridinas PRICEWATERHOUSECOOPERS AUDIT SH.P.K.

Gjergji Nestor GENERAL DIRECTORATE OF TAXATION

Dorina Nika LAWYER

Albulen Pano PRICEWATERHOUSECOOPERS AUDIT SH.P.K.

Loreta Peci PRICEWATERHOUSECOOPERS AUDIT SH.P.K.

Ardjana Shehi KALO & ASSOCIATES

Enian Sina GENERAL DIRECTORATE OF TAXATION

Ketrin Topçiu BOZO & ASSOCIATES LAW FIRM

Anora Topi GENERAL DIRECTORATE OF TAXATION

Bruno Turabi BOGA & ASSOCIATES

Alketa Uruçi BOGA & ASSOCIATES

Gerhard Velaj BOGA & ASSOCIATES

Flavia Xhafo KALO & ASSOCIATES

Donald Xhelili FIRST COURT OF TIRANA

Evis Zaja OPTIMA LEGAL AND FINANCIAI

Enida Zeneli BOZO & ASSOCIATES LAW FIRM

Lareda Zenunaj GJIKA & ASSOCIATES

#### ALGERIA

CABINET MOHAMMED TAHAR BENABID

TRANSIT SAIDJI Amel Aiad

ACCOUNTANT

Mohamed Nadir Aissani PWC ALGERIA

Salima Aloui LAW FIRM GOUSSANEM & ALOUI

Arab Aoudj CABINET D'AUDIT ET DE CONTRÔLE DES COMPTES

Djelloul Aouidette UNION NATIONALE DES TRANSITAIRES ET COMMISSIONNAIRES

ALGÉRIENS (UNTCA) Mohamed Atbi ETUDE NOTARIALE MOHAMED ATBI

Hind Belhachmi

Abdelouahab Benali TRANSIT MOUHOUB KAMAL

Othmane Benali

ACCOUNTANT

Adnane Bouchaib BOUCHAIB LAW FIRM Hamid Boughenou

BECOME SCP Rachida Boughenou BECOME SCP

Hafida Bounefrat

ACCOUNTANT Merouane Chabane SOCIÉTÉ DE DISTRIBUTION DE L'ELECTRICITÉ ET DU GAZ D'ALGER (SDA)

Djamel Chorfi Said Dib

BANQUE D'ALGÉRIE Ahmed Djouadi

LAW FIRM HADJ-HAMOU & DJOUADI - ASSOCIATE OFFICE OF DENTONS

Mourad El Besseghi CABINET EL BESSEGHI

Hamil Faidi STUDIO A

Mohamed Lahbib Goubi BANQUE D'ALGÉRIE

Khaled Goussanem LAW FIRM GOUSSANEM & ALOUI

Mohamed El-Amine Haddad CABINET DE MAÎTRE AMINE HADDAD

Samir Hamouda CABINET D'AVOCATS SAMIR HAMOUDA

Halim Karabadji SOCIÉTÉ DE DISTRIBUTION DE L'ELECTRICITÉ ET DU GAZ D'ALGER (SDA)

Abdelmalek Kherbachene BOUCHEMLA LANOUAR & ASSOCIÉS

Farouk Lakli *LAKELEC* 

> Mohamed Lanouar BOUCHEMLA LANOUAR & ASSOCIÉS

Walid Laouar CABINET LAOUAR

Vincent Lunel DS AVOCATS

Harous Madjid PWC ALGERIA

Sid-Ahmed Mekerba GHELLAL & MEKERBA

Mohamed Mokrane MINISTÈRE DES FINANCES -DIRECTION GÉNÉRALE DU DOMAINE NATIONAL

Hamid Ould Hocine STUDIO A

Malika Redouani PWC ALGERIA

Lazhar Sahbani PWC ALGERIA

Mourad Seghir BENNANI & ASSOCIÉS LLP

Madiha Silini *LPA-CGR AVOCATS* Rabah Tafighoult

*CABINET TĂFIGHOULT* Redouane Tazerouti

MICHEL HUREL ALGERIE SARL Hachemi Yanat ACCOUNTANT Hakim Zerbout MICHEL HUREL ALGERIE SARL

#### ANGOLA

Luís Andrade PWC ANGOLA Sika Awoonor GLOBAL CHOICE ANGOLA LDA

Jeanine Batalha Ferreira PWC PORTUGAL

Pedro Bequengue CÂMARA DOS DESPACHANTES OFICIAIS DE ANGOLA

Edvaldo Cahombo GUICHÉ ÚNICO DE EMPRESA

Guilherme Carreira EDIFER ANGOLA

Luis Filipe Carvalho ADCA LAW FIRM, MEMBER OF DLA PIPER AFRICA GROUP

Jaime Carvalho Esteves PWC PORTUGAL Irineu Chingala LOURDES CAPOSSO FERNANDES

& ASSOCIADOS (LCF) Nelson Couto-Cabral

3C INTERNATIONAL

Inês Barbosa Cunha PWC PORTUGAL

Alwin Leon Das FAMS TRANSITÁRIOS LDA

Patricia Dias AVM ADVOGADOS

Fernando F. Bastos FBL ADVOGADOS

Lourdes Caposso Fernandes LOURDES CAPOSSO FERNANDES & ASSOCIADOS

João Fialho VDA - VIEIRA DE ALMEIDA & ASSOCIADOS

Marcelino Franco GUICHÉ ÚNICO DE EMPRESA

Luís Fraústo Varona ABREU ADVOGADOS

Marilia Frias VDA - VIEIRA DE ALMEIDA & ASSOCIADOS

Alberto Galhardo Simões MIRANDA & ASSOCIADOS

Paulo Lobo ABREU CARGA E TRÂNSITOS, LDA - ANGOLA

Dilma Lopes FBL ADVOGADOS

Chindalena Lourenço FÁTIMA FREITAS ADVOGADOS

António Manuel da Silva INSTITUTO REGULADOR DOS SERVIÇOS DE ELECTRICIDADE E ÁGUAS (IRSEA)

Arcelio Matias ARCÉLIO INÁCIO DE ALMEIDA MATIAS – ARDJA-PRESTAÇÃO DE SERVIÇOS E CONSULTORIA, LDA

Antonio Morgado GUICHÉ ÚNICO DE EMPRESA

Marcos Neto BANCO NACIONAL DE ANGOLA Henrique Nogueira Nunes ALBUQUERQUE & ASSOCIADOS Janota Nzogi

ENERGY AND WATER MINISTRY

Joana Pacheco ANGOLA COUNSEL Júlio Pascoal ENDE-EP Antonio Pereira

EY Joaquim Piedade UNICARGAS

Djamila Pinto de Andrade

André Miguel Pitéu TRANSITEX ANGOLA

Laurinda Prazeres Cardoso LEAD ADVOGADOS

José Quarta INSTITUTO REGULADOR DOS SERVIÇOS DE ELECTRICIDADE E ÁGUAS (IRSEA)

Gonçalo Antunes Rita BANCO NACIONAL DE ANGOLA

Sandra Saraiva GABINETE LEGAL ANGOLA – ADVOGADOS

Bruno Serejo ELA – EXPERT LEGAL ASSISTANCE

FBL ADVOGADOS

Gervasio Simao

GEPLI ANGOLA

ANGOLA COUNSEL

Beatriz Calcida Soares

Daniela Tavares Nunes

ABREU ADVOGADOS

ANGOLA – ADVOGADOS

ANGOLA - ADVOGADOS

António Vicente Marques

ADCA LAW FIRM, MEMBER

OF DLA PIPER AFRICA GROUP

ANTIGUA AND BARBUDA

ANTIGUA & BARBUDA

MINISTRY OF LABOR

Aisha Caleb

Neil Coates

AUTHORITY

Gilbert Findlay

AUTHORITY (APUA)

Colin John Jenkins

BROADCASTING,

INTELLECTUAL PROPERTY &

COMMERCE OFFICE (ABIPCO)

MINISTRY OF INFORMATION,

**TELECOMMUNICATIONS** 

TECHNOLOGY - CUSTOMS

DEVELOPMENT CONTROL

ANTIGUA PUBLIC UTILITIES

ROBERTS CONSTRUCTION

& ENGINEERING CO. LTD.

AND INFORMATION

AND EXCISE DIVISION

GRANT THORNTON

Nkosi Cochrane

AVM ADVOGADOS

Hugo Sipitali

Catumbela

Elsa Tchicanha

Renata Valenti

Ricardo Veloso

PWC ANGOLA

Orlanda Vuite

GABINETE LEGAL

GABINETE LEGAL

Dinamukueno Lukie Sérgio *OLICARGO ANGOLA SA* Tatiana Serrão Pilar Etcheverry Boneo MARVAL, O'FARRELL & MAIRAL, MEMBER OF LEX MUNDI

Ignacio Fernández Borzese LUNA REQUENA & FERNÁNDEZ BORZESE TAX LAW FIRM

Fernando L. Brunelli ALLIANI & BRUZZON

Damián Burgio SALAVERRI, DELLATORRE, BURGIO & WETZLER MALBRÁN

Eduardo Bustamante ESTUDIO MOLTEDO

Adriana Paola Caballero WIENER SOTO CAPARRÓS

Federico Carenzo LEONHARDT & DIETL

Gabriela Carissimo ALFARO ABOGADOS

Mariano E. Carricart BADENI, CANTILO, LAPLACETTE & CARRICART

Luciano Cativa LUNA REQUENA & FERNÁNDEZ BORZESE TAX LAW FIRM

Ma. Cecilia Herrero de Pratesi REGISTRO DE LA PROPIEDAD INMUEBLE DE LA CAPITAL FEDERAL

Hector Osvaldo Chomer JUZGADO DE PRIMERA INSTANCIA EN LO COMERCIAL

Agustín Comastri G. BREUER

Roberto O. Condoleo RCBM AUDITORES Y CONSULTORES TRIBUTARIOS

Julio Condomí Alcorta ESCRIBANÍA CONDOMÍ

Roberto H. Crouzel ESTUDIO BECCAR VARELA

Gabriel de Albadalejo ECOVIS ARGENTINA RAMOGNINO, DE ALBALADEJO & ASOCIADOS SC

Oscar Alberto del Río CENTRAL BANK OF ARGENTINA

Noelia Aldana Di Stéfano J.P. O'FARRELL ABOGADOS

Analía Verónica Durán MBB BALADO BEVILACQUA ABOGADOS

Dana Eizner SEVERGNINI, ROBIOLA, GRINBERG & TOMBEUR

Daniel Fernandez de la Torre CONSULTORES SRL

Sonia Ferrari CONSULTORES SRL

Pablo Ferraro Mila GONZALEZ & FERRARO MILA

Diego M. Fissore G. BREUER

María Victoria Funes M. & M. BOMCHIL

Ignacio Funes de Rioja FUNES DE RIOJA & ASOCIADOS, MEMBER OF IUS LABORIS

Eduardo Galleazzi ARCHITECT

Alfredo Garcia Samartino SMART LOGISTICS

Martín Gastaldi ESTUDIO BECCAR VARELA Javier M. Gattó Bicain CANDIOTI GATTO BICAIN & OCANTOS

Juan José Glusman *PWC ARGENTINA* Gonzalo María Gros

J.P. O'FARRELL ABOGADOS

Eduardo Guglielmini MINISTRY OF ENERGY AND MINING

Sandra S. Guillan DE DIOS & GOYENA ABOGADOS CONSULTORES

Federico Guillermo Absi G. BREUER

Carlos Hernandez CONSULTORES SRL

Gabriela Hidalgo Fabián Hilal CASELLA & HILAL ABOGADOS

Mailen Hilen Rico ESTUDIO MOLTEDO

Daniel Intile RUSSELL BEDFORD ARGENTINA - MEMBER OF RUSSELL BEDFORD INTERNATIONAL

Andrea Junquera CANDIOTI GATTO BICAIN & OCANTOS

Federico Leonhardt LEONHARDT, DIETL, GRAF & VON DER FECHT

Francisco Lobos LLERENA & ASOCIADOS ABOGADOS

Pilar Lodewyckx Hardy ESTUDIO BECCAR VARELA Juan Manuel Magadan

PWC ARGENTINA Tomas Martinez Casas LLERENA & ASOCIADOS

ABOGADOS Andrés May

SECRETARÍA GENERAL DEL GOBIERNO DE LA CIUDAD DE BUENOS AIRES

Pedro Mazer ALFARO ABOGADOS Julián Melis

CANDIOTI GATTO BICAIN & OCANTOS

María Fernanda Mierez ESTUDIO BECCAR VARELA Diego Minerva

MITRANI CABALLERO OJAM & RUIZ MORENO Jorge Miranda

CLIPPERS SA Ino Mosse CONSTRUIMOS

Miguel P. Murray MURRAY, ANGUILLESI, GUYOT, ROSSI & SIRITO DE ZAVALÍA Pedro Nicholson

ESTUDIO BECCAR VARELA

J.P. O'FARRELL ABOGADOS Alfredo Miguel O'Farrell MARVAL, O'FARRELL & MAIRAL, MEMBER OF LEX MUNDI Matías Olcese HOLT ABOGADOS Laura Piedrahita Abella *RIVERA & ASOCIADOS* Segundo Pinto

LLERENA & ASOCIADOS ABOGADOS Alejandro Poletto

ESTUDIO BECCAR VARELA Gustavo M. Prestipino

INEC INGENIERIA ELECTRICA SA María Clara Pujol

WIENER SOTO CAPARRÓS Julio R. Martinez MITRANI CABALLERO

OJAM & RUIZ MORENO Rafael Ramognino ECOVIS ARGENTINA RAMOGNINO, DE ALBALADEJO

& ASOCIADOS SC Natalia Rauchberger MITRANI CABALLERO

*OJAM & RUIZ MORENO* Federico José Reibestein

REIBESTEIN & ASOCIADOS Juan Manuel Reyes Santa Cruz PLANOSNET.COM

CONSULTORIA MUNICIPAL Julio Cesar Rivera

RIVERA & ASOCIADOS

Matías Rivera SALAVERRI, DELLATORRE, BURGIO & WETZLER MALBRÁN

Sebastián Rodrigo ALFARO ABOGADOS

Ignacio Rodriguez PWC ARGENTINA

Juan Ignacio Ruiz ALFARO ABOGADOS

Diego Salaverri SALAVERRI, DELLATORRE, BURGIO & WETZLER MALBRÁN

Luz María Salomón J.P. O'FARRELL ABOGADOS

Juan Martin Salvadores de Arzuaga

DE DIOS & GOYENA ABOGADOS CONSULTORES

Gonzalo J. Sanchez SANCHEZ, LUPI & ASOCIADOS

Ramiro Santurio LEONHARDT, DIETL, GRAF & VON DER FECHT

Mariela Alejandra Sas M. & M. BOMCHIL

Enrique Schinelli LEONHARDT, DIETL, GRAF & VON DER FECHT

Carolina Serra ESTUDIO BECCAR VARELA

Maria Shakespear ESTUDIO BECCAR VARELA

Osvaldo Solari Costa INTERNATIONAL UNION OF NOTARIES

Federico Sosa ESTUDIO BECCAR VARELA

Maria Florencia Sota Vazquez *ALFARO ABOGADOS* Pablo Staszewski

STASZEWSKI & ASSOCIATES Ricardo Tavieres

PWC ARGENTINA

María Paula Terrel HOLT ABOGADOS Adolfo Tombolini RUSSELL BEDFORD ARGENTINA - MEMBER OF RUSSELL BEDFORD INTERNATIONAL Anahit Hakhumyan

MINISTRY OF URBAN

Gevorg Hakobyan

ELAWPHANT LAW FIRM

Andranik Harutyunyan

ELECTRIC NETWORKS OF ARMENIA

Hasmik Harutyunyan

Artak Hovakimyan

Izabela Hovhannisyan

BUSINESS CONSULTING

Angela Hovshannisyan

BUSINESS CONSULTING

Vahe G. Kakoyan

Anna Karapetyan

MINISTRY OF JUSTICE

YEREVAN MUNICIPALITY

AVENUE CONSÚLTING GROUP

AVENUE CONSULTING GROUP

**AVENUE CONSULTING GROUP** 

ARLEX INTERNATIONAL CJSC

Andranik Kasaryan

David Khachatryan

Georgi Khachatryan

Rafik Khachatryan

Vigen Khachatryan

Stanislav Kolesnikov

ELECTRIC NETWORKS

Hayk Mamajanyan

Nshan Martirosyan

MINISTRY OF URBAN

Gor Margaryan

DEVELOPMENT

Lilit Matevosyan

Nshan Matevosvan

Armen Melkumvan

Narine Nersisvan

Shavarsh Petakchyan

PWC ARMENÍA

ILFX LAW FIRM

Naira Petrosyan

Sarhat Petrosvan

Suren Petrosyan

Hayk Pogosyan

ARSARQTEX LLC

Nare Sahakyan

ARSHINBANK CISC

Thomas Samuelian

Gor Shahbazyan

PWC ARMENÍA

COMFORT R&V

Aleksey Sukoyan

ARLEX INTERNATIONAL CJSC

Ruben Shakhmuradyan

COURT OF FIRST INSTANCE

URBANI AR YEREVAN

SP CONSULTING LLC

ARLEX INTERNATIONAL CJSC

FIDELITY CONSULTING CISC

GLOBALINK LOGISTICS GROUP

PARADIGMA ARMENIA CISC

PWC ARMENIA

Raiiv Nagri

LEGELATĂ

OF ARMENIA

KPMG

TER-TACHATYAN LEGAL AND

TER-TACHATYAN LÉGAL AND

Mariam Hovsepvan

BIG ENERGO LLC

PWC ARMENIA

DEVELOPMENT

Valentina Toquier M. & M. BOMCHIL

María Paola Trigiani ALFARO ABOGADOS

María Victoria Tuculet M. & M. BOMCHIL

Gonzalo Ugarte BARBOSA ABOGADOS

Emilio Beccar Varela ESTUDIO BECCAR VARELA

Abraham Viera PLANOSNET.COM CONSULTORIA MUNICIPAL

Eduardo J. Viñales FUNES DE RIOJA & ASOCIADOS, MEMBER OF IUS LABORIS

Germán Wetzler Malbrán SALAVERRI, DELLATORRE, BURGIO & WETZLER MALBRÁN

Roberto Wiman GREEN INGENIERÍA

Joaquín Emilio Zappa J.P. O'FARRELL ABOGADOS

#### ARMENIA

THE STATE COMMITTEE OF REAL PROPERTY CADASTRE OF THE GOVERNMENT OF THE REPUBLIC OF ARMENIA

Mher Aghabekyan

Sergey Aghinyan

Amalia Artemyan

Zaruhi Arzuamnyan

YEREVAN MUNICIPALITY

AVENUE CONSULTING GROUP

AVENUE CONSULTING GROUP

AVENUE CONSULTING GROUP

PARADIGMA ARMENIA CJSC

Anushik Baghdasaryan

Hovhannes Chamsaryan

Aharon Chilingaryan

Arsen Chitchyan

THE COLLEGIUM OF

BANKRUPTCY - SRO

Azat Dunamalvan

ARSHINBANK ĆJŚĆ

Aikanush Edigaryan

Shoghik Gharibyan

Mihran Grigoryan

Alla Hakhnazaryan

I EGELATA

AVENUE CONSULTING GROUP

Tigran Grigoryan AVENUE CONSULTING GROUP

TRANS-ALLIANCE

KPMG

BUSINESS-MANAGERS

Mike Ahern

LEGELATA

Havk Asatrvan

PWC ARMENIA

Gavane Babavan

Artur Buduryan

LEGELATA

Ella Atovan

PWC

YEREVAN MUNÍCIPALITY

PUBLIC SERVICES REGULATORY

COMMISSION OF ARMENIA

PARADIGMA ARMENIA CJSC

Hakob Tadevosyan GRANT THORNTON LLP Anoush Ter-Vardanyan

AVENUE CONSULTING GROUP

Liana Yordanyan TER-TACHATYAN LEGAL AND BUSINESS CONSULTING

Aram Zakaryan ACRA CREDIT BUREAU

#### AUSTRALIA

HILL SHIRE CITY COUNCIL TREASURY OF AUSTRALIA

Paul Agnew MCKAYS LAWYERS

Irene Argeres WHITE & CASE AUSTRALIA

Mariam Azzo CLAYTON UTZ, MEMBER OF LEX MUNDI

Harold Bolitho KING & WOOD MALLESONS

Lynda Brumm PWC AUSTRALIA

Andrea Castle WHITE & CASE AUSTRALIA

Amanda Coneyworth FERRIER HODGSON MH SDN BHD

Fiona Curl WHITE & CASE AUSTRALIA

Mark Dalby OFFICE OF STATE REVENUE, NSW TREASURY

Stephen Davis NEXIA AUSTRALIA

Kristy Dixon MARQUE LAWYERS

Paul Evans MCKAYS LAWYERS

Philip Harvey KING & WOOD MALLESONS

Stephen Jauncey HENRY DAVIS YORK

Morgan Kelly FERRIER HODGSON MH SDN BHD

Felicia Lal MARQUE LAWYERS

Melanie Lam CAMPHIN BOSTON - MEMBER OF RUSSELL BEDFORD INTERNATIONAL

John Martin THOMSON GEER

Mitchell Mathas NORTON ROSE FULBRIGHT

Nicholas Mavrakis CLAYTON UTZ, MEMBER OF LEX MUNDI

Aaron McKenzie MARQUE LAWYERS

Patricia Muscat PWC AUSTRALIA

Mia Rafa MCKAYS LAWYERS

Dean Schiller FAYMAN INTERNATIONAL PTY. LTD.

Ruwan Senanayake

Jeremy Shelley ATTORNEY-GENERAL'S DEPARTMENT Amy Stiles NSW OFFICE OF THE REGISTRAR GENERAL

Damian Sturzaker MARQUE LAWYERS Simon Truskett

CLAYTON UTZ, MEMBER OF LEX MUNDI

Cameron Watson WHITE & CASE AUSTRALIA

Bruce Whittaker ASHURST LLP

Kellie Woodward MCKAYS LAWYERS

Amanda Wu AsHURST LLP

#### AUSTRIA

MINISTRY FOR SCIENCE, RESEARCH AND ECONOMY Thomas Bareder

OESTERREICHISCHE NATIONAL BANK Henri Bellando

GRAF & PITKOWITZ RECHTSANWÄLTE GMBH

Markus Bitterl GRAF & PITKOWITZ RECHTSANWÄLTE GMBH Sonja Bydlinski

MINISTRY OF JUSTICE Thomas Deutinger FRESHFIELDS BRUCKHAUS DERINGER

Martin Ebner

Tibor Fabian BINDER GRÖSSWANG RECHTSANWÄLTE GMBH

Julian Feichtinger CHSH CERHA HEMPEL

SPIEGELFELD HLAWATI, MEMBER OF LEX MUNDI Martin Foerster

GRAF & PITKOWITZ RECHTSANWÄLTE GMBH

Ferdinand Graf GRAF & PITKOWITZ RECHTSANWÄLTE GMBH

Andreas Hable BINDER GRÖSSWANG RECHTSANWÄLTE GMBH

Sebastian Haensse GRAF & PITKOWITZ RECHTSANWÄLTE GMBH

RECHTSANWÄLTE GMBH Herbert Herzig AUSTRIAN CHAMBER

OF COMMERCE Alexander Hofmann

*LAWYER* Marianne Hrdlicka

Armin Immervoll MINISTRY OF FINANCE

Alexander Isola GRAF & PITKOWITZ RECHTSANWÄLTE GMBH

Rudolf Kaindl Amith Gururaj Karanth PPC INSULATORS AUSTRIA GMBH

Zsofia Kerkapoly SCWP SCHINDHELM AUSTRIA Birgit Kettlgruber FRESHFIELDS BRUCKHAUS

DFRINGER

Alexander Klauser BRAUNEIS KLAUSER PRÄNDL RECHTSANWÄLTE GMBH

Florian Klimscha FRESHFIELDS BRUCKHAUS DERINGER

Christian Köttl MINISTRY OF FINANCE Rudolf Krickl PWC AUSTRIA

Michaela Krist CHSH CERHA HEMPEL

SPIEGELFELD HLAWATI, MEMBER OF LEX MUNDI Gerald Mitteregger

INTERNATIONAL LOGISTIC GATEWAY

Johannes Mrazek AUSTRIAN REGULATORY AUTHORITY

Gerhard Muggenhuber BEV - FEDERAL OFFICE OF METROLOGY & SURVEYING

Thomas Müller FRESHFIELDS BRUCKHAUS DERINGER

Elke Napokoj BPV HÜGEL RECHTSANWÄLTE OG

Nikolaus Neubauer PWC AUSTRIA

Felix Neuwirther FRESHFIELDS BRUCKHAUS DERINGER

Christopher Peitsch CHSH CERHA HEMPEL SPIEGELFELD HLAWATI, MEMBER OF LEX MUNDI

Verena Pöchlinger PWC AUSTRIA

Moritz Salzgeber BINDER GRÖSSWANG RECHTSANWÄLTE GMBH

Johannes Samaan FRESHFIELDS BRUCKHAUS DERINGER

Edwin Scharf SCWP SCHINDHELM AUSTRIA

Georg Schima KUNZ SCHIMA WALLENTIN RECHTSANWÄLTE OG, MEMBER OF IUS LABORIS

Stephan Schmalzl GRAF & PITKOWITZ RECHTSANWÄLTE GMBH

Daniel Schmidt BINDER GRÖSSWANG

RECHTSANWÄLTE GMBH Ernst Schmidt HALPERN & PRINZ

Helmut Sprongl AUSTRIAN REGULATORY AUTHORITY

Thomas Trettnak CHSH CERHA HEMPEL SPIEGELFELD HLAWATI, MEMBER OF LEX MUNDI

Eugen Velicu STRABAG SE

Birgit Vogt-Majarek KUNZ SCHIMA WALLENTIN RECHTSANWÄLTE OG, MEMBER OF IUS LABORIS

Gerhard Wagner KSV 1870 Lukas A. Weber BRAUNEIS KLAUSER PRÄNDL RECHTSANWÄLTE GMBH ACKNOWLEDGMENTS

Kamala Hajiyeva

Shamkhal Hasanov

Farid Huseynov

Ruhiyya Isayeva

Gadir Ismayilov

AZERISHIO OJSC

Delara Israfilova

Aladdin A. Jafarov

DISTRICT COURT

Ummi Ialilova

BAKU CITY YASAMAL

GRATA INTERNATIONAL

BAKER & MCKENZIE - CIS,

Anar Janmammadov

MGB LAW OFFICES

Gunduz Karimov

Bahar Kavuzova

PWC AZERBAIJAN

Elnur Mammadov

PWC AZERBAIJAN

Sahib Mammadov

Zaur Mammadov

Aysel Mammadova

Faig S. Manafov

Gumru Mehdiveva

Rauf Memmedov

AZERBAIJAN CUSTOMS

Telman Memmedov

MINISTRY OF TAXES

SECTOR OF ASSISTANT

SERVICE OF THE PRESIDENT

OF AZERBAIJAN REPUBLIC

ON ECONOMIC REFORMS

Farhad Mirzayev BM MORRISON PARTNERS LLC

BM MORRISON PARTNERS LLC

Elkhan Mikayilov

Ruslan Mirzayev

ADREM ATTORNEYS

Ruslan Mukhtarov

Aynur Musayeva

EXPERT SM LTD.

LIMITED

DENTONS

Altay Mustafayev

Turkan Mustafayeva

Sabina Orujova

Ramiz Rustamov

SIN RRG MMC

Zenfira Rzayeva

FOR CONTROL OVER

CONSTRUCTION SAFFTY

MINISTRY OF EMERGENCY

SITUATIONS, STATE AGENCY

BAKER & MCKENZIE - CIS,

BHM BAKU LAW CENTRE LLC

UNİBANK

Ilgar Mehti

COMMITTEE

FKVITA

**PROTECTION LEAGUE** 

CITIZENS' LABOUR RIGHTS

BHM BAKU LAW CENTRE LLC

BHM BAKU LAW CENTRE LLC

LIMITED

Zaki Jabivev

BM MORRISON PARTNERS LLC

BAKER & MCKENZIE - CIS,

FY

LIMITED

EKVITA

DENTONS

227

Elisabeth Zehetner-Piewald AUSTRIAN CHAMBER OF COMMERCE

Anton Zeilinger MINISTRY OF FINANCE Kathrin Zeller FRESHFIELDS BRUCKHAUS DERINGER

#### **AZERBAIJAN**

#### AZERSUN

Parviz Abdullayev PWC AZERBAIJAN

Husniyye Abdullayeva MINISTRY OF TAXES

Chingiz Agarzaev Mike Ahern

PWC Ilham Ahmedov BAKU ADMINISTRATIVE-

ECONOMICAL COURT NO. 1 Iftikhar Akhundov MINISTRY OF TAXES

Nigar Alimova MINISTRY OF TAXES

Jamil Alizada BAKER & MCKENZIE - CIS, LIMITED

Aykhan Asadov BM MORRISON PARTNERS LLC

BHM BAKU LAW CENTRE LLC

BM MORRISON PARTNERS LLC

BM MORRISON PARTNERS LLC

Ismail Askerov MGB LAW OFFICES Zulfigar Babayey

Jamal Baghirov

Aida Bagirova

Farid Bakhshiyev

Orkhan Beydiyev

Eyyub Fataliyev

PWC AZERBAIJAN

Ikram Fikretoglu

Jahangir Gafarov

Rustam Gasimov

PWC AZERBAIJAN

Konul Guliyeva

PWC AZERBAIJAN

Shaban Gurbanov

Ayten Gurbanova

Fatima Gurbanova

FINANCIAL MARKETS

SUPERVISORY AUTHORITY

PWC AZERBAIJAN

Elchin Habibov

Arzu Hajiyeva FY

EXPERT SM LTD.

BM MORRISON PARTNERS LLC

LIMITED

LIMITED

Arif Guliyev

GRATA INTERNATIONAL

CASPIAN LEGAL CENTER

BUSINESS SERVICE CENTRE

BAKER & MCKENZIE - CIS,

BAKER & MCKENZIE - CIS,

Khayyam Bayramov

MINISTRY OF JUSTICE

UNIBANK

Natavan Baghirova

Shabnam Sadigova GRATA INTERNATIONAL

Leyla Safarova BM MORRISON PARTNERS LLC

Mustafa Salamov BM MORRISON PARTNERS LLC

Nazim Shukurov AUDIT AZERBAIJAN

Sona Taghiyeva DENTONS

Anar A. Umudov ALIBI PROFESSIONAL LEGAL & CONSULTING SERVICES

Ilkin Veliyev MINISTRY OF TAXES

Michael Wilson MICHAEL WILSON & PARTNERS LTD.

Javid Yusifov CASPIAN LEGAL CENTER

Aygun Zeynalova MGB LAW OFFICES

Ulvia Zeynalova-Bockin DENTONS

#### **BAHAMAS, THE**

Jane Adams *KPMG* 

Kevin Basden BAHAMAS ELECTRICITY CORPORATION

Sonia Brown GRAPHITE ENGINEERING LTD.

Dayrrl Butler MOORE STEPHENS BUTLER & TAYLOR CHARTERED ACCOUNTANTS AND BUSINESS ADVISORS

Kimberley Cleare PWC BAHAMAS

Kandice Davis UTILITIES REGULATION & COMPETITION AUTHORITY

Surinder Deal HIGGS & JOHNSON

Craig G. Delancy MINISTRY OF WORKS & TRANSPORT

Randol Dorsett UTILITIES REGULATION & COMPETITION AUTHORITY

Amos J. Ferguson Jr. FERGUSON ASSOCIATES & PLANNERS

Wendy Forsythe IMPORT EXPORT BROKERS LTD.

Vann P. Gaitor HIGGS & JOHNSON

Bryan A. Glinton Pamela Hill BAHAMAS POWER AND LIGHT

Amanda John LENNOX PATON

Yolande Julien

Ja'Ann Major HIGGS & JOHNSON

Simone Morgan-Gomez CALLENDERS & CO.

Lester J. Mortimer Jr. CALLENDERS & CO.

Michael Moss MINISTRY OF FINANCE

Andrea Moultrie HIGGS & JOHNSON Portia Nicholson HIGGS & JOHNSON Andrew G.S. O'Brien II GLINTON | SWEETING | O'BRIEN Arthur K. Parris, Jr.

PARRISWHITTAKER Courtney Pearce-Hanna CALLENDERS & CO.

Prince Rahming

Chad D. Roberts CALLENDERS & CO.

Castino D. Sands

*LENNOX PATON* Rochelle Sealy *PWC BAHAMAS* 

Merrit A. Storr CHANCELLOR CHAMBERS Burlington Strachan

BAHAMAS ELECTRICITY CORPORATION

Roy Sweeting GLINTON | SWEETING | O'BRIEN Peter Whitehead OSPREY CONSTRUCTION Thomas Whitehead OSPREY CONSTRUCTION

Dwayne Whylly

#### BAHRAIN

Ahmed Abbas Abdulla HASSAN RADHI & ASSOCIATES

Ahmed Abdulla MINISTRY OF WORKS, MUNICIPALITIES AND URBAN PLANNING

Mohammed Al Ali AL ALI & LEGAL CONSULTANTS LAW OFFICE

Amel Al Aseeri ZEENAT AL MANSOORI & ASSOCIATES

Zeenat Al Mansoori ZEENAT AL MANSOORI & ASSOCIATES

Salem Al Quti MINISTRY OF WORKS,

MUNICIPALITIES AND URBAN PLANNING Reem Al Rayes ZEENAT AL MANSOORI & ASSOCIATES

Waleed Al Sabbagh BAHRAIN CUSTOMS

Noor Al Taraif ZU'BI & PARTNERS ATTORNEYS & LEGAL CONSULTANTS

Dana Alghareeb HAYA RASHED AL KHALIFA

Shehbaz Ameen

Nada Azmi BAHRAIN ECONOMIC DEVELOPMENT BOARD

EY

Piyush Bhandari INTUIT MANAGEMENT CONSULTANCY

Steven Brown ASAR – AL RUWAYEH & PARTNERS

Samir Can'an GULF HOUSE ENGINEERING SPC Laith Damer TALAL ABU-GHAZALEH LEGAL (TAG-LEGAL) Qays H. Zu'bi

ZU'BI & PARTNERS ATTORNEYS & LEGAL CONSULTANTS

Najma Hassan MINISTRY OF WORKS, MUNICIPALITIES AND

URBAN PLANNING Hessa Hussain THE BENEFIT COMPANY

Khaled Jamsheer BAHRAIN ENGINEERING BURFAU

Jawad Habib Jawad BDO

Anil Kumar KANOO SHIPPING - YUSUF BIN AHMED KANOO WLL

Khalid Leila MINISTRY OF INDUSTRY & COMMERCE

Ali Makki MINISTRY OF INDUSTRY & COMMERCE

Omar Manassaki ZU'BI & PARTNERS ATTORNEYS & LEGAL CONSULTANTS

Ali Marhoon MINISTRY OF INDUSTRY & COMMERCE

Eman Omar ZU'BI & PARTNERS ATTORNEYS & LEGAL CONSULTANTS

Hassan Ali Radhi HASSAN RADHI & ASSOCIATES

Noor Radhi HASSAN RADHI & ASSOCIATES

Najib F. Saade ASAR – AL RUWAYEH & PARTNERS

Naji Sabt SURVEY AND LAND REGISTRATION BUREAU

Oleg Shmal PWC BAHRAIN

Baiju Thomas

Aseel Zimmo

SUPREME JUDICIAL COUNCIL

# BANGLADESH

CHITTAGONG WATER SUPPLY AND SEWERAGE AUTHORITY DHAKA ELECTRICITY SUPPLY

COMPANY LTD. (DESCO)

WAC LOGISTICS LIMITED Suprim Ahammed

KPMG Gias Ahmed

AUKO-TEX GROUP

Rajin Ahmed DOULAH & DOULAH

Sayeed Abdullah Al Mamun Khan A.S. & ASSOCIATES

K.M. Tanjib-Ul Alam TANJIB ALAM AND ASSOCIATES

Nafiu Alam FM ASSOCIATES

Shajib Mahmood Alam COUNSELS LAW PARTNERS Mahdi Amin COMFORT GROUP OF INDUSTRIES

Mohammed Asaduzzaman SYED ISHTIAQ AHMED & ASSOCIATES Afsana Khan

Anwar A. Khan

GENESIS DENIM

& ASSOCIATES

LEX JURIS

LEX JURIS

LEX JURIS

Farhana Islam Khan

SYED ISHTIAQ AHMED

Mashfiqul Haque Khan

Md. Mydul H. Khan

Sarjean Rahman Lian

MAHBUB & COMPANY

Mohammad Moniruzzaman

VERTEX CHAMBERS

THE LAW COUNSEL

Rukhsana Khan

FM ASSOCIATES

Kazi Mahboob

A. WAHAB & CO.

Sageb Mahbub

Shyikh Mahdi

Kamrun Naha

Tanvir Quader

Sifat Jahan Nikita

VERTEX CHAMBERS

VERTEX CHAMBERS

Al Amin Rahman

FM ASSOCIATES

Habiba Rahman

SELF FASHION LIMITED

SELF FASHION LIMITED

RAHMAN'S CHAMBERS

RAHMAN'S CHAMBERS

TANJIB ALAM AND ASSOCIATES

Mohd. Shariful Islam Shaheen

REGULATORY COMMISSION

Md. Saidur Rahman

Tameem Rahman

OGR LEGAL

Zarin Rahman

Badhan Roy

FM ASSOCIATES

Saroj Gopal Roy

Ridi Rubaivat

Sadia Sarah

FM ASSOCIATES

Sohail Shakoor

Karisma Sharif

HR SOLUTIONS

Tasnia Siddiqui

FM ASSOCIATES

Abdul Wahab

Nurul Wahab

Alicia Yen

GROUP PLC

Sabrina Zarin

FM ASSOCIATES

A WAHAR & CO

A. WAHAB & CO.

HEALY CONSULTANTS

THE LAW COUNSEL

A.M. Mahbub Uddin

MAHBUB & COMPANY

Imran Siddig

PRONAYON

Ammatul Uzma Sathi

BANGLADESH ENERGY

A.S. & ASSOCIATES

LEE, KHAN & PARTNERS

A.S.A. Bari A.S. & ASSOCIATES Kazi Bari

K.A. BARI & CO. Avijit Barua

GEOSERVICES MARITIME BD PVT. LTD.

Kapil Basu PRICEWATERHOUSECOOPERS PVT. LTD.

Sushmita Basu PRICEWATERHOUSECOOPERS PVT. LTD.

Md. Halim Bepari HAFIZ AND HAQUE SOLICITORS Mir Osman Bin Nasim

LAWYER Paavan Chhabra HEALY CONSULTANTS

MUNIM & ASSOCIATES

VERTEX CHAMBERS

ANCHOR LOGISTICS

Swad Chowdhury

ORITER DICTUM

Nasirud Doulah

Shamsud Doulah

Dewan Faisal

Osman Goni

OGR LEGAL

Munim

Simon Guidecog

Anam Hossain

FM ASSOCIATES

Farhana Hossain

FM ASSOCIATES

A.S. & ASSOCIATES

Faria Huq

Ashig Imran

Arif Imtiaz

LEX JURIS

Aminur Islam

Shairee Islam

Abdul Jabbar

DBL GROUP

**FIAI KA** 

Abdul Khalegue

A S & ASSOCIATES

Mohammed Jabbar

Abdul Monem Khan

VERTEX CHAMBERS

Md Aminul Islam

CITY APPAREI - TEX CO.

TANJIB ALAM AND ASSOCIATES

FIALKA

Muhammad Tanvir Hashem

MUNIM & ASSOCIATES

DOULAH & DOULAH

DOULAH & DOULAH

A.S. & ASSOCIATES

Junaved A. Chowdhury

Md Liaguat H Chowdhury

M.L.H. CHOWDHURY & CO.

Mohammed Chowdhury

COUNSELS LAW PARTNERS

Md Khademul Islam Choyon

Arif Moinuddin Chowdhury

GROUP PLC

BARBADOS

CLARKE GITTENS FARMER Alicia Archer

ARTEMIS I AW

Kevin Boulard ROTHERI EY CONSTRUCTION INC.

Patricia Boyce EVERSON & ELCOCK & CO ITD

Andrew F. Brathwaite KPMG BARBADOS

Kevin Burke ROTHERI EY CONSTRUCTION INC.

Vincent Burnett MINISTRY OF LABOR AND SOCIAL SECURITY AND HUMAN RESOURCE DEVELOPMENT

Trevor A. Carmichael CHANCERY CHAMBERS

Adrian Carter THE BARBADOS LIGHT AND POWER COMPANY I TO

Berkeley Clark BJS CUSTOMS SERVICE INC.

Heather A. Clarke CORPORATE AFFAIRS AND INTELLECTUAL PROPERTY OFFICE

Andrew Cox MINISTRY OF LABOR AND SOCIAL SECURITY AND HUMAN RESOURCE DEVELOPMENT

Sherica J. Mohammed Cumberbatch CARRINGTON & SEALY

Adrian W. Cummins CARRINGTON & SEALY

Gloria Eduardo PWC BARBADOS

Adrian M. Elcock EVERSON R. ELCOCK & CO. LTD.

Antonio Elcock EVERSON R. ELCOCK & CO. LTD.

Andrew C. Ferreira CHANCERY CHAMBERS

Mark Franklin Sharalee M.J. Gittens CHANCERY CHAMBERS

Anice C.N. Granville LEX CARIBBEAN

Marianne Greenidge KPMG BARBADOS

Liza A. Harridyal-Sodha HARRIDYAL-SODHA & ASSOCIATES

Jomo Crowther McGlinne Hope

ARTEMIS LAW

Claudette Hope-Greenidge MINISTRY OF LABOR AND SOCIAL SECURITY AND HUMAN RESOURCE DEVELOPMENT

Nicholas Hughes RDO BARBADOS

Keisha N. Hyde Porchetta HARRIDYAI -SODHA & ASSOCIATES

Louisa Lewis-Ward KPMG BARBADOS

Percy Murrell BIG P. CUSTOMS BROKERS AND AIR SEA AND LAND TRANSPORT INC.

Laurel Odle PWC BARBADOS

Rohan Pennegan KPMG BARBADOS Sheridan A Reece

CARRINGTON & SEALY Thayreesha Singh

I FX CARIBBEAN Lynthia Skeete MOUNT GAY DISTILLERIES ITD./REMY AMERICAS

Heather Tull DAVID KING & CO. ATTORNEYS-AT-LAW

Kave A. Williams PINEBRIDGE LAW

Stephen Worme THE BARBADOS LIGHT AND POWER COMPANY LTD.

#### BELARUS

RUP BELENERGOSETPROEKT Anastasia Akulich

BOROVTSOV & SALEI Aliaksandr Anisovich PROMAUDIT

Anastasia Belenkevich FBK BEL - PKF INTERNATIONAL

Vladimir G. Biruk CAPITAL GROUP

Sergei Boiko MINSK CABLE (ELECTRICAL) **NFTWORK** 

Dmitry Bokhan VERKHOVODKO & PARTNERS LLC

Katsiaryna Buraya SYSOUEV, BONDAR, KHRAPOUTSKI SBH LAW OFFICE

Irina Butko EGOROV PUGISNKY AFANASIEV

AND PARTNERS (EPA&P) Alexander Buzo EGOROV PUGISNKY AFANASIEV AND PARTNERS (EPA&P)

Maksim Chernykh MINSK CABLE (ELECTRICAL) NETWORK

Eugenia Chetverikova PWC BELARUS

Sergey Chistyakov STEPANOVSKI, PAPAKUL & PARTNERS ATTORNEYS-AT-LAW

Aliaksandr Danilevich DANII EVICH & VOI OZHINETS

Tatsiana Fadzeyeva BNT LEGAL & TAX

Aliaksei Fidzek PWC BELARUS

Valentine Galich VERDICT LAW OFFICE

Maria Golovko

ARZINGER & PARTNERS INTERNATIONAL LAW FIRM Nikolai Gorelik

ARZINGER & PARTNERS INTERNATIONAL LAW FIRM

Elena Hmeleva VERKHOVODKO & PARTNERS LLC

Antonina Ivanova ANTONINA IVANOVA LEGAL PRACTICE

Ulyana Kavalionak BNT LEGAL & TAX

Yurij Kazakevitch RÖDL & PARTNER, BELARUS

Dmitry Khalimonchyk SOFTCLUB LLC

Alexandre Khrapoutski SYSOUEV, BONDAR, KHRAPOUTSKI SBH LAW OFFICE

Sergey Khromov VERKHOVODKO & PARTNERS LLC

Siarhei Khvastovich ALTHAUS LTD.

Alexander Kirienko AGENCY OF TURNAROUND TECHNOLOGIES

Nina Knyazeva VERKHOVODKO & PARTNERS II C

Alexander Kononov GRANT THORNTON

Nadezhda Koroleva SYSOLIEV BONDAR KHRAPOUTSKI SBH LAW OFFICE

Alexander Korsak ARZINGER & PARTNERS

INTERNATIONAL LAW FIRM Mikhail Y. Kostyukov

ATTORNEY-AT-LAW Dmitry Kovalchik

STEPANOVSKI, PAPAKUL & PARTNERS ATTORNEYS-AT-LAW

Yuriv Kozikov BOROVTSOV & SALEI

Yevgeniya Leonidovna Kravchenko AZ CONSULTANT

Inna Leus MINISTRY OF JUSTICE

Yuliya Liashenko VLÁSOVA MIKHEL & PARTNERS

Alexander Ließem BNT LEGAL & TAX

> Sergei Makarchuk CHSH CERHA HEMPEL SPIEGELFELD HLAWATI BELARUS

Natalya Makhanek GRANT THORNTON

Maksim Maksimov VERKHOVODKO & PARTNERS LLC

Viktor Marinitch RÖDL & PARTNER, BELARUS

Elena Mashonskaya ARZINGER & PARTNERS INTERNATIONAL LAW FIRM

Sergey Mashonsky ARŽINGER & PARTNERS INTERNATIONAL LAW FIRM

Yuliya Matsiuk ARZINGER & PARTNERS INTERNATIONAL LAW FIRM

Irina Mazurina VERDICT LAW OFFICE

Aleksei Mikhailov ARZINGER & PARTNERS INTERNATIONAL LAW FIRM

Anna Miritskava BNT LEGAL & TAX Yulia Mironchik ARZINGER & PARTNERS INTERNATIONAL LAW FIRM ACKNOWLEDGMENTS

Elizaveta Trakhalina

Dennis Turovets

Alena Usenia

ARZINGER & PARTNERS

INTERNATIONAL LAW FIRM

Nikita Nikolayevich Trosko

AND PARTNERS (EPA&P)

ARZINGER & PARTNERS

Pavel Velishkevich

GRANT THORNTON

Irina Veremeichuk

VERKHOVODKO &

laor Verkhovodko

VERKHOVODKO &

PARTNERS LLC

PARTNERS II C

Dmitry Viltovsky

Ekaterina Zabello

Vadzim Zakreuski

Olga Zdobnova

Maksim Zhukov

Maxim Znak

**BEI GIUM** 

lan Bael

NOTARIAAT 14

Herlinde Baert

NOTARIAAT 14

PWC BEI GIUM

Michel Bonne

Patrick Boone

PWC BELGIUM

Stan Brijs NAUTADUTILH

Sara Cappelle

MONARDIAW

PWC BFI GIUM

Kris De Schutter

LOYENS & LOEFF

NAUTADUTILH

Camille Dümm

David DuPont

ASHURST LLP

LOYENS & LOEFF

Alex Franchimont

CROWELL & MORING

Danaïs Fol

Eric Dirix

Didier De Vliegher

COUR DE CASSATION

NATIONAL BANK OF BELGIUM

Hakim Boularbah

LIEDEKERKE WOLTERS

MEMBER OF LEX MUNDI

Martijn De Meulemeester

WAELBROECK KIRKPATRICK.

Matthias Bastiaen

VAN BAEL & BELLIS

MINISTRY OF ENERGY

Ekaterina Zheltonoga

VERDICT LAW OFFICE

SYSOUEV, BONDAR,

JURZNAK LAW FIRM LLC

Hubert André-Dumont

MCGUIRFWOODS LLP

ARZINGER & PARTNERS

INTERNATIONAL LAW FIRM

VLASOVA MIKHEL & PARTNERS

VLASOVA MIKHEL & PARTNERS

KHRAPOUTSKI SBH LAW OFFICE

INTERNATIONAL LAW FIRM

VLASOVA MIKHEL & PARTNERS

EGOROV PUGISNKY AFANASIEV

229

Aleksandr Mironichenko MINISTRY OF ECONOMY

Dmitry Montik LAWYER

Andrei Mucha MINSK CABLE (ELECTRICAL) NETWORK

Vitaliy Nasanovich VFRKHOVODKO & PARTNERS II C

Valentina Neizvestnaya RSM BELAUDIT

Elena Orda NATIONAL BANK OF THE REPUBLIC OF BELARUS

Veronika Pavlovskava ARZINGER & PARTNERS INTERNATIONAL LAW FIRM

Dzina Pinchuk **PWC BELARUS** Sergey Pinchuk

LAWYER

Vera Poklonskava

Kirill Prihodko

Anna Rusetskaya

Olga Rybakovskaya

Illia Salei

Vassili I. Salei

Elena Sapego

Anna Shalimo

PARTNERS LLC

AMERICAN BAR

Yuliya Shuba

VERKHOVODKO &

Katsiaryna Shmatsina

INTERNATIONAL LAW

BOROVTSOV & SALEI

Maksim Slepitch

Vitaliv Sorokin

Klim Stashevsky

Alla Sundukova

AND DUTIES

Dmitry Tihno

PWC BELARUS

Nikita Tolkanitsa

CHSH CERHA HEMPEL

SPIEGELFELD HLAWATI BELARUS

MINISTRY OF TAXES

ASSOCIATION SECTION OF

ARZINGER & PARTNERS INTERNATIONAL LAW FIRM

NATIONAL BANK OF THE

REPUBLIC OF BELARUS

ARZINGER & PARTNERS

INTERNATIONAL LAW FIRM

MINISTRY OF ENERGY

BOROVTSOV & SALEI

BOROVTSOV & SALEI

STEPANOVSKI, PAPAKUL &

Liubov Sergeevna Kulba GOELLNER SPEDITION

PARTNERS ATTORNEYS-AT-LAW

Victor Pleonkin NATIONAL BANK OF THE REPUBLIC OF BELARUS

AND PARTNERS (EPA&P)

ARZINGER & PARTNERS

INTERNATIONAL LAW FIRM

AND PARTNERS (EPA&P)

EGOROV PUGIŚNKY AFANASIEV

EGOROV PUGIŚŃKY AFANASIEV

Alain François EUBELIUS ATTORNEYS

Liesbet Fransen FEDERAL PUBLIC SERVICE FINANCE

Pierre-Yves Gillet CABINET D'ARCHITECTE

Conny Grenson EUBELIUS ATTORNEYS

Jean-Luc Hagon NAUTADUTILH

Cedric Hauben DLA PIPER UK LLP

Sophie Jacmain NAUTADUTILH

An Jacobs LIEDEKERKE WOLTERS WAELBROECK KIRKPATRICK, MEMBER OF LEX MUNDI

Evelien Jamaels CROWELL & MORING

Stéphanie Kervyn de Meerendré DEMINOR SA

Marianne Laruelle

Stephan Legein FEDERAL PUBLIC SERVICE FINANCE

Nathalie Locht MCGUIREWOODS LLP

Catherine Longeval

VAN BAEL & BELLIS Axel Maeterlinck SIMONT BRAUN

Allan Magerotte EUBELIUS ATTORNEYS

Jan Moerkerke ROYAL FEDERATION OF MORTGAGE KEEPERS OF BEI GIUM

Pascale Moreau PWC BELGIUM

Johan Mouraux DLA PIPER UK LLP

Leo Peeters PEETERS ADVOCATEN-AVOCATS

Emmanuel Plasschaert CROWELL & MORING Johan Poedts

*SIBELGA* Aurélie Pollie

NAUTADUTILH Eric Schmitz

PWC BELGIUM

Kristof Slootmans DLA PIPER UK LLP Frédéric Souchon

PWC BELGIUM

Timothy Speelman MCGUIREWOODS LLP

Bernard Thuysbaert DEMINOR SA

Bram Van Cauwenberge NAUTADUTILH

Jan Van Celst DLA PIPER UK LLP

Gill Van Damme PWC BELGIUM

Yannick Van Ranst FEDERAL PUBLIC SERVICE FINANCE

Bart Van Rossum B.T.V. Robert Vermetten TRANSPORT & PROJECT LOGISTICS

Ivan Verougstraete COUR DE CASSATION Katrien Vorlat

MONARD LAW Bram Vuylsteke

NOTARY BRAM VUYLSTEKE Tom Wallyn

PWC BELGIUM Luc Weyts

Dirk Wouters WOUTERS, VAN MERODE & CO. BEDRIJFSREVISOREN BVBA - MEMBER OF RUSSELL BEDFORD INTERNATIONAL Nicola Zenoni ASHURST I I P

#### BELIZE

Emil Arguelles ARGUELLES & COMPANY LLC

Jenny Armstrong BELIZE COMPANIES AND

CORPORATE AFFAIRS REGISTRY Andrew Bennett GLENN D. GODFREY & CO. LLP

Herbert Bradley

HERBERT BRADLEY CUSTOM HOUSE BROKERS

Christopher Coye COURTENAY COYE LLP

STRUKTURE ARCHITECTS Russell Longsworth CARIBBEAN SHIPPING

Ana Maria Espat

AGENCIES LTD. Fred Lumor

FRED LUMOR & CO.

Tania Moody BARROW & WILLIAMS Estevan Perera ESTEVAN PERERA &

COMPANY LLP Vanessa Retreage

REYES RETREAGE LLP

Aldo Reyes REYES RETREAGE LLP

Wilfred Rhaburn W. RHABURN CONSULTING

Patricia Rodriguez BELIZE COMPANIES AND CORPORATE AFFAIRS REGISTRY

Giacomo Sanchez GRANT THORNTON LLP

Llewelyn Usher INTERNATIONAL FINANCIAL SERVICES COMMISSION

Saidi Vaccaro ARGUELLES & COMPANY LLC Lisa Zayden

HORWATH BELIZE LLP

#### BENIN

BCEAO FIDUCIAIRE CONSEIL ET ASSISTANCE (FCA) GUOCF

JOHN W. FFOOKS & CO. Modeste Abiala BOLLORÉ TRANSPORT & LOGISTICS Abdou Kabir Adoumbou CABINET MAÎTRE SAKARIYAOU NOURO-GUIWA

Rodolphe Kadoukpe Akoto Rafikou Agnila Alabi *CABINET MAÎTRE* 

RAFIKOU ALABI Françoise Amoussou NOUVELLE VISION

Aum Rockas Amoussouvi CABINET RAFIKOU A. ALABI

Charles Badou CABINET D'AVOCATS CHARLES BADOU

Ferdinand Bokossa Yaou ENGINEER

Is-Dine Bouraima AGENCE DE PROMOTION DES INVESTISSEMENTS ET DES EXPORTATIONS (APIEX)

Sètondji Pierre Codjia CABINET D'AVOCATS CHARLES BADOU

Bonaventure Dansou AFRICA HANDLING AND LOGISTICS

Michel Degbo SOCIÉTÉ BÉNINOISE D'ENERGIE ELECTRIQUE

Nadine Dossou Sakponou CABINET ROBERT M. DOSSOU Rodrigue Dossou-Togbe

Djakaridja Fofana PWC CÔTE D'IVOIRE

Nadege Honvo

Narcisse Justin Soglo ORDRE NATIONAL DES ARCHITECTES ET URBANISTES

Noel Kelembho SDV LOGISTICS

William Kodjoh-Kpakpassou TRIBUNAL DE PREMIÈRE INSTANCE DE ABOMEY CALAVI

Monique Kothofa Faihun ETUDE MAÎTRE KOTHOFA FAIHUN

Victorien D. Kougblenou AGENCE NATIONALE DU DOMAINE ET DU FONCIER (ANDF)

Alain René Kpetehoto CABINET ARTECH

Sakariyaou Nourou-Guiwa CABINET MAÎTRE SAKARIYAOU NOURO-GUIWA

Arouna Oloulade SOCIÉTÉ BÉNINOISE D'ENERGIE ELECTRIQUE

Claude Olympio MINISTERE DE LA JUSTICE ET DE LA LEGISLATION

Jules Pofagi

Alexandrine Falilatou Saizonou-Bedie CABINET D'AVOCATS ALEXANDRINE F. SAIZONOU-BEDIE

Olagnika Salam OFFICE NOTARIAL OLAGNIKA SALAM

Alidou Sare AGENCE NATIONALE DU DOMAINE ET DU FONCIER (ANDF) Hermann Senou ENTREPRISE GÉNÉRALE DE CONSTRUCTION MACKHO Karma Yeshey

MINISTRY OF

PWC BOLIVIA

Fernando Aquirre

Ignacio Aguirre

René Alcázar

BUFETE AGUIRRE SOC. CIV.

BUFETE AGUIRRE SOC. CIV.

BUFETE AGUIRRE SOC. CIV.

AUTORIDAD DE SUPERVISIÓN

Richard César Alcócer Garnica

AUTORIDAD DE FISCALIZACIÓN

DEL SISTEMA FINANCIERO

Y CONTROL SOCIAL DE

Daniela Aragonés Cortez

ASOCIADOS - AROGADOS

Geovanni Armaza R.

A. R. LOGISTICS BOLIVIA

Johnny Arteaga Chavez

DIRECCIÓN GENERAL DE TIERRAS DE SANTA CRUZ

Pedro Asturizaga AUTORIDAD DE SUPERVISIÓN

DEL SISTEMA FINANCIERO

Rigoberto Paredes Ayllón

Leonardo Azurduy Saunero

Sergio Avendaño

& ASSOCIATES

& ASSOCIATES

RIGOBERTO PAREDES

RIGOBERTO PAREDES

QUINTANILLA, SORIA &

Andrea Bollmann-Duarte

Walter B. Calla Cardenas

Grisett Carrasco Guerra

MEMBER OF LEX MUNDI

Asdrúval Columba Jofre

Carla De la Barra

Sergio Delgadillo

& ASSOCIATES

lose Diaz

**RIGOBERTO PAREDES** 

BOLIVIAN BANK LAWYER

Cynthia Diaz Ouevedo

Jose Luis Diaz Romero

SERVICIOS GENERALES

CONSTRUCCIÓN (SGEC)

GUEVARA & GUTIÉRREZ SC

GUTIERREZ CONSTRUCCION

DM CONSULTORES LEGALES

Juan Carlos Ibañez Pereyra

GUEVARA & GUTIÉRREZ SC

GLOBAL LINES - FREIGHT

EN ELECTRICIDAD Y

Alejandra Guevara

Seraio Gutierrez

Y MATERIALES

Jorge Herrera

AND CARGO SRL

Jorge Luis Inchauste

FERRERE ATTORNEYS

DM CONSULTORES LEGALES

AC CONSULTORES LEGALES

COLEGIO DEPARTAMENTAL

DE AROUITECTOS DE LA PAZ

C.R. & F. ROJAS ABOGADOS.

NISHIZAWA SOC. CIV.

SALAZAR SALAZAR

& ASOCIADOS

ELECTRICIDAD (AE)

SANJINÉS &

Carolina Aquirre Urioste

**BOLIVIA** 

Agbodjan Serge Prince LAWYER

Yessoufou Tanda MINISTÈRE DU CADRE DE VIE ET DU DÉVELOPPEMENT DURABLE

Jean-Bosco Todjinou ECOPLAN SARL

Gilles Togan MAERSK BENIN SA

Augustin Fatondji Tonan PORT AUTONOME DF COTONOU

Bénoit Wandi AGENCE NATIONALE DU DOMAINE ET DU FONCIER (ANDF)

Adjété Fabrice O. Wilson CABINET MAÎTRE RAFIKOU ALABI

#### BHUTAN

BHUTAN POWER CORPORATION LTD.

Sonam Chophel

Tika Ram Bhandari CONTINENTAL ACCOUNTS & CONSULTANCY SERVICE

CREDIT INFORMATION

BUREAU OF BHUTAN

Samten Dhendup

Bhim Dhungel

Kencho Dorii

LEKO PACKÉRS

Kencho Dorii

Choki Gyeltshen

Tenzin Namgay

NATIONAL LAND

Tashi Penjor

MINISTRY OF

Dorji Phuntsho

OF BHUTAN LTD.

Parishad Rai

PRIVATE LIMITED

Jamyang Sherab

Neelam Thapa

LEKO PACKERS

VISIT ASIA

Karma Tshewang

Prakash Veer Tyagi

CREDIT INFORMATION

BUREAU OF BHUTAN

MINISTRY OF FINANCE

HUMAN RESOURCES

MINISTRY OF LABOUR AND

Phuntsho Wangdi

Sonam Wangdi

Kinley Wangdi

Shrowan Pradhan

ECONOMIC AFFAIRS

THIMPHU THROMDE

MINISTRY OF FINANCE

MINISTRY OF FINANCE

Goutam Mukheriee

KCR PRIVATE LIMITED

COMMISSION SECRETARIAT

ROYAL SECURITIES EXCHANGE

NICHE FINANCIAL SERVICES

BHUTAN SILICON METAL

GARUDA LEGAL SERVICES

GATEWAY RAIL FRIGHT LIMITED

ZORIG CONSULTANCY PVT. LTD.

Jaime M. Jiménez Alvarez COLEGIO DE INGENIEROS FLECTRICISTAS Y ELECTRÓNICOS LA PAZ

Rodrigo Jiménez-Cusicangui SALAZAR SALAZAR & ASOCIADOS

Paola Justiniano Arias SANJINÉS & ASOCIADOS - ABOGADOS

Fernando Krutzfeldt Monasterio VON BORRIES BLANCO ESTUDIO DE ABOGADOS

Omar Martinez Velasquez AUTORIDAD DE FISCALIZACIÓN Y CONTROL SOCIAL DE FI FCTRICIDAD (AF)

Aleiandra Bernal Mercado C.R. & F. ROJAS ABOGADOS, MEMBER OF LEX MUNDI

Rubí Mondaca AUTORIDAD DE SUPERVISIÓN DEL SISTEMA FINANCIERO

Ariel Morales Vasquez C.R. & F. ROJAS ABOGADOS, MEMBER OF LEX MUNDI

Ramiro Moreno MORENO BALDIVIESO ESTUDIO DE ABOGADOS

Ana Carola Muñoz Añez INDACOCHEA & ASOCIADOS

Mirko Olmos C.R. & F. ROJAS ABOGADOS, MEMBER OF LEX MUNDI

David Pando AUTORIDAD DE SUPERVISIÓN DEL SISTEMA FINANCIERO

Carlos Pinto FERRERE ATTORNEYS

Rocío Plata RIGOBERTO PAREDES & ASSOCIATES

Oscar Antonio Plaza Ponte Sosa BURO DE INFORMACIÓN

INFOCENTER SA

Guillermo Pou Munt CEAS SRL

Ilda Raga Prado SOCIEDAD DE INGENIEROS DE BOLIVIA

Joaquín Rodríguez AUTORIDAD DE FISCALIZACIÓN Y CONTROL SOCIAL DE ELECTRICIDAD (AF)

Patricio Rojas C.R. & F. ROJAS ABOGADOS MEMBER OF LEX MUNDI

Mariela Rojas Mendieta BURO DE ÍNFORMACIÓN INFOCENTER SA

Sergio Salazar-Arce SALAZAR SALAZAR & ASOCIADOS

Sergio Salazar-Machicado SALAZAR SALAZAR & ASOCIADOS

Sandra Salinas C.R. & F. ROJAS ABOGADOS, MEMBER OF LEX MUNDI

Raúl Sanjinés Elizagoyen SANJINÉS & ASOCIADOS - ABOGADOS

Carla Saracho WBC ABOGADOS SRL Jorge N. Serrate WÜRTH BEDOYA COSTA DU RELS ABOGADOS

Diego Tamayo WÜRTH BEDOYA COSTA DU RELS ABOGADOS

A. Mauricio Torrico Galindo *QUINTANILLA, SORIA & NISHIZAWA SOC. CIV.* 

Ramiro Velasco COLEGIO DE INGENIEROS ELECTRICISTAS Y ELECTRÓNICOS LA PAZ

#### **BOSNIA AND** HERZEGOVINA

Jasmin Bešo FERK (REGULATORY COMMISSION FOR ENERGY IN THE FEDERATION OF BOSNIA AND HERZEGOVINA)

Dario Biščević DR SCHENKER

Bojana Bošnjak-London MÁRIĆ & CÓ. LAW FIRM

Mubera Brkovic PWC BOSNIA AND **HFRZEGOVINA** 

Zlatko Čengić UNIONINVEST D.D.

Mia Delić SPAHO LAW OFFICE

Slaven Dizdar MARIĆ & CO. LAW FIRM

Višnja Dizdarević MARIĆ & CO. LAW FIRM

Amina Dugum

Dina Grebo

Feda Dupovac ADVOKATSKO DRUŠTVO SPAHO D.O.O. SARAJEVO

CHAMBER OF COMMERCE

OF CANTON SARAJEVO Arijana Hadžiahmetović-Softić MARIĆ & CO. LAW FIRM

Kemal Hadzimusic CHAMBER OF COMMERCE OF CANTON SARAJEVO

Vedran Hadžimustafić WOLF THEISS D.O.O. SARAJEVO

Nermina Hadziosmanovich PWC BOSNIA AND HERZEGOVINA

Samra Hadžović LAW OFFICE HADZOVIC IN ASSOCIATION WITH WOLF THEISS

Zijad Hasović KOMORA REVIZORA FBIH

Amir Husić LAGERMAX AED BOSNA I HERZEGOWINA D.O.O.

Nusmir Huskić HUSKIC LAW OFFICE

> Emir Ibisevic DELOITTE ADVISORY SERVICES D.O.O.

Arela Jusufbasić-Goloman LAWYERS' OFFICE TKALCIC-DULIC, PREBANIC, RIZVIC & JUSUFBASIC-GOLOMAN

Harun Kahvedžić PUBLIC EMPLOYMENT OFFICE OF ZENICA-DOBOJ CANTON AND UNIVERSITY IN ZENICA

Nedžada Kapidžić NOTARY

Salko Kruho DR SCHENKER Sejda Kruščica-Fejzić

JP ELEKTROPRIVREDA RIH PODRUŽNICA **FI FKTRODISTRIBUCIJA** SARAJEVO

Emil Kučković LRC CREDIT BUREAU

Muamer Mahmutovic CHAMBER OF COMMERCE OF CANTON SARAJEVO

Neboisa Makaric ATTORNEY-AT-LAW OFFICE LAWYERS RUZICA TOPIC, NEBOJSA MAKARIC, SASA TOPIC

Branko Marić MARIĆ & CO. LAW FIRM

Mejrima Memić-Drino PUBLIC EMPLOYMENT OFFICE OF ZENICA-DOBOJ CANTON

Emir Naimkadić JP ELEKTROPRIVREDA BIH PODRUŽNICA ELEKTRODISTRIBUCIJA SARAJEVO

Indir Osmic CMS REICH-ROHRWIG HAINZ D.O.O.

Aida Plivac PWC BOSNIA AND HERZEGOVINA

Lejla Popara

Olodar Prebanić LAWYERS' OFFICE TKALCIC-DULIC, PREBANIC, RIZVIC & JUSUFBASIC-GOLOMAN

Đorđe Racković CENTRAL BANK OF BOSNIA AND HERZEGOVINA

Sania Saf UNIONINVEST D.D.

Hasih Salkić JUMP LOGISTICS D.O.O.

Lana Sarailic

Arjana Selimić JP ELEKTROPRIVREDA BIH PODRUŽNICA ELEKTRODISTRIBUCIJA SARAJEVO

Nihad Sijerčić KN KARANOVIĆ & NIKOLIĆ

Emir Spaho ADVOKATSKO DRUŠTVO SPAHO D.O.O. SARAJEVO

Mehmed Spaho ADVOKATSKO DRUŠTVO SPAHO D.O.O. SARAJEVO

Selma Spaho ADVOKATSKO DRUŠTVO SPAHO D.O.O. SARAJEVO

Mile Srdanović FERK (REGULATORY COMMISSION FOR ENERGY IN THE FEDERATION OF BOSNIA AND HERZEGOVINA)

Bojana Tkalčić-Djulić LAWYERS' OFFICE TKALCIC-DULIC, PREBANIC, RIZVIC & JUSUFBASIC-GOLOMAN

Sasa Topic ATTORNEY-AT-I AW OFFICE LAWYERS RUZICA TOPIC, NEBOJSA MAKARIC, SASA TOPIC

Ružica Topić ATTORNEY-AT-LAW OFFICE LAWYERS RUZICA TOPIC, NEBOJSA MAKARIC, SASA TOPIC

ACKNOWLEDGMENTS

COLLINS NEWMAN & CO.

MANICA AFRICA PTY. LTD.

TRANSUNION BOTSWANA

COLLINS NEWMAN & CO.

Olebile Daphney Muzila

Gasepale Nametso

Rajesh Narasimhan

Kwadwo Osei-Ofei

Rory Peynado

Fred Phiri

Karen Phiri

Butler Phirie

PWC BOTSWANA

Joanne Robinson

Pivush Sharma

Moemedi I Tafa

Girlie Tobedza

CHIBANDA.

BRA7II

Verzola

OSEI-OFEI SWABI & CO.

PIYUSH SHARMA ATTORNEYS

ARMSTRONGS ATTORNEYS

MAKGALEMELE & CO.

Maysa Abrahao Tavares

& FLESCH ADVOGADOS

Eduardo Abrantes

Marina Agueda

ADVOGADOS

Antônio Aires

Luiz Albieri

Prado e Silva

ADVOGADOS

Gomes Filho

ADVOGADOS

ADVOGADOS

Gianvito Ardito

Bomfim

LOBO & DE RIZZO

SOUZA, CESCON, BARRIEU

SOUZA, CESCON, BARRIEU

& FLESCH ADVOGADOS

DE LUCA, DERENUSSON,

SCHUTTOFF E AZEVEDO

DEMAREST ADVOGADOS

ALBIERI E ASSOCIADOS

DEMAREST ADVOGADOS

Leila Alves DE LUCA, DERENUSSON, SCHUTTOFF E AZEVEDO

Franklin Alves de Oliveira

Ivana Amorim de Coelho

E OPICE ADVOGADOS

Gabriel Araujo OLIVERIO DAL FABBRO

MACHADO, MEYER, SENDACZ

PINHEIRO NETO ADVOGADOS

Maria Lúcia Almeida

Nilusha Weeraratne

PWC BOTSWANA

SLIGHT SHIFT PTY. LTD.

GRANT THORNTON LLP

OSEI-OFEI SWABI & CO.

Onalenna Otlaadisa Diloro

GABORONE CITY COUNCIL

ARMSTRONGS ATTORNEYS

DALGLIESH LINDSAY

GROUP ARCHITECTS

BOOKBINDER BUSINESS LAW

BOOKBINDER BUSINESS LAW

Mmatshipi Motsepe

Robert Mpabanga

Bone Motau

(PTY) LTD.

Walter Mushi

231

Edin Zametica DERK (STATE ELECTRICITY REGULATORY COMMISSION)

#### BOTSWANA

Jeffrey Bookbinder BOOKBINDER BUSINESS LAW

Andrew Chifedi ANDREWS REMOVAL & FREIGHT

One Damane MODIMO & ASSOCIATES

Nigel Dixon-Warren КР́МG

Candice Dubane COLLINS NEWMAN & CO.

Lesego Gabasiane COLLINS NEWMAN & CO.

Vasie Hager PWC BOTSWANA

Julius Mwaniki Kanja CHIBANDA, MAKGALEMELE & CO.

We-Bathu Kwele CHIBANDA,

MAKGALEMELE & CO. Naledi Leepile

PWC BOTSWANA

Fidellis Lekhao BOTSWANA UNIFIED REVENUE SERVICE (BURS)

Queen Letshabo RAHIM KHAN & COMPANY City Mafa

TECTURA INTERNATIONAL ROTSWANA

Mercia Bonzo Makgalemele CHIBANDA, MAKGALEMELE & CO.

Kgaotsang Matthews

MORIBAME MATTHEWS

Kusigani Mbambo BOOKBINDER BUSINESS LAW

RAHIM KHAN & COMPANY

BOOKBINDER BUSINESS LAW

Gaselabotlhe Mmolawa

INVESTMENT PTY I TO

Peo Malaika Mmopi

Abel Walter Modimo

Doreen Moeletsi

ROTSWANA UNIFIED

Tiroeaone Mojatale

INVESTMENT PTY. LTD.

KUA MOSI ENTERPRISES

Johannes Mosanawe

MINISTRY OF LABOUR

AND HOME AFFAIRS

Petros Mosholombe

BOTSWANA POWER

CORPORATION

BRANDBUCKET

Khumo Morupisi

PTY. LTD.

MODIMO & ASSOCIATES

**REVENUE SERVICE (BURS)** 

BRANDBUCKET

Finola McMahon OSEI-OEEI SWARI & CO Ntandoyakhe Mhlanga Amanda Arêas SOUZA, CESCON, BARRIEU & FLESCH ADVOGADOS

Luiza Arjona SOUZA, CESCON, BARRIEU & FLESCH ADVOGADOS

Ticiana Ayala CHEDIAK, LOPES DA COSTA, CRISTOFARO, MENEZES CÔRTES, RENNÓ E ARAGÃO ADVOGADOS

Matheus Azevedo Bastos de Oliveira DEMAREST ADVOGADOS

Josef Azulay BARBOSA, MÜSSNICH & ARAGÃO ADVOGADOS

Aldo Azullini GRUPO BECHTRANS

Bruno Balduccini PINHEIRO NETO ADVOGADOS

Rafael Baptista Baleroni SOUZA, CESCON, BARRIEU & FLESCH ADVOGADOS

Rodrigo Baraldi dos Santos BARALDI ADVOCACIA EMPRESARIAL

Sarah Barbassa SOUZA, CESCON, BARRIEU & FLESCH ADVOGADOS

Priscyla Barbosa VEIRANO ADVOGADOS

Matheus Barcelos BARBOSA, MÜSSNICH & ARAGÃO ADVOGADOS

Sergio Basso AES ELETROPAULO

Fernanda Bastos SOUZA, CESCON, BARRIEU & FLESCH ADVOGADOS

Leonardo Bastos Carvalho LETECH ENGENHARIA

Júlio Henrique Batista GUERRA E BATISTA ADVOGADOS

Roberto Bekierman FRAGA, BEKIERMAN E CRISTIANO ADVOGADOS

Gilberto Belleza BELLEZA & BATALHA C. DO LAGO ARQUITETOS ASSOCIADOS

Marcello Bernardes PINHEIRO NETO ADVOGADOS

Leonardo Bertolazzi BRAGA NASCIMENTO E ZILIO LAW FIRM

Camila Biral Vieira da Cunha Martins DEMAREST ADVOGADOS

Rodrigo Bittencourt ULHÔA CANTO, REZENDE E GUERRA-ADVOGADOS

Alexander Blanco de Oliveira WORLD LINE FREIGHT FORWARDER LTDA

Amir Bocayuva Cunha BARBOSA, MÜSSNICH & ARAGÃO ADVOGADOS

Mellina Bortoli Caliman PINHEIRO NETO ADVOGADOS

Carlos David Albuquerque Braga SOUZA, CESCON, BARRIEU

SOUZA, CESCON, BARRIEU & FLESCH ADVOGADOS Diana Braga Nascimento Toscani BRAGA NASCIMENTO E ZILIO LAW FIRM

Leonardo Brandao EY SERVIÇOS TRIBUTÁRIOS SS Natalia Brasil Correa da Silva

Sergio Bronstein VEIRANO ADVOGADOS

João Henrique Brum DOMINGES E. PINHO CONTADORES

Marcus Brumano DEMAREST ADVOGADOS

Cristina de Freitas Bueno SOUZA, CESCON, BARRIEU & FLESCH ADVOGADOS

Fernanda Ferreira Bastos Buhatem SOUZA, CESCON, BARRIEU & FLESCH ADVOGADOS

Frederico Buosi VELLA PUGLIESE BUOSI GUIDONI

Luiz Guilherme Camargo SOUZA, CESCON, BARRIEU & FLESCH ADVOGADOS

Paulo Campana FELSBERG ADVOGADOS

Raíssa Campelo PINHEIRO NETO ADVOGADOS

Renato Canizares DEMAREST ADVOGADOS

Angela Carvalho SOUZA, CESCON, BARRIEU & FLESCH ADVOGADOS

Angela Pedreira de Freitas Joaquim de Carvalho SOUZA, CESCON, BARRIEU & FLESCH ADVOGADOS

David Carvalho KRAFT ADVOGADOS

ASSOCIADOS Érika Carvalho SOUZA, CESCON, BARRIEU & FLESCH ADVOGADOS

Thiago Carvalho Stob NORONHA ADVOGADOS

Ramon Castilho SOUZA, CESCON, BARRIEU & FLESCH ADVOGADOS

Roberto Castro MACHADO, MEYER, SENDACZ E OPICE ADVOGADOS

Fernanda Cirne Montorfano Gibson SOUZA, CESCON, BARRIEU

& FLESCH ADVOGADOS Ricardo E. Vieira Coelho PINHEIRO NETO ADVOGADOS

Roberta Coelho de Souza Batalha DEMAREST ADVOGADOS

Vivian Coelho dos Santos Breder ULHÔA CANTO, REZENDE E GUERRA-ADVOGADOS

Caroline Cordeiro COSTA E TAVARES PAES SOCIEDADE DE ADVOGADOS

Luiz Felipe Cordeiro CHEDIAK, LOPES DA COSTA, CRISTOFARO, MENEZES CÔRTES, RENNÓ E ARAGÃO ADVOGADOS

Marcel Cordeiro PWC BRAZIL Pedro Costa BARBOSA, MÜSSNICH & ARAGÃO ADVOGADOS

Bruno Henrique Coutinho de Aguiar RAYES & FAGUNDES ADVOGADOS

Maria Cibele Crepaldi Affonso dos Santos COSTA E TAVARES PAES

SOCIEDADE DE ADVOGADOS Marcelo Leonardo Cristiano FRAGA, BEKIERMAN E CRISTIANO ADVOGADOS

Camilla Cunha BARBOSA, MÜSSNICH & ARAGÃO ADVOGADOS

Gabriel da Câmara de Queiroz DEMAREST ADVOGADOS

Carlos da Costa e Silva Filho VIEIRA, REZENDE, BARBOSA E GUERREIRO ADVOGADOS

Pedro da Cunha e Silva de Carvalho VELLA PUGLIESE

BUOSI GUIDONI Adriana Daiuto

DEMAREST ADVOGADOS João Luis Ribeiro de Almeida

DEMAREST ADVOGADOS

Ana Beatriz de Almeida Lobo VEIRANO ADVOGADOS

Fernando Amaral de Almeida Prado SINFRCONSULT

Fabíola Meira de Almeida Santos BRAGA NASCIMENTO E ZILIO LAW FIRM

João Victor de Barros VEIRANO ADVOGADOS

Rodrigo de Castro VEIRANO ADVOGADOS

Rafael De Conti DE CONTI LAW OFFICE

Otavio Augusto De Farias Carratu GUERRA E BATISTA ADVOGADOS

João Claudio De Luca Junior DE LUCA, DERENUSSON, SCHUTTOFF E AZEVEDO ADVOGADOS

Beatriz Gross Bueno de Moraes Gomes de Sá DE VIVO, WHITAKER E CASTRO ADVOGADOS

Daniela de Pontes Andrade LOBO & DE RIZZO ADVOGADOS

Gabriela Dell Agnolo de Carvalho ZEIGLER E MENDONÇA DE BARROS SOCIEDADE DE ADVOGADOS (ZMB)

Nádia Demoliner Lacerda da Silva

MUNDIE E ADVOGADOS Eduardo Depassier

LOESER E PORTELA ADVOGADOS

Claudia Derenusson Riedel DE LUCA, DERENUSSON, SCHUTTOFF E AZEVEDO ADVOGADOS Heloisa Bonciani Nader di Cunto DUARTE GARCIA, CASELLI GUIMARÃES E TERRA ADVOGADOS

Cristiano Dias COSTA E TAVARES PAES SOCIEDADE DE ADVOGADOS Jessica Frisch Rozes Kimelblat

SOUZA, CESCON, BARRIEU

& FLESCH ADVOGADOS

Everton Gabriel Monezzi

DEMAREST ADVOGADOS

FONSECA E SALLES LIMA

Rafaella Gentil Gervaerd

MENEZES CÔRTES, RENNÓ

MACHADO, MEYER, SENDACZ

MACHADO, MEYER, SENDACZ

Deborah Christina Giacomini

SOUZA, CESCON, BARRIEU

& FLESCH ADVOGADOS

BARBOSA, MÜSSNICH &

ARAGÃO ADVOGADOS

NORONHA ADVOGADOS

PINHEIRO NETO ADVOGADOS

HALLIBURTON PRODUTOS LTDA

Jean Stnio Goncalves Feitosa

MACHADO, MEYER, SENDACZ

BRL GLOBAL LOGISTICS

Maria Eduarda Goston

E OPICE ADVOGADOS

Eduardo Ferraz Guerra

KÖNIG DO BRASIL CARGA

KÖNIG DO BRASIL CARGA

António Carlos Guidoni Filho

INTERNACIONAL I TDA

INTERNACIONAL LTDA

Bruno Habib Negreiros

VEIRANO ADVOGADOS

GUERRA E BATISTA

**ADVOGADOS** 

Marco Guerra

Raphael Guerra

VELLA PUGLIESE

BUOSI GUIDONI

Enrique Hadad

ADVOGADOS

Luis Hiar

LOESER E PORTELA

Felipe Hanszmann

VIEIRA, REZENDE, BARBOSA

E GUERREIRO ADVOGADOS

SOUZA, CESCON, BARRIEU

SOUZA, CESCON, BARRIFU

& FLESCH ADVOGADOS

RAF AROUITETURA E

PLANEJAMENTO LTDA

& FLESCH ADVOGADOS

LEFOSSE ADVOGADOS

Alberto Jun II Shin

Carlos Augusto

Leite Junqueira

Elavio Kelner

Barbosa

Tisi Ferraz

Rodrigo Gomes Maia

Diógenes Gonçalves

Renata Goncalves

E ARAGÃO ADVOGADOS

Luis Filipe Gentil Pedro

E OPICE ADVOGADOS

E OPICE ADVOGADOS

BRAGA NASCIMENTO

Murilo Germiniani

Daniel Giacomini

E ZILIO LAW FIRM

Luiz Marcelo Góis

CHEDIAK LOPES DA

COSTA, CRISTOFARO,

Rodrigo Garcia da Fonseca

ADVOGADOS ASSOCIADOS

BRAGA NASCIMENTO

E ZILIO I AW FIRM

Rafael Gagliardi

Wagner Douglas Dockhorn COPREVI ADVOCACIA PREVIDENCIÁRIA

José Ricardo dos Santos Luz Júnior BRAGA NASCIMENTO

E ZILIO LAW FIRM Rodrigo Duarte

VEIRANO ADVOGADOS

Brigida Melo e Cruz Gama Filho PINHEIRO NETO ADVOGADOS

Marcelo Elias PINHEIRO GUIMARÃES ADVOGADOS

Bruna Esch BARBOSA, MÜSSNICH & ARAGÃO ADVOGADOS

Renata Espinola Gomes EY SERVIÇOS TRIBUTÁRIOS SS

João Paulo F.A. Fagundes RAYES & FAGUNDES ADVOGADOS

Fabio Falkenburger MACHADO, MEYER, SENDACZ E OPICE ADVOGADOS

Vanessa Felício VEIRANO ADVOGADOS

Thomas Benes Felsberg FELSBERG ADVOGADOS

Josney Ferraz UNITS AUDITORES INDEPENDENTES

João Guilherme Ferreira NORONHA ADVOGADOS

Marilia Ferreira de Miranda TABELIÃ DE NOTAS E PROTESTO DE SANTA BRANCA/SP

Gabriella Ferreira do Nascimento

Renata Fialho VEIRANO ADVOGADOS

Wesley Figueira RUSSELL BEDFORD INTERNATIONAL

DE LUCA, DERENUSSON, SCHUTTOFF E AZEVEDO

Guilherme Filardi

ADVOGADOS

SMX LOGISTICS

Rodolpho Finimundi

BRAGA NASCIMENTO

Leandro Amorim C. Fonseca

SOCIEDADE DE ADVOGADOS

Alessandra Fonseca de Morais

PINHEIRO NETO ADVOGADOS

Julian Fonseca Peña Chediak

MENEZES CÔRTES, RENNÓ

F ARAGÃO ADVOGADOS

FRAGA, BEKIERMAN E CRISTIANO ADVOGADOS

CHEDIAK, LOPES DA

COSTA, CRISTOFARO,

Luiz Carlos Fraga

COSTA E TAVARES PAES

E ZILIO LAW FIRM

Nadio Filho

Breno Kingma VIEIRA, REZENDE, BARBOSA E GUERREIRO ADVOGADOS

Dan Kraft KRAFT ADVOGADOS ASSOCIADOS

Gabriela Krieck SOUZA, CESCON, BARRIEU & FLESCH ADVOGADOS

Laila Kurati SERASA SA

Sergio André Laclau VEIRANO ADVOGADOS

José Paulo Lago Alves Pequeno NORONHA ADVOGADOS

Daniel Lago Rodrigues REGISTRO DE IMÓVEIS DE TABOÃO DA SERRA

Alessandro Lambiasi DE CONTI LAW OFFICE

Thomás Lampster PINHEIRO NETO ADVOGADOS

José Augusto Leal CASTRO, BARROS, SOBRAL, GOMES ADVOGADOS

André Leão COSTA E TAVARES PAES SOCIEDADE DE ADVOGADOS

Alexandre Leite Ribeiro do Valle VM&L SOCIEDADE DE ADVOGADOS

Charles Lenzi AES ELETROPAULO

Karina Lerner BARBOSA, MÜSSNICH & ARAGÃO ADVOGADOS

Rafael Lins e Silva Nascimento COSTA E TAVARES PAES SOCIEDADE DE ADVOGADOS

Guilherme Lippel SOUZA, CESCON, BARRIEU & FLESCH ADVOGADOS

Maury Lobo de Athayde CHAVES, GELMAN, MACHADO, GILBERTO E BARBOZA

Odilon Lopes UNITS AUDITORES INDEPENDENTES

Tiago Lopes SOUZA, CESCON, BARRIEU & FLESCH ADVOGADOS

Letícia Lucas BARALDI ADVOCACIA EMPRESARIAI

Zora Lyra VIEIRA, REZENDE, BARBOSA E GUERREIRO ADVOGADOS

Marina Maccabelli DEMAREST ADVOGADOS

Thiago Machado SOUZA, CESCON, BARRIEU & FLESCH ADVOGADOS

Pedro Maciel LEFOSSE ADVOGADOS

Lucilena Madaleno EY SERVIÇOS TRIBUTÁRIOS SS

Renato G.R. Maggio MACHADO, MEYER, SENDACZ E OPICE ADVOGADOS

José Guilherme do Nascimento Malheiro SOUZA, CESCON, BARRIEU & FLESCH ADVOGADOS Estêvão Mallet MALLET E ADVOGADOS ASSOCIADOS

Glaucia Mara Coelho MACHADO, MEYER, SENDACZ E OPICE ADVOGADOS

Johnatan Maranhao PINHEIRO NETO ADVOGADOS Manuel Marinho PWC BRAZII

Deborah Marques SOUZA, CESCON, BARRIEU

& FLESCH ADVOGADOS Ana Marra

EY SERVIÇOS TRIBUTÁRIOS SS Stefania Martignago

DE LUCA, DERENUSSON, SCHUTTOFF E AZEVEDO ADVOGADOS

Aldo Martinez SOUZA, CESCON, BARRIEU & FLESCH ADVOGADOS

Larissa Martins NORONHA ADVOGADOS

Vinicius Martins SOUZA, CESCON, BARRIEU & FLESCH ADVOGADOS

Renata Martins de Oliveira MACHADO, MEYER, SENDACZ E OPICE ADVOGADOS

Roberta R. Matheus LEFOSSE ADVOGADOS

Gisela Mation MACHADO, MEYER, SENDACZ E OPICE ADVOGADOS

Eduardo Augusto Mattar PINHEIRO GUIMARÃES ADVOGADOS

Gustavo Mattos VELLA PUGLIESE BUOSI GUIDONI

Marcelo Mattos VEIRANO ADVOGADOS

Thiago Medaglia FELSBERG ADVOGADOS

Davi Medina Vilela VIEIRA, REZENDE, BARBOSA E GUERREIRO ADVOGADOS

Aloysio Meirelles de Miranda ULHÔA CANTO, REZENDE E GUERRA-ADVOGADOS

Adlilon Melo PWC BRAZIL

Adriano Mendes ASSIS E MENDES ADVOGADOS

Camila Mendes Vianna Cardoso KINCAID | MENDES VIANNA ADVOGADOS

Marianne Mendes Webber

Marina Meyer DE LUCA, DERENUSSON, SCHUTTOFF E AZEVEDO ADVOGADOS

Mônica Missaka NORONHA ADVOGADOS

Aline Moraes NORONHA ADVOGADOS

FRAGA, BEKIERMAN E CRISTIANO ADVOGADOS Gustavo Morel

VEIRANO ADVOGADOS

Vladimir Mucury Cardoso CHEDIAK, LOPES DA COSTA, CRISTOFARO, MENEZES CÔRTES, RENNÓ E ARAGÃO ADVOGADOS

lan Muniz VEIRANO ADVOGADOS

Ana Carolina Musa VIEIRA, REZENDE, BARBOSA E GUERREIRO ADVOGADOS

Cássio S. Namur SOUZA, CESCON, BARRIEU & FLESCH ADVOGADOS

Jorge Nemr LEITE, TOSTO E BARROS Flavio Nicoletti Siqueira

STTAS Walter Nimir ZEIGLER E MENDONÇA DE BARROS SOCIEDADE DE ADVOGADOS (ZMB)

Sergio Niskier

Vitor Novo LEITE, TOSTO E BARROS

Flavio Nunes

Michael O'Connor GUERRA E BATISTA ADVOGADOS

Evany Oliveira PWC BRAZIL

João Oliveira VEIRANO ADVOGADOS

Lidia Amalia Oliveira Ferranti VM&L SOCIEDADE DE ADVOGADOS

Eduardo Ono Terashima DEMAREST ADVOGADOS

Lucas Passos MACHADO, MEYER, SENDACZ E OPICE ADVOGADOS

Ivana Pedreira Coelho CASTRO, BARROS, SOBRAL, GOMES ADVOGADOS

Rogério Rabelo Peixoto BANCO CENTRAL DO BRASIL

Gabrielle Pelegrini VIEIRA, REZENDE, BARBOSA E GUERREIRO ADVOGADOS

Rafaela Pepe SOUZA, CESCON, BARRIEU & FLESCH ADVOGADOS

Paula Pereira SOUZA, CESCON, BARRIEU & FLESCH ADVOGADOS

Nivio Perez dos Santos NEW-LINK COM. EXT. LTDA

Maria Pia Bastos-Tigre Buchheim BASTOS - TIGRE, COELHO DA ROCHA E LOPES ADVOGADOS

Claudio Pieruccetti VIEIRA, REZENDE, BARBOSA E GUERREIRO ADVOGADOS

Antonio Claudio Pinto da Fonseca

CONSTRUTORA MG LTDA Cássia Pizzotti

DEMAREST ADVOGADOS Renato Poltronieri

DEMAREST ADVOGADOS Durval Araulo Portela Filho PWC BRAZIL

ADOS Marcos Prado

SOUZA, CESCON, BARRIEU & FLESCH ADVOGADOS Antonio Celso Pugliese VELLA PUGLIESE BUOSI GUIDONI 233

ACKNOWLEDGMENTS

Fernando Semerdjian

Donizetti Antonio Silva

Eduardo Simões Lanna

& FLESCH ADVOGADOS

Michel Sigueira Batista

Livia Sousa Borges Leal

Guilherme Spinacé

Walter Stuber

PWC BRAZII

Rodrigo Takano

Celina Teixeira

Rodrigo Teixeira

**ADVOGADOS** 

Milena Tesser

**ADVOGADOS** 

da Silva

LOBO & DE RIZZO

WAITER STUBER

DEMAREST ADVOGADOS

DEMAREST ADVOGADOS

CONSULTORIA JURÍDICA

MACHADO, MEYER, SENDACZ

Marcos Tabatschnic

E OPICE ADVOGADOS

Bruno Tanus Job e Meira

& FLESCH ADVOGADOS

18° OFICIO DE NOTAS

Maurício Teixeira Santos

& FLESCH ADVOGADOS

RAYES & FAGUNDES

Gustavo Treistman

Gisele Trindade

VELLA PUGLIESE

BUOSI GUIDONI

Bruno Valente

PWC BRAZIL

De Paiva

Carlos Augusto Texeira

VFIRANO ADVOGADOS

Luiz Fernando Valente

PINHEIRO NETO ADVOGADOS

MACHADO, MEYER, SENDACZ

Nickolas Valentin Risovas

E OPICE ADVOGADOS

Christiane Valese

**ADVOGADOS** 

RAYES & FAGUNDES

Kamile Medeiros Valle

& FLESCH ADVOGADOS

VEIRANO ADVOGADOS

Anna Carolina Venturini

DEMAREST ADVOGADOS

MAR & MAR ENGENHARIA

Ana Cecilia Viegas Madasi

MUNDIE E ADVOGADOS

PINHEIRO NETO ADVOGADOS

PINHEIRO NETO ADVOGADOS

Ronaldo C. Veirano

Maria Tereza Vellano

AES ELETROPAULO

Ademilson Viana

Marcelo Viegas

Hugo Vieira

SOUZA, CESCON, BARRIEU

SOUZA, CESCON, BARRIEU

SOUZA, CESCON, BARRIEU

SOUZA, CESCON, BARRIEU

VIEIRA REZENDE BARBOSA

E GUERREIRO ADVOGADOS

DAS CONSULTORIA

LOBO & DE RIZZO

ADVOGADOS

VELLA PLIGHESE

BUOSI GUIDONI

Erik Sernik

Marcelo Pupo FELSBERG ADVOGADOS

Ricardo Quaresma XYZ EXPORT João Ramos

SOUZA, CESCON, BARRIEU & FLESCH ADVOGADOS

Ronaldo Rayes RAYES & FAGUNDES ADVOGADOS

Gabriella Reao ULHÔA CANTO, REZENDE E GUERRA-ADVOGADOS

Anita Reis SOUZA, CESCON, BARRIEU & FLESCH ADVOGADOS

Elisa Rezende VEIRANO ADVOGADOS

Andreza Ribeiro SOUZA, CESCON, BARRIEU & FLESCH ADVOGADOS

Erika Ribeiro de Menezes Pascoal DE CONTI LAW OFFICE

Laura Ribeiro Vissotto 1º CARTÓRIO DE NOTAS DE SÃO JOSÉ DOS CAMPOS

Luis Fernando Riskalla LEITE, TOSTO E BARROS

Beatriz Roditi Lilenbaum NORONHA ADVOGADOS

Viviane Rodrigues SOUZA, CESCON, BARRIEU & FLESCH ADVOGADOS

Marcelo Rolim ROLINVEST

José Luiz Rossi

Lia Roston RAYES & FAGUNDES

SFRASA SA

ADVOGADOS

Jorge Roylei Kou

VELLA PUGLIESE

BUOSI GUIDONI

Victor Saldanha

E ZILIO LAW FIRM

Cristina Salvador

Rodrigo Sanchez

EMPRESARIAL

SERASA SA

Rafael Santos

Priscilla Saraiva

BRAGA NASCIMENTO

BARALDI ADVOCACIA

SOUZA, CESCON, BARRIEU

& FLESCH ADVOGADOS

ULHÔA CANTO, REZENDE

E GUERRA-ADVOGADOS

Carolina Guerra Sarti

COSTA E TAVARES PAES

Julia Schulz Rotenberg

Sabine Schuttoff

ADVOGADOS

DEMAREST ADVOGADOS

DE LUCA, DERENUSSON, SCHUTTOFF E AZEVEDO

SOCIEDADE DE ADVOGADOS

Fábio Rosas SOUZA, CESCON, BARRIEU & FLESCH ADVOGADOS Victoria Villela Boacnin PINHEIRO NETO ADVOGADOS

Eric Visini FELSBERG ADVOGADOS

Rafael Vitelli Depieri 1º CARTÓRIO DE NOTAS DE SÃO JOSÉ DOS CAMPOS

José Carlos Wahle VEIRANO ADVOGADOS

Eduardo Guimarães Wanderley VEIRANO ADVOGADOS

Karin Yamauti Hatanaka SOUZA, CESCON, BARRIEU & FLESCH ADVOGADOS

Natalia Yazbek VEIRANO ADVOGADOS

Flavio Yoshida RAYES & FAGUNDES ADVOGADOS

Andre Zanin de Oliveira FEDERAÇÃO NACIONAL DAS AGÊNCIAS DE NAVEGAÇÃO MARÍTIMA FENAMAR

#### **BRUNEI DARUSSALAM**

ABDULLAH AHMAD ARCHITECTS

ARKITEK IBRAHIM

ECO BUMI ARKITEK KHA ARKITEK

RIDZLAN LIM ADVOCATES & SOLICITORS

Zainon Abang LANDS DEPARTMENT, MINISTRY OF DEVELOPMENT

Rena Azlina Abd Aziz REGISTRY OF COMPANIES & BUSINESS NAMES

Amiruddin Abdul Aziz ARKITEK AZIZ

HJH Siti Norishan HJ Abdul Ghafor AUTORITI MONETARI BRUNEL DARUSSALAM

Nur Shahreena Abdullah TABUNG AMANAH PEKERIA

Saharana Ahmad LANDS DEPARTMENT, MINISTRY OF DEVELOPMENT

Hajah Norajimah Haji Aji DEPARTMENT OF LABOR, MINISTRY OF HOME AFFAIRS

Erma Ali Rahman REGISTRY OF COMPANIES & BUSINESS NAMES

Aishah Alkaff Najibah Aziz ROYAL CUSTOMS AND EXCISE DEPARTMENT

Mohammed Roaizan bin Haji Johari AUTORITI MONETARI BRUNEI DARUSSALAM

Kasmat Bin Hj Kaling NBT (BRUNEI)

Mahri Bin Hj Latif GEMILANG LATIF ASSOCIATES

Mohamad Iskandar Zulkarnain Bin Omar Ali ZULS PARTNERS LAW OFFICE

Penigran Nina Jasmine Binti AUTORITI MONETARI BRUNEL DARUSSALAM Siti Norzainah Binti Azharan AUTORITI MONETARI BRUNEI DARUSSALAM

Robin Cheok CHEOK ADVOCATES & SOLICITORS

Wong Chung Hong CHUNG HONG SDN. BHD. Zul'Amali DP H Idris ARKITEK IDRIS

Kunal Fabiani Simon Guidecog

Mohammad Faizal Haji Ali BRUNEI METHANOL COMPANY

Nina Jasmine Haji Bahrin AUTORITI MONETARI BRUNEI DARUSSALAM

Norzanah Hambali LANDS DEPARTMENT, MINISTRY OF DEVELOPMENT

Norizzah Hazirah Hj Awg Hussin DEPARTMENT OF LABOR, MINISTRY OF HOME AFFAIRS

Farah Kong AUTORITI MONETARI

BRUNEI DARUSSALAM Susan Law

D'SUNLIT SDN BHD

Simon Leong KR KAMARULZAMAN & ASSOCIATES

Kathy Lim C H WILLIAMS TALHAR & WONG SDN BHD

Muhammad Billy Lim Abdul Aziz ARKITEK REKAJAYA

Harold Ng CCW PARTNERSHIP

Ahmad Norhayati SEPAKAT SETIA PERUNDING ENGINEERING CONSULTANT

Siti Norishan AUTORITI MONETARI

Ghazalin Pengarah LANDS DEPARTMENT, MINISTRY OF DEVELOPMENT

BRUNEI DARUSSALAM

Awangku Aziz Pengiran Ali Hassan ENERGY AND INDUSTRY DEPARTMENT

Dayang Hajah Rahayu Dato Paduka Haji Abdul Razak DARUSSALAM ASSETS SDN BHD

Veronica K Rajakanu ZULS PARTNERS LAW OFFICE

Yvonne Sim Wario Tacbad ARKITEK HAZA

C.K Tan B.T. FORWARDING COMPANY

Bernard Tan Thiam Swee

Amanda Ting Ting Tiu Pheng

ARKITEK TING Cecilia Wong TRICOR (B) SDN BHD

Kie Kong Yeong B.T. FORWARDING COMPANY

Soon Teck Yu PETAR PERUNDING SDN BHD Mahmoud Syaheer Yusoff TABUNG AMANAH PEKERJA

Zulina Zainal Abidin ROYAL CUSTOMS AND EXCISE DEPARTMENT

#### BULGARIA

Svetlin Adrianov PENKOV, MARKOV & PARTNERS Stefan Angelov

V CONSULTING BULGARIA Rusalena Angelova

DJINGOV, GOUGINSKI, KYUTCHUKOV & VELICHKOV

Elitsa Asenova KINKIN & PARTNERS

Ina Bankovska KINKIN & PARTNERS

Mileslava Bogdanova-Misheva TSVETKOVA BEBOV KOMAREVSKI

Marina Borisova KINKIN & PARTNERS

Plamen Borissov BORISSOV & PARTNERS

Emil Cholakov LM LEGAL SERVICES LTD.

Christopher Christov PENEV LLP

Nikolay Cvetanov PENKOV, MARKOV & PARTNERS

Ralitza Damyanova DELCHEV & PARTNERS LAW FIRM

Maria Danailova DANAILOVA, TODOROV AND PARTNERS LAW FIRM

Emil Delchev DELCHEV & PARTNERS

LAW FIRM Daniel Borisov Delev

SOFIA MUNICIPALITY - TOWN HALL Kostadinka Deleva

GUGUSHEV & PARTNERS Valeria Dieva

KALAIDJIEV & GEORGIEV George Dimitrov

DIMITROV, PETROV & CO.

Tzvetelina Dimitrova GEORGIEV, TODOROV & CO.

Alexandra Doytchinova SCHOENHERR

Simeon Draganov GEODESY, CARTOGRAPHY AND CADASTER AGENCY

Silvia Dulevska BULGARIAN NATIONAL BANK

Krasimir Gebrev GEODESY, CARTOGRAPHY AND CADASTER AGENCY

Zornitsa Genova CEZ DISTRIBUTION BULGARIA AD, MEMBER OF CEZ GROUP

Ani Petkova Georgieva NATIONAL REVENUE AGENCY

Tatiana Gerganova SOFIA MUNICIPALITY - TOWN HALL

Ralitsa Gougleva DJINGOV, GOUGINSKI, KYUTCHUKOV & VELICHKOV Kristina Gouneva DOBREV & LYUTSKANOV

Katerina Gramatikova DOBREV & LYUTSKANOV Slavi Mikinski

Yordan Minkov

Lyubomira Miteva

KINKIN & PARTNERS

Yordanka Mravkova

REGISTRY AGENCY

Vladimir Natchev

Yordan Naydenov

BOYANOV & CO.

Hristo Nihrizov

Maria Pashalieva

& PARTNERS

Viktor Pavlov

Ilian Petkov

PENEV LLP

ISPDD

HALL

PENKOV, MARKOV

ARSOV, NACHEV, GANEVA

DIMITROV, PETROV & CO.

DIRECTORATE FOR STATE

SUPERVISION CONTROL

IN CONSTRUCTION

Teodora Popova

Bozhko Poryazov

DELCHEV & PARTNERS

SOFIA MUNICIPALITY - TOWN

DINOVA RUSEV & PARTNERS

DANAILOVA, TODOROV AND PARTNERS LAW FIRM

SOFIA MUNICIPALITY - TOWN

Maria Pramatarova

KINKIN & PARTNERS

Silvia Ribanchova

Nikolay Radev

SCHOENHERR

Milen Rusev

Aneta Sarafova

Boiko Sekiranov

Gergana Shinikova

KINKIN & PARTNERS

MCGREGOR & PARTNERS

Julian Spassov

Krum Stanchev

Petar Stefanov

LEGALEX LAW OFFICE

Tsvetelina Stoilova

Roman Stoyanov

& PARTNERS

PENKOV, MARKOV

Donka Stoyanova

Yordan Terziev ARSOV, NACHEV, GANEVA

Laura Thomas

Kaloyan Todorov

DIMITROV, PETROV & CO.

Vessela Tcherneva-Yankova

V CONSULTING BULGARIA

Alexandrina Terziyska

**GUGUSHEV & PARTNERS** 

LM LEGAL SERVICES LTD.

DANAILOVA, TODOROV

AND PARTNERS LAW FIRM

KINKIN & PARTNERS

Nina Stoeva

ELIA PLC

RUTEX

HALL

OF BULGARIA

LEGALEX LAW OFFICE

DINOVA RUSEV & PARTNERS

Hristian Gueorguiev DINOVA RUSEV & PARTNERS

Stefan Gugushev GUGUSHEV & PARTNERS Yassen Hristev

KINKIN & PARTNERS

Hristina Hristova DHL EXPRESS BULGARIA Velvana Hristova

PENKOV, MARKOV & PARTNERS

Krasimira Ignatova PWC BULGARIA

Iliya Iliev PRIMORSKA AUDIT COMPANY - MEMBER OF RUSSELL BEDFORD INTERNATIONAI

Ginka Iskrova PWC BUI GARIA

Vladi Kalinov

HALL

Rossen Ivanov ARSOV, NACHEV, GANEVA

Vesela Kabatliyska DINOVA RUSEV & PARTNERS Angel Kalaidjiev

SOFIA MUNICIPALITY - TOWN

KAMBOUROV & PARTNERS

KAĽAIDJIEV & GEORGIEV

Dessislava Karpulska

PWC BULGARIA

Hristina Kirilova

Violeta Kirova

Nikolay Kolev

Rada Koleva

PWC BULGARIA

Ilya Komarevski

KOMAREVSKI

Yavor Kostov

Yordan Kostov

Anita Laleva

Nina Lazarova

OF BULGARIA

Todor Maney

HALL

REGISTRY AGENCY

Jordan Manahilov

Svetozar Manolov

Hristina Manolova

Ivan Marinov

Elena Marinova

LAW FIRM

DANAILOVA, TODOROV

DEI CHEV & PARTNERS

Dimitrinka Metodieva

GUGUSHEV & PARTNERS

AND PARTNERS I AW FIRM

BUI GARIAN NATIONAL BANK

Stephan Kyutchukov

DJINGOV, GOUGINSKI,

ŚVETKOVA BEBOV

ARSOV, NACHEV, GANEVA

KYUTCHUKOV & VELICHKOV

NATIONAL REVENUE AGENCY

BULGARIAN NATIONAL BANK

SOFIA MUNICIPALITY - TOWN

DOBREV & LYUTSKANOV

BOYANOV & CO.

BOYANOV & CO.

Svilen Todorov TODOROV & DOYKOVA LAW FIRM

Lyubomira Todorova KINKIN & PARTNERS

Toma Tomov DOBREV & LYUTSKANOV

Dilyana Tsoleva KINKIN & PARTNERS

Georgi Tzvetkov DJINGOV, GOUGINSKI, KYUTCHUKOV & VELICHKOV

Dimitar Georgiev Valkanov SOFIA WATER

Miroslav Varnaliev UNIMASTERS LOGISTICS PLC

Siyana Veleva KINKIN & PARTNERS

Dimitar Plamenov Velichkov GEODESY, CARTOGRAPHY AND CADASTER AGENCY

Mariana Velichkova TSVETKOVA BEBOV KOMAREVSKI

Nedyalka Vylcheva DELCHEV & PARTNERS LAW FIRM

Monika Yaneva KALAIDJIEV & GEORGIEV

Sofia Yordanova PENEV LLP

Iliyana Zhoteva REGISTRY AGENCY OF BULGARIA

#### **BURKINA FASO**

BCEAO Creditinfo Volo

GIFA SARL

JOHN W. FFOOKS & CO. NAVITRANS

NAVITANS

Pierre Abadie CABINET PIERRE ABADIE

Seydou Balama ETUDE MAÎTRE BALAMA SEYDOU

Victoire Bambara CABINET D'AVOCATS MOUMOUNY KOPIHO

Arsène Bazi AB ENERGIE

Aimé Bonkoungou SONABEL

Dieudonne Bonkoungou SCPA THEMIS-B

Bobson Coulibaly CABINET D'AVOCATS BARTHÉLEMY KERE

Sansan Césaire Kambou CABINET D'ARCHITECTURE AGORA BURKINA

Aly Kanaté EY

Vincent Armand Kobiané ARDI – ARCHITECTES CONSEILS

Moumouny Kopiho CABINET D'AVOCATS MOUMOUNY KOPIHO

Armand Kpoda SCPA THEMIS-B

Sawadogo Natou CABINET D'AVOCATS MOUMOUNY KOPIHO Ali Neya CABINET D'AVOCATS ALI NEYA Sayouba Neya

CÁBINET D'ÁVOCATS ALI NEYA Eric N'Guessan

EY Lamoussa H. Ouattara

CABINET D'AVOCATS MOUMOUNY KOPIHO Anna T. Ouattara-Sory CABINET ME PAULIN SALAMBÉRÉ

André Ouedraogo CABINET BONKOUNGOU

Madina Ouedraogo BUREAU D'ASSISTANCE À LA CONSTRUCTION (BAC) SARL

Martin Ouedraogo UNION INTERNATIONALE

DE NOTARIAT N. Henri Ouedraogo DIRECTION GÉNÉRALE DES IMPÔTS

Oumarou Ouedraogo CABINET OUEDRAOGO

Ousmane Honore Ouedraogo MAISON DE L'ENTREPRISE DU BURKINA FASO

Roger Omer Ouédraogo ASSOCIATION PROFESSIONNELLE DES TRANSITAIRES & COMMISSIONNAIRES EN DOUANE AGRÉES

Assana Pare CABINET D'AVOCATS MOUMOUNY KOPIHO

Jules Sadou CABINET D'AVOCATS MOUMOUNY KOPIHO

MOUMOUNY KOPIHO Kady Salia

CABINET D'AVOCATS MOUMOUNY KOPIHO Hermann Lambert Sanon

GROUPE HAGE

Moussa Ousmane Sawadogo DIRECTION GÉNÉRALE DES IMPÔTS

Abdoul Aziz Son *CABINET PIERRE ABADIE* Marc N. Souga

CABINET D'AVOCATS MOUMOUNY KOPIHO

Alassane Tiemtore AUTORITÉ DE RÉGULATION DU SOUS-SECTEUR DE L'ELECTRICITÉ (ARSE)

Franceline Toé-Bouda CABINET D'AVOCATS ME FRANCELINE TOÉ-BOUDA

Bouba Yaguibou SCPA YAGUIBOU & ASSOCIÉS Raïssa Yo CABINET D'AVOCATS ALI NEYA Albert Zoma CABINET D'AVOCATS ALI NEYA Ousmane Prosper Zoungrana TRIBUNAL DE GRANDE INSTANCE DE OUAGADOUGOU

#### BURUNDI

Agence de Promotion des Investissements Banque de la République du Burundi Ministère des Finances OBR PSD

A Gahama Alain FINABANK SA Jean Marie Barambona

UNIVERSITÉ DU BURUNDI Cyprien Bigirimana MINISTÈRE DE LA JUSTICE

Remy Bigirimana GUICHET UNIQUE DE BURUNDI

Jean-Marie Bukware GUICHET UNIQUE DE CRÉATION D'ENTREPRISE

Joseph Gitonyotsi

Ange-Dorine Irakoze RUBEYA & CO. ADVOCATES René-Claude Madebari

LEGAL SOLUTION CHAMBERS Stanislas Makoroka

UNIVERSITÉ DU BURUNDI Anatole Miburo

CABINET ANATOLE MIBURO

Anatole Nahayo UNIVERSITÉ DU BURUNDI

Horace Ncutiyumuheto NCUTI LAW FIRM & CONSULTANCY

Claude Ndayimirije

Charles Nihangaza CONSULTANT CHARLES NIHANGAZA

Janvier Nsengiyumva REGIDESO

Emmerence Ntahonkuriye DIRECTION GÉNÉRAL DE L'URBANISME ET L'HABITAT (DGUH)

Happy-Hervé Ntwari LEGAL SOLUTION CHAMBERS

Patrick-Didier Nukuri BURUNDI LEGAL SPACE

Déogratias Nzemba

Hubert Jacques Nzigamasabo ABUTIP

Willy Rubeya RUBEYA & CO. ADVOCATES

Benjamin Rufagari GPO PARTNERS BURUNDI, A CORRESPONDENT FIRM OF DELOITTE

Fabien Segatwa ETUDE ME SEGATWA Gabriel Sinarinzi

CABINET ME GABRIEL SINARINZI

#### CABO VERDE

Tiago Albuquerque Dias DELOITTE

David Almada D. HOPFFER ALMADA & ASSOCIADOS

Bruno Andrade Alves PWC PORTUGAL

Luís Filipe Bernardo DELOITTE

Jelson C. Vicente AGENCIA DESPACHO ADUANEIRO JOSE MARIA LBV Susana Caetano PWC PORTUGAL Vasco Carvalho Oliveira Ramos ENGIC ENGENHEIROS ASSOCIADOS LDA ACKNOWLEDGMENTS

ASSOCIADOS - SOCIEDADE

Lidia Sancha

ILIDIO CRUZ &

DE ADVOGADOS RI

Viviane Santos SAMP - SOCIEDADES

ENGIC ENGENHEIROS

DE ADVOGADOS

Tito Lívio Santos

ASSOCIADOS LDA

Oliveira Ramos

BOM SPEC, LDA

Armindo Sousa

Salvador Varela

Leendert Verschoor

PWC PORTUGAL

CAMBODIA

CREDIT BUREAU

Chankoulika Bo

Seng Bun Huy MAR ASSOCIATES

ACLEDA BANK PLC

Vaiiravann Chamnan

(CAMBODIA) CO. LTD.

Sreypeou Chaing

DFDL MEKONG

Faknouon Chea

Phanin Cheam

Rina Chhun

Ouk Chittra

ELECTRICITÉ DU

FOUNDATION

Monvrith Fna

CONSULTANTS

Pagnawat Heng

Sovanvotey Hok

SOK XING & HWANG

Xing Jiajia SOK XING & HWANG

(CAMBODIA) CO. LTD.

Sophorne Kheang

DEDL MEKONG

P&A ASIA LAW OFFICE

Charles Ngoc-Khoi Hoang

Darwin Hem

BNG LEGAL

HBS LAW

HBS LAW

Hans Hwang

Sou Doungchay

MAR ASSOCIATES

HML LAW GROUP &

CAMBODGE (EDC)

Sopheak Virya Chroeng

ARBITRATION COUNCIL

HBSLAW

HRSIAW

Buth Bunsayha

BNG LEGAL

Lam Bui

(CAMBODIA) CO. LTD.

MAERSK LINE CAMBODIA

CSP & ASSOCIATES LAW FIRM

MUNICIPALITY OF PHNOM PENH

Heng Chhay R&T SOK & HENG LAW OFFICE

BUREAU OF URBAN AFFAIRS

ADVOCACIA CONSULTORIA

José Spinola

Lanre Smith

FPS

FPS

JURÍDICA

235

llídio Cruz ILIDIO CRUZ & ASSOCIADOS - SOCIEDADE DE ADVOGADOS RL

Paulo David UBAGO GROUP -FRESCOMAR, SA

Manuel de Pina SAMP - SOCIEDADES DE ADVOGADOS

Daniel Delgado INLOGISTICS - AGÊNCIA DE NAVEGAÇÃO E TRANSITÁRIOS SA

Dúnia Delgado PWC PORTUGAL

Jorge Lima Delgado Lopes CONSULTOR GOVERNAÇÃO ELETRÓNICA

Amanda Fernandes ILIDIO CRUZ & ASSOCIADOS - SOCIEDADE DE ADVOGADOS RL

Brites Fernandes PMAR CABO VERDE

Tomás Garcia Vasconcelos DELOITTE

Joana Gomes Rosa ADVOCACIA - CONSULTORIA Avdesh Kumar

JMD TRADING, LDA

Mirco Lima PISO - SOC. DE IMOBILIÁRIA E CONTRUÇÕES, LDA

José Maria Lima Barbosa Vicente AGENCIA DESPACHO ADUANEIRO JOSE MARIA LBV

Teresa Livramento Monteiro DULCE LOPES, SOLANGE

SOCIEDADE DE ADVOGADOS

Ana Cristina Lopes Semedo

BANCO DE CABO VERDE

NEVILLE DE ROUGEMONT

Fernando Aquiar Monteiro

ADVOGADOS ASSOCIADOS

Wanderleya Nascimento

SAMP - SOCIEDADES

DE ADVOGADOS

Alexandra Nunes

CSA – CABO VERDE

SHIPPING AGENCY, LDA

MAERSK LINE CABO VERDE, SA

ASSOCIADOS - SOCIEDADE

Rafael Rocha Fernandes

MUNICIPALITY OF PRAIA

AGÊNCIA DE DESPACHO

ADUANFIRO FERREIRA

DE ADVOGADOS RL

José Rui de Sena

E SENA LDA

PWC PORTUGAL

loão Nunes

João Pereira

Luis Ouinta

Clóvis Ramos

ILIDIO CRUZ &

FPS

João Medina

& ASSOCIADOS

LISBOA RAMOS, TERESA LIVRAMENTO MONTEIRO- Robert M. King

Sereyrath Kiri SCIARONI & ASSOCIATES

Kunthy Koy KN LEGAL CONSULTING

Sylvain Larbi BNG LEGAL

DFDL MEKONG (CAMBODIA) CO. LTD.

Kang Leap HML LAW GROUP & CONSULTANTS

Souhuoth Leng P&A ASIA LAW OFFICE

Chanmakara Ly DFDL MEKONG (CAMBODIA) CO. LTD.

Tayseng Ly HBS LAW

Samvutheary Mao HML LAW GROUP & CONSULTANTS

Sadao Matsubara HBS LAW

Nimmith Men ARBITRATION COUNCIL FOUNDATION

Samorn Mike HBS LAW

Sophanny Mom ARBITRATION COUNCIL FOUNDATION

Kaing Monika THE GARMENT MANUFACTURERS ASSOCIATION IN CAMBODIA

Koy Neam KN LEGAL CONSULTING

Vandeth Nguon PWC CAMBODIA

Nith Niteyana SOK SIPHANA & ASSOCIATES

Daniel Noonan SCIARONI & ASSOCIATES

Clint O'Connell DFDL MEKONG (CAMBODIA) CO. LTD.

Sophea Om ACLEDA BANK PLC

Sokvirak Pheang PWC CAMBODIA

Porchhay Phoung SCIARONI & ASSOCIATES

Charkreymorkord Pok BNG LEGAL

Sok Ren Polina SOK SIPHANA & ASSOCIATES Robert Porter

VDB LOI

Allen Prak P&A ASIA LAW OFFICE

Borapyn Py DFDL MEKONG (CAMBODIA) CO. LTD.

Matthew Rendall SOK SIPHANA & ASSOCIATES

Navinth Rethda R&T SOK & HENG LAW OFFICE

Chris Robinson DFDL MEKONG (CAMBODIA) CO. LTD. Somarith Sam ELECTRICITÉ DU CAMBODGE (EDC)

Vattanakvisal San BNG LEGAL Chhe Sao Elen SOK SIPHANA & ASSOCIATES

Neak Seakirin NEAK LAW OFFICE

Leung Seng VDB LOI

Bopha Sin BNG LEGAL

Sao Socheata SOK SIPHANA & ASSOCIATES Chanraksa Soeung

P&A ASIA LAW OFFICE

SOK XING & HWANG Neou Sonika SOK SIPHANA & ASSOCIATES

Tiv Sophonnora R&T SOK & HENG LAW OFFICE Samnangvathana Sor

DFDL Mekong (Cambodia) Co. Ltd.

Sou Sorphea SOK XING & HWANG

Nget Sovannith P&A ASIA LAW OFFICE

Kun Sovanrithy SOK SIPHANA & ASSOCIATES

Kheng Taingpor MAR ASSOCIATES

Heng Thy PWC CAMBODIA

Thavsothaly Tok BNG LEGAL

Reangsey Darith Touch

Kong Vibol GENERAL DEPARTMENT OF TAXATION

Vannida Yen ARBITRATION COUNCIL FOUNDATION

Lyhout Yin HBS LAW

Thearith You SOK SIPHANA & ASSOCIATES Potim Yun VDB I OI

#### CAMEROON

ETUDE ME ETOKE Armelle Silvana Abel MOJUFISC MONDE JURIDIQUE ET FISCAL

Armelle Silvana Abel Piskopanis MOJUFISC MONDE JURIDIQUE ET FISCAL

Roland Abeng THE ABENG LAW FIRM Elisabeth Ajamen

BEAC SIÈGÉ Oscar Alebga

THE ABENG LAW FIRM Rosine Pauline Amboa

MOJUFISC MONDE JURIDIQUE ET FISCAL Cvrano Atoka

CABINET FRANCINE NYOBE

Lolita Bakala Mpessa CAMEROUN AUDIT INTERNATIONAL (CAC INTERNATIONAL)

Thomas Didier Remy Batoumbouck CADIRE

Pierre Bertin Simbafo BICEC

Isidore Biyiha GUICHET UNIQUE DES OPERATIONS DU COMMERCE EXTERIEUR-GIE

Ahmadou Bouba Oumarou Elvis Chenwi

CHENWI & ASSOCIES

Paul Marie Djamen MOBILE TELEPHONE NETWORKS CAMEROON (MTN)

Aurélien Djengue Kotte CABINET EKOBO

Joseph Djeuga SOTRAFIC

Laurent Dongmo JING & PARTNERS

William Douandji ARCHITECT AND PARTNERS

Narcisse Ekome Essake EKOME ESSAKE & ASSOCIÉS

Ebot Elias Arrey ARC CONSULTANTS LTD.

Philippe Claude Elimbi Elokan

Marie Marceline Enganalim ETUDE ME ENGANALIM MARCELINE

Cédric Enyime VANTURE CONSULTING

Hyacinthe Clément Fansi Ngamou

NGASSAM, FANSI & MOUAFO AVOCATS ASSOCIÉS

Berlise Fimeni Djieya ATANGA LAW OFFICE Sorelle Fonssouo Mogo

JING & PARTNERS

Marie Cécile Fopoussi Philippe Fouda Fouda BEAC SIÈGE

Nicaise Ibohn THE ABENG LAW FIRM

Paul T. Jing JING & PARTNERS

Manguele Joseph BOLLORÉ AFRICA LOGISTICS

Thérese Joumessi ATANGA LAW OFFICE

Christian Kamdoum

*PWC CAMEROUN* Claude Koumba

CFAO CAMEROON Jean-Aime Kounga

THE ABENG LAW FIRM Gaelle Kuitche

NGASSAM, FANSI & MOUAFO AVOCATS ASSOCIÉS

Serge Madola

Tchande Magloire PWC CAMEROUN Philippe Mbele

Michel-Antoine Mben NGASSAM, FANSI & MOUAFO AVOCATS ASSOCIÉS Augustin Yves Mbock Keked CADIRE Jacques Mbongue Eboa Nadine Tinen Tchadgoum

AFRIQUE AUDIT CONSEIL

TAX & LEGAL SARL

Chrétien Toudjui

Bergerele Reine

Tsafack Dongmo MOJUFISC MONDE

JURIDIQUE ET FISCAL

KARVAN FINANCE

PWĊ CAMEROUN

TRANSLINION CANADA

Philippe Zouna

CANADA

David Bish

TORYS LLP

Paul Boshyk

MCMILLAN LLP

David Chapman

FASKEN MARTINEAU

CORPORATIONS CANADA

CORPORATIÓNS CANADA

BLAKE, CASSELS & GRAYDON,

BLAKE, CASSELS & GRAYDON,

MEMBER OF LEX MUNDI

Christopher Gillespsie

GILLESPIE-MUNRO INC.

BLANEY MCMURTRY LLP

Yoine Goldstein

MCMILLAN LLP

Talia Gordner

PWC CANADA

A. Max Jarvie

Andrew Kent

MCMILLAN LLP

MCMILLAN LLP

Iordan Knowles

Joshua Kochath

Fric Leinveer

Jon A. Levin

Alex Liszka

DUMOULIN LLP

IBI GROUP INC.

BLAKE, CASSELS & GRAYDON,

COMAGE CONTAINER LINES

BLAKE, CASSELS & GRAYDON,

MEMBER OF LEX MUNDI

MEMBER OF LEX MUNDI

FASKEN MARTINEAU

Mary Grozdanis

FOGLER RUBINOFF

John J. Humphries

TORONTO CITY HALL

John Gotts

MEMBER OF LEX MUNDI

ONTARIO ENERGY BOARD

PWC CANADA

DUMOULIN LLP

Kim Deochand

Audrey Diamant

PWC ĆANADA

Isabelle Foley

Ross Francis

Robert Frazer

Paul Gasparatto

Attila Gaspardy

PWC CANADA

Salma Gilani

FOGLER RUBINOFF

John Craig

BAKER TILLY

Eliane Yomsi

PRICEWATERHOUSECOOPERS

CABINET D'AVOCATS GÉRARD WOLBER

Constantin Didier Medou Medou CABINET MEDOU

Ivan Mélachéo

Jules Minamo KARVAN FINANCE

Mungu Mirabel *THE ABENG LAW FIRM* Danielle Moukouri

D. MOUKOURI & PARTNERS

Jean Jacques Mpanjo Lobe

MCA AUDIT & CONSEIL

ATANGA LAW OFFICE

Marie Agathe Ndeme

GUINESS CAMEROON

THE ABENG LAW FIRM

Ntah Charlote Ngara

ATANGA LAW OFFICE

Virgile Ngassam Njiké

AVOCATS ASSOCIÉS

Dieu le Fit Nguiyan

Urbain Nini Teunda

George Njangtang

Carine Obama Fossey

MOJUFISC MONDE

JURIDIOUF FT FISCAI

JING & PARTNERS

Jasmine Ouethy

AU CAMEROUN

Ilias Poskipanis

MOJUFISC MONDE

JURIDIQUE ET FISCAL

Paul-Gérard Pougoue

UNIVERSITÉ DE DOUALA

Linda Tatabod Amuteng

Aurelie Joelle Tatang Ngadjeu

CL AUDIT ET CONSEI

ATANGA LAW OFFICE

ATANGA LAW OFFICE

Emmanuel Tchiffo

ATANGA LAW OFFICE

Hélène Florette Tchidjip

Alain Tchiegang Dieukwa ATANGA LAW OFFICE

Pierre Morgant Tchuikwa

Floriand Tiemeni Djieya

ATANGA I AW OFFICE

NGASSAM, FANSI & MOUAFO AVOCATS ASSOCIÉS

Frnest Pilo

Bolleri Pym

Claude Simo

Kapnang

CADIRE

Marcelle Tello

MUEKE A DOUALA

CONTEC SARL

Jacob Oben

UNIVERSITÉ DE DOUALA

NGASSAM, FANSI & MOUAFO

Bernard Ngaibe

Manfred Ndock Ekoume

Mpeck

CADIRE

Arielle Christiane Marthe

Catherine MacInnis IBI GROUP INC.

Mike Maodus BLAKE, CASSELS & GRAYDON, MEMBER OF LEX MUNDI

Matthew Merkley BLAKE, CASSELS & GRAYDON, MEMBER OF LEX MUNDI

William Northcote
SHIBLEY RIGHTON LLP

Meaghan Parry BLAKE, CASSELS & GRAYDON, MEMBER OF LEX MUNDI

Daniel Peterson DAVIES WARD PHILLIPS & VINEBERG LLP (TORONTO)

Martin Pinard CORPORATIONS CANADA

Gautam Rishi PWC CANADA

Gaynor Roger SHIBLEY RIGHTON LLP

Harris M. Rosen

Patrick Shaunessy TORYS LLP

Daniel Styler BLAKE, CASSELS & GRAYDON, MEMBER OF LEX MUNDI

John Tobin TORYS LLP

Shane Todd FASKEN MARTINEAU DUMOULIN LLP

Sharon Vogel BORDEN LADNER GERVAIS LLP

George Waggott MCMILLAN LLP

Andrea White SHIBLEY RIGHTON LLP

#### CENTRAL AFRICAN REPUBLIC

GUICHET UNIQUE DE FORMALITÉS DES ENTREPRISES (GUFE)

Elisabeth Ajamen BEAC SIÈGE

Jean Christophe Bakossa L'ORDRE CENTRAFRICAIN DES ARCHITECTES

Jean-Noël Bangue COUR DE CASSATION DE BANGUI

Blaise Banguitoumba ENERCA (ENERGIE CENTRAFRICAINE)

Thierry Chaou SOFIA CREDIT

Maurice Dibert-Dollet MINISTÈRE DE LA JUSTICE

Emile Doraz-Serefessenet CABINET NOTAIRE DORAZ-SEREFESSENET

Jacques Eboule

Philippe Fouda Fouda BEAC SIÈGE

Cyr Gregbanda BAMELEC

Marious Guibaut Metongo BOLLORÉ AFRICA LOGISTICS EN RÉPUBLIQUE CENTRAFRICAINE Laurent Hankoff ENERCA (ENERGIE CENTRAFRICAINE)

Ludovic Médard Kolengue Kaye AVOCATS SANS FRONTIÈRES

Jean Paul Maradas Nado *MINISTÈRE DE L'URBANISME* Serge Médard Missamou

CLUB OHADA RÉPUBLIQUE CENTRAFRICAINE Yves Namkomokoina

TRIBUNAL DE COMMERCE DE BANGUI

Rigo-Beyah Parse CABINET PARSE Tahina Nathalie Rajaonarivelo

JOHN W. FFOOKS & CO. Francky Rakotondrina

JOHN W. FFOOKS & CO. Ghislain Samba Mokamanede BAMELEC

#### CHAD

3ACE COMMERCE ENERGIE ET ETUDE Elisabeth Ajamen BEAC SIÈGE

Oscar d'Estaing Deffosso

Thomas Dingamgoto *CABINET THOMAS DINGAMGOTO* Mahamat Ousman Djidda

ARCHITECTURAL Philippe Fouda Fouda

BEAC SIÈGE Prosper Kemayou

TRANSIMEX TCHAD SA

Mahamat Kikigne Jean Paul Nendigui

N CONSULTING Guy Emmanuel Ngankam PRICEWATERHOUSECOOPERS TAX & LEGAL SARL

lssa Ngarmbassa ETUDE ME ISSA NGAR MBASSA

Benga Nomen Christopher EXPRESS CARGO

Joseph Pagop Noupoué EY JURIDIQUE ET FISCAL TCHAD

Jean Bernard Padare SOCIÉTÉ CIVILE PROFESSIONNELLE PADARE & CONFOLIU

PADARE & GONFOULI Nissaouabé Passang

ETUDE ME PASSANG Anselme Patipéwé Njiakin EY JURIDIQUE ET FISCAL TCHAD

Diane Sobmeka Pofinet SOCIÉTÉ CIVILE PROFESSIONNELLE PADARE & GONFOULI

Tahina Nathalie Rajaonarivelo JOHN W. FFOOKS & CO.

Claudia Randrianavory JOHN W. FFOOKS & CO.

Nastasja Schnorfeil-Pauthe Ahmat Senoussi

ARCHITECTURAL Abakar Ousman Sougui DIRECTION DE LA PROMOTION ECONOMIQUE ET DU SECTEUR PRIVÉ Nadine Tinen Tchadgoum PRICEWATERHOUSECOOPERS TAX & LEGAL SARL

Masrangue Trahogra CABINET D'AVOCATS ASSOCIÉS Abdoulaye Yacouba

MAIRIE DE N'DJAMENA Mahamat Tahir Youssouf

Nahar GUICHET UNIQUE DE CREATIONS D'ENTREPRIES

Sobdibé Zoua CABINET SOBDIBÉ ZOUA

Patedjore Zoukalne MINISTÈRE DE L'URBANISME, DE L'HABITAT, DES AFFAIRES FONCIÈRES ET DES DOMAINES

#### CHILE

BOLETÍN DE INFORMACIONES COMERCIALES Andrea Abdala MORALES, BESA & CÍA LTDA

Leticia Acosta Aguirre REDLINES GROUP

Rodrigo Albagli ALBAGLI ZALIASNIK ABOGADOS

Fernando Arab MORALES, BESA & CÍA LTDA Luis Avello

PWC CHILE Angeles Barría

PHILIPPI, PRIETOCARRIZOSA FERRERO DU & URÍA

María José Becker MORALES, BESA & CÍA LTDA

Sandra Benedetto PWC CHILE

Jorge Benitez Urrutia URREJOLA Y CIA

María José Bernal PHILIPPI, PRIETOCARRIZOSA FERRERO DU & URÍA

Mario Bezanilla ALCAÍNO ABOGADOS

Fernando Binder PWC CHILF

Rodrigo Cabrera Ortiz ENEL DISTRIBUCIÓN CHILE SA

Marcelo Caceres Jara CACERES STUDIO ARQUITECTURA

Raimundo Camus Varas YRARRÁZAVAL, RUIZ-TAGLE, GOLDENBERG, LAGOS & SILVA

Miguel Capo Valdes BESALCO SA

Héctor Carrasco SUPERINTENDENCIA DE BANCOS Y INSTITUCIONES FINANCIERAS CHILE

María Jesus Carrasco URENDA, RENCORET, ORREGO Y DÖRR

Isaac Cea ICEA PROYECTOS E

INSTALACIONES ELECTRICAS Andrés Chirgwin CHIRGWIN LARRETA PEÑAFIEL

Nury Clavería BESALCO SA

Gonzalo Cordero MORALES, BESA & CÍA LTDA M. Alejandra Corvalán A. YRARRÁZAVAL, RUIZ-TAGLE, GOLDENBERG, LAGOS & SILVA ACKNOWLEDGMENTS

CHILE - MEMBER OF RUSSELL

CARIOLA DIEZ PEREZ-COTAPOS

DHL GLOBAL FORWARDING

BEDFORD INTERNATIONAL

Juan Pablo Navarrete

CAREY Y CÍA LTDA

Nicolás Ocampo

Alberto Oltra

Sergio Orrego

Luis Parada Hovl

BAZ|DLA PIPER

Miguel Pávez B.

RUSSELL BEDFORD

URENDA, RENCORET, ORREGO Y DÖRR

Gerardo Ovalle Mahns

YRARRÁZAVAL, RUIZ-TAGLE, GOLDENBERG, LAGOS & SILVA

CHILE - MEMBER OF RUSSELL

BEDFORD INTERNATIONAL

Daniela Peña Fergadiott

BARROS & ERRÁZURIZ

CLARO & CÍA, MEMBER

PHILIPPI, PRIETOCARRIZOSA

Vicente Portales

OF LEX MUNDI

Alberto Pulido A.

FERRERO DU & URÍA

Nina Radovic Fanta

Gianfranco Raglianti

URENDA, RENCORET,

Alfonso Reymond Larrain

REYMOND & CÍA, ABOGADOS

CHIRGWIN LARRETA PEÑAFIEL

CAREY Y CÍA LTDA

Felipe Rencoret

ORREGO Y DÖRR

Ignacio Riffo

ABOGADOS

DE SANTIAGO

ABOGADOS

Alvaro Rosenblut

Bernardita Saez

AI RAGLI ZALIASNIK

ALESSANDRI ABOGADOS

Hugo Sánchez Ramírez

SUPERINTENDENCIA

DE INSOLVENCIA Y

REEMPRENDIMIENTO

Andrés Sanfuentes

FERRERO DU & URÍA

Francisco Selamé

Ximena Silberman

CAREY Y CÍA LTDA

URENDA, RENCORET,

FFRRERO DU & URÍA

PHILIPPI, PRIETOCARRIZOSA

Luis Fernando Silva Ibañez

YRARRÁZAVAL, RUIZ-TAGLE, GOLDENBERG, LAGOS & SILVA

ORREGO Y DÖRR

PWC CHILF

Andrés Siles

Marcela Silva

PHILIPPI, PRIETOCARRIZOSA

Cristian Riquelme

ALBAGLI ZALIASNIK

Edmundo Rojas García

RAÍCES Y COMERCIO

CONSERVADÓR DE BIENES

BESALCO SA

CAREY Y CÍA I TDA

Pablo Novoa

Raúl Muñoz Prieto

RUSSELL BEDFORD

237

Francisco De Sarratea PWC CHILE

Gonzalo Errázuriz URENDA, RENCORET, ORREGO Y DÖRR

José Tomás Errázuriz BARROS & ERRÁZURIZ

Peter Faille URENDA, RENCORET, ORREGO Y DÖRR

Sebastian Garcia URENDA, RENCORET, ORREGO Y DÖRR

Sebastian Garrido

Silvio Geroldi Iglesias GEROARQ

Raúl Gómez Yáñez URENDA, RENCORET, ORREGO Y DÖRR

Carolina Gonzalez PWC CHILE

AI RAGI I ZAI IASNIK

CÁMARA CHILENA DE

Fernando Jamarne Banduc

YRARRÁZAVAL, RUIZ-TAGLE,

PHILIPPI, PRIETOCARRIZOSA

GOLDENBERG, LAGOS & SILVA

ALESSANDRI ABOGADOS

LA CONSTRUCCIÓN

ABOGADOS

Javier Hurtado

Daniel Labbé V

Tomás Landeta

ORREGO Y DÖRR

Ignacio Larraín

Michel Laurie

PWC CHILE

URENDA, RENCORET,

FERRERO DU & URÍA

Juan Ignacio León Lira

Jose Luis Letelier

Jorae Lohse

PWC CHILE

Santiago Lopez

BANCO DE CHILE

Gianfranco Lotito

OF LEX MUNDI

Nicolás Maillard

Domingue Manzur

ORREGO Y DÖRR

Juan Pablo Matus

Sebastian Melero

FERRERO DU & URÍA

URENDA, RENCORET,

CLARO & CÍA, MEMBER

REYMOND & CÍA, ABOGADOS

CARIOLA DIEZ PEREZ-COTAPOS

María Esther López Di Rubba

MAILLARD & CELIS ABOGADOS

CARIOLA DIEZ PEREZ-COTAPOS

PHILIPPI, PRIETOCARRIZOSA

Nicolás Miranda Larraguibel

ALESSANDRI ABOGADOS

Diego González MORALES, BESA & CÍA LTDA Sofía Haupt

ALESSANDRI ABOGADOS

Cristian Hermansen Rebolledo ACTIC CONSULTORES Daniela Hirsch Alan Smith SMITH Y CÍA

Jorge Timmermann BAZ|DLA PIPER

Ricardo Tisi CARIOLA DIEZ PEREZ-COTAPOS

Carlos Torres REDLINES GROUP

Víctor Hugo Valenzuela Millán Felipe Valle

CARIOLA DIEZ PEREZ-COTAPOS

SUPERINTENDENCIA DE INSOLVENCIA Y REEMPRENDIMIENTO

Sergio Yávar GUERRERO OLIVOS

Arturo Yrarrázaval Covarrubias YRARRÁZAVAL, RUIZ-TAGLE, GOLDENBERG, LAGOS & SILVA

Jean Paul Zalaquett ENEL DISTRIBUCIÓN CHILE SA

Matías Zegers BAZ|DLA PIPER

Barbara Zlatar CARIOLA DIEZ PEREZ-COTAPOS

#### CHINA

Shanghai Jialiang CPAs Limited

Shanghai XunNiu Investment Management Co. Ltd.

STEINBERG HKC

WHITE & CASE LLP

LEHMAN, LEE & XU Russell Brown

*LEHMANBROWN* Qiang Chai

CHINA INSTITUTE OF REAL ESTATE APPRAISERS AND AGENTS

Elliott Youchun Chen JUNZEJUN LAW OFFICES

Jie Chen JUN HE LAW OFFICE, MEMBER OF LEX MUNDI

Jun Chen SHANGHAI CITY DEVELOPMENT LAW FIRM

Li Chen JINAN SHANTONG TAX CONSULTING

Mingqing Chen JUN HE LAW OFFICE, MEMBER OF LEX MUNDI

Tao Chen JUN HE LAW OFFICE, MEMBER OF LEX MUNDI

Xiaofeng Chen BEIJING HUANZHONG & PARTNERS

Xinping Chen ZHONG LUN LAW FIRM

Diogo Colaço OLICARGO INTERNATIONAL FREIGHT FORWARDER (SHANGHAI) CO. LTD.

Lei Cui *WEIHENG LAW FRIM* 

Fei Dang MMLC GROUP

Michael Diaz Jr. DIAZ, REUS & TARG, LLP Zhitong Ding CREDIT REFERENCE CENTER OF PEOPLE'S BANK OF CHINA Tina Dong

LEHMAN, LEE & XU Zack Dong

REEDSMITH Lijing Du JUN HE LAW OFFICE, MEMBER OF LEX MUNDI

Helen Feng ANGELA WANG & CO.

Shuai Gao AEROSPACE CONSTRUCTION COMPANY OF CHINA

Grace Geng ZHONG LUN LAW FIRM

Adam Gilbourne EASY IMEX LTD.

Shuquan He SHANGHAI UNIVESITY

Sherry Hu *HOGAN LOVELLS* Ziyan Huang *JUN HE LAW OFFICE,* 

MEMBER OF LEX MUNDI Wilson Huo ZHONG LUN LAW

FIRM - BEIJING

KING & WOOD MALLESONS Xin Jin KING & WOOD MALLESONS

Catherine Jing

Jiang Junlu KING & WOOD MALLESONS

Ioana Kraft EUROPEAN UNION CHAMBER OF COMMERCE IN CHINA

Jack Kai Lei *KUNLUN LAW FIRM* Audry Li

*ZHOŃG LUN LAW FIRM* Juan Li

CHINA INSTITUTE OF REAL ESTATE APPRAISERS AND AGENTS

Qing Li JUN HE LAW OFFICE, MEMBER OF LEX MUNDI Rachel Li ZHONG LUN LAW FIRM - BEUING

Ellen Liu MAYER BROWN JSM

Grace Liu RUSSELL BEDFORD HUA-ANDER CPAS - MEMBER OF RUSSELL REDEORD INTERNATIONAL

Ning Liu JUN HE LAW OFFICE, MEMBER OF LEX MUNDI

Sherry Liu NORONHA ADVOGADOS

Yanyan Liu KUNLUN LAW FIRM

Lucy Lu KING & WOOD MALLESONS Scarlett Lu

KING & WOOD MALLESONS Xiaomin Luo

PENGYUAN CREDIT SERVICES CO. LTD. Hongli Ma JUN HE LAW OFFICE, MEMBER OF LEX MUNDI

Jonathan Mok ANGELA WANG & CO. Matthew Mui

PWC CHINA

Matthew Murphy MMLC GROUP

Xiaochen Ni EUROPEAN UNION CHAMBER OF COMMERCE IN CHINA

Lei Niu ZHONG LUN LAW FIRM

Peng Pan KING & WOOD MALLESONS

Giovanni Pisacane GWA GREATWAY ADVISORY

Han Shen KING & WOOD MALLESONS

Tina Shi MAYER BROWN JSM

Ruiqiu Song KING & WOOD MALLESONS

Ice Sun

PWC CHINA Yufan Sun JUN HE LAW OFFICE,

MEMBER OF LEX MUNDI Terence Tung

MAYER BROWN JSM

Angela Wang ANGELA WANG & CO.

Eric Wang MAYER BROWN JSM

Guoqi Wang RUSSELL BEDFORD HUA-ANDER CPAS - MEMBER OF RUSSELL BEDFORD INTERNATIONAL

Jessica Wang J & BACH INTERNATIONAL LOGISTICS CO. LTD.

Jinghua Wang JUN HE LAW OFFICE, MEMBER OF LEX MUNDI

Lihua Wang JUN HE LAW OFFICE, MEMBER OF LEX MUNDI

Longxin Wang YINGKE LAW FIRM

Thomas Wang SHANGHAI BOSS & YOUNG

Wallace Wang MAYER BROWN JSM

Xiaolei Wang CREDIT REFERENCE CENTER OF PEOPLE'S BANK OF CHINA

Y Xiaolu Wang ENHESA

Xuehua Wang BEIJING HUANZHONG & PARTNERS

Anthea Wong PWC CHINA

Kent Woo *GUANGDA LAW FIRM* 

Yuanbao Wu *XIONGZHI LAW FIRM* 

> Xiaosong Xie BEIJING HUANZHONG & PARTNERS

Xiaohong Xiong PENGYUAN CREDIT SERVICES CO. LTD. Benny Xu J & BACH INTERNATIONAL LOGISTICS CO. LTD.

Yuan Xu SHANDONG STARMEN CO. LTD. Qing Yang Alexandra Arbeláez Cardona

RUSSELL BEDFORD

INTERNATIONAL

Laura Arboleda

ABOGADOS SAS

Felipe Aristizábal

Laura Ariza

NIETO & CHALELA

REAL CARGA LTDA

ABOGADOS SA

Cesar Barajas

Estefania Arteaga

PARRA RODRÍGUEZ

PRODESA Y CIA SA

Luis Alfredo Barragán

BRIGARD & URRUTIA,

Santiago Barrientos

PARRA RODRÍGUEZ

PARRA RODRÍGUEZ ABOGADOS SAS

ΜΙΙÑΟΖ ΤΔΜΔΥΟ

REAL CARGA LTDA

ΜυῆΟΖ ΤΑΜΑΥΟ

POSSE HERRERA RUIZ

CAVELIER ABOGADOS

HM & COMPANY I TDA

Claudia Marcela Camargo

CÁRDENAS & CÁRDENAS

& ASOCIADOS

Martha Bonnet

Mario Camargo

Samuel Cano

JOSÉ LLOREDA

CAMACHO & CO.

Natalia Caroprese

САМАСНО & СО.

САМАСНО & СО.

CODENSA SA ESP

Elvin Chiviri

CAMACOL

Felipe Cuberos

Lyana De Luca

Patrick Del Duca

Luis Miguel Carvajal

Fernando Castañeda

ORGANIZACIÓN CORONA

PHILIPPI PRIETOCARRIZOSA

FERRERO DU & URÍA

ÉRIGARD & URRUTIA,

MEMBER OF LEX MUNDI

ZUBER LAWLER & DEL DUCA

JOSÉ LLOREDA

Carlos Carvajal

JOSÉ LLOREDA

Darío Cárdenas

Arias PWC COLOMBIA

& ASOCIADOS

Andres Bernal

Claudia Benavides Galvis BAKER & MCKENZIE

Fernando Bermúdez Durana

loe Ignacio Bonilla Gálvez

Juan Pablo Bonilla Sabogal

AROGADOS SAS

Aurora Barroso

MEMBER OF LEX MUNDI

ABOGADOS SAS

TMF COLOMBIA LTDA

Maria Cristina Barco Becerra

Patricia Arrázola-Bustillo

GÓMEZ-PINZÓN ZULETA

PARRA RODRÍGUEZ

COLOMBIA - MEMBER

OF RUSSELL BEDFORD

KUNLUN LAW FIRM Tianyao Yang

LEHMANBROWN

Yuan Yang CREDIT REFERENCE CENTER OF PEOPLE'S BANK OF CHINA

Andy Yeo MAYER BROWN JSM

Hang Yu SIEMENS CHINA

Natalie Yu SHANGHAI LI YAN

MMLC GROUP

JUN HE LAW OFFICE,

MEMBER OF LEX MUNDI

Alan Zhang KING & WOOD MALLESONS

Jianan Yuan

Jessica Zhang

Lingjuan Zhang

YINGKE LAW FIRM

GLOBAL LAW OFFICE

Yi Zhang KING & WOOD MALLESONS

BEIJING XINHAI CUSTOMS

KING & WOOD MALLESONS

DIAZ, REUS & TARG, LLP

Crys Zheng LEHMAN, LEE & XU

Fei Zheng JUN HE LAW OFFICE,

Jianying Zheng JUN HE LAW OFFICE,

Christina Zhu

Viviane Zhu

Wei Zhu

Weina Zhu

Delong Zou

DENTONS

Roy Zou

HOGAN LOVELLS

MEMBER OF LEX MUNDI

MEMBER OF LEX MUNDI

DACHENG LAW OFFICES

BROKERS COMPANY

JUN HE LAW OFFICE,

HÓGAN LOVELLS

**COLOMBIA** 

EINCE LTDA

Enrique Álvarez

JOSÉ LLOREDA

САМАСНО & СО.

PWC COLOMBIA

Santiago Arango

САМАСНО & СО.

JOSÉ LLOREDA

Méndez Andrea Daniela

MEMBER OF LEX MUNDI

SHANGHAI XINHAI CUSTOMS

CLEARANCE CO. LTD.

PWC CHINA

Xin Zhang

Young Zhang

George Zhao

Xingjian Zhao

Xia Yu

Benoit Kapila

SDV LOGİSTICS

AXCESS-CONGO

FONCIÈRES

Arly Khuty

Christ Kuty

PWC

FGFC

EGEC

Gracia Kavumvula

Dieu Donné Kfuma

Donatien Kasseyet Kalume

MINISTÈRE DES AFFAIRES

CABINET KHUMA ET BEKOMBE

CÁBINET ÉMERY MUKENDI

Marc Kongomayi Mulumba

CABINET ÉMERY MUKENDI WAFWANA & ASSOCIÉS

Jean-Marie Lepriya Molenge

Jean-Pierre Kevin Lofumbwa

Francis Lugunda Lubamba

DIRECTION GÉNÉRALE DES

KLAM & PARTNERS AVOCATS

KIAM & PARTNERS AVOCATS

DOUANES ET ACCISES

Brigitte Luyambuladio

WAFWANA & ASSOCIÉS

SOCIÉTÉ NATIONALE

Emmanuel Le Bras

CARINET NGALIEMA

Desiré Likolo

DELOITTE RDC

CABINET LUKOMBE

& LES AVOCATS

Carol Lutaladio

Aubin Mabanza

Béatrice Mabanza

Yves Madre

DELOITTE RDC

Robert Majambo

Steve Manuana

YAV & ASSOCIATES

CABINET EMERY MUKENDI

Aristide Mbayo Makyata DIRECTION GÉNÉRALE DES

Patou Monkinda Molanga

Louman Mpoy MPOY LOUMAN & ASSOCIÉS

BANQUE CENTRALE DU CONGO

PWC CONGO (DEMOCRATIC

Céléstine Mukalav Kionde

SOCIÉTÉ NATIONALE

CABINET NGALIEMA

CABINET NGALIEMA

Eliance Muloji Wa Mbuyi

WAFWANA & ASSOCIÉS

Philippe Mvita Kabasele

Jean-Paul Mvuni Malanda

DIRECTION GÉNÉRALE DES

CABINET NGALIEMA

Gabriel Mwenu Numbi

DOUANES ET ACCISES

Jean Pierre Muyaya Kasanzu CABINET EMERY MUKENDI

BANQUE CENTRALE DU CONGO

D'ELECTRICITÉ (SNEL)

Christine Mpunga Tshim

WAFWANA & ASSOCIÉS

DOUANES ET ACCISES

PROCREDIT BANK

Tarin Muhongo

REPUBLIC OF

Vaval Mukobo

D'ELECTRICITÉ (SNEL)

Jennifer Diaz PRODESA Y CIA SA

Juan Carlos Diaz GENELEC DE COLOMBIA SAS

Maria Fernanda Diaz Chacon BAKER & MCKENZIE

Luis Aurelio Diaz Jiménez GRUPO EMPRESARIAL OIKOS SAS

Carlos Fradique-Méndez BRIGARD & URRUTIA, MEMBER OF LEX MUNDI

Luis Gallo Medina GALLO MEDINA ABOGADOS ASOCIADOS

Wilman Garzón CODENSA SA ESP

Julianna Giorgi POSSE HERRERA RUIZ

Hugo Gonzalez CAVELIER ABOGADOS

Sandra Liliana Gutiérrez RUSSELL BEDFORD COLOMBIA - MEMBER OF RUSSELL BEDFORD INTERNATIONAI

Santiago Gutiérrez JOSÉ LLOREDA CAMACHO & CO.

William Rene Gutierrez Oregon INSTITUTO COLOMBIANO AGROPECUARIO

Edwar Hernandez GENELEC DE COLOMBIA SAS

Thomas Holguin BRIGARD & URRUTIA, MEMBER OF LEX MUNDI

Carlos Jair Gómez Guzmán PARRA RODRÍGUEZ ABOGADOS SAS

Carlos Mario Lafaurie Escorce PWC COLOMBIA

Nubia Lamprea CODENSA SA ESP

Jorge Lara-Urbaneja ARCINIEGAS LARA BRICEÑO PLANA

Margarita Llorente Carreño AMARILO SA

William Marín

Miguel Martinez GENELEC DE COLOMBIA SAS

Camilo Martínez Beltrán DLA PIPER MARTINEZ BELTRÁN

Néstor Humberto Martínez Neira MARTINEZ NEIRA ABOGADOS

Alejandro Medina PHILIPPI PRIETOCARRIZOSA FERRERO DU & URÍA

Juan Camilo Medina Contreras PWC COLOMBIA

Christoph Möller PARRA RODRÍGUEZ ABOGADOS SAS

Juan Felipe Morales Acosta JOSÉ LLOREDA CAMACHO & CO.

Luis Gabriel Morcillo-Méndez BRIGARD & URRUTIA, MEMBER OF LEX MUNDI

Francisco Javier Morón López PARRA RODRÍGUEZ ABOGADOS SAS Luis E. Nieto NIETO & CHALELA Caterine Noriega Cárdenas GESTIÓN LEGAL COLOMBIA

Juan Sebastián Noriega Cárdenas

GESTIÓN LEGAL COLOMBIA Adriana Carolina Ospina

Jiménez BRIGARD & URRUTIA, MEMBER OF LEX MUNDI

Juan Guillermo Otero Gonzalez BAKER & MCKENZIE

Juan Andrés Palacios LEWIN & WILLS ABOGADOS

Álvaro Parra PARRA RODRÍGUEZ ABOGADOS SAS

Santiago Parra Salazar PARRA RODRÍGUEZ ABOGADOS SAS

Naufal Pedraza PRODUCTOS FAMILIA Carolina Posada

POSSE HERRERA RUIZ Daniel Posse

POSSE HERRERA RUIZ Natalia Eugenia Quijano Uribe CODENSA SA ESP

Luisa Rico Sierra LEYVA ONTIER

Irma Isabel Rivera BRIGARD & URRUTIA, MEMBER OF LEX MUNDI

Cristina Robayo Herrera PARRA RODRÍGUEZ ABOGADOS SAS

Luis Carlos Robayo Higuera RUSSELL BEDFORD COLOMBIA - MEMBER OF RUSSELL BEDFORD INTERNATIONAL

Laura Rodriguez CAVELIER ABOGADOS

Adrián Rodríguez LEWIN & WILLS ABOGADOS

Jaime Alberto Rodríguez Cuestas NOTARÍA 13 DE BOGOTÁ

Bernardo Rodríguez Ossa PARRA RODRÍGUEZ ABOGADOS SAS

Sonia Elizabeth Rojas Izaquita GALLO MEDINA ABOGADOS ASOCIADOS

Leonardo Romero PRODESA Y CIA SA

Katherine Romero Hinestrosa PARRA RODRÍGUEZ

ABOGADOS SAS Cristina Rueda Londoño PRIETO & CARRIZOSA SA

Ricardo Saldarriaga JOSÉ LLOREDA CAMACHO & CO.

Nader Samih PRODUCTOS FAMILIA Paula Samper Salazar GÓMEZ-PINZÓN ZULETA ABOGADOS SA

Ana Sanabria TMF GROUP

Jorge Sarmiento CAVELIER ABOGADOS Raúl Alberto Suárez Arcila SUÁREZ ARCILA & ABOGADOS ASOCIADOS

Diego Muñoz Tamayo *MUÑOZ TAMAYO* & ASOCIADOS

> Gustavo Tamayo Arango JOSÉ LLOREDA CAMACHO & CO.

Olga Viviana Tapias RUSSELL BEDFORD COLOMBIA - MEMBER OF RUSSELL BEDFORD INTERNATIONAL

Paola Tapiero TRADE LEADER

Faunier David Toro Heredia CODENSA SA ESP

Natalia Tovar Ibagos EXPERIAN - DATACRÉDITO Nataly Traslaviña

PARRA RODRÍGUEZ ABOGADOS SAS

Maria Camila Valdés GALLO MEDINA ABOGADOS ASOCIADOS

Daniel Vargas Umaña EXPERIAN - DATACRÉDITO

Frank Velandia TECLOGIC LTDA

Patricia Vergara GÓMEZ-PINZÓN ZULETA ABOGADOS SA

Lilalba Vinasco INSTITUTO COLOMBIANO AGROPECUARIO

Alirio Virviescas NOTARÍA 41 DE BOGOTÁ

Adriana Zapata CAVELIER ABOGADOS

#### COMOROS

BANQUE CENTRALE DES COMORES

CABINET D'AVOCATS SAÏD IBRAHIM

Mohamed Abdou PRÉFECTURE MORONI

Hilmy Aboudsaid COMORES CARGO INTERNATIONAL

Zainoudine Ahamada MINISTÈRE DE L'ÉCONOMIE ET DU COMMERCE

Aida Ahmed Yahaia I2A SOCIETE IMMOBILIERE DES COMORES

Moissi Ali ENERGIE COMOROS

Feissoili Ali Oubeidi CABINET FEISSOILI

Omar Said Allaoui

Salim Amir

Mouzaoui Amroine MOUVEMENT DES ENTREPRENEURS COMORIENNES (MODEC)

Youssoub Ibn Ismael Aticki BARREAU DE MORONI

Assoumani Hassani MINISTÈRE DE L'ÉCONOMIE ET DU COMMERCE

Kabasse Ibrahima MINISTÈRE DE L'ÉCONOMIE ET DU COMMERCE Madiane Mohamed Issa CABINET D'AVOCAT BAHASSANI

Faouzi Mohamed Lakj TRIBUNAL DE COMMERCE COMOROS

Mohamed Maoulida AUDIT CONSEIL-INTERNATIONAL

Farahati Moussa MOUVEMENT DES ENTREPRENEURS COMORIENNES (MODEC)

Azad Mze CABINET D'AVOCATS MZE

Ibrahim A. Mzimba CABINET MZIMBA AVOCATS

Halidi Ali Omar MINISTÈRE DE L'ÉCONOMIE ET DU COMMERCE

Marco Raymond

Abdillah Mohamed Soihiri KILNIC SERVICES

# CONGO, DEM. REP.

Albert-Blaise Akoka DELOITTE RDC Nathalie Banza

SDV LOGISTICS

Billy Batunzy CABINET BATUNZY Siku Beya CABINET LUKOMBE

& LES AVOCATS

Hugo Bolanshi

ROCAT SARL

ROCAT SARL

VARCONN

YAV & ASSOCIATES

Jonathan Bononge

François Bota kilukidi

Claude Cherubala

Nicaise Chikuru

Munyiogwarha

Kankenga Daniel

CONSORTIUM DE

Siegfried Dibong

Prosper Djuma Bilali

CABINET MASAMBA

Holly Embonga Tomboli

Jose Engbanda Mananga

CRÉATION D'ENTREPRISE

CABINET IRÉNÉE FALANKA

CHIKURU & ASSOCIÉS

GUICHET UNIOUE DE

Amisi Herady GUICHET UNIQUE DE

CRÉATION D'ENTREPRISE

Lydie Isengingo Luanzo

BARREAU DE KINSHASA/

Cedrick Kala Konga

Rene Kala Konga

PROCREDIT BANK

Nicky Kanyiki Katshindi

Irénée Falanka

MATETE

EGEC

EGEC

REPUBLIC OF)

CHIKURU & ASSOCIÉS

CONSTRUCTION D'ELECTRICITÉ ET MULTI SERVICE (COCEM)

PWC CONGO (DEMOCRATIC

WILVAN ARCHITECTURE

Guillaume Bononge Litobaka

Nicaise Navanga SDV LOGISTICS

Joseph Ngalamulume Lukalu CABINET YOKO ET ASSOCIÉS

Patrick Ngandu CABINET NGALIEMA

Placide Nkala Basadilua GUICHET UNIQUE DE CRÉATION D'ENTREPRISE

Victorine Bibiche Nsimba Kilembe

*CABINET YOKO ET ASSOCIÉS* Marlyne Nzailu

PWC CONGO (DEMOCRATIC REPUBLIC OF) Léon Nzimbi

PWC CONGO (DEMOCRATIC REPUBLIC OF)

Laurent Okitonembo CABINET DJUNGA & RISASI

Pierre Risasi CABINET DJUNGA & RISASI

Freddy Mulamba Senene MULAMBA & ASSOCIATES LAW FIRM

Moise Tangala CABINET IRÉNÉE FALANKA

Antoine Tshibuabua Mbuyi SOCIÉTÉ NATIONALE D'ELECTRICITÉ (SNEL)

Seraphin Umba YAV & ASSOCIATES

Willy Vangu Malanda WILVAN ARCHITECTURE

Ngaliema Zephyrin CABINET NGALIEMA

#### CONGO, REP.

Elisabeth Ajamen BEAC SIÈGE

Patrice Bazolo PWC

Prosper Bizitou PWC

Claude Coelho CABINET D'AVOCATS CLAUDE COELHO

Alexis Debi *PWC* 

Lydie Diawara SNE (SOCIÉTÉ NATIONALE D'ELECTRICITÉ)

Georges Ebale TRIBUNAL DE COMMERCE DE BRAZZAVILLE

Zahour El Hiouli BUSINESS LAWYER AND INTERPRETER

Mathias Essereke CABINET D'AVOCATS MATHIAS ESSEREKE

Philippe Fouda Fouda BEAC SIÈGE

Joe Pépin Foundoux PWC

Gaston Gapo ATELIER D'ARCHITECTURE ET D'URBANISME

Moïse Kokolo *PWC* 

Sylvert Bérenger Kymbassa Boussi ETUDE MAÎTRE BÉATRICE DIANZOLO, HUISSIER DE JUSTICE Salomon Louboula ETUDE NOTARIALE LOUBOULA Jay Makoundou

Benic Mbanwie Sarr PWC

PWC

Françoise Mbongo CABINET MBONGO

Gaspard Ngoma MINISTÈRE DE LA CONSTRUCTION, DE L'URBANISME, DE LA VILLE

ET DU CADRÉ DE VIE Paul Obambi CHAMBRE DE COMMERCE, D'INDUSTRIE, D'AGRICULTURE ET DES METIERS DE

BRAZZAVILLE Jean-Marc Ognango DELOITTE Regina Nicole Okandza Yoka

DIRECTION GÉNÉRALE DES IMPÔTS Claude Joël Paka

ORDRE NATIONAL DES AVOCATS DU CONGO BARREAU DE BRAZZAVILLE Aimé Pambou

BOLLORÉ TRANSPORTS & LOGISTIQUES

Andre François Quenum CABINET ANDRE FRANCOIS QUENUM

Francky Rakotondrina JOHN W. FFOOKS & CO.

Jean Jacques Youlou Volana Sandra Zakariasy JOHN W. FFOOKS & CO. Alpha Zinga Moko

#### **COSTA RICA**

PWC

BATALLA SALTO LUNA

TRANSUNION Luis Acuna ASESORES LEGALES EN PROPIEDAD INDUSTRIAL

John Aguilar-Quesada AGUILAR CASTILLO LOVE

Paula Amador PWC COSTA RICA

Arnoldo André LEXINCORP

Alejandro Antillón PACHECO COTO Arturo Apéstegui

PACHECO COTO Carlos Araya CENTRAL LAW - OUIROS

ABOGADOS Carlos Arias

OLLER ABOGADOS Luis Diego Barahona

PWC COSTA RICA Aleiandro Bettoni Traube

DONINELLI & DONINELLI - ASESORES JURÍDICOS ASOCIADOS

Arturo Bonilla Merino SOLANO, ROJAS & BONILLA

Eduardo Calderón-Odio BLP ABOGADOS Natalia Callejas Aquino

AGUILAR CASTILLO LOVE

Giorginella Carranza G LOGISTICS COSTA RICA SA Adriana Castro

BLP ABOGADOS Margot Chinchilla

Andrey Dorado ARIAS LAW

Roberto Esquivel

Dieter Gallop Fernández G LOGISTICS COSTA RICA SA

Miguel Golcher Valverde COLEGIO DE INGENIEROS ELECTRICISTAS, MECÁNICOS E INDUSTRIALES

Karla González-Bolaños BLP ABOGADOS

Jorge Hernández COLEGIO DE INGENIEROS ELECTRICISTAS, MECÁNICOS E INDUSTRIALES

Randall Zamora Hidalgo COSTA RICA ABC

Stephanie Howard Peña AGUILAR CASTILLO LOVE

Elvis Jiménez Gutiérrez SUPERINTENDENCIA GENERAL DE ENTIDADES FINANCIERAS

Vicente Lines ARIAS LAW

José Pablo Masís Andrés Mercado

OLLER ABOGADOS Pamela Meza

OLLER ABOGADOS

Ignacio Monge Dobles PACHECO COTO

Jorge Montenegro SCGMT ARQUITECTURA Y DISEÑO

Eduardo Montoya Solano SUPERINTENDENCIA GENERAL DE ENTIDADES FINANCIERAS

Ana Cristina Mora EXPERTIS GHP ABOGADOS

Ricardo Murillo SOCIACO

Cecilia Naranjo LEX COUNSEL

Pedro Oller OLLER ABOGADOS

Diana Pál-Hegedüs PÁL-HEGEDÜS & ORTEGA ABOGADOS

Marianne Pál-Hegedüs Ortega GÓMEZ & GALINDO ABOGADOS

Mauricio París EXPERTIS GHP ABOGADOS

Natasha Perez LEXINCORP COSTA RICA

Andrea Saenz AGUILAR CASTILLO LOVE

Juliana Salamanca Valderrama BDG BUILDING PROJECTS SA

Cristina Salas Trejos LEXINCORP COSTA RICA

José Luis Salinas GRUPO INMOBILIARIO DEL PARQUE

Luis Sánchez FACIO & CAÑAS, MEMBER OF LEX MUNDI Tracy Varela Calderón ARIAS LAW Claude-Andrée Groga

Annick Imboua-Niava

Nanette Kaba Ackah

BOLLORÉ AFRICA LOGISTICS

WEBB FONTAINE CÔTE D'IVOIRE

Kitifolo Kignaman-Soro

KSK SOCIÉTÉ D'AVOCATS

KSK SOCIÉTÉ D'AVOCATS

CABINET NOËL Y. KOFFI

KŠK SOCIÉTÉ D'AVOCATS

ORAKYZEMA ARCHITECTOURA

BOLLORÉ AFRICA LOGISTICS

IMBOUA-KOUAO-TELLA

KSK SOCIÉTÉ D'AVOCATS

WEBB FONTAINE CÔTE D'IVOIRE

Charlotte-Yolande Mangoua

ETUDE DE MAÎTRE MANGOUA

Blaise Kouassi Kouadio

Diimasna N'Doningar

COUR COMMUNE DE

(CCJA) DE L'OHADA

Georges N'Goan

Eric N'Guessan

ΕY

CABINET N'GOAN,

Patricia N'Guessan

Isabelle Niamkey

Madou Ouattara

Athanase Raux

Zinda Sawadogo

(IKT) & ASSOCIÉS

Lanciné Sidibé

Mamadou Sylla

& ASSOCIÉS

Melissa Seri

TIERI

CLK AVOCATS

Jacques Otro

CABINET DE L'INDENIÉ

CONSEIL NATIONAL DE

CABINET RAUX, AMIEN

KSK SOCIÉTÉ D'AVOCATS

IMBOUA-KOUAO-TELLA

GUICHET UNIQUE DU

PERMIS DE CONSTRUIRE

LABORATOIRE DU BATIMENT

FT DES TRAVAUX PUBLICS

L'ORDRE DES ARCHITECTES

ASMAN & ASSOCIÉS

JUSTICE ET D'ARBITRAGE

Yocoli Grâce Konan

SCPA DOGUÉ-ABBÉ

Antoine Koné Yoha

Guillaume Kouame

Hermann Kouao

(IKT) & ASSOCIÉS

Marylene Kouassi

Marie Leonard

SIELD

Marc Arthur Kouacou

YAO & ASSOCIÉS

Kiyobien Kone

MAZARS CI

(IKT) & ASSOCIÉS

Barnabe Kabore

Kouamé Klemet

Angaman Koaudio

Guillaume Koffi

Noël Koffi

KOFFI & DIABATÉ

IMBOUA-KOUAO-TELLA

CHAUVEAU

CABINET JEAN-FRANÇOIS

Alonso Vargas *LEXINCORP* Eugenio Vargas

LEXINCORP Marianela Vargas

PWC Abril Villegas

OLLER ABOGADOS Jonathan Villegas Alvarado

SOCIACO Guillermo Emilio Zúñiga

González EXPERTIS GHP ABOGADOS

Jafet Zúñiga Salas SUPERINTENDENCIA GENERAL DE ENTIDADES FINANCIERAS

#### **CÔTE D'IVOIRE**

BCEAO CABINET EXPERTISES CREDITINEO VOLO

EOLIS

Claude Aman

Nathalie Assou

Alexandre Bairo

Abou Berte

Binde Binde

INTERNATIONAL

Amaury Boscio

CLK AVOCATS

Thierry Court

Arsène Dablé

Issa Diabaté

Lynn Diagou

KOFFI & DIABATÉ

ŚCPA DOGUÉ-ABBÉ

CABINET DU DOCTEUR

CHEICK DIOP AVOCATS

IJÉ CÓNSEILS JURIDIQUES

Yolande Doukoure Séhinabou

YAO & ASSOCIÉS

CLK AVOCATS

Cheick Diop

Aly Djiohou

Seydou Dongo

KÓFFI & DIABATÉ

DSY ARCHITECTE

Jean-Pierre Elisha

ELISHA & ASSOCIÉS

Esmel Emmanuel Essis

GUICHET UNIQUE DE

L'INVESTISSEMENT EN

GUICHET UNIQUE DE

I'INVESTISSEMENT EN

CÔTE D'IVOIRE - CEPICI

Ramatou Fall

CÔTE D'IVOIRE - CEPICI

Dorothée K. Dreesen

ETUDE MAÎTRE DREESEN

SCPA DOGUÉ-ABBÉ

Zirignon Constant Delbe

MINISTÈRE DE L'AGRICULTURE

ET DU DÉVELOPPEMENT RURAL

Aboubakar-Sidiki Diarrassouba

YAO & ASSOCIÉS

TIFRI

TIFRI

ELISHA & ASSOCIÉS

BOLLORÉ AFRICA LOGISTICS

KSK SOCIÉTÉ D'AVOCATS

AFRICA TRANS-LOGISTICS

Lassiney Kathann Camara

Osther Tella IMBOUA-KOUAO-TELLA (IKT) & ASSOCIÉS

Gwénaelle Teruin CABINET JEAN-FRANÇOIS CHAUVEAU

Euphrasie Tiacoh ANYRAY & PARTNERS

Eloi Kouakou Yao CLK AVOCATS

Didier Yao Koffi Kan AITM

Volana Sandra Zakariasy JOHN W. FFOOKS & CO.

Seydou Zerbo SCPA DOGUÉ-ABBÉ YAO & ASSOCIÉS

#### CROATIA

PWC CROATIA

ZAGREB STOCK EXCHANGE

Ivona Andelovic ODVJETNIČKO DRUŠTVO GLINSKA & MIŠKOVIĆ D.O.O.

Andrea August AGENCY FOR INVESTMENTS AND COMPETITIVENESS

Zoran Avramović MINISTRY OF JUSTICE

Milan Bandić CENTRAL CITY ADMINISTRATION OF ZAGREB

Hrvoje Bardek BARDEK, LISAC, MUŠEC, SKOKO D.O.O. IN COOPERATION WITH CMS REICHROHRWIG HAINZ RECHTSANWÄLTE GMBH

Maja Baričević CROATIAN BANK FOR RECONSTRUCTION AND DEVELOPMENT

Marija Bartoluci LEKO I PARTNERI ATTORNEYS-AT-LAW

Nera Beroš LEKO I PARTNERI ATTORNEYS-AT-LAW

Zoran Bohaček CROATIAN BANKING ASSOCIATION

Martina Bosak LEKO I PARTNERI

ATTORNEYS-AT-LAW Željka Bregeš

COMMERCIAL COURT

Mijo Brković HROK D.O.O.

Rajka Bunjevac CROATIAN CHAMBER OF ARCHITECTS

Belinda Čačić ČAČIĆ & PARTNERS LAW FIRM

lva Crnogorac DIVJAK, TOPIĆ & BAHTIJAREVIĆ

Saša Divjak DIVJAK, TOPIĆ & BAHTIJAREVIĆ

Renata Duka MINISTRY OF JUSTICE

Mirta Dusparić CROATIAN BANK FOR RECONSTRUCTION AND DEVELOPMENT

Bozidar Feldman MATIC, FELDMAN & HERMAN LAW FIRM Mirela Fučkar MINISTRY OF JUSTICE Tomislava Furčić

LAW OFFICE FURCIC Ivan Gjurgjan GJURGJAN & ŠRIBAR RADIĆ I AW FIRM

Marta Glasnovic

Dino Gliha ČAČIĆ & PARTNERS LAW FIRM

Krešimir Golubić GOLMAX D.O.O.

Anja Grbeš MAČEŠIĆ & PARTNERS LTD.

Iva Grgić BARDEK, LISAC, MUŠEC, SKOKO D.O.O. IN COOPERATION WITH CMS REICHROHRWIG HAINZ RECHTSANWÄLTE GMBH

Sonja Herceg CROATIAN BANK FOR RECONSTRUCTION AND DEVELOPMENT

Sandra Hutter CROATIAN ENERGY REGULATORY AGENCY

Branimir Iveković IVEKOVIĆ LAW OFFICE

Tina Jakupak COMMERCIAL COURT

> Vinka Jelavić AGENCY FOR INVESTMENTS AND COMPETITIVENESS

Irina Jelčić HANŽEKOVIĆ & PARTNERS LTD., MEMBER OF LEX MUNDI

Tamara Jelić Kazić ODVJETNIČKO DRUŠTVO BARDEK, LISAC, MUŠEC, SKOKO D.O.O. IN COOPERATION WITH CMS REICH-ROHRWIG HAINZ

Saša Jovičić WOLF THEISS

Ana Junaković LAKTIC & PARTNERS LAW FIRM LTD.

Tena Jurišić ODVJETNIČKO DRUŠTVO GLINSKA & MIŠKOVIĆ D.O.O.

Ančica Kačić CENTRAL CITY ADMINISTRATION OF ZAGREB

Andrijana Kastelan ŽURIĆ I PARTNERI D.O.O.

Mislav Kemec

Filip Kočiš AGENCY FOR INVESTMENTS AND COMPETITIVENESS

Bruno Kokot Iva Kemec Kokot ZAGREB CIVIL LAW NOTARY

Katarina Kokot

Vesna Kadić Komadina CUSTOMS DIRECTORATE OF CROATIA

Dean Kovač AGENCY FOR INVESTMENTS AND COMPETITIVENESS Linda Križić DIVJAK, TOPIĆ & BAHTIJAREVIĆ

Anita Krizmanić MAČEŠIĆ & PARTNERS LTD. Dinko Lauš *LAURA D.O.O.* Sandra Lauš

LAURA D.O.O. Ivan Ljubic CROATIAN CHAMBER OF ARCHITECTS

Marko Lovrić DIVJAK, TOPIĆ & BAHTIJAREVIĆ

Ana Lubura GARK KONZALTING D.O.O. Miran Mačešić

MAČEŠIĆ & PARTNERS LTD. Josip Madirazza

MADIRAZZA & PARTNERS Mihaela Malenica

VIDAN ATTORNEYS-AT-LAW Ivan S. Maleš

ODVJETNIČKO DRUŠTVO GLINSKA & MIŠKOVIĆ D.O.O. Ivana Manovelo

MAČEŠIĆ & PARTNERS LTD. Danko Markovinović STATE GEODETIC

ADMINISTRATION Josip Martinić

WOLF THEISS

lva Masten VIDAN ATTORNEYS-AT-LAW

Tin Matić TIN MATIĆ LAW OFFICE

Danijel Meštrić VARAŽDIN COUNTY

Damir Mikulić THE CITY OF VARAŽDIN

Andrea Mršić *BOŽIĆ AND PARTNERS* 

Zeljana Muslim FINANCIAL AGENCY - HITRO. HR CENTER

Dominik Musulin DIVJAK, TOPIĆ & BAHTIJAREVIĆ

Vladimir Nol EY SAVJETOVANJE D.O.O.

Jelena Orlic WOLF THEISS

Marina Pavić PRALJAK & SVIĆ

Josip Peric BOŽIĆ AND PARTNERS

Igor Periša HIGH COMMERCIAL COURT OF THE REPUBLIC OF CROATIA

Tatjana Pinhak MINISTRY OF JUSTICE

Ivan Pižeta ŠAVORIĆ & PARTNERS Miroslav Plašćar

ŽURIĆ I PARTNERI D.O.O.

Lucija Popov CROATIAN NOTARIES CHAMBER

Marko Praljak PRALJAK & SVIĆ

Branimir Puskarić KORPER & PARTNERI LAW FIRM Hrvoje Radić

GJURGJAN & ŠRIBAR RADIĆ LAW FIRM

Josipa Rebrina *EY SAVJETOVANJE D.O.O.* Tihana Ana Relijic

VIDAN ATTORNÉYS-AT-LAW

Sanja Rodek LEKO I PARTNERI ATTORNEYS-AT-LAW

Boris Šavorić ŠAVORIĆ & PARTNERS

Katarina Savuk ODVJETNIČKO DRUŠTVO GLINSKA & MIŠKOVIĆ D.O.O. ACKNOWLEDGMENTS

Andrej Žmikić DIVJAK, TOPIĆ &

Ivan Zornada

WOLF THEISS

CYPRUS

Anamaria Zuvanic

DEPARTMENT OF

Olga Adamidou

& SONS LLC

SYSTEMS LTD

& CO. LLC

Irene Anastasiou

Irene Anastassiou

Andreas Andreou

Marios Andreou

Chryso Antoniou

Ioanna Apostolidou

TAX DEPARTMENT

Paylos Aristodemou

INFOCREDIT GROUP LTD.

MINISTRY OF INTERIOR

Georgia P. Charalambous

Harry S. Charalambous

Hadiinicolaou Christina

MINISTRY OF FINANCE,

Antonis Christodoulides

Constantinos Christofides

Kypros Chrysostomides DR. K. CHRYSOSTOMIDES

TOWN PLANNING AND

HOUSING DEPARTMENT

DR. K. CHRYSOSTOMIDES

Achilleas Demetriades

LELLOS P. DEMETRIADES

DR. K. CHRYSOSTOMIDES

ALEXANDROS ECONOMOU LLC

Alexandros Economou

Lefteris S. Eleftheriou

CYPRUS INVESTMENT

PROMOTION AGENCY

DEPARTMENT OF LANDS AND SURVEYS

Chryso Dekatris

LAW OFFICE LLC

Eleni Droussioti

& CO. LLC

Elikkos Elia

Chrysostomos Chrysostomou

TAX DEPARTMENT

PWC CYPRUS

KPMG

& CO. LLC

& CO. LLC

Stavros Christofi

Charalambos Charalambous

Katia Argyridou

Anita Boyadjian

PWC CYPRUS

HARNEYS

DELOITTE

KPMG

MINISTRY OF FINANCE,

PWC CYPRUS

CUSTOMS & EXCISE

ANTIS TRIANTAFYLLIDES

ARTEMIS BANK INFORMATION

Achilleas Amvrosiou

MINISTRY OF INTERIOR

DR. K. CHRYSOSTOMIDES

CYPRUS GLOBAL LOGISTICS

ALEXANDROS ECONOMOU LLC

BAHTIJAREVIĆ LAW FIRM

ODVJETNIČKO DRUŠTVO

GLINSKA & MIŠKOVIĆ D.O.O.

241

Slaven Šego ŠEGO LAW OFFICE Zvonimir Sever CROATIAN CHAMBER

OF CIVIL ENGINEERS

ŽURIĆ I PARTNERI D.O.O. Dušanka Šimunović

CROATIAN CHAMBER OF ARCHITECTS

Ana-Marija Skoko BARDEK, LISAC, MUŠEC, SKOKO D.O.O. IN COOPERATION WITH CMS REICHROHRWIG HAINZ RECHTSANWÄLTE GMBH

Valentina Šokec KORPER & PARTNERI LAW FIRM

Alan Soric ALAN SORIC & ALEKSANDRA TOMEKOVIC DUNDA LAW OFFICE

ČAČIĆ & PARTNERS LAW FIRM

ČAČIĆ & PARTNERS LAW FIRM

Morena Šoštarić GJURGJAN & ŠRIBAR RADIĆ LAW FIRM

Irena Šribar Radić GJURGJAN & ŠRIBAR RADIĆ LAW FIRM Marko Stilinović

Jana Štrangarević

Vatroslav Subotic

MINISTRY OF LABOUR

AND PENSION SYSTEM

Goranka Šumonja Laktić

MADIRAZZA & PARTNERS

ODVJETNIČKO DRUŠTVO

GLINSKA & MIŠKOVIĆ D.O.O.

VIDAN ATTORNEYS-AT-LAW

HEP DISTRIBUTION SYSTEM

HIGH COMMERCIAL COURT OF

DIVJAK, TOPIĆ & BAHTIJAREVIĆ

THE REPUBLIC OF CROATIA

MAČEŠIĆ & PARTNERS LTD.

CUSTOMS DIRECTORATE

MINISTRY OF JUSTICE

Ivana Sučević-Sorić

LAKTIC & PARTNERS

LAW FIRM LTD.

PRALJAK & SVIĆ

PRALJAK & SVIĆ

Marin Svić

Tin Težak

Ana Udiljak

Luka Urbac

Hrvoje Vidan

Igor Vidra

Želiko Vrban

OPERATOR I TO

Mario Vukelić

Petar Živković

Jelena Zjacic

OF CROATIA

Bosiljko Zlopaša

MELIN

Elena Frixou ARTEMIS BANK INFORMATION SYSTEMS LTD.

Demetris Georgiades HARNEYS

Elvira Georgiou ANTIS TRIANTAFYLLIDES & SONS LLC

Phedra Gregoriou MINISTRY OF JUSTICE AND PUBLIC ORDER

Michael Grekas *KPMG* 

Marios Hadjigavriel ANTIS TRIANTAFYLLIDES & SONS LLC

Costas Hadjimarcou LEPTOS ESTATES

Andreas Ioannides ELECTRICITY AUTHORITY OF CYPRUS

Elena Ioannides DR. K. CHRYSOSTOMIDES & CO. LLC

Kypros Ioannides HADJIANASTASSIOU, IOANNIDES LLC (DELOITTE LEGAL)

Elefhteria Ioannou MINISTRY OF ENERGY, COMMERCE, INDUSTRY AND TOURISM

Georgios Karrotsakis INSOLVENCY SERVICE, DEPARTMENT OF REGISTRAR OF COMPANIES AND OFFICIAL RECEIVER

Erodotos Kassapis RUSSELL BEDFORD INTERNATIONAL

Christia-Lydia Kastellani DR. K. CHRYSOSTOMIDES & CO. LLC

Maria Katsikidou ALEXANDROS ECONOMOU LLC

Harris Kleanthous *DELOITTE* Christina Kotsapa

ANTIS TRIANTAFYLLIDES & SONS LLC Kyriacos Kouros

MINISTRY OF INTERIOR - TECHNICAL SERVICES

Theodoros Kringou FIRST CYPRUS CREDIT BUREAU

Nicholas Ktenas ANDREAS NEOCLEOUS & CO. LEGAL CONSULTANTS

Andrie Kypridemou INSOLVENCY SERVICE, DEPARTMENT OF REGISTRAR OF COMPANIES AND OFFICIAL RECEIVER

Olga Lambrou-Ioannou MOUAIMIS & MOUAIMIS LLC

Andreas Lelekis CHRYSSES DEMETRIADES & CO. LLC

Margarita Liasi KPMG

Antonis Loizou ANTONIS LOIZOU & ASSOCIATES

Michalis Marcou ELECTRICITY AUTHORITY OF CYPRUS George V. Markides *KPMG* 

Pieris M. Markou DELOITTE

Zoe Mina DELOITTE

Michalis Mouaimis MOUAIMIS & MOUAIMIS LLC

Panayotis Mouaimis MOUAIMIS & MOUAIMIS LLC Demetris Nicolaou

HARNEYS Varnavas Nicolaou

PWC CYPRUS Andry Panteli P.G. ECONOMIDES & CO

LIMITED - MEMBER OF RUSSELL BEDFORD INTERNATIONAL Christos Papamarkides

DELOITTE Andriana Patsalosavvi MINISTRY OF INTERIOR - TECHNICAL

SERVICES Chrysilios Pelekanos PWC CYPRUS

Carolos Petrou PETA CO. LTD.

George Petrou

PETA CO. LTD. Ioanna Petrou

PWC CYPRUS Maria Petsa

CYPRUS STOCK EXCHANGE Haris Satsias LELLOS P. DEMETRIADES

LAW OFFICE LLC Louiza Shiali

PWC CYPRUS Ioanna Siammouti ANTIS TRIANTAFYLLIDES & SONS I I C

Andreas Sokratous MINISTRY OF INTERIOR

Eliza Stasopoulou CYPRUS STOCK EXCHANGE

Athina Stephanou MINISTRY OF FINANCE, TAX DEPARTMENT

Anna Stylianou ARTEMIS BANK INFORMATION SYSTEMS LTD.

Electra Theodorou ALEXANDROS ECONOMOU LLC

Georgia Theodorou PWC CYPRUS

Stelios Triantafyllides ANTIS TRIANTAFYLLIDES & SONS LLC

Vasiliki Triantafyllides ANTIS TRIANTAFYLLIDES & SONS LLC

Tryfonas Tryfonos DEPARTMENT OF REGISTRAR OF COMPANIES AND OFFICIAL RECEIVER

Andrie Tsima MINISTRY OF FINANCE, TAX DEPARTMENT

Alexandros Tsirides COSTAS TSIRIDES & CO. LLC Ekaterina Varfolomeeva

PWC CYPRUS Chrysilios Vassiliou

DELOITTE

Christiana Vassiliou Miliou ANTIS TRIANTAFYLLIDES & SONS LLC

Olga-Maria Zenon ANTIS TRIANTAFYLLIDES & SONS LLC

#### CZECH REPUBLIC

KPMG ČESKÁ REPUBLIKA, S.R.O. Jan Andruško

WHITE & CASE Denisa Assefová

*SCHOENHERR* Lukáš Balada

MUNICIPALITY OF PRAGUE 1, TRADE LICENSING DEPARTMENT

Libor Basl *BAKER & MCKENZIE* Tomáš Běhounek

BNT ATTORNEYS-AT-LAW Rudolf Bicek SCHOENHERR

David Bujgl SQUIRE PATTON BOGGS V.O.S.

ADVOKÁTNÍ KANCELÁŘ Jan Capek

Ivan Chalupa SQUIRE PATTON BOGGS V.O.S. ADVOKÁTNÍ KANCELÁŘ

Peter Chrenko PWC CZECH REPUBLIC

Pavel Cirek ENERGY REGULATOR OFFICE CZECH REPUBLIC Vladimír Čížek

SCHOENHERR

Martin Dančišin GLATZOVÁ & CO. Kamila Daňková

WHITE & CASE

Pavel Dejl KOCIÁN ŠOLC BALAŠTÍK, ADVOKÁTNÍ KANCELÁŘ, S.R.O.

Svatava Dokoupilova CZECH OFFICE FOR SURVEYING, MAPPING AND CADASTRE

Kristýna Domokošová WHITE & CASE

Dagmar Dubecka KOCIÁN ŠOLC BALAŠTÍK, ADVOKÁTNÍ KANCELÁŘ, S.R.O.

Jiří Dvořák *TH ENERGO* Tereza Erénvi

PRK PARTNERS S.R.O. ADVOKÁTNÍ KANCELÁŘ, MEMBER OF LEX MUNDI

Jindřich Fuka GLATZOVÁ & CO.

Michal Hanko BUBNIK, MYSLIL & PARTNERS

Marie Hasíková SCHOENHERR

Tomas Hejny WHITE & CASE

Vít Horáček LEGALITÉ ADVOKÁTNÍ KANCELÁŘ S.R.O.

Ondřej Hromádko MUNICIPALITY OF PRAGUE 1, TRADE LICENSING DEPARTMENT David Ilczyszyn WHITE & CASE Anezka Janouskova MINISTRY OF JUSTICE

Lucie Janouskova CZECH ASSOCIATION OF ENERGY SECTOR EMPLOYERS Aleš Smetanka

GMBH & CO.

Tomas Strelecek

Petra Stunkova

Marek Švehlík

ŠVEHLÍ & MIKULÁŠ

ADVOKÁTI, S.R.O.

Sarka Tlaskova

Daniel Veisada

Jiri Vlastnik

PRK PARTNERS S.R.O.

Aneta Vermachová

Stanislav Votruba

VRÁNA & PARTNERS

Jonathan Weinberg

KOCIÁN ŠOLC BALAŠTÍK,

Elsebeth Aaes-Jørgensen

NORRBOM VINDING, MEMBER OF IUS LABORIS

REVISION KØBENHAVN I/S

Frants Dalgaard-Knudsen

Agnes Cathrine Emdal

MEMBER OF LEX MUNDI

Anne Birgitte Gammeljord

ROVSING & GAMMELJORD

KROMANN REUMERT.

Thomas Hansen

Silan Harmankaya

Anna Amalie Jensen

KROMANN REUMERT

KROMANN REUMERT.

Jacob C. Jørgensen

BRUUN & HJEJLE

LAWYER

Trine Kahr

MEMBER OF LEX MUNDI

lens Steen lensen

MEMBER OF LEX MUNDI

PWC DENMARK

ADVOKÁTNÍ KANCELÁŘ. S.R.O.

PREDISTRIBUCE

Andrea Vrbkova

WHITE & CASE

Tomas Zach

DENMARK

**Bo** Andersen

Peter Bang

Thomas Bang

I FTT I AW FIRM

Jacob Christensen

PLESNER

PLESNER

PLESNER

Navntoft

PLESNER

Luděk Vrána

MINISTRY OF JUSTICE

ADVOKÁTNÍ KANCELÁŘ,

MEMBER OF LEX MUNDI

MINISTRY OF JUSTICE

PRK PARTNERS S R O

ADVOKÁTNÍ KANCELÁŘ,

MEMBER OF LEX MUNDI

NOTARIAL CHAMBER OF THE

CZECH REPUBLIC - NOTÁŘSKÁ KOMORA ČESKÉ REPUBLIKY

VEJMELKA & WÜNSCH, S.R.O.

VEJMELKA & WÜNSCH, S.R.O.

KOCIÁN ŠOLC BALAŠTÍK,

Kristýna Solomonová

ADVOKÁTNÍ KANCELÁŘ, S.R.O.

MUNICIPALITY OF PRAGUE 1.

TRADE LICENSING DEPARTMENT

Pavel Srb WOLF THEISS RECHTSANWÄLTE

Lucie Kačerová KOCIÁN ŠOLC BALAŠTÍK, ADVOKÁTNÍ KANCELÁŘ, S.R.O.

Jan Klas CZECH ASSOCIATION OF ENERGY SECTOR EMPLOYERS

Martina Kneiflová

Eva Koci MINISTRY OF FINANCE

Filip Košťál WOLF THEISS RECHTSANWÄLTE GMBH & CO.

Jan Krampera DVOŘÁK HAGER & PARTNERS

Petr Kucera CRIF - CZECH CREDIT BUREAU AS

Bohumil Kunc NOTARIAL CHAMBER OF THE CZECH REPUBLIC - NOTÁŘSKÁ

KOMORA ČESKÉ REPUBLIKY Petr Kusy

MINISTRY OF FINANCE Lukas Lejcek

BDP-WAKESTONE S.R.O.

Jakub Lichnovský PRK PARTNERS S.R.O. ADVOKÁTNÍ KANCELÁŘ, MEMBER OF LEX MUNDI

Peter Mavsenhölder

Veronika Merjavá

PWC CZECH REPUBLIC

FURO-TREND, S.R.O. - MEMBER

NOTARIAL CHAMBER OF THE

CZECH REPUBLIC - NOTÁŘSKÁ KOMORA ČESKÉ REPUBLIKY

DVOŘÁK HAGER & PARTNERS

DVOŘÁK HAGER & PARTNERS

FINANCNI SPRAVA - GENERAL

FINANCIAL DIRECTORATE

DHL CZECH REPUBLIC

CZECH NATIONAL BANK

Dana Sládečková

Barbora Nedvědová

OF RUSSELL BEDFORD

Veronika Odrobinova

Tomáš Procházka

Štěpán Radkovský

CLIFFORD CHANCE

Michal Rohacek

Jaroslav Schulz

INCZ CZ, S.R.O.

Mike Silin

Petr Smerkl

WHITE & CASE

Tomáš Richter

CZECH NATIONAL BANK

WHITE & CASE

WHITE & CASE

INTERNATIONAL

Radim Neubauer

liří Nekovar

David Musil

BNT ATTORNEYS-AT-LAW

Daniela Machova NOTARIAL CHAMBER OF THE CZECH REPUBLIC - NOTÁŘSKÁ KOMORA ČESKÉ REPUBLIKY Lars Kjaer BECH-BRUUN LAW FIRM Troels Kjersgaard

LETT LAW FIRM

Christian Kjølbye PLESNER

Kamilla Krebs KROMANN REUMERT, MEMBER OF LEX MUNDI

Mikkel Stig Larsen KROMANN REUMERT, MEMBER OF LEX MUNDI

Susanne Schjølin Larsen KROMANN REUMERT, MEMBER OF LEX MUNDI

Lise Lauridsen BECH-BRUUN LAW FIRM

Pelle Lykke Rørbæk ROVSING & GAMMELJORD

Kasper Lykkegaard Sorensen SPEDMAN GLOBAL LOGISTICS AB

Nikolas Meyer-Karlsen KROMANN REUMERT, MEMBER OF LEX MUNDI

Robert Mikelsons NJORD LAW FIRM

Morten Bang Mikkelsen PWC DENMARK

Jesper Mortensen PLESNER

Andreas Nielsen BRUUN & HJEJLE Michael Vilhelm Nielsen

PLESNER

Susanne Norgaard PWC DENMARK

Jim Øksnebjerg ADVOKATPARTNERSELSKABET HORTEN

Carsten Pedersen BECH-BRUUN LAW FIRM

Lars Lindencrone Petersen BECH-BRUUN LAW FIRM

Marianne Philip KROMANN REUMERT, MEMBER OF LEX MUNDI

Sofie Precht Poulse BECH-BRUUN LAW FIRM

Tessa Maria Rosenberg BECH-BRUUN LAW FIRM

Kim Sejberg

Thomas Christian Thune BECH-BRUUN LAW FIRM

#### DJIBOUTI

Banque Centrale De Djibouti

DIRECTION DE L'HABITAT ET DE L'URBANISME

Mohamed Abayazid Houmed CABINET AVOCATS ASSOCIÉS DIIBOUTI ABAYAZID & ABDOURAHMAN

Mohamed Abdi Hassan CABINET ARKIMED

Ahmed Abdourahman Cheik Sadik Ali Imael

CABINET ZK Idriss Assoweh

CABINET ASSOWEH & ASSOCIÉS Houssein Mahamoud Barreh SERVICE DES DOMAINES ET DE LA CONSERVATION FONCIÈRE

Thierno Barry Loubna Bawazir BANK OF AFRICA MER ROUGE

Idriss Bouha *MASSIDA SMART SOLUTIONS* Sofia Curradi

Ali Dini AVOCAT À LA COUR

> Hassan Mohamed Egue DIRECTION LEGISLATION & CONTENTIEUX DE LA DIRECTIONS DES IMPOTS

Félix Emok N'Dolo GROUPE CHD

Fahmi Fouad SELECT Djama Guelleh

ELECTRICITÉ DE DJIBOUTI Mélanie Guerinot

*MÉLANIE GUERINOT* Tolmone A. Haid

GOBAD ARCHITECTS Ramiss Houmed

HLB DJIBOUTI Moustafa Houssein Ali

ELECTRICITÉ DE DJIBOUTI Zeinab Kamil Ali

CABINET ZK Ismael Mahamoud

UNIVERSITÉ DE DJIBOUTI Abdoulrazak Mohamed Ali

CABINET AVOCATS ASSOCIÉS DJIBOUTI ABAYAZID & ABDOURAHMAN

Ibrahim Mohamed Omar CABINET CECA

Abdallah Mohammed Kamil ETUDE MAÎTRE MOHAMMED KAMIL

Idriss Omar BUREAU D'ETUDE TECHNIQUE ET CONSEILS (BETC)

Mahado Omar BUREAU D'ETUDE TECHNIQUE ET CONSEILS (BETC)

Mohamed Robleh Djama CABINET D'AVOCAT ROBLEH

Ayman Said *AVOCAT* Aicha Youssouf Abdi

CABINET CECA

#### DOMINICA

Kertist Augustus WATERFRONT AND ALLIED WORKERS UNION

A.D. Jno Baptiste JNO. BAPTISTE SHIPPING & CUSTOMS BROKERAGE INTERNATIONAL

Rose Anne Charles LAWRENCE ALICK C. CHAMBERS

Jo-Anne Commodore SUPREME COURT REGISTRY

Yakima Cuffy DE FREITAS & DE FREITAS AND JOHNSON Lisa de Freitas

DE FREITAS & DE FREITAS AND JOHNSON Evelina E-M. Baptiste MAGISTRATE COURT Marvlyn Estrado

KPB CHARTERED ACCOUNTANTS

> Rhoda Joseph INVEST DOMINICA AUTHORITY

Glen Khan INDEPENDENT REGULATORY COMMISSION

Noelize Knight Didier HARRIS & HARRIS

Michelle Matthew NATIONAL CO-OPERATIVE CREDIT UNION LIMITED

Bertilia McKenzie DOMINICA ELECTRICITY SERVICES LIMITED (DOMLEC)

Severin McKenzie MCKENZIE ARCHITECTURAL & CONSTRUCTION SERVICES INC.

Richard Peterkin GRANT THORNTON

Eugene G. Royer EUGENE G. ROYER CHARTERED ARCHITECT

Dawn Yearwood YEARWOOD CHAMBERS

#### DOMINICAN REPUBLIC

Rhadys Abreu de Polanco UNION INTERNACIONAL DEL NOTARIADO LATINO

María Teresa Acta HEADRICK RIZIK ALVAREZ & FERNÁNDEZ

Juan Alcalde OMG

Melba Alcántara HEADRICK RIZIK ALVAREZ & FERNÁNDEZ

Merielin Almonte MERIELIN ALMONTE ESTUDIO LEGAL

Patricia Álvarez MEDINA GARRIGÓ ABOGADOS

Ana Alvira Mera AGENCIA DE ADUANAS MERA

Maria Amalia Lorenzo DELOITTE RD, SRL

Tamara Aquino JJ ROCA & ASOCIADOS Flavia Baez de George

CASTILLO Y CASTILLO Jennifer Beauchamps

JIMÉNEZ CRUZ PEÑA

Luis Eduardo Bernard GONZÁLEZ TAPIA ABOGADOS

Gustavo Biaggi BIAGGI & MESSINA

Laura Bobea MEDINA GARRIGÓ ABOGADOS

Marvin Cardoza DIRECCIÓN GENERAL DE IMPUESTOS INTERNOS

Roberto Carvajal Polanco CARVAJAL POLANCO & ASOCIADOS SRL

Andre Ceara DMK LAWYERS SANTO DOMINGO

Milvio Coiscou Castro COISCOU & ASOCIADOS

José Colón EDESUR Ludovino Colón

Pamela Contreras JJ ROCA & ASOCIADOS ACKNOWLEDGMENTS

Carlos Marte

EXTERIOR CM

Vanessa Mateo

Fabiola Medina

Laura Medina

Ligia Melo

JIMÉNEZ CRUZ PEÑA

Melissa Mercedes

Apolinar Muñoz

Natia Núñez

& FFRNÁNDFZ

Indira Ogando

DELOITTE RD. SRL

Pamela Ogando

Ramón Ortega

PW/C

SCHAD CONSULTING

HEADRICK RIZIK ALVAREZ

DIRECCIÓN GENERAL DE

Henry Pastrano Lluberes

AARON SUERO & PEDERSINI

Luisa Ericka Pérez Hernández

Edward Piña Fernández

PWC DOMINICAN REPUBLIC

AARON SUERO & PEDERSINI

Alejandro Miguel Ramírez

COMISIÓN NACIONAL DF

(PRO-COMPETENCIA)

Revnaldo Ramos Morel

JJ ROCA & ASOCIADOS

Naomi Rodríguez HEADRICK RIZIK ALVAREZ

DEFENSA DE LA COMPETENCIA

RAMOS MOREL & ASOCIADOS

BIAGGI & MESSINA

PRIETO CABRERA &

Julio Pinedo

Aimée Prieto

ASOCIADOS

ASOCIADOS

Suzaña

Arturo Ramirez

Savra J. Ramirez

PRIETO CABRERA &

RAMIREZ SUZAÑA

Eduardo Ramos E.

& ASOCIADOS

Jaime Roca

& FERNÁNDEZ

Mariel Romero

Katherine Rosa

Juan Rosario

**FDESUR** 

JIMÉNEZ CRUZ PEÑA

FDFSUR

SUPERINTENDENCIA DE BANCOS

JIMENEZ CRUZ PEÑA

Elisabetta Pedersini

Kaulynam Peralta

Yakaira Pérez

EDEŚUR

FΥ

IMPUESTOS INTERNOS

JJ ROCA & ASOCIADOS

Rodolfo Mesa Chávez

MESA & MESA ABOGADOS

Alcántara

AGENCIA DE COMERCIO

Jesús Geraldo Martínez

II ROCA & ASOCIADOS

SUPERINTENDENCIA DE BANCOS

MEDINA GARRIGÓ ABOGADOS

MEDINA GARRIGÓ ABOGADOS

243

Leandro Corral *GUZMÁN-ARIZA* Rachel Cortes

HEADRICK RIZIK ALVAREZ & FERNÁNDEZ

José Cruz Campillo JIMÉNEZ CRUZ PEÑA

Caleb de la Rosa DYNATEC

Rosa Díaz

Leonardo de la Rosa DYNATEC

JIMÉNEZ CRUZ PEÑA

DICKSON MORALES -

Ruben Edmead

Zenon Felipe

Sarah de León Perelló HEADRICK RIZIK ALVAREZ & FERNÁNDEZ

Rafael Dickson Morales

MARÍTIMA DOMINICANA

MARÍTIMA DOMINICANA

Ingrid Fermín-Terrero

HENRÍOUEZ & HERRERA

María Fernández A. de Pou

PWC DOMINICAN REPUBLIC

Mary Fernández Rodríguez

HEADRICK RIZIK ALVAREZ

HEADRICK RIZIK ALVAREZ

Milagros Figuereo JOB, BÁEZ, SOTO & ASOCIADOS - MEMBER

OF RUSSELL BEDFORD

INTERNATIONAL

Gloria Gasso

Sandra Goico

Víctor Gómez

& FFRNÁNDFZ

SEIBEL DARGAM

HENRÍQUEZ & HERRERA

HEADRICK RIZIK ALVARF7

GONZÁLEZ TAPIA ÁBOGADOS

GONZÁLEZ TAPIA ABOGADOS

Pablo González Tapia

Paula Hernández Mera

María Hernández

David Infante

Luis J. Jiménez

Alejandro Lama

& FFRNÁNDFZ

José M. López

LOPESA

DELOITTE RD, SRL

JIMÉNEZ CRUZ PEÑA

HEADRICK RIZIK ALVAREZ

Paola Mañón Taveras

HENRÍOUEZ & HERRERA

HEADRICK RIZIK ALVAREZ

Fernando Marranzini

SEIBEL DARGAM

& FERNÁNDEZ

FY

OMG

Alejandro Fernández de Castro

SEIBEL DARGAM

RUSSIN, VECCHI &

HEREDIA BONETTI

& FFRNÁNDFZ

Romina Figoli

& FERNÁNDEZ

ABOGADOS | CONSULTORES

Wendy Sánchez TRANSUNION DOMINICAN REPUBLIC

Felicia Santana JJ ROCA & ASOCIADOS

Melissa Silie MEDINA GARRIGÓ ABOGADOS

Manuel Silverio JIMÉNEZ CRUZ PEÑA

Llilda Solano DMK LAWYERS SANTO DOMINGO

Juan Tejeda PWC DOMINICAN REPUBLIC

Laura Troncoso OMG

Richard Troncoso DELOITTE RD, SRL

Robert Valdez SCHAD CONSULTING

Gisselle Valera Florencio JIMÉNEZ CRUZ PEÑA

Vilma Veras Terrero JIMÉNEZ CRUZ PEÑA

Jeannerette Vergez Soto JOB, BÁEZ, SOTO & ASOCIADOS - MEMBER OF RUSSELL BEDFORD INTERNATIONAI

Monica Villafaña RUSSIN, VECCHI & HEREDIA BONETTI

Dilcia Villanueva EDESUR

Chery Zacarías MEDINA GARRIGÓ ABOGADOS

#### **ECUADOR**

Claudio Mesias Agama Chiluisa EMPRESA ELECTRICA DE QUITO Pablo Aquirre

PWC ECUADOR

María Isabel Aillón Pérez, BUSTAMANTE Y PONCE, MEMBER OF LEX MUNDI

Mario Armendáriz DLL LAW OFFICE

Mariella Baquerizo EQUIFAX ECUADOR BURÓ DE INFORMACIÓN CREDITICIA C.A.

Esteban Baquero FERRERE ABOGADOS

Diego Cabezas-Klaere CABEZAS & CABEZAS-KLAERE

Luis Cabezas-Klaere CABEZAS & CABEZAS-KLAERE

Juan José Campaña del Castillo *P&P ABOGADOS* 

David Cornejo PWC ECUADOR

Augusto Curillo EMPRESA ELECTRICA DE QUITO

Juan Carlos Darquea FERRERE ABOGADOS

Fernando Del Pozo Contreras GALLEGOS, VALAREZO & NEIRA

Paola Gachet FERRERE ABOGADOS

Martín Galarza Lanas PUENTE SÁENZ & GALARZA ATTORNEYS-AT-LAW, CIA LTDA

Leopoldo González R. PAZ HOROWITZ ABOGADOS Arturo Griffin Valdivieso PÉREZ, BUSTAMANTE Y PONCE, MEMBER OF LEX MUNDI

Pedro José Hajj Ferri FERRERE ABOGADOS

Rubby Lucero CABEZAS & CABEZAS-KLAERE

Marisol Naranjo Benites SOUTH TRADE & SOLUTIONS ECUADOR

Francisco Javier Naranjo Grijalva FEDLEX

Jessahe Navarrete DLL LAW OFFICE

Luis Nolivos NOLIVOS LAWYERS Wolfgang Oberer SCHRYVER

Letty Ordoñez EMPRESA PÚBLICA DE MOVILIDAD Y OBRAS PÚBLICAS Andrea Pavón VICSAN I OGISTICS SA

Ciro Pazmiño Yánez P&P ABOGADOS

Ciro Pazmiño Zurita P&P ABOGADOS

Rodrigo Martin Pesantes Sáenz

PÉREŽ, BUSTAMANTE Y PONCE, MEMBER OF LEX MUNDI Ramiro Pinto PINTO & GARCÉS ASOC. CÍA I TDA - MEMBER OF RUSSEI I

BEDFORD INTERNATIONAL Patricia Ponce Arteta BUSTAMANTE & BUSTAMANTE

Sandra Reed-Serrano PÉREZ, BUSTAMANTE Y PONCE, MEMBER OF LEX MUNDI

Santiago Reyes DLL LAW OFFICE Leonardo Sempértegui

SEMPÉRTEGUI ONTANEDA Estefanía Sigcha Orrico

DLL LAW OFFICE

FERRERE ABOGADOS Hernan Vela Albuja

ISEFE David Villafuerte

TRADING SOLUTIONS CONSULTORES SA Manuel Zurita MZ SISTEMAS ELECTRICOS Y ELECTRONICOS

### EGYPT, ARAB REP.

CAIRO GOVERNORATE UTILITY DATA CENTER EGYPTIAN HOI DING COMPANY

OF WATER AND WASTE WATER

AND SERVICES Naquib Abadir

NACITA CORPORATION Omar Abd el Salam AL KAMEL LAW OFFICE

Alaa Abd El Wahed

EXPORT & IMPORT CONTROL

Mohamed Abd El-Sadek INTERNATIONAL CENTER FOR LAW, INTELLECTUAL PROPERTY AND ARBITRATION (ICLIPA) Ayman Abdallah AM LAW FIRM

Abdel Latif Abdel Moneam 3A INTERNATIONAL

Mostafa Abdel Rahim HELMY, HAMZA & PARTNERS, MEMBER FIRM OF BAKER & MCKENZIE INTERNATIONAL

Mohamed Abdel-Aziz SOUTH CAIRO ELECTRICITY DISTRIBUTION COMPANY

Doha Abdelfattah AM LAW FIRM

Hanan Abdelgamad Aly ECG ENGINEERING CONSULTANTS GROUP SA

Mostafa Abdel-Rahim HELMY, HAMZA & PARTNERS, MEMBER FIRM OF BAKER & MCKENZIE INTERNATIONAL

Sherine Abdullah EGYPTIAN ELECTRICITY UTILITY AND CONSUMER PROTECTION

Amr Mohamed Abo El Fetouh GENERAL AUTHORITY FOR INVESTMENT GAFI

Ahmed Abou Ali HASSOUNA & ABOU ALI

Gamal A. Abou Ali HASSOUNA & ABOU ALI

Abeer Abu Zeid YOUSSRY SALEH & PARTNERS

Nermine Abulata MINISTRY OF INDUSTRY AND FORFIGN TRADE

Mona Adel Hussein TALAL ABU-GHAZALEH LEGAL (TAG-LEGAL)

Hoda Adel Saleh KARIM ADEL LAW OFFICE

Mohamed Reda Afifi ENGINEERING CONSULTANCIES OFFICE

Mohamed Aggag MINISTRY OF JUSTICE

Karim Ahmed ASMA MARINE GLOBAL LOGISTICS AND FREIGHT FORWARDER

Suzan Saad Ahmed AL-SAAD FOR ENGINEERING DESIGNS

Yulia V. Akinfieva YOUSSRY SALEH & PARTNERS

Ashraf Al Wakeel CENTRAL BANK OF EGYPT

Mahmoud AlFeki

Nadia Ali

CAIRO GOVERNORATE Mamdouh Ali Ahmed

Ashraf Alkafrawy

Mohamed Allam AM LAW FIRM

Serene Almaleh SULTANS LAW

Abd El Wahab Aly Ibrahim ABD EL WAHAB SONS

Mahmoud Alzayat

ALZAYAT LAW FIRM Ahmed Amin

SCOPE Sayed Ammar

AL KAMEL LAW OFFICE

Madonna Azmy MAHER MILAD ISKANDER & CO.

Tarek Badawy SARWAT A. SHAHID LAW FIRM Waleed Badr Hossam Elden Fida

PRIVATE PRACTITIONER

Ehab Ahmed Elsharaby

HORUS AIR AND SEA

KARIM ADEL LAW OFFICE

CENTRAL BANK OF EGYPT

TALAL ABU-GHAZALEH

JOUDY INTERNATIONAL

FOR IMPORT & EXPORT

NOUR AND SELIM, IN

TAMIMI & COMPANY

ASSOCIATION WITH AL

MEMBER OF LEX MUNDI

Mariam Fahmy SHALAKANY LAW OFFICE.

MEMBER OF LEX MUNDI

HASSOUNA & ABOU ALI

EGYPTIAN ELECTRICITY

HOLDING COMPANY

Mennatullah Hamdy

AND FOREIGN TRADE

MINISTRY OF JUSTICE

Mohamed Hashish

SOLIMAN, HASHISH

DLA MATOUK BASSIOUNY

SHALAKANY LAW OFFICE,

MEMBER OF LEX MUNDI

(PART OF DLA PIPER GROUP)

HELMY, HAMZA & PARTNERS,

Mostafa Helmy IBRACHY LEGAL CONSULTANCY

HELMY, HAMZA & PARTNERS,

MEMBER FIRM OF BAKER &

MCKENZIE INTERNATIONAL

Mohamed Hisham Hassan

MINISTRY OF INVESTMENT

EGYPTIAN GLOBAL LOGISTICS

GRANT THORNTON I I P

MEMBER FIRM OF BAKER &

MCKENZIE INTERNATIONAL

AL KAMEL LAW OFFICE

FACULTY OF ECONOMICS

AND POLITICAL SCIENCE,

CAIRO UNIVERSITY

AND PARTNERS

Hassan Hassaan

Dina Hassan

Mohab Hassan

Tarek Hassib

Omneia Helmv

Taher Helmy

Hossam Hilal

Badawi Hozaien

Havtham Hussein

HOZAIEN LAW OFFICE

Hany Hanna

MINISTRY OF INDUSTRY

LEGAL (TAG-LEGAL)

IBRACHY LEGAL CONSULTANCY

IBRACHY LEGAL CONSULTANCY

Ashraf Elibrachy

Mostafa Elshafei

Essam Elshazly

TRANSPORT

Karim Fmam

Mohsen Emam

Shahdan Essam

Haitham Essmat

Ahmed Ezzat

Salma Ezzat SHALAKANY LAW OFFICE,

Hazem Fathi

Shereen Fouad

PWC EGYPT

Alaa Elkadrv

EASTMED SHIPPING GROUP Shaban Baker

CENTRAL BANK OF EGYPT Khaled Balbaa

KPMG HAZEM HASSAN Wagih Barakat

AAW CONSULTING ENGINEERS Salma Basset

ALEXANDRIA PORT AUTHORITY,

MINISTRY OF TRANSPORTATION

EL SAID DARWISH & PARTNERS

NOUR AND SELIM, IN ASSOCIATION WITH AL TAMIMI & COMPANY Alah Bassyouni

Joseph Sami Boutros

Helena Constantine

Mohamed Darwish

Menna El Abdeeny

MINISTRY OF INDUSTRY

AND FOREIGN TRADE

Abdallah El Adly

Yehia H. El Bably

Assem El Hawy

EL BABLY LAW FIRM

NOUR AND SELIM, IN ASSOCIATION WITH AL

TAMIMI & COMPANY

THE EGYPTIAN CREDIT

BUREAU I-SCORE

Medhat El Kaddy

Hassan El Maraashlv

Mohamed Fl Rafie

ALLIANCE LAW FIRM

Ibrahim El Salamoni

Ramy FI Saved Fawzy

GENERAL AUTHORITY

Yasmine El Shahed

Aly El Shalakany

Emad El Shalakany

FOR INVESTMENT GAFI

SHALAKANY LAW OFFICE,

SARWAT A. SHAHID LAW FIRM

SARWAT A SHAHID LAW FIRM

MEMBER OF LEX MUNDI

MEMBER OF LEX MUNDI

MEMBER OF LEX MUNDI

Khaled El Shalakany

Sherry El Shalakany

Khaled Fl Sharkawy

Mohamed El Sherbini

Passant FI Tabei

PWC EGYPT

MEMBER OF LEX MUNDI

MEMBER OF LEX MUNDI

HEGAZI LAW

KADMAR

Mohamed Refaat El Houshi

AAW CONSULTING ENGINEERS

PWC EGYPT

MAHER MILAD

ISKANDER & CO.

AL ALAMEYA COMPANY

Mansour Boriek

Oscar Torres

Laura Urrutia

Urrutia

FΥ

GARCÍA & BODÁN

Mauricio Antonio Urrutia

SUPERINTENDENCIA DEL

SISTEMA FINANCIERO

GARCÍA & BODÁN

Julio C. Vargas Solano

Karla Elizabeth Zelaya

SISTEMA FINANCIERO

SEGESA (SOCIEDAD

DE ELECTRICIDAD DE

Elisabeth Ajamen

BEAC SIÈGE

Rui Andrade

& ASSOCIADOS

& ASSOCIADOS

L&S ABOGADOS

SOLEGE

Nchama

DE BATA

BEAC SIÈGE

Soraia Lacerda

1&S ABOGADOS

& ASSOCIADOS

Jose Mbara

Maria Araujo

GUINFA ECUATORIAL)

VDA - VIEIRA DE ALMEIDA

VDA - VIEIRA DE ALMEIDA

Irene Balaguer Delgado

Francisco Campos Braz

Angel-Francisco Ela Ngomo

JUZGADO DE INSTRUCCION

Marta López-Pena González

VDA - VIEIRA DE ALMEIDA

PWC EOUATORIAL GUINEA

OFICINA DE ESTUDIOS - ATEG

Paulino Mbo Obama

Ponciano Mbomio Nvo

GABINETE JURIDICO DE

MINISTERIO DE MINAS,

INDUSTRIA Y ENERGIA

K5 FREEPORT OIL CENTRE

Honorio Ndong Obama

PWC FOLIATORIAL GUINEA

Diosdado Nchama

José Emilio Ndong

ATTORNEY-AT-LAW

MIRANDA ALLIANCE

Zenika Sanogho

L&S ABOGADOS

Sergio Abeso Tomo

Antonio Ondo Obiang

ARAB CONTRACTORS CO.

PWC EQUATORIAL GUINEA

Raquel Teresa Serón Calvo

GABINETE Y AGENCIA T&E

ABUY ASESORES

Nanda Nzambi

Edna Oliveira

Mangue

Frida Ndong

PONCIANO MBOMIO NVO

Philippe Fouda Fouda

MIRANDA ALLIANCE

João Maver Moreira

Rodríguez SUPERINTENDENCIA DEL

**EOUATORIAL GUINEA** 

Nada Hussein SHALAKANY LAW OFFICE, MEMBER OF LEX MUNDI

Muhammad Hussein Sabaa FACHHOCHSCHULE SÜDWESTFALEN

Abdel Hamid Ibrahim EGYPTIAN FINANCIAL SUPERVISORY AUTHORITY

Badawy Ibrahim MINISTRY OF FINANCE

Mona Ibrahim UTI

Mehiar Joulji SARWAT A. SHAHID LAW FIRM

Saif Allah Kadry SOLIMAN, HASHISH AND PARTNERS

Mohamed Kafafi THE EGYPTIAN CREDIT BUREAU I-SCORE

Omar Sherif Kamal El Din SHALAKANY LAW OFFICE, MEMBER OF LEX MUNDI

Khaled Sherif Kamal El Dine SHALAKANY LAW OFFICE, MEMBER OF LEX MUNDI

Mohamed Kamel AL KAMEL LAW OFFICE

Mohamed Kandel AL KAMEL LAW OFFICE

Ahmed Khairi MINISTRY OF JUSTICE

Mohanad Khaled

Taha Khaled BDO KHALED & CO.

Ahmed Khaleel

Mohamed Khodeir GENERAL AUTHORITY FOR INVESTMENT GAFI

Ashraf Maamoun Farag BOSCH CENTER

Gomaa M. Madny MINISTRY OF TRADE AND INDUSTRY

Ibrahim Maher DLA MATOUK BASSIOUNY (PART OF DLA PIPER GROUP)

Ahmed Maher Badr Afifi MINISTRY OF JUSTICE

Lamia Mahgoub PWC EGYPT

Yaser Gamaluddin Mahmoud Hamam THE EGYPTIAN LAW FIRM

Magdy Makky CUSTOMS ADMINISTRATION

Mustafa Makram BDO KHALED & CO.

Abouelela Mohamed ORIENTAL WEAVERS

Ahmed Mohamed MINISTRY OF INDUSTRY AND FORFIGN TRADE

Yasmin Mohamed Mahran TALAL ABU-GHAZALEH LEGAL (TAG-LEGAL)

Ola Mohammed Hassan TALAL ABU-GHAZALEH LEGAL (TAG-LEGAL)

Eman Mohey HASSOUNA & ABOU ALI

Alia Monieb IBRACHY LEGAL CONSULTANCY Mohamed Ahmed Salah El Din Mostafa El Sayed MINISTRY OF IUSTICE

Marina Mouris IBRACHY & DERMARKAR LAW FIRM

Mostafa Nagi TANTA ECONOMIC COURT OF APPEAL

Mariam Negm AM LAW FIRM

Shimaa Omar READYMADE GARMENTS EXPORT COUNCIL

Ryham Ragab RAGAB LAW FIRM

Tamer Ragy RAGY & PARTNERS LAW FIRM

Said Ramadan Arafa EGYPTIAN FINANCIAL SUPERVISORY AUTHORITY

Hoda Sabry ALEXANDRIA PORT AUTHORITY, MINISTRY OF TRANSPORTATION

Nouv Salama AL KAMEL LAW OFFICE

Maaly Salim MINISTRY OF TRADE AND INDUSTRY

Zeinab Samir AL KAMEL LAW OFFICE

Mohamed Serry SERRY LAW OFFICE

Khalil Shaat MUNICIPALITY OF GREATER CAIRO

Doaa M. Shabaan INTERNATIONAL CENTER FOR LAW, INTELLECTUAL PROPERTY AND ARBITRATION (ICLIPA)

Mohammad Shamroukh MINISTRY OF JUSTICE

Sharif Shihata SHALAKANY LAW OFFICE, MEMBER OF LEX MUNDI

Mohamed Fakhry Shousha EGYPTIAN FINANCIAL SUPERVISORY AUTHORITY

Shaimaa Solaiman CHALLENGE LAW FIRM

Frédéric Soliman SOLIMAN, HASHISH AND PARTNERS

Mamdouh Taha GENERAL ORGANIZATION OF EXPORT & IMPORT CONTROL

Randa Tharwat NACITA CORPORATION

Nariman Wagdy YOUSSRY SALEH & PARTNERS

Sara Wagdy NACITA CORPORATION

Mona Wahba Aly El Din GENERAL AUTHORITY FOR INVESTMENT GAFI

Haidy Waheed AM LAW FIRM

Amr Youssef IBRACHY LEGAL CONSULTANCY

Mohamed Youssef INTERNATIONAL COMPANY FOR YARN

Darah Zakaria SHARKAWY & SARHAN LAW FIRM Mona Zobaa GENERAL AUTHORITY FOR INVESTMENT GAFI

#### EL SALVADOR

LEÓN SOL ARQUITECTOS Francisco Armando Arias

Rivera ARIAS LAW

Mauricio Bernal AES EL SALVADOR

Abraham Bichara AES EL SALVADOR

Rafael Burgos ARIAS LAW

Alexander Cader PWC EL SALVADOR

Claudia Castellanos LA OFICINA DE PLANIFICACIÓN DEL ÁREA METROPOLITANA DE SAN SALVADOR (OPAMSS)

Carlos Roberto Alfaro Castillo AGUILAR CASTILLO LOVE

Christian Castro AES EL SALVADOR

Armando Chacon LEXINCORP

Walter Chávez GOLD SERVICE

Eduardo Iván Colocho Catota INNOVATIONS & INTEGRATED SOLUTIONS, SA DE CV

Luis Alfredo Cornejo Martínez CORNEJO & UMAÑA, LTDA DE CV - MEMBER OF RUSSELL BEDFORD INTERNATIONAL

Celina Cruz LA OFICINA DE PLANIFICACIÓN DEL ÁREA METROPOLITANA DE SAN SALVADOR (OPAMSS)

Porfirio Díaz Fuentes DLM, ABOGADOS, NOTARIOS & CONSULTORES

David Ernesto Claros Flores GARCÍA & BODÁN

Enrique Escobar

Guillermo Escobar

Roberta Gallardo de Cromeyer ARIAS LAW

Edwin Gálvez AES EL SALVADOR

Gabriela García SUPERINTENDENCIA DEL SISTEMA FINANCIERO

Raúl González CONSEJO NACIONAL DE ENERGÍA (CNE)

Yudy Guerrero GOLD SERVICE

Gerardo Guidos

Guillermo Guidos EXPERTIS

Antonio Guirola Moze LEXINCORP

Luis Roberto Hernández Arita HERNÁNDEZ ARITA INGENIEROS Beniamín Valdez Iraheta

Hexiell Jarquin DLM, ABOGADOS, NOTARIOS & CONSULTORES Ligia Maria Lazo Ventura LAZO ARQUITECTOS ASOCIADOS

Thelma Dinora Lizama de Osorio SUPERINTENDENCIA DEL

SISTEMA FINANCIERO Mario Lozano ARIAS I AW

Lorena Madrid AGUILAR CASTILLO LOVE

Guillermo Massana ATCASAL ASOCIACIÓN DE TRANSPORTISTAS DE CARGA DE FI SAIVADOR

Astrud María Meléndez de Chávez ASOCIACIÓN PROTECTORA DE CRÉDITOS DE EL SALVADOR (PROCREDITO)

Antonio R. Méndez-Llort ROMERO PINEDA & ASOCIADOS, MEMBER OF LEX MUNDI

Raúl Alberto García Mirón BUFETE GARCÍA MIRÓN & CÍA

Miriam Eleana Mixco Reyna GOLD SERVICE

ALL WORLD CARGO, SA DE CV

Moises Orlando Pacas M. ATCASAL ASOCIACIÓN

CARGA DE EL SALVADOR

DE TRANSPORTISTAS DE

RESTAURO ELETTRICITÀ

Mónica Pineda Machuca

Ana Patricia Portillo Reyes

Carlos Roberto Rodríguez

CONSORTIUM CENTRO

AMÉRICA ABOGADOS

Otto Rodríguez Salazar

Mario Enrigue Sáenz

SÁENZ & ASOCIADOS

CONSORTIUM CENTRO

AMÉRICA ABOGADOS

GARCÍA & BODÁN

GEMMA LOGISTICS

LATAMLEX - GUANDIQUE

SEGOVIA QUINTANILLA

Geraldine Palma

Carlos Pastrana

È COSTRUZIONI

AEŠ EL SALVADOR

ΡΑCΗΕCΟ COTO

Adriana Portillo

I FXINCORP

Emilio Rivera

Rene Rodas

Jaime Salinas

Oscar Samour

Ernesto Sánchez

Alonso V. Saravia

DE INGENIEROS Y

BENJAMÍN VALDEZ

& ASOCIADOS

ARQUITECTOS (ASIA)

ASOCIACIÓN SALVADOREÑA

ARIAS LAW

Luis Tevez

PWC EL SALVADOR

Sergio Perez

AES EL SALVADOR

Ricardo Molina

Fernando Montano

NOVITAS

ARIAS LAW

Jose Navas

Boulbaba Zitouni Ben Yahia GUINEA SERVICES PROVIDERS SI

# FRITRFA

Senai Andemariam BERHANE GILA-MICHAEL I AW FIRM

BERHANE GILA-MICHAEL I AW FIRM

#### **FSTONIA**

Juulika Aavik Advokaadibüroo SORAINEN AS

Oliver Ämarik ADVOKAADIBÜROO SORAINEN AS

BNT ATTORNEYS-AT-LAW ADVOKAADIBÜROO OÜ

Nikita Divissenko GRUNTE SUTKIENE

Ülleke Ferik ESTONIAN LAND BOARD

Kelli Filart ADVOKAADIBÜROO SORAINEN AS

Carri Ginter ADVOKAADIBÜROO

Janek Hamidžanov

Andres Juss ESTONIAN LAND BOARD

Sander Kärson VARUL MEMBER OF TARK GRUNTE SUTKIENE

FREIGHT FORWARDING ASSOCIATION

HOUGH, HUTT & PARTNERS OÜ

PWC ESTONIA

HOUGH, HUTT & PARTNERS OÜ

ESTONIAN SUPREME COURT

SORAINEN AS

DELOITTE ADVISORY AS

METAPRINT LTD.

PWC ESTONIA

LEGAL ADVISERS

MINISTRY OF JUSTICE

Karin Madisson Advokaadibüroo SORAINEN AS

Ants Mailend

Berhane Gila Michael

Angela Agur NJÖRD LÄW FIRM

Aet Bergmann

VARUL MEMBER OF TARK

SORAINEN AS

METAPRINT LTD.

Katre Kasepold ESTONIAN LOGISTICS AND

Jevgeni Kazutkin

Kätlin Klaos

Edward Kostjuk

Villu Kõve

Tanja Kriisa PWC ESTONIA

Paul Künnap ADVOKAADİBÜROO

Tanel Küün LAW OFFICE TARK

Gaily Kuusik

Martti Lemendik

Hannes Lentsius

Kerstin Linnart ALIANCE OF INDEPENDENT

Berit Loog

ADVOKAADIBÜROO SORAINEN AS Kaps Meelis

ELEKTRILEVI OÜ

Margus Mugu

COBALT LEGAL

ELLEX RAIDLA

FLIFX RAIDLA

Olavi Ottenson

Kaitti Persidski

OF NOTARIES

FILEX RAIDIA

Tõnu Roosve

**Finar** Rosin

Kertu Ruus

SORAINEN AS

Katrin Saran

SORAINEN AS

SORAINEN AS

COBALT LEGAL

Lisette Suik

Aivar Taro

Triin Toom

SORAINEN AS

Neve Uudelt

Kai Vainola

SORAINEN AS

Ingmar Vali

Paul Varul

Peeter Viirsalu

**FTHIOPIA** 

LAW OFFICE

Million Alemu

LEGAL PRACTITIONER

Girma Alemu Mengesha

ASSEFA & ASSOCIATES

ASSEFA & ASSOCIATES

FIKADU ASFAW AND

ASSOCIATES LAW OFFICE

AND CONSULTANT

Assefa Ali Beshir

Fikadu Asfaw

GRUNTE SUTKIENE

Veikko Toomere

LEGAL ADVISERS

ADVOKAADIBÜROO

CENTRE OF REGISTERS &

INFORMATION SYSTEMS

VARUL MEMBER OF TARK GRUNTE SUTKIENE

VARUL MEMBER OF TARK

Dagnachew Tesfaye Abetew DAGNACHEW TESFAYE AND MAHLET MESGANAW

NJORD LAW FIRM

ALIANCE OF INDEPENDENT

Häli Sokk

ELEKTRILEVI OÜ

KPMG BALTICS OÜ

ADVOKAADIBÜROO

NJORD LAW FIRM

ADVOKAADIBÜROO

ADVOKAADIBÜROO

Advokaadibüroo

Arne Ots

CREDITINFO EESTI AS

Sandra-Kristin Noot

ADVOKAADIBÜROO OÜ

ADVOKAADIBÜROO OÜ

DELOITTE ADVISORY AS

Martin-Johannes Raude

ADVOKAADIBÜROO OÜ

ESTONIAN CHAMBER

Veiko Meos

Henok Assefa PRECISE CONSULT

Sisay Asres

FIK TRADING PLC

Yodit Assefa THE MOTOR & ENGINEERING COMPANY

> Ato Awoke Asfaw AWOKE ASFAW AUTHORIZED ACCOUNTING

Asrat Bekele ASGB CONSULTING

Fekadu Bekele ETHIOPIA REVENUES AND CUSTOMS AUTHORITY (ERCA) Semere Wolde Bonger

NATIONAL BANK OF ETHIOPIA Hailu Burayu

LAWYER Kumlachew Dagne

Abinet Damtachew CONSTRUCTION PROXY

Wondowosen Degefa ETHIOPIA REVENUES AND CUSTOMS AUTHORITY (ERCA)

Teklay Gebrehiwot ZFNIŤH

Simon Getachew Kassaye PWC

Berhane Ghebray BERHANE GHEBRAY & ASSOCIATES

Solomon Gizaw HST CONSULTING

Yodit Gurii FIKADU ÁSFAW AND ASSOCIATES LAW OFFICE

Deborah Haddis Berhanu MESEIN TAFESSE AND ASSOCIATES LAW OFFICE

Getu Jemaneh DELOITTE CONSULTING PVT. LTD. CO.

Apollo Karumba PWC

Belay Ketema BELAY KETEMA LAW OFFICE

Tamrat Kidanemariam Domenico TAMRAT KIDANEMARIAM DOMENICO LAW OFFICE

Tadesse Kiros TADESSE KIROS LAW OFFICE

Mehrteab Leul MEHRTEAB LEUL & ASSOCIATES

Yenehun Mamo YENEHUN BIRLIE LAW OFFICE

Mahlet Mesganaw Getu DAGNACHEW TESFAYE

AND MAHLET MESGANAW I AW OFFICE Mekdes Mezgebu MESFIN TAFESSE AND

ASSOCIATES I AW OFFICE Nuredin Mohammed

Belayneh Molla Adgeh MB CONSULTING PRIVATE LIMITED COMPANY

Titus Mukora PWC KENYA

Mekonnen Muluneh Shiferaw PWC

MUNRO LEYS Jone Cavubati FIJI EXPORT COUNCIL

Habte Petros YICHALAL TRANSIT SERVICE AND EREIGHT FORWARDING PLC

Rhea Chand

MUNRO LEYS

Visvanath Das

& SOLICITORS

Dilip Jamnadas

Jerome Kado

Viren Kapadia

SHERANI & CO.

MINISTRY OF LOCAL GOVERNMENT

Mohammed Afzal Khan

KHAN & CO BARRISTERS

CROMPTONS SOLICITORS

Azam Khan

& SOLICITORS

Emily King MUNRO LEYS

Peter lan Knight

Krishnool Krishno

FIII REVENITE AND

Madhulesh Lakhan

Hemendra Nagin

SHERANI & CO

Supreena Naidu

ORTON ARCHITECTS

APIEGAL

Ion Orton

Armish Pal

Pradeep Patel

Mohnish Prasad

FIJI REVENUE AND

Varunendra Prasad

VP LAWYERS

SHFRANI & CO.

Janet Raman

MUNRO LEYS

Shelvin Singh

Narotam Solanki

Eparama Tawake

Manne Airaksinen

Ana Tuiketei

AP LEGAL

FINLAND

Timo Airisto

WHITE & CASE

Petri Avikainen

WHITE & CASE

Hillevi Ekstrom

Maria Eskola

PWC FINLAND

OY NIKLASHIPPING LTD.

PWC FUI

SHELVIN SINGH LAWYERS

FIJI ELECTRICITY AUTHORITY

ROSCHIER ATTORNEYS LTD.

Mele Rakai

CUSTOMS AUTHORITY

AP LEGAL

RDO

CUSTOMS AUTHORITY

WILLIAMS & GOSLING LTD.

PWC FIII

Isireli Fa

FIJI REVENUE AND

Sangeeta Chand

MINISTRY OF JUSTICE

William Wylie Clarke

HOWARDS LAWYERS

CUSTOMS AUTHORITY

THE FIJI LAW SOCIETY / FA

JAMNADAS AND ASSOCIATES

& COMPANY BARRISTERS

Niaussie Seid ETHIOPIA REVENILIES AND CUSTOMS AUTHORITY (ERCA)

Meklit Seifu DELNESSAHOU TADESSE - COUNSELOR AND ATTORNEY-AT-LAW

Biruh Setargew PWC

Kebede Shai ETHIOPIA REVENUES AND CUSTOMS AUTHORITY (ERCA)

Kidist Sheferaw MESFIN TAFESSE AND ASSOCIATES I AW OFFICE

Getu Shiferaw MEHRTEAB LEUL & ASSOCIATES

Mekdes Shiferaw GREEN INTERNATIONAL

LOGISTIC SERVICES Ameha Sime AMEHA SIME B.C.

Delnessahou Tadesse

Fasil Tadesse

FLK TRADING PLC

MESFIN TAFESSE AND

ASSOCIATES LAW OFFICE

Solomon Demissie Tegegn

MEHRTEAB LEUL & ASSOCIATES

Mesfin Tafesse

Dereie Taffese

CONSULTANCY

Michael Tekie

GAIM YIBRAH

GIZE PLC

PWC

LAWYER

NET ENGINEERING

Gaim Yibrah Tesema

Gizeshwork Tessema

Wossenyeleh Tigu

Osborne Wanvoike

Getahun Worku

Haileyesus Worku

Mekidem Yehives

Sintavehu Zeleke

FUI

PWC FIJI

KPMĠ

Lisa Apted

FEDERAL HIGH COURT

WAF NATIONAL OFFICE

Eddielin Almonte

Nicholas Barnes

MESEIN TAFESSE AND

ASSOCIATES LAW OFFICE

Sevoum Yohannes Tesfav

ADDIS ABABA UNIVERSITY

WOYN CHEMICALS PLC

MESEIN TAFESSE AND

ASSOCIATES LAW OFFICE

Sevoum Yonhannes Tesfy

ADDIS ABABA UNIVERSITY

DELNESSAHOU TADESSE - COUNSELOR

AND ATTORNEY-AT-LAW

Oona Fromholdt CASTRÉN & SNELLMAN ATTORNEYS LTD.

Esa Halmari HEDMAN PARTNERS

Johanna Haltia-Tapio HANNES SNELLMAN ATTORNEYS LTD.

Joni Hatanmaa HEDMAN PARTNERS

Seppo Havia DITTMAR & INDRENIUS

Henrietta Hindström ROSCHIER ATTORNEYS LTD.

Harri Hirvonen PWC FINLAND

Lauri Jääskeläinen MINISTRY OF THE ENVIRONMENT

Pekka Jaatinen CASTRÉN & SNELLMAN ATTORNEYS LTD.

Johanna Jarvinen

Sarianna Järviö WHITE & CASE

Juuso Jokela SUOMEN ASIAKASTIETO OY

Mika Karppinen HANNES SNELLMAN ATTORNEYS LTD.

Milla Kokko-Lehtinen PWC FINLAND

Sini Laajala HEDMAN PARTNERS

Kaisa Lamppu PWC FINLAND

Anna-Ilona Lehtonen ROSCHIER ATTORNEYS LTD.

Jan Lilius HANNES SNELLMAN ATTORNEYS LTD.

Johanna Lilja ROSCHIER ATTORNEYS LTD.

Jaakko Maijala RUSSELL BEDFORD INTERNATIONAI

Olli Mäkelä HANNES SNELLMAN ATTORNEYS LTD.

Kimmo Mettälä KROGERUS ATTORNEYS LTD. Linda Miettinen

EVERSHEDS ATTORNEYS LTD. Mia Mokkila

ROSCHIER ATTORNEYS LTD.

Marta Monteiro HANNES SNELLMAN ATTORNEYS LTD.

Eeva-Leena Niemelä ROSCHIER ATTORNEYS LTD.

Janne Nurminen ROSCHIER ATTORNEYS LTD.

Emma Nyyssölä ASIANAJOTOIMISTO WHITE & CASE OY

Jani Pitkänen EVERSHEDS ATTORNEYS LTD. Arttur Puoskari

WHITE & CASE

Mikko Rajala BIRD & BIRD ATTORNEYS LTD.

Vuokko Rajamäki ROSCHIER ATTORNEYS LTD. Krista Rekola WHITE & CASE Ingrid Remmelgas

ROSCHIER ATTORNEYS LTD. Peter Salovaara

EVERSHEDS ATTORNEYS LTD. Petri Seppälä

PWC FINLAND Nikolas Sjöberg KROGERUS ATTORNEYS LTD.

Aatos Solhagen *ASIANAJOTOIMISTO* 

WHITE & CASE OY Dina Stolt ROSCHIER ATTORNEYS LTD.

Petri Taivalkoski ROSCHIER ATTORNEYS LTD. Jenni Teurokoski

HEDMAN PARTNERS

EVERSHEDS ATTORNEYS LTD. Seija Vartiainen PWC FINLAND

Marko Vuori KROGERUS ATTORNEYS LTD. Gunnar Westerlund ROSCHIER ATTORNEYS I TD.

# FRANCE

EAU DE PARIS

MAIRIE DE PARIS Claire Adenis-Lamarre

MILLER ROSENFALCK LLP Nadhia Ameziane

DENTONS Yves Ardaillou

BERSAY ASSOCIES Vincent Audoir

ALLEZ & ASSOCIÉS Julien Bellapianta

ATS INTERNATIONAL Hervé Beloeuvre

FIDUCIAIRE BELOEUVRE ET ASSOCIÉS

Stéphane Bénézant SCP GRANRUT AVOCATS

Florence Bequet-Abdou PWC SOCIÉTÉ D'AVOCATS Pierre Binon

BANQUE DE FRANCE

ANDREW BOOTH ARCHITECT Isabelle-Victoria Carbuccia IVCH PARIS

Frédéric Cauvin PWC SOCIÉTÉ D'AVOCATS

Stéphanie Chatelon TAJ, MEMBER OF DELOITTE TOUCHE TOHMATSU LIMITED

Chloé Chiapusso-Ello SCP GRANRUT AVOCATS Jean-Pierre Clavel

SCP JEAN-PIERRE CLAVEL Stephan de Groër

JEANTET AARPI Jean-Paul Decorps

ETUDE MAÎTRE JEAN-PAUL DECORPS

Antoine Delacarte GUILLEMIN FLICHY AARPI Djaffer Doulache CABINET RCA Segolene Dufetel MAYER BROWN INTERNATIONAL LLP

Jean-Marc Dufour FRANCE ECOMMERCE INTERNATIONAL

Odile Dupeyré SOLVEIG AVOCATS Philippe Durand

PWC SOCIÉTÉ D'AVOCATS Thomas Ehrecke

Benoit Fauvelet BANQUE DE FRANCE

Ingrid Fauvelière JEANTET AARPI

Ivan Féron PWC SOCIÉTÉ D'AVOCATS

Louis Feuillee WHITE & CASE

Nataline Fleury

ASHURST LLP Lionel Galliez CONSEIL SUPÉRIEUR DU NOTARIAT (PARIS)

Nassim Ghalimi VEIL JOURDE

Régine Goury MAYER BROWN

INTERNATIONAL LLP Francois Grenier

Kevin Grossmann CABINET GROSSMANN

Karl Hepp de Sevelinges

Marc Jobert JOBERT & ASSOCIÉS

Ruben Koslar IFANTET AARPI

Paul Lafuste

Daniel Arthur Laprès AVOCAT À LA COUR D'APPEL DE PARIS

Annie Le Berre PWC SOCIÉTÉ D'AVOCATS Alann Le Guillou

WHITE & CASE

Olivier Lopez COHEN & GRESSER, AARPI

Elsa Lourdeau MAYER BROWN INTERNATIONAL LLP

Alexandre Majbruch DENTONS

Wladimir Mangel MAYER BROWN INTERNATIONAL LLP

Frederic Mercier MATHEZ TRANSPORTS INTERNATIONAUX SA

Orane Mikolajayk

Nathalie Morel MAYER BROWN INTERNATIONAL LLP

Nathalie Nègre-Eveillard WHITE & CASE

Michel Nisse PWC SOCIÉTÉ D'AVOCATS

Catherine Ottaway HOCHE SOCIÉTÉ D'AVOCATS Sabine Paul

MILLER ROSENFALCK LLP

Arnaud Pédron TAJ SOCIÉTÉ D'AVOCATS Arnaud Pelpel 247

ACKNOWLEDGMENTS

Sylvain Diangatebe Malongo

ŚOCIÉTÉ D'EŇERGIE ET

Anaïs Edzang Pouzere PRICEWATERHOUSECOOPERS

TAX & LEGAL SA

Gilbert Erangah

Augustin Fang

BEAC SIÈGE

Gagan Gupta

Désiré Lasseghe

Kevin Lebreton

CNSS

D'EAU DU GABON (SEEG)

ETUDE MAÎTRE ERANGAH

CABINET AUGUSTIN FANG

Philippe Fouda Fouda

OLAM INTERNATIONAL

ACTION RAPIDE TRANSIT

Athanase Ndoye Loury

CONSERVATION DE LA

DES HYPOTHÈOUES

Louis Pascal Mbighi

Gaetan Mboza

Davy Mendoume

Yannick Mokanda

Claude Mombo

Thierry Ngomo

Lubin Ntoutoume

Jean Serge Ogoula

CELLULE E-TAXES

Laurent Pommera

TAX & LEGAL SA

TAX & LEGAL SA

Fabien Tannhof

H. Tchiffambeu

TAX & LEGAL SA

GAMBIA, THE

Malick Bah

AGENCY

Laetitia Yuinang OLAM INTERNATIONAL

NATIONAL ENVIRONMENT

Abdul Aziz Bensouda

AMIE BENSOUDA & CO.

AMIE BENSOUDA & CO.

Amie N.D. Bensouda

Odzangbateh Dake

Ida Denise Drameh

IDA D. DRAMEH & ASSOCIATES

PWC ĞHANA

Ines Vaz

Anne Rodot

ET MEZHER

Haymard Moutsinga

AVOCAT À LA COUR

PROPRIETÉ FONCIÈRE ET

MINISTÈRE DE L'ÉCONOMIE

3M-PARTNERS & CONSEILS

MIŃISTÈRE DE L'ECONOMIE

MINISTÈRE DE L'ECONOMIE

MINISTÈRE DE L'ECONOMIE

ARCHI PRO INTERNATIONAL

CABINET SCP NTOUTOUME

PRICEWATERHOUSECOOPERS

Christophe Adrien Relongoué

PRICEWATERHOUSECOOPERS

ACTION RAPIDE TRANSIT

SOCIÉTÉ D'ENERGIE ET

D'EAU DU GABON (SEEG)

3M-PARTNERS & CONSEILS

PRICEWATERHOUSECOOPERS

SYNDIC JUDICIAIRE

Eric Mbah

PELPEL AVOCATS Thomas Philippe MAYER BROWN INTERNATIONAL LLP

Marie-Hélène Pinard-Fabro PWC SOCIÉTÉ D'AVOCATS

Emmanuelle Ries MILLER ROSENFALCK LLP

Jean-Francois Riffard UNIVERSITE CLERMONT AUVERGNE, ECOLE DU DROIT

Nicolas Rontchevsky AVOCAT ET PROFESSEUR AGRÉGÉ DES FACULTÉS DF DROIT

Pierre-Yves Rossignol

SCP GRANRUT AVOCATS

GIDE LOYRETTE NOUEL

MEMBER OF LEX MUNDI

Philippe Roussel Galle

BANOUE DE FRANCE

Abibatou Samb-Diouck

ETUDE SAMB-DIOUCK

Pierre-Nicolas Sanzey

Emmanuel Schulte

BERSAY ASSOCIES

Maxime Simonnet

RACINE AVOCATS

Lionel Spizzichino

WILLKIE FARR &

GALLAGHER LLP

NOTARIAT (PARIS)

Steven Theallier

MAYER BROWN

François Vergne

Nicolas Walker

REED SMITH

Ronène Zana

Angéla Adibet

BEAC SIÈGE

Elisabeth Ajamen

Philippe Bergon

lean-Pierre Bozec

PROJECT LAWYERS

Nicolas Chevrinais

OHADA LEGIS

ACTION RAPIDE TRANSIT

EY FFA JURIDIQUE ET FISCAL

Regine D'Almeida Mensah

GARON

INTERNATIONAL LLP

GIDE LOYRETTE NOUEL.

MEMBER OF LEX MUNDI

PWC SOCIÉTÉ D'AVOCATS

JOHN W. FFOOKS & CO.

MUNICIPALITÉ DE LIBREVILLE

DELOITTE JURIDIQUE ET FISCAL

Jean Tarrade

SMITH D'ORIA

Johannes Singelnstein

Isabelle Smith Monnerville

CONSEIL SUPÉRIEUR DU

DENTONS

STEPHENSON HARWOOD

Hugues Roux

Michael Samol

IFANITET ΔΔRPI

Maxime Samson

Guillaume Rougier-Brierre

UNIVERSITÉ PARIS DESCARTES

Dzidzedze Fiadjoe PWC GHANA

Sheriff Gaye BOLLORÉ TRANSPORT & LOGISTICS

Sarane Hydara MAHFOUS ENGINEERING CONSULTANTS

Lamin S. Jatta ACCORD ASSOCIATES

Kebba Jobe DABANI ELECTRICAL ENTERPRISE

Sulayman Jobe DT ASSOCIATES, INDEPENDENT CORRESPONDENCE FIRM OF DELOITTE TOUCHE TOHMATSU LIMITED

Sulayman M. Joof S.M. JOOF AGENCY

Mariam Kante BOLLORÉ TRANSPORT & LOGISTICS

Abdoullah Konateh MAHFOUS ENGINEERING CONSULTANTS

George Kwatia PWC GHANA

Anna Njie AMIE BENSOUDA & CO. Clement Okey PWC GHANA

Baboucarr Owl NATIONAL WATER AND ELECTRICITY COMPANY LTD.

Ibrahima Salla TRUST BANK LTD.

Janet Ramatoulie Sallah-Njie TORODO CHAMBERS

Mary Abdoulie Samba-Christensen LEGAL PRACTITIONER

Aji Penda B. Sankareh DT ASSOCIATES, INDEPENDENT CORRESPONDENCE FIRM OF DELOITTE TOUCHE TOHMATSU LIMITED

Bakary Sanneh DEPARTMENT OF PHYSICAL PLANNING AND HOUSING

Joseph E. Sarre GAMBIA ARCHITECTURAL AND PLANNING CONSULTANTS

Yassin Senghore SENGHORE LAW PRACTICE

Hawa Sisay-Sabally

Salieu Taal TEMPLE LEGAL PRACTITIONERS

# **GEORGIA**

Marekh Amirashvili INTERNATIONAL ADVOCATES LLC

Davit Askurava NATIONAL BUREAU OF ENFORCEMENT

Nino Bakhia NATIONAL AGENCY OF PUBLIC REGISTRY

Sandro Bakhsoliani INSTA LLC

Mikheil Baliashvili ARCHITECTURAL BUREAU

David Bardavelidze OCEANNET GEORGIA LTD. Giorgi Begiashvili BEGIASHVILI & CO. LIMITED LAW OFFICES

Levan Berdzenishvili GEORGIAN TRANS EXPEDITION LTD.

Tatia Berekashvili MINISTRY OF ECONOMY AND SUSTAINABLE DEVELOPMENT

Nino Berianidze MINISTRY OF ECONOMY AND SUSTAINABLE DEVELOPMENT

Revaz Beridze ERISTAVI & PARTNERS

Nino Bezhitashvili MINISTRY OF ECONOMY AND SUSTAINABLE DEVELOPMENT

Sandro Bibilashvili *BGI LEGAL* Temur Bolotashvili

GEORGIAN INSTITUTE OF BUILDING

Arsen Bortsvadze AMPER CO. ENERGY SOLUTIONS

Giorgi Chichinadze MINISTRY OF ECONOMY AND

SUSTAINABLE DEVELOPMENT Zurab Chkheidze BEGIASHVILI & CO. LIMITED LAW OFFICES

Ekaterine Danelia

NODIA, URUMASHVILI & PARTNERS

Giorgi Eliadze FINE LIFE Khatia Esebua ALLIANCE GROUP HOLDING

Mariam Gabashvili FRISTAVI & PARTNERS

Zviad Gabisonia

Nikoloz Gamkrelidze CAUCASTRANSEXPRESS LTD. Teymuraz Gamrekelashvili TELASI

Teona Gaprindashvili NODIA, URUMASHVILI & PARTNERS

Ekaterina Gazadze GEORGIAN STOCK EXCHANGE Archil Giorgadze

DECHERT GEORGIA LLC Givi Giorgadze

INVESTORS COUNCIL Lasha Gogiberidze BGI LEGAL

Lali Gogoberidze MINISTRY OF ECONOMY AND SUSTAINABLE DEVELOPMENT

Alexander Gomiashvili JSC CREDIT INFO GEORGIA

Levan Gotua BEGIASHVILI & CO. LIMITED LAW OFFICES

Goga Gujejiani KAUKASUS TRANSPORT LOGISTIK

Nana Gurgenidze LEGAL PARTNERS ASSOCIATED (LPA) LLC

Jaba Gvelebiani LEGAL PARTNERS ASSOCIATED (LPA) LLC Gia Jandieri NEW ECONOMIC SCHOOL

David Javakhadze MINISTRY OF ECONOMY AND SUSTAINABLE DEVELOPMENT George Jugeli

INVESTORS COUNCIL David Kakabadze

Grigol Kakauridze MINISTRY OF ECONOMY AND SUSTAINABLE DEVELOPMENT

Nikoloz Kakauridze AZIMUTI LTD.

David Kakhiani MONTAGE GEORGIA Irakli Kandashvili

Oguz Kaan Karaer MAQRO CONSTRUCTION

Irma Kavtaradze MINISTRY OF ECONOMY AND SUSTAINABLE DEVELOPMENT

Mari Khardziani NATIONAL AGENCY OF PUBLIC REGISTRY

Dachi Kinkladze GEORGIA REVENUE SERVICE

Sergi Kobakhidze PWC GEORGIA

Aieti Kukava ALLIANCE GROUP HOLDING

Sophio Kurtauli NATIONAL BUREAU OF ENFORCEMENT

Nino Kvinikadze NODIA, URUMASHVILI & PARTNERS

Natia Lapiashvili DECHERT GEORGIA LLC

Danelia Lasha AZIMUTI LTD.

Ela Lekishvili *F-CHAIN* 

Irakli Lekishvili TOYOTA CAUCASUS LLC

Tea Loladze MINISTRY OF ECONOMY AND SUSTAINABLE DEVELOPMENT

Mirab-Dmitry Lomadze

Sofia Machaladze ERISTAVI & PARTNERS Irakli Mamaladze

TEGETA MOTORS

Jaba Mamulashvili BEGIASHVILI & CO. LIMITED LAW OFFICES

Nicola Mariani DECHERT GEORGIA LLC

Elene Mebonia LEGAL PARTNERS ASSOCIATED (LPA) LLC

Salome Meladze BGI LEGAL

Salome Meunargia LEGAL PARTNERS ASSOCIATED (LPA) LLC

Roin Migriauli LAW OFFICE MIGRIAULI & PARTNERS

Giorgi Mikautadze TBILISI CITY COURT

la Mikhelidze GEORGIA REVENUE SERVICE Sophie Natroshvili BGI LEGAL Lasha Nodia NODIA, URUMASHVILI & PARTNERS Andreas Eckhardt

Sigrun Erber-Faller

DLA PIPER UK LLP

RECHTSANWÄLTE

PARTNERSCHAFT

REED SMITH LLP

MERGET + PARTNER

**OPPENHOFF & PARTNER** 

Marc Alexander Häger

OPPENHOFF & PARTNER

Sebastian Harder

Nadine Haubner

Tina Hoffmann

& PARTNER

MAYER BROWN LLP

MAYER BROWN LLP

Götz-Sebastian Hök

DR. HÖK STIFGI MEIER

Elke Holthausen-Dux

Peter Holzhäuser

Markus Jakoby

Helmuth Jordan

K&L GATES LLP

Jörg Kraffel

WHITE & CASE

MBH

FΥ

JORDAN & WAGNER

Alexander Kollmorgen

Ernst-Otto Kuchenbrandt

DEUTSCHE BUNDESBANK

Baerbel Kuhlmann

Claudia Kuhn

REED SMITH LLP

Andreas Lange

Peter Limmer

MAYER BROWN LLP

NOTARE DR. LIMMER

& DR. FRIEDERICH

Steffen Lindemann

MAYER BROWN LLP

SCHUFA HOLDING AG

SIMMONS & SIMMONS

René Lochmann

REED SMITH LLP

Sabine Malik

Werner Meier

Frank Mizera

REED SMITH LLP

RECHTSANWÄLTEN MBB

MOCK PARTNERSCHAFT VON

PRICEWATERHOUSECOOPERS

LEGAL AKTIENGESELLSCHAFT

JAKOBY RECHTSANWÄLTE

RECHTSANWALTSGESELLSCHAFT

RECHTSANWALTSGESELLSCHAFT

PRICEWATERHOUSECOOPERS

LEGAL AKTIENGESELLSCHAFT

PRICEWATERHOUSECOOPERS

LEGAL AKTIENGESELLSCHAFT

RECHTSANWALTSGESELLSCHAFT

RECHTSANWALTSGESELLSCHAFT

Simon Grieser

Andrea Gruss

Klaus Günther

Daniel Hacker

UND VORAN

NOTARE ERBER-FALLER

Johann-Friedrich Fleisch

GRAF VON WESTPHALEN

Alexander Freiherr von Aretin

PRICEWATERHOUSECOOPERS

LEGAL AKTIENGESELLSCHAFT

**RECHTSANWAITSGESELLSCHAFT** 

Tamta Nutsubidze BEGIASHVILI & CO. LIMITED LAW OFFICES

Papuna Papiashvili NATIONAL BUREAU OF ENFORCEMENT

George Paresishvili GEORGIAN STOCK EXCHANGE Simon Parsons

PWC GEORGIA

Tsisnami Sabadze MINISTRY OF ECONOMY AND SUSTAINABLE DEVELOPMENT

Natia Sakhokia NATIONAL BUREAU OF ENFORCEMENT

Levan Samanishvili OCEANNET GEORGIA LTD.

Mikheil Sarjveladze MINISTRY OF JUSTICE Manzoor Shah

GLOBALINK LOGISTICS GROUP

MINISTRY OF ECONOMY AND SUSTAINABLE DEVELOPMENT

Levan Targamadze SABA CONSTRUCTION

Giorgi Tavartkiladze DELOITTE

Tamara Tevdoradze

GIANTI LOGISTICS

Besik Tsimakuridze

Tamar Tvildiani

Kote Ukleba

Samson Uridia

Zviad Voshakidze

Emre Yetiskin

GERMANY

Helge Aulmann

REED SMITH LLP

REED SMITH LLP

Anna-Lena Baur

GSK STOCKMANN + KOLLEGEN

Philipp Johannes Bergmann

GSK STOCKMANN + KOLLEGEN

PRICEWATERHOUSECOOPERS

LEGAL AKTIENGESELLSCHAFT

**RECHTSANWALTSGESELLSCHAFT** 

Marc Bäumer

Judith Becker

Mark Bekker

REED SMITH LLP

BEKKER LOGISTICA

Henning Berger

REED SMITH LLP

Jennifer Bierly

Justus Binder

Heiko Büsing

REED SMITH LLP

Thomas Büssow

PWC GERMANY

WHITE & CASE

TELASI

Antonina Tselovalnikova

TOYOTA CAUCASUS LLC

ELECTRICAL SERVICE GROUP

GEORGIA REVENUE SERVICE

MAQRO CONSTRUCTION

Marius Moeller PWC GERMANY

Isaschar Nicolaysen DLA PIPER UK LLP

Dirk Otto DENK RECHTSANWAELTE

John Piotrowski JAKOBY RECHTSANWÄLTE Sebastian Prügel

WHITE & CASE

Angela Reimer DIAZ REUS & TARG LLP

Anselm Reinertshofer REED SMITH LLP

Sebastian Reinsch JANKE & REINSCH

Alexander Reus DIAZ REUS & TARG LLP

Malte Richter MAYER BROWN LLP

Martina Rothe ASHURST LLP

Jan Rudolph LINKLATERS LLP

Philipp Ruehland PRICEWATERHOUSECOOPERS LEGAL AKTIENGESELLSCHAFT RECHTSANWALTSGESELLSCHAFT

Diedrich Schröder DLA PIPER UK LLP

Volker Schwarz HEUSSEN RECHTSANWALTSGESELLSCHAFT MBH

Kirstin Schwedt LINKLATERS LLP

Mike Silin DHL CZECH REPUBLIC

Marce Spielberger

Kai Sebastian Staak PRICEWATERHOUSECOOPERS LEGAL AKTIENGESELLSCHAFT RECHTSANWALTSGESELLSCHAFT

Dirk Stiller PWC GERMANY

Karl-Thomas Stopp MOCK PARTNERSCHAFT VON RECHTSANWÄLTEN MBB

Tobias Taetzner PWC GERMANY

Kévin Paul-Hervé Tanguy PRICEWATERHOUSECOOPERS LEGAL AKTIENGESELLSCHAFT RECHTSANWALTSGESELLSCHAFT

Jonathan Tobler DLA PIPER UK LLP

Matei Ujica REED SMITH LLP

Arne Vogel M&P DR. MATZEN & PARTNER MBB

Oscar Weller JANKE & REINSCH

Hartmut Wicke NOTARE DR. WICKE UND HERRLER

Marco Wilhelm MAYER BROWN LLP

Thomas Winkler DOMUS AG - MEMBER OF RUSSELL BEDFORD INTERNATIONAL

Gerlind Wisskirchen CMS HASCHE SIGLE Uwe Witt PRICEWATERHOUSECOOPERS LEGAL AKTIENGESELLSCHAFT RECHTSANWALTSGESELLSCHAFT

# **GHANA**

Solomon Ackom GRIMALDI GHANA LTD. George Kingsley Acquah STANDARD CHARTERED BANK GHANA LIMITED

BANK GHANA LIMITED John Acquah GRIMALDI GHANA LTD

Larry Adjetey LAW TRUST COMPANY

Sena Agbekoh AB & DAVID

Irene Agyenim-Boateng AB & DAVID

George Ahiafor XDSDATA GHANA LTD.

Kweku Ainuson AB LEXMALL & ASSOCIATES

Cecilia Akyeampong TOWN AND COUNTRY

PLANNING DEPARTMENT Mellisa Amarteifio SAM OKUDZETO & ASSOCIATES

Nene Amegatcher SAM OKUDZETO & ASSOCIATES

Kennedy Paschal Anaba LAWFIELDS CONSULTING

Kweku Brebu Andah BAKER TILLY ANDAH + ANDAH CHARTERED ACCOUNTANTS

Wilfred Kwabena Anim-Odame LANDS COMMISSION

Iris Annan BENTSI-ENCHILL, LETSA & ANKOMAH, MEMBER OF I FX MUNDI

Daisy Joana Antwi NTRAKWAH & CO.

Kwabena Asante Offei BENTSI-ENCHILL, LETSA & ANKOMAH, MEMBER OF LEX MUNDI

Akousa Akoma Asiama NTRAKWAH & CO.

Bridget Atta-Konadu NTRAKWAH & CO.

Nana Akwasi Awuah AB LEXMALL & ASSOCIATES

Joyce Bediako NTRAKWAH & CO. Avesha Bedwei

PWC GHANA

XDSDATA GHANA LTD. Binditi Chitor

AB LEXMALL & ASSOCIATES

Diana Asonaba Dapaah SAM OKUDZETO & ASSOCIATES

Ras Afful Davis CLIMATE SHIPPING & TRADING

Jerry Dei SAM OKUDZETO & ASSOCIATES Judith Donkoh

NTRAKWAH & CO. Kofi Edem Penty

RENAISSANCE LAW CHAMBERS Christina Furler

FURLER ARCHITECTS LTD.

GREECE

Abeku Gyan-Quansah

Rhoda Gyepi-Garbrah

BOUYGUES CONSTRUCTION

BENTSI-ENCHILL, LETSA

& ANKOMAH, MEMBER

BENTSI-ENCHILL, LETSA

& ANKOMAH, MEMBER

AB LEXMALL & ASSOCIATES

AR LEXMALL & ASSOCIATES

SAM OKUDZETO & ASSOCIATES

Godwin Ofosuhene Nkrumah

Fric Nii Yarboi Mensah

BENTSI-ENCHILL, LETSA

& ANKOMAH. MEMBER

Kwadwo Ntrakwah

NTRAKWAH & CO.

NTRAKWAH & CO.

NTRAKWAH & CO.

CONSULTANT

KNUST

Sam Okudzeto

OF LEX MUNDI

Nana Yaw Ntrakwah

Abena Ntrakwah-Mensah

Wordsworth Odame Larbi

Rexford Assasie Oppong

Prince Oppong Boakye

BENTSI-ENCHILL, LETSA & ANKOMAH, MEMBER

Patience Ose-Nvarko

Vera Owusu Osei

AB & DAVID

TOWN AND COUNTRY

PLANNING DEPARTMENT

Cvnthia Jumu Ouarcoo

Henry Lavea Quartey

MINISTRY OF LAND AND

NATURAL RESOURCES OF

THE REPUBLIC OF GHANA

Beniamin Ouave

Jacob Saah

SAAH & CO.

Shirley Somuah

NTRAKWAH & CO.

AGENCIES LIMITED

NTRAKWAH & CO.

AGENCIES LIMITED

Thecla Wricketts

OF LEX MUNDI

M.C. Vasnani

Ebenezer Teye Agawu

CONSOLIDATED SHIPPING

Joyce Franklyn Thompson

CONSOLIDATED SHIPPING

BENTSI-ENCHILL, LETSA

& ANKOMAH, MEMBER

CQ LEGAL & CONSULTING

BAKER TILLY ANDAH + ANDAH CHARTERED ACCOUNTANTS

SAM OKUDZETO & ASSOCIATES

OF LEX MUNDI

NTRAKWAH & CO.

Roland Horsoo

Daniel Imadi

OF LEX MUNDI

Rosa Kudoadzi

OF LEX MUND

Mary Kwarteng

George Kwatia

PWC GHANA

PWC GHANA

Yaw Kvere

Isaac Kunko

PWC GHANA

# EYDAP SA

Sophia Ampoulidou DRAKOPOULOS LAW FIRM

Evangelos Angelopoulos E ANGELOPOULOS LAW OFFICE

Amalia Balla POTAMITIS-VEKRIS

George Bersis POTAMITIS-VEKRIS

Dimitris Bimpas IME GSEVEE

Ira Charisiadou CHARISIADOU LAW OFFICE

Viktoria Chatzara IKRP ROKAS & PARTNERS

Theodora Christodoulou KLC LAW FIRM

Alkistis Christofilou IKRP ROKAS & PARTNERS

Evangelia Christopoulou NOTARY

Vasiliki Christou KLC LAW FIRM

Leda Condoyanni HELLENIC CORPORATE GOUVERNANCE COUNCIL

Eleni Dikonimaki TEIRESIAS SA - BANK INFORMATION SYSTEMS

Sotirios Douklias KG LAW FIRM

Panagiotis Drakopoulos DRAKOPOULOS LAW FIRM

Anastasia Dritsa KYRIAKIDES GEORGOPOULOS LAW FIRM

Elisabeth Eleftheriades KG LAW FIRM

Stergios Frastanlis ZEPOS & YANNOPOULOS LAW FIRM, MEMBER OF LEX MUNDI

Dionyssia I. Gamvrakis SARANTITIS LAW FIRM

Georgios Garoufis

PWC GREECE Dionysios Gavounelis KIP LAW FIRM

Gerasimos Georgopoulos GENIKO EMBORIKO MITROO - GEMI

Antonis Giannakodimos ZEPOS & YANNOPOULOS LAW FIRM, MEMBER OF LEX MUNDI

Antonios Gkiokas PWC GREECE

Christos Goulas KREMALIS LAW FIRM, MEMBER OF IUS LABORIS

Aikaterini Grivaki PWC GREECE

Dimitris V. Hatzihristidis ELECTRICAL ENGINEER

Efthymios Kallitsis Theodora D. Karagiorgou

KOUTALIDIS LAW FIRM Artemis Karathanassi

PWC GREECE Catherine Karatzas KARATZAS & PARTNERS

Aristotelis Katranis KYRIAKIDES GEORGOPOULOS LAW FIRM Rita Katsoula POTAMITIS-VEKRIS

Dionysios Kazaglis SARANTITIS LAW FIRM

Anna Kazantzidou VAINANIDIS ECONOMOU & ASSOCIATES LAW FIRM

Anastasia Kelveridou KYRIAKIDES GEORGOPOULOS I AW FIRM

Efthymios Kleftogiannis

Constantinos Klissouras

Georgia Konstantinidou

Lena Kontogeorgou

Panos Koromantzos

BAHAS, GRAMATIDIS

DRAKOPOULOS LAW FIRM

PWĆ GREECE

KIP LAW FIRM

PWC GREECE

NOTARY

& PARTNERS

Olga Koromilia

Liana Kosmatou

& ASSOCIATES

& CO. LLC

LAW FIRM

LAW FIRM

Panos Lolonis

Zafiria Kosmidou

**Dimitrios Kotsionis** 

Dimitrios Kremalis

Irene C. Kyriakides

MAPPING AGENCY

INTERNATIONAL

CRIMINAL COURT

ELIAS PARASKEVAS

Evangelos Margaritis

DRAKOPOULOS LAW FIRM

Emmanuel Mastromanolis

Alexandros N. Metaxas

SARANTITIS LAW FIRM

Maria Moschopoulou

KARATZAS & PARTNERS

Anastasia Oikonomopoulou

ZEPOS & YANNOPOLILOS LAW

FIRM, MEMBER OF LEX MUNDI

Christina Papachristopoulou

ZEPOS & YANNOPOULOS LAW

FIRM, MEMBER OF LEX MUNDI

ELIAS PARASKĖVAS

ATTORNEYS 1933

Marilisa Myrat

Anthony Narlis

CALBERSON SA

KLC LAW FIRM

KIP LAW FIRM

Elena Papachristou

Athina Palli

ZEPOS & YANNOPOULOS LAW

FIRM, MEMBER OF LEX MUNDI

ATTORNEYS 1933

KREMALIS LAW FIRM

MEMBER OF IUS LABORIS

HELLENIC CADASTRE AND

Artemis Malliaropoulou

Effrosyni-Maria Mantalia

KYRIAKIDES GEORGOPOULOS

MICHAEL KYPRIANOU

Vasiliki (Cecilia) Kousouri

KYRIAKIDES GEORGOPOULOS

C. PAPACOSTOPOULOS

KARATZAS & PARTNERS

PWC GREECE

loanna Kompou

Konstantinos Papadiamantis POTAMITIS-VEKRIS

Lily Papakiriaki KYRIAKIDES GEORGOPOULOS LAW FIRM

Dimitris Papamentzelopoulos KLC LAW FIRM

Christina Papanikolopoulou ZEPOS & YANNOPOULOS LAW FIRM. MEMBER OF LEX MUNDI

Stavros Papantonis ACTION AUDITING SA - MEMBER OF RUSSELL BEDFORD INTERNATIONAL

Martha Papasotiriou UNITYFOUR

Dimitris E. Paraskevas ELIAS PARASKEVAS ATTORNEYS 1933

Marios Petropoulos KREMALIS LAW FIRM, MEMBER OF IUS LABORIS

Spiros Pilios GENESIS WORLD TRANS

Katerina Politi KYRIAKIDES GEORGOPOULOS LAW FIRM

Panagiotis Polychronopoulos KELEMENIS & CO.

Stathis Potamitis POTAMITIS-VEKRIS

Vicky Psaltaki SARANTITIS LAW FIRM

Mary Psylla PWC GREECE

Eva Rodaki PWC GREECE Vasiliki Salaka

KARATZAS & PARTNERS

Ioannis Sarakinos SARAKINOS LAW

Nikolaos Siakantaris UNITYFOUR

Konstantinos Siakoulis GENIKO EMBORIKO MITROO - GEMI

Ioannis Skandalis PWC GREECE

Ioanna Stamou KARATZAS & PARTNERS

Alexia Stratou KREMALIS LAW FIRM, MEMBER OF IUS LABORIS

Georgios Thanopoulos IME GSEVEE

Athanasios Thoedorou

John Tripidakis JOHN TRIPIDAKIS & ASSOCIATES LAW FIRM

Kimon Tsakiris KG LAW FIRM

Angeliki Tsatsi KARATZAS & PARTNERS

Antonios Tsavdaridis IKRP ROKAS & PARTNERS

Panagiota Tsinouli KYRIAKIDES GEORGOPOULOS LAW FIRM

Panagiota D. Tsitsa NOTARY PANAGIOTA TSITSA

Katerina Tzamalouka KYRIAKIDES GEORGOPOULOS LAW FIRM Alexia Tzouni POTAMITIS-VEKRIS Spyros Valvis

PWC GREECE Penny Vithoulka C. PAPACOSTOPOULOS

& ASSOCIATES Konstantinos Vlachakis

NOTARY Kalliopi Vlachopoulou KELEMENIS & CO.

Lydia Vradi KARATZAS & PARTNERS

Sofia Xanthoulea JOHN TRIPIDAKIS & ASSOCIATES LAW FIRM

Fredy Yatracou PWC GREECE

Stergios Zygouras KOUTALIDIS LAW FIRM

# GRENADA

DANNY WILLIAMS & CO. GRENADA ELECTRICITY SERVICES LTD. W.R. Agostini

W.R. AGOSTINI & CO. Raymond Anthony

RAYMOND ANTHONY & CO.

James Bristol HENRY, HENRY & BRISTOL

Carlyle Felix MINISTRY OF ECONOMIC DEVELOPMENT, PLANNING, TRADE, COOPERATIVES AND INTERNATIONAL BUSINESS

Melissa Garraway SEON & ASSOCIATES

Kim George KIM GEORGE & ASSOCIATES

Carlyle Glean Jr. GLEAN'S CONSTRUCTION & ENGINEERING CO.

Cyrus Griffith LABOUR DEPARTMENT

Annette Henry MINISTRY OF LEGAL AFFAIRS

Keith Hosten HOSTEN'S (ELECTRICAL SERVICES) LTD.

Ernie James MINISTRY OF ECONOMIC DEVELOPMENT, PLANNING, TRADE, COOPERATIVES AND INTERNATIONAL BUSINESS

Nigel A. John LATITUDES CONSULT

Garvey Louison LOUISON CONSULTING

Debra Brenda Mason GRENADA NUTMEG & COCOA PRODUCTS

Gail Ann Newton GRENADA PORT AUTHORITY

Karen Samuel SAMUEL PHILLIP & ASSOCIATES

Safiya Sawney TRADSHIP INTERNATIONAL

Valentino Sawney TRADSHIP INTERNATIONAL David R Sinclair

SINCLAIR ENTERPRISES LIMITED

Isabelle Slinger INSTITUTE OF CHARTERED ACCOUNTANTS OF THE EASTERN CARIBBEAN

Sharon Tenny GRENADA INDUSTRIAL DEVELOPMENT CORPORATION

Alana Twum-Barimah SUPREME COURT REGISTRY

Shireen Wilkinson WILKINSON, WILKINSON & WILKINSON

# **GUATEMALA**

EMPRESA ELÉCTRICA DE GUATEMALA SA

PROTECTORA DE CRÈDITO COMERCIAL

Oty Aixa Farfán Álvarez SUPERINTENDENCIA DE ADMINISTRACIÓN TRIBUTARIA

Erwin Ronaldo Alvarez Urbina INSTAELECTRA XPRESS

Nancy Amaya ATA SERVICIOS

Pedro Aragón ARAGÓN & ARAGÓN

Mario René Archila Cruz ARIAS LAW

Jorge Luis Arenales de la Roca

José Alejandro Arévalo Alburez

SUPERINTENDENCIA DE BANCOS Elías Arriaza Sáenz

CONSORTIUM - RACSA Sandra Audicio

MARINE CARGO LINE, SA

María de los Angeles Barillas Buchhalter SARAVIA & MUÑOZ

Nancy Barrera PWC GUATEMALA

Jose Rodrigo Barrillas Garcia

Jorge Rolando Barrios BONILLA, MONTANO, TORIELLO & BARRIOS

Elmer Erasmo Beltetón Morales REGISTRO GENERAL DE LA PROPIEDAD DE

GUATEMALA (RGP) Luis Gustavo Berganza REGISTRO GENERAL

DE LA PROPIEDAD DE GUATEMALA (RGP) Axel Beteta

Axel Beteta

Eva Cacacho González QIL+4 ABOGADOS SA

Emanuel Callejas CARRILLO & ASOCIADOS

Natalia Callejas Aquino AGUILAR CASTILLO LOVE

Rodrigo Callejas Aquino CARRILLO & ASOCIADOS Delia Cantoral

EY Jorge Castañeda

SPEC

Raul Castañeda SPEC

Juan Carlos Castillo Chacón AGUILAR CASTILLO LOVE Eduardo Castillo Cortes CASTILLO ARQUITECTOS Maria Mercedes Castro Edvin Montoya

Anajoyce Oliva

GUATEMAI A

Carlos Ortega

Jorge A. Osoy

**GUATEMALA** 

Roberto Ozaeta

ATA SERVICIOS

REGISTRO GENERAL

GUATEMALA (RGP)

DE LA PROPIEDAD DE

Maria Jose Pepio Pensabene

CÁMARA GUATEMALTECA

DE LA CONSTRUCCIÓN

MAYORA & MAYORA SC

ARÉVALO PEREZ, IRALDA

CARRILLO & ASOCIADOS

Edi Orlando Pineda Ramírez

SUPERINTENDENCIA DE BANCOS

Hugo Arévalo Perez

Y ASOCIADOS SC

Gabriela Posadas

Manuel Ramírez

FΥ

Sandoval

MOBILIARIAS

Andres Rivera

Francisco Rivera

SUPERINTENDENCIA DE

CONSORTIUM - RACSA

CORTE SUPREMA DE

Federico Rolz

Jose Rosales

CGW

MR. BODEGUITAS

GARCÍA & BODÁN

Luis Alfonso Ruano

Maricela Sagastume

REGISTRO GENERAL

GUATEMALA (RGP)

Glendy Salguero

PWC GUATEMALA

Salvador Augusto Saravia Castillo

SARAVIA & MUÑOZ

Alfredo Skinner-Klee

OIL+4 ABOGADOS SA

Aleiandro Solares

SKINNER-KLÉE & ASOCIADOS

JUSTICIA GUATEMALA

QIL+4 ABOGADOS SA

Ada Celeste Rios Cruz De

REGISTRO DE GARANTIAS

ACEROS ARQUITECTÓNICOS

ADMINISTRACIÓN TRIBUTARIA

Alfredo Rodríguez Mahuad

Ranulfo Rafael Rojas Cetina

Mélida Pineda

Claudia Pereira

Frick Palomo

PWC GUATEMALA

Marco Antonio Palacios

PALACIOS & ASOCIADOS

Raul Antonio Palma Cruz

MUNICIPALIDAD DE

MUNICIPALIDAD DE

Julio César Ordóñez

Montenegro BANCO G&T CONTINENTAL

MAYORA & MAYORA SC

CORTE SUPREMA DE

JUSTICIA GUATEMALA

Maria Eugenia Morales Aceña

LEXINCORP

GARCÍA & BODÁN Juan Carlos Chavarría

EY Jose Andres Fuxet Ciani

LEXINCORP Julio Contreras

REGISTRO GENERAL DE LA PROPIEDAD DE GUATEMALA (RGP)

Juan Luis De la Roca REGISTRO MERCANTIL Eleonora de Palma

ATA SERVICIOS

ARIAS LAW

Luis Pedro Del Valle

REGISTRO GENERAL

GUATEMALA (RGP)

DE LA PROPIEDAD DE

José María Flores Tintí

SUPERINTENDENCIA DE

Giovanni Garcia

ATA SERVICIOS

Jose Gonzalez

Omar Gonzalez

Liz Gordillo Anleu

Diego Hernández

QIL+4 ABOGADOS SA

REGISTRO GENERAL

GUATEMALA (RGP)

Pamela Jimenez

Eva Maria Lima

GUATEMALA

Ruy Llanera

Fernández

CPS LOGISTICS

Mazariegos Ramos

Abelardo Medina

REGISTRO GENERAL

GUATEMALA (RGP)

Edgar Mendoza

Y NOTARIOS

PWC GUATEMALA

Pedro Mendoza Montano

IURISCONSULTI ABOGADOS

DE LA PROPIEDAD DE

Ricardo Mendez Tello

Luis Amilcar

López

FEGSA

MUNICIPALIDAD DE

COMERICAL AMERICANA DE

CONSTRUCCIONES (CONAME)

María Isabel Luján Zilbermann

OII +4 ABOGADOS SA

Juan Andrés Marroquín

CARRILLO & ASOCIADOS

César Enrique Marroquín

Marco Antonio Martinez

MINISTRY OF ECONOMY

Magbis Mardoqueo Méndez

SUPERINTENDENCIA DE BANCOS

ARIAS LAW

DE LA PROPIEDAD DE

Carlos Guillermo Herrera

ARIAS LAW

ARQUITECTURA Y DISENO

PRECON

Abel Francisco Cruz Calderón

ADMINISTRACIÓN TRIBUTARIA

Joel Estuardo Gamarro Palomo

Claudia Lavinia Figueroa

Claudia Solares REGISTRO DE GARANTIAS MOBILIARIAS

Francisco Solórzano SUPERINTENDENCIA DE ADMINISTRACIÓN TRIBUTARIA

José Augusto Toledo Cruz *ARIAS LAW* 

Arelis Yariza Torres de Alfaro SUPERINTENDENCIA DE BANCOS

Rodrigo Valladares REGISTRO MERCANTIL

Elmer Vargas PACHECO COTO

lvar Vega RV INSTALACIONES Roselyn Villatoro NOVALES ABOGADOS

Marlon Virula EY

# GUINEA

Camara Abdoul Kabele CABINET CAMARA ABDOUL

Yves Constant Amani CABINET D'AVOCATS BAO & FILS

Toure Aïssata Aribot PORT AUTONOME DE CONAKRY

Pierre Kodjo Avode SYLLA & PARTNERS

Mohamed Aly Baldé PWC GUINEA

Mody Sory Barry DIRECTION NATIONALE DES IMPÔTS

Aguibou Bérété MINISTÈRE DE L'INDUSTRIE, DES PME ET DE LA PROMOTION DU SECTEUR PRIVÉ

Renaud Bidault DÉMÉNAGEMENTS INTERNATIONAUX ET GARDE-MEUBLES

Ismaila Camara MAERSK LOGISTICS SA

Souleymane Camara

Francis Charles Haba CABINET BABADY ET FRANCIS SCPA

Sally Oussouby Cissoko DIRECTION NATIONALE DES IMPÔTS

Fatoumata Condé APIP GUINÉE - AGENCE

DE PROMOTION DES INVESTISSEMENTS PRIVÉS

Abdelaziz Derrahi ELECTRICITÉ DE GUINÉE

Ahmadou Diallo CHAMBRE DES NOTAIRES

Mamadou Aliou Diallo GROUPE MAD

Youssouf Diallo CHAMBRE DES NOTAIRES

Hann Dienaba Keita APIP-GUINÉE

Barry Fatoumata CABINET ARCHI PLUS

Naby Moussa Fofana BANQUE CENTRALE DE GUINÉE (BCRG) Soukeina Fofana BANQUE CENTRALE DE GUINÉE (BCRG)

Guy Laurent Fondjo AFRILAND FIRST BANK Joachim Gbilimou

Yéké Goumou MINISTÈRE DE L'INDUSTRIE, DES PME ET DE LA PROMOTION DU SECTEUR PRIVÉ

Madigbe Kaba SYLLA & PARTNERS Rene-Marie Kadouno

Diawara Karamokoba APIP-GUINÉE DIRECTION

GÉNÉRALE DES DOUANES Aribot Karim DIRECTION NATIONALE

DES IMPÔTS Namory Keita DIRECTION NATIONALE

DES IMPÔTS Mariama Ciré Keita Diallo NIMBA CONSEIL SARL

Fatoumata Koulibaly BANQUE CENTRALE DE GUINÉE (BCRG)

Maténin Kourouma APIP GUINÉE - AGENCE

DE PROMOTION DES INVESTISSEMENTS PRIVÉS Nounké Kourouma ADMINISTRATION DES

GRANDS PROJETS ET DES MARCHÉS PUBLICS Boua Kouyaté SECRÉTARIAT DU DIALOGUE

PERMANENT PUBLIC-PRIVÉ Gbamon Kpoulomou TRIBUNAL DE PREMIÈRE INSTANCE DE MAFANCO

Mohamed Lahlou PWC GUINFA

Augustin Lovichi ELECTRICITÉ DE GUINÉE

Jean Alfred Mathos NOTAIRE MATHOS

Kaba Moriba CABINET D'AVOCAT KABA MORIBA

Badara Niang EY

IFAN AI FRED

Lamah Pierre COMMISSION NATIONALE OHADA DE GUINÉE

Rassi Raja CABINET D'AVOCAT KOUMY

Mamadou Saliou Baldé MINISTÈRE DE LA CONSTRUCTION, DE L'URBANISME ET HABITAT

David Sandouno BUREAU DES TRAVAUX TOPOGRAPHIQUES

Camara Mamadou Sanoussy NOTAIRE CAMARA MAMADOU SANOUSSY Satouma Yari Sounah

ETUDE YANSANE Mohamed Sidiki Sylla

SYLLA & PARTNERS Paul Tchagna PWC GUINEA Abdourahamane Tounkara GUINÉE CONSULTING

Aboubacar Salimatou Toure BANQUE DE DÉVELOPPEMENT DE GUINÉE

Mohamed Lamine Touré BANQUE CENTRALE DE GUINÉE (BCRG)

Mariama Cire Traore

Barry Traoré CABINET MAÎTRE FATOUMATA AMADOU BARRY

Diallo Youssouf TRANSMAR SA

Kalivogui Zeze CABINET D'AVOCAT DE ME KALIVOGUI ZEZE

Togba Nicolas Zomy CABINET MAÎTRE ZOMY

# **GUINEA-BISSAU**

BCEAO

CREDITINFO VOLO ELECTRICIDADE E AGUAS DA GUINE-BISSAU MINISTÉRIO DA ECONOMIA

E INTEGRAÇÃO REGIONAL MINISTÉRIO DA JUSTICA

Serge Agbomenou BISSAU EQUIPAMENTOS

José Alves Té MINISTÉRIO DA JUSTIÇA

Duarte Amaral da Cruz MC&A - SOCIEDADE DE ADVOGADOS RI

Emílio Ano Mendes GB LEGAL - MIRANDA ALLIANCE

Luís Antunes LUFTEC – TÉCNICAS ELÉCTRICAS LDA

Jorcelene Badilé Nhaga LUD TRÂNSITO - TRANSITÁRIOS BISSAU

Serafim Baptista LUD TRÂNSITO - TRANSITÁRIOS BISSAU

Tiago Bastos AICEP PORTUGAL GLOBAL

Humiliano Alves Cardoso GABINETE ADVOCACIA

Malam Cassama PRIVATE SECTOR REHABILITATION AND AGRO-INDUSTRIAL DEVELOPMENT PROJECT

Januario Pedro Correia BANCO DA ÁFRICA OCCIDENTAL

Seco Dafe BANCO DA ÁFRICA OCCIDENTAL

Adelaida Mesa D'Almeida JURISCONTA SRL

Ibrahim Demba MAERSK LOGISTICS

Mamadjan Djalo MADJENS SARL

Jose Carlos Esteves JCE CONSULTING

> Juliano Augusto Fernandes JULAFER & LOPESFINO ADVOGADOS ASSOCIADOS

Alcide Gomes QUID JURIS SARL

Fernando Gomes TSK LEGAL ADVOGADOS E JURISCONSULTOS ACKNOWLEDGMENTS

Alfredo Silva

DF RISSAU

CÁMARA MUNICIPAL

LOSSER LDA BUSINESS

Jorge Sousa CAMARA DE COMERCIO

GUINÉ BISSAU (CCIPGB)

TRANSMAR SERVICES LDA

TSK LEGAL ADVOGADOS

RODRIGUES ARCHITECTS LTD.

CITY ENGINEERS OFFICE

CITY OF GEORGETOWN

CORREIA & CORREIA LTD.

CORREIA & CORREIA I TD.

CORREIA & CORREIA LTD.

D & J SHIPPING SERVICES

POLLONAIS, BLANC, DE

LA BASTIDE & JACELON

GUYANA POWER & LIGHT INC.

GUYANA POWER & LIGHT INC

Kalam Azad Juman-Yassin

MAYOR & COUNCILLORS OF

INDUSTRIA PORTUGAL

Fernando Tavares

Fernando Teixeira

ORDEM NACIONAL

DOS ARQUITECTOS

Gabriel Umabano

E JURISCONSULTOS

GOMES & VAMAIN

Carlos Vamain

ASSOCIADOS

Tracey Bancroft

Wiston Beckles

Marcel Bobb

& YEARWOOD

Julius Campbell

Desmond Correia

Lucia Desir-John

Rocky Hanoman

Renford Homer

GUYANA OLYMPIC

ATTORNEY-AT-LAW

Rhonda La Fargue

Edward Luckhoo

Alexis Monize

INIVESTMENT

Charles Ogle

Carolyn Paul

AMICE LEGAL

**LUCKHOO & LUCKHOO** 

GUYANA OFFICE FOR

Harry Noel Narine

SOCIAL SECURITY

CONSULTANTS INC

Reginald Roach

Ronald Roberts

Rvan Ross

Vishwamint Ramnarine

PFK BARCELLOS, NARINE & CO.

R&D ENGINEERING SERVICES

INDEPENDENT CONTRACTOR

GUYANA POWER & LIGHT INC.

PKF INTERNATIONAL

MINISTRY OF LABOUR, HUMAN SERVICES AND

ASSOCIATION

Kashir Khan

FRASER, HOUSTY

ATTORNEYS-AT-LAW

**GUYANA** 

DIGICOM

DEVELOPMENT CONSULTANTS

A. Ussumane So

251

Vladimir Jorge Gomes BANQUE ATLANTIQUE

Neil Gomes Pereira CENTRO DE FORMALIZAÇÃO DE EMPRESAS

Liliane Gomis MAERSK LINE

Numna Gorky Mendes de Medina

GENERAL DIRECTORATE OF CONTRIBUTIONS AND TAXES Monica Indami

BISSAU FIRST INSTANCE COURT, COMMERCIAL DIVISION

Alceine Indjai BUREAU PROSPECTIVA BISSAU

Carlos Leles CÁMARA MUNICIPAL DE BISSAU

Suzette Maria Lopes da Costa Graça CONSERVATÓRIA DO REGISTO

PREDIAL, COMERCIAL E AUTOMÓVEL Gregorio Malu

TRANSMAR SERVICES LDA

Miguel Mango AUDI - CONTA LDA

Duarte Marques da Cruz MC&A - SOCIEDADE DE ADVOGADOS RL

Vítor Marques da Cruz MC&A - SOCIEDADE DE ADVOGADOS RL

EOUITAS-ADVOCACIA &

CONSULTORIA JURIDICA

GB LEGAL - MIRANDA

ALLIANCE

Ruth Monteiro

E JURISCONSULTOS

Eduardo Pimentel

Carlos Pinto Pereira

DF EMPRESAS

Tony Luis Pires

Armando Procel

& ASSOCIADOS

Marta Sampaio

Frederico Sanca

Suleimane Seide

MINISTRY OF FINANCE

TSK LEGAL ADVOGADOS E JURISCONSULTOS

MAERSK LINE

José Semedo

Dickson Siedi

E PROJECTOS

AROUIDIS ESTUDOS

Ismael Mendes de Medina

TSK LEGAL ADVOGADOS

Halen Armando Napoco

EQUITAS-ADVOCACIA &

CONSULTORIA JURIDICA

CENTRO DE FORMALIZAÇÃO

PINTO PERFIRA & ASSOCIADOS

REPÚBLICA DA GUINÉ-BISSAU

Fernando Resina da Silva

VDA - VIEIRA DE ALMEIDA

MEDITERRANEAN SHIPPING

COMPANY LISBON (MSC)

Marciano Mendes

#### Shantel Scott FRASER, HOUSTY & YEARWOOD ATTORNEYS-AT-LAW

Judy Semple-Joseph CREDITINFO GUYANA

Leslie Sobers ATTORNEY-AT-LAW

Allyson West PRICEWATERHOUSECOOPERS LIMITED

Tonika Wilson-Gabriel PRICEWATERHOUSECOOPERS LIMITED

Horace Woolford GUYANA POWER & LIGHT INC.

Roger Yearwood BRITTON, HAMILTON & ADAMS

# HAITI

Banque de la République d'Haïti

MÉROVÉ-PIERRE - CABINET D'EXPERTS-COMPTABLES

Theodore Achille III UNOPS

Marc Kinson Antoine ADEKO ENTERPRISES

Jude Baptiste CABINET JUDE BAPTISTE FT ASSOCIÉS

Larissa Bogat CABINET LISSADE

Jean Baptiste Brown BROWN LEGAL GROUP

Martin Camille Cangé ELECTRICITÉ D'HAÏTI

Karl B. Couba David Lafortune

BROWN LEGAL GROUP

Ronald Laraque AAU

Patrick Laurent CABINET PATRICK LAURENT & ASSOCIÉS

Camille Leblanc CABINET LEBLANC & ASSOCIÉS

Garry Lhérisson ATELIER D'ARCHITECTURE ET D'URBANISME

Dieuphète Maloir SAM CONSTRUCTION

Joel Nexil AIR COURRIER & SHIPPING

Jean Yves Noël NOËL, CABINET D'EXPERTS-COMPTABLES

Joseph Paillant BUCOFISC

Micosky Pompilus CABINET D'AVOCATS CHALMERS

Margarette Antoine Sanon CABINET MARGARETTE ANTOINE SANON

Michel Succar CABINET LISSADE

Salim Succar CABINET LISSADE

Jean Vandal VANDAL & VANDAL HONDURAS

CNBS - Comisión Nacional De Bancos y Seguros Comisión Nacional

*DE ENERGÍA* Mario Aquero

ARIAS LĂW Daniel Aguilera TRANSCOMA

Edward Aguilera

Olvin Aguilera

Vanessa Aguilera

Juan José Alcerro Milla AGUILAR CASTILLO LOVE

Alberto Alvarez AGUILAR CASTILLO LOVE

Valmir Araujo OPERADORA PORTUARIA CENTROAMERICANA

Geovanni Ayestas EMPRESA NACIONAL DE ENERGIA

José Simón Azcona INMOBILIARIA ALIANZA SA

Freddy Castillo GARCÍA & BODÁN

Helui Castillo COHEP (CONSEJO HONDUREÑO DE LA EMPRESA PRIVADA)

Jaime Alberto Colindres Rosales

DYCELES S DE RL Natalie Ann Cooper Umaña

INVERSIONES CELAQUE SA Alejandra Cruz CASCO-FORTIN, CRUZ

& ASOCIADOS Graciela Cruz GARCÍA & BODÁN

Heidy Cruz GARCÍA & BODÁN

Gilda Espinal Veliz ASJ - ASOCIACIÓN PARA UNA SOCIEDAD MÁS JUSTA

Jose Luis Haya ARQUITECNIC Evangelina Lardizábal

ARIAS LAW

Erick Lezama ARIAS LAW

Rafael Enrique Medina Elvir CÁMARA DE COMERCIO E INDUSTRIA DE TEGUCIGALPA

Jesús Humberto Medina-Alva CENTRAL LAW MEDINA, ROSENTHAL & ASOCIADOS

Juan Carlos Mejía Cotto INSTITUTO DE LA PROPIEDAD

E. Mendoza COHEP (CONSEJO HONDUREÑO DE LA EMPRESA PRIVADA)

Ramón E. Morales PWC HONDURAS Juan Diego Napky

GARCÍA & BODÁN Vanessa Oquelí

Vanessa Oquelí GARCÍA & BODÁN Gabriela Padilla CASCO-FORTIN, CRUZ & ASOCIADOS

Dino Rietti AROUITECNIC

> José Rafael Rivera Ferrari CONSORTIUM LEGAL

Milton Gabriel Rivera Urquía PWC HONDURAS

Conrado Rodriguez ADVOCATUS LAW FIRM

Enrique Rodriguez Burchard AGUILAR CASTILLO LOVE

Fanny Rodríguez del Cid ARIAS LAW

Germany Salgado ADVOCATUS LAW FIRM

René Serrano ARIAS LAW

Juan Sinclair EMPRESA NACIONAL DE ENERGÍA ELÉCTRICA

Gustavo Solorzano COHEP (CONSEJO HONDUREÑO DE LA EMPRESA PRIVADA)

Cristian Stefan Handal ADVOCATUS LAW FIRM

Valerya Theodoracopoulos ARIAS LAW

Mariano Turnes OPERADORA PORTUARIA CENTROAMERICANA

Daysi Gricelda Urquía Hernández TRANSUNION

Armando Urtecho López COHEP (CONSEJO HONDUREÑO DE LA

EMPRESA PRIVADA) Lizzeth Villatoro

CASCO-FORTIN, CRUZ & ASOCIADOS Mauricio Villeda Jr.

GUTIERREZ FALLA & ASOCIADOS

Jose Emilio Zablah Ulloa PWC HONDURAS

Mario Rubén Zelaya ENERGÍA INTEGRAL S. DE RL DE CV

Benito Arturo Zelaya Cálix LEXINCORP

# HONG KONG SAR, CHINA

AECOM ASIA COMPANY LIMITED ALI EN & OVERY

STEINBERG HKC

Albert P.C. Chan THE HONG KONG POLYTECHNIC UNIVERSITY

Nick Chan SQUIRE PATTON BOGGS

Vashi Chandiramani EXCELLENCE INTERNATIONAL

Jacqueline Chiu MAYER BROWN JSM

Nikki Chong ASHURST HONG KONG

Lillian Chow THE OFFICIAL RECEIVER'S OFFICE OF THE SPECIAL ADMINISTRATIVE REGION OF HONG KONG Selraniy Chow PWC HONG KONG

Robert Chu FINANCIAL SERVICES AND THE TREASURY BUREAU OF THE GOVERNMENT OF THE HONG KONG SPECIAL ADMINISTRATIVE REGION Mat Ng

JLA-AŠIA

James Ngai

RUSSELL BEDFORD HONG

REDEORD INTERNATIONAL

Kok Leong Ngan

INLAND REVENUE

Martinal Ouan

Hin Han Shum

Holden Slutsky

Brett Stewien

Keith Tam

Tammie Tam

JLA-ASIĂ

Paul Tsui

II A-ASIA

Fergus Wong

David Wu

Erica Xiong

Yuan Xu

Sunny Yu

HUNGARY

LOGISTICS KFT

Balázs Balog

Sándor Békési

RETI, ANTALL AND

PARTNERS LAW FIRM

Dénes Balog ELMŰ HÁLÓZATI KFT

PARTOS & NOBLET

ÓBUDA-ÚJLAK ZRT

SZECSKAY ATTORNEYS-AT-LAW

HOGAN LOVELIS

Sándor Benkei

Hédi Bozsonyik

Kwok Kuen Yu

COMPANIES REGISTRY

FINANCIAL SERVICES AND

THE TREASURY BUREAU

OF THE GOVERNMENT OF

THE HONG KONG SPECIAL

ADMINISTRATIVE REGION

HELLMANN WORLDWIDE

PWC HONG KONG

Anita Tsang

PACIFIC CHAMBERS

DEPARTMENT, HKSAR

SQUIRE PATTON BOGGS

ADDLESHAW GODDARD

MAYER BROWN ISM

Yuk Ting Fiona Fok

PWC HONG KONG

William Tsang Y H TSANG & CO.

Lawrence Tsong

TRANSUNION LIMITED

HONG KONG ASSOCIATION

OF FREIGHT FORWARDING & LOGISTICS LTD. (HAFFA)

King Wai Leonard Chan

Christopher Whiteley

ASHURST HONG KONG

CYTS-SPIRIT LOGISTICS LTD.

KONG - MEMBER OF RUSSELL

SHANDONG STARMEN CO. LTD.

RUSSELL BEDFORD HONG

BEDFORD INTERNATIONAL

DUN & BRADSTREET (HK) I TD

METOPRO ASSOCIATES LIMITED

KONG LIMITED

Yeung Or

CIP POWER HONG

KONG - MEMBER OF RUSSELL

Tony Chu VICTON REGISTRATIONS LTD.

Cynthia Chung DEACONS, MEMBER OF LEX MUNDI

Jimmy Chung RUSSELL BEDFORD HONG KONG - MEMBER OF RUSSELL BEDFORD INTERNATIONAL

Joanna Chung FINANCIAL SERVICES AND THE TREASURY BUREAU OF THE GOVERNMENT OF THE HONG KONG SPECIAL ADMINISTRATIVE REGION

DUN & BRADSTREET (HK) LTD.

Victor Dawes TEMPLE CHAMBERS Jorge Forton

Wilson Fung

Samuel Ho

Reynold Hung

Peter Kwon

Christie Lam

SECRETARY

Kai Chiu Lam

KONG LIMITED

Eva Lau

Ka Shi Lau

CLP POWER HONG

THE LAND REGISTRY

BCT FINANCIAL LIMITED

ADDLESHAW GODDARD

TRANSUNION LIMITED

Camille Leung SQUIRE PATTON BOGGS

ASHURST HONG KONG

SHINEWING SPECIALIST

TRANSUNION LIMITED

FINANCIAL SERVICES AND

OF THE GOVERNMENT OF

THE HONG KONG SPECIAL

ADMINISTRATIVE REGION

SQUIRE PATTON BOGGS

Psyche S.F. Luk

LOW & KONG

I ouise Na

FAIRRAIRN CATLEY

THE TREASURY BUREAU

ADVISORY SERVICES LIMITED

(BCTF) / BANK CONSORTIUM TRUST COMPANY

OF HONG KONG

LIMITED (RCTC)

Yolanda Lau

Gina Lee

Jenny Liu

Albert I o

Kathy Lo

Terry LK Kan

Billy Lam

PWC HONG KONG

MAYER BROWN JSM

Keith Man Kei Ho

WILKINSON & GRIST

TRANSUNION LIMITED

ASHURST HONG KONG

HONG KONG FINANCIAL

MÁYER BROWN JSM

Beata Bujnoczki PRICEWATERHOUSECOOPERS HUNGARY I TD

Szilágyi Csaba ÓRUDA-ÚJI AK ZRT

Sárosi Csanád OBUDA-UJALK

Zsuzsanna Cseri CSERI & PARTNERS LAW OFFICES

Krisztián Devecz PARTOS & NOBLET HOGAN LOVELLS

Nóra Elmer-Szabó SÁNDOR SZEGEDI SZENT-IVÁNY KOMÁROMI EVERSHEDS SUTHERLAND

Gyula Gábriel BOGSCH & PARTNERS

Laszlo Gaspar FBIS ARCHITECTS

Mihály Gerhát PRICEWATERHOUSECOOPERS HUNGARY LTD.

Ervin Gombos GMBS KFT

Zoltán Gurszky ELMŰ HÁLÓZATI KFT

Csaba Attila Haidu BNT ATTORNEYS-AT-LAW

Tamás Halmos PARTOS & NOBLET HOGAN LOVELLS

Attila Horváth ÓRUDA-ÚJI AK ZRT

Dóra Horváth RETI, ANTALL AND PARTNERS LAW FIRM

József Horváth ÓBUDA-ÚJLAK ZRT

Andrea Jádi Németh BPV / JÁDI NÉMETH ATTORNEYS-AT-LAW

Atilla Jambor DR. JÁMBOR ATTILA LAW OFFICE

Zoltán Janosi PARTOS & NOBLET HOGAN LOVELLS

Ferenc Kalla GTE KET

Veronika Kiss PARTOS & NOBI FT HOGAN LOVELLS

Andrea Kladiva CSERI & PARTNERS LAW OFFICES

Andrea Kocziha PRICEWATERHOUSECOOPERS HUNGARY LTD.

Csaba Kovács ELMŰ HÁLÓZATI KFT

Gergely Kovács BOGSCH & PARTNERS Miklós Machács

MEASUREMENT AND TECHNICAL SAFETY AUTHORITY (BUDAPEST CAPITAL CITY GOVERNMENT OFFICE)

Csaba Máté ÓBUDA-ÚJLAK ZRT

Dóra Máthé PRICEWATERHOUSECOOPERS HUNGARY LTD.

LMB LEGAL SERVICES

Kinga Mekler SÁNDOR SZEGEDI SZENT-IVÁNY KOMÁROMI EVERSHEDS SUTHERI AND 7solt Miklóshalmi

ÓBUDA-ÚJLAK ZRT Mariann Miskovics

SÁNDOR SZEGEDI SZENT-IVÁNY KOMÁROMI EVERSHEDS SUTHERLAND

László Mohai MOHAI LAW OFFICE Gyorgy Nadas

UNIVERSITY OF DEBRECEN

Viktor Nagy BISZ CENTRAL CREDIT INFORMATION PLC

Sándor Németh SZECSKAY ATTORNEYS-AT-LAW

Christopher Noblet PARTOS & NOBLET HOGAN LOVELLS

Galbavi Pál ÓBUDA-ÚJLAK ZRT

Örs Pénzes

Sinka Péter UNIVERSITY OF DEBRECEN Eszter Piller

PRICEWATERHOUSECOOPERS HUNGARY LTD.

Henriett Rabb UNIVERSITY OF DEBRECEN

Rita Rado CSERI & PARTNERS LAW OFFICES

Richard Safcsak BISZ CENTRAL CREDIT INFORMATION PLC

Zsófia Sallai BNT ATTORNEYS-AT-LAW

István Sándor KELEMEN, MESZAROS, SANDOR & PARTNERS

Szilvia Szeleczky BUDAPEST 1ST DISTRICT MUNICIPALITY

Ágnes Szent-Ivány SÁNDOR SZEGEDÍ SZENT-IVÁNY KOMÁROMI EVERSHEDS SUTHERLAND

Adám Tóth DR. TÓTH ÁDÁM KÖZJEGYZŐI IRODA

József Vizer RSM HUNGARY TAX AND FINANCIAL ADVISORY SERVICES PLC

Marton Leo Zaccaria UNIVERSITY OF DEBRECEN

# ICELAND

REYKJAVIK MUNICIPAL BUILDING CONTROL OFFICER Ásta Sólveig Andrésdóttir

REGISTERS ICELAND Benedikt Egill Árnason LOGOS, MEMBER OF LEX MUNDI

Ragnar Tomas Árnason LOGOS, MEMBER OF LEX MUNDI

Heiðar Ásberg Atlason LOGOS, MEMBER OF LEX MUNDI

Stefán Árni Auðólfsson

Margrét Berg Sverrisdóttir COURT OF ARBITRATION OF THE ICELAND CHAMBER OF COMMERCE

Arnar Biarnason FRAKT IS

Jakob Björgvin Jakobsson ARCTIC LEGAL SERVICES

Karen Bragadóttir TOLLSTJÓRI - DIRECTORATE OF CUSTOMS

Margret Anna Finarsdottir JÓNATANSSON & CO. LEGAL SERVICES

Evmundur Einarsson ENDURSKOĐUN OG RÁÐGJÖF EHF

Ásta Margrét Eiríksdóttir BBA LEGAL

Ólafur Eiríksson LOGOS, MEMBER OF LEX MUNDI

Sigríður Anna Ellerup **REGISTERS** ICELAND

Björg Finnbogadóttir **REGISTERS ICELAND** 

Anna Björg Guðjónsdóttir BBA LEGA

Gudrun Gudmundsdottir JÓNAR TRANSPORT

Marta Guðrún Blöndal COURT OF ARBITRATION OF THE ICELAND CHAMBER OF COMMERCE

Andri Gunnarsson NORDIK LEGAL SERVICES Revnir Haraldsson

JÓNAR TRANSPORT

Hörður Davíð Harðarson TOLLSTJÓRI - DIRECTORATE OF CUSTOMS

Burkni Maack Helgason CREDITINFO ICELAND

Jón Ingi Ingibergsson PWC ICELAND

Aðalsteinn E. Jónasson LEX LAW OFFICES

Hróbjartur Jónatansson JÓNATANSSON & CO. LEGAL SERVICES

Lára V. Júlíusdóttir LÖGMENN LAUGAVEGI 3 EHF Antoine Lochet

BBA LEGAL

Bjorn Mar Olafsson PWC ICFI AND

Helga Melkorka Óttarsdóttir LOGOS, MEMBER OF LEX MUNDI

Kristján Pálsson JÓNÁR TRANSPORT

Ásgeir Á. Ragnarsson BBA LEGAL

Arna Sigurjónsdóttir LMB LEGAL SERVICES

Gunnar Sturluson LOGOS, MEMBER OF LEX MUNDI

Rúnar Svavar Svavarsson VEITUR, DISTRIBUTION-ELECTRICAL SYSTEM

Jón Þórarinsson CREDITINFO ICELAND

Helgi Þór Þorsteinsson LEX LAW OFFICES

Steinþór Þorsteinsson TOLLSTJÓRI - DIRECTORATE OF CUSTOMS

Jon Vilhjalmsson EFLA CONSULTING ENGINEERS ACKNOWLEDGMENTS

RSB LEAGUE CONSULTANTS,

RSB LEAGUE CONSULTANTS,

ATTORNEYS & SOLICITORS

ATTORNEYS & SOLICITORS

KESAR DASS B & ASSOCIATES

NEERÁJ BHĂGAT & CO.

ATTORNEYS & SOLICITORS

Raghav Bansal

Shashwat Bansal

Subhash Bansal RSB LEAGUE CONSULTANTS,

Sumitava Basu

Sumant Batra

Neerai Bhagat

M.L. Bhakta

KANGA & CO

CONSULTANCY

M.P. Bharucha

Deepak Bhaskar

TRILEGAL

TRII FGAI

Moksha Bhat

Gurleen Bhatia

Gurpriya Bhatia

PWC INDIA

I AW OFFICES

Mona Bhide

Hetal Bilaye

Nidhi Bothra

SECRETARIES

K.K. Chadha

ARCHITECT

Charu Lata

UNIVERSAL LEGAL

Anand Chatrath

Jvoti Chaudhari

Aseem Chawla

PHOFNIX LEGAL

Chandni Chawla

PHOENIX LEGAL

Daizy Chawla

Manjula Chawla

PHOENIX LEGAL

Vinita Chhatwal

SINGH & ASSOCIATES

ADVOCATES AND SOLICITORS

I.L.A. PASRICH & COMPANY

Amit Brid

KNM & PARTNERS

Saurav Bhattacharya

Sukanya Bhattacharya

DAVE & GIRISH & CO.

VINOD KOTHARI & CO.

PRACTICING COMPANY

NISHITH DESAI ASSOCIATES

BRID ELECTRIC CORPORATION

AGENCY OF INSTITUTE OF COST

J.K. Budhiraja INSOLVENCY PROFESSIONAL

ACCOUNTANTS OF INDIA

Harshala Chandorkar

Sravani Channapragada

ADVOCATES & SOLICITORS

J. SAGAR ASSOCIATES,

B. M. CHATRATH & CO.

LEGASIS SERVICES PRIVATE

Saniiv Kumar Chaudhary

TRANSUNION CIBIL LIMITED

LUTHRA & LUTHRA

I.L.A. PASRICH & COMPANY

Pradeep Bhandari

INTUIT MANAGEMENT

BHARUCHA & PARTNERS

JURIS CORP

253

# ΙΝΟΙΔ

ASHOK DHINGRA ASSOCIATES ASIATIC ELECTRICAL

SWITCHGEAR (P) LTD. AUM ARCHITECTS

CONSULTA JURIS

FCA INDIA AUTOMOBILES PVT ITD

JAYNIX ENGINEERING PVT. LTD. M.D. ARCHITECTS

MAHARANI LAXMI AMMANNI CENTRE FOR SOCIAL SCIENCE RESEARCH

Ajay Abad SKP BUSINESS CONSULTING LLP Jolly Abraham

DESAL& DIWANII Alfred Adebare

LEXCOUNSEL Ca Surabhi Agarwal SS KOTHARI MEHTA & CO.

Kritika Agarwal

Vinav Agarwal

LAW OFFICES

Rahul Agrawal

ZOOM IN GROUP

Padmakar Agte

Agil Ahmed

CORPORATION

Praveen Alok

Tarun Baidva

AGENCIES

Shashi Bala

Saurabh Babulkar

LTD.

BEST

POWER SOLUTIONS

lotinder Ahluwalia

RELIANCE INFRASTRUCTURE

SOUTH DELHI MUNICIPAL

KHAITAN AND COMPANY

SETH DUA & ASSOCIATES

Surendrakumar Badge

VARDHAMAN CUSTOMS

CLEARING & FORWARDING

MUNICIPAL CORPORATION

OF GREATER MUMBAI

I. SAGAR ASSOCIATES

ADVOCATES & SOLICITORS

Pritam Banerjee DEUTSCHE POST DHL GROUP

Shrenik N. Bamb

& ASSOCIATES

Pallavi Banerjee

Anupam Bansal

Neeraj Bansal

PORT TRUST

ABRD ARCHITECTS

IAWAHARIAI NEHRII

SHRENIK N. BAMB

Mayank Aggarwal LUTHRA & LUTHRA

Neeharika Aggarwal KNM & PARTNERS

MAJMUDAR & PARTNERS

MIRC ELECTRONICS LIMITED

Sanjay Kumar Agarwal

254 **DOING BUSINESS 2018** 

> Vinod Chithore MUNICIPAL CORPORATION OF GREATER MUMBAI

Priyanka Choksi DESAI & DIWANJI

Poorvi Chothani I AWYFR

Sachin Chugh SINGHI CHUGH & KUMAR, CHARTERED ACCOUNTANTS

Chirag Dabhi C & D LOGISTICS

Manish Dadhania PRECISION SINTERED PRODUCTS

Chetan Daga SUDIT K. PAREKH AND CO. Neelesh Datir

AI BIFA Amin Dayani

Rhuta Deobagkar

TRILEGAL Sunil Deole

DEOLE BROS

Nimish Desai NHD FORWARDERS PVT. LTD.

Vishwang Desai DESAL& DIWANII

Pushkar Deshpande KOCHHAR & CO.

Rishi Dev RISHI DEV ARCHITECTS AND ASSOCIATES

Farida Dholkawala DESAL& DIWANII

Rajiv Dogra KODIAK CONTAINER LINES PVT. LTD.

Rakesh Dogra

Anagha Dongre SUDIT K. PAREKH AND CO.

Rajesh Dongre ARRD ARCHITECTS ligar Doshi

SKP BUSINESS CONSULTING LLP Jitendra R. Doshi

SHREEJI SERVICES Maulik Doshi

SKP BUSINESS CONSULTING LLP

Atul Dua SETH DUA & ASSOCIATES Manojkumar Dubal MANÓJ DUBAL & ASSOCIATES

Harshit Dusad JURIS CORP

Riva Dutta ÁDVAYA LEGAL

Sunil G. Ambre SUNIL AMBRE & ASSOCIATES

Ritika Ganiu PHOFNIX I FGAI

Anuj Garg INDÍA LAW OFFICES

Pankaj Garg NATIONAL COMPANY LAW TRIBUNAL

Rahul Garg PWC INDIA

Sarthak Garg PHOENIX LEGAL

Abhinav Gaur LAWYER

Raieev Kumar Gera GERA & ASSOCIATES Tarun Ghia Arup Ghosh TATA POWER DELHI DISTRIBUTION LTD. Manoj Gidwani SKP BUSINESS CONSULTING LLP

Prabhakar Giri VARDHAMAN CUSTOMS CLEARING & FORWARDING

AGENCIES Mukund Godbole

GODBOLEMUKADAM AND ASSOCIATES Ankit Goel GTECH INERA ENGINEERS

PVT. LTD. Gouray Goval

NEERAJ BHAGAT & CO. Amit Gupta

AAY AAR ELECTRICALS CONTROL (P) LTD.

Ashish Gupta ARMS & ASSOCIATES

Atul Gupta TRILEGAL G. D. Gupta AAY AAR ELECTRICALS

CONTROL (P) LTD. Gunian Gupta

SINGHANIA & PARTNERS LLP Naveen Gunta

DASS GUPTA AND ASSOCIATES Pulkit Gupta

FΥ Sameer Gupta PHOENIX LÉGAL

Shubham Gupta LUTHRA & LUTHRA LAW OFFICES

Sudhanshu Gupta SINGHANIA & PARTNERS LLP

Prakash Hamirwasia SKP BUSINESS CONSULTING LLP Parma Nand Hans

MNC MANAGEMENT SOLUTIONS & KAPSON LAW Anil Harish

D.M. HARISH & CO. Bhanu Harish SINGHANIA & PARTNERS LLP

Akil Hirani MAJMUDAR & PARTNERS

Michael D. Holland FIABCI

Suresh L. Hulikal ALLIANZ DE ARCHITECTURE

Jomy Jacob OFFICE OF CHIEF COMMISSIONER OF CUSTOMS lvoti N. Jadhav

SUPER FREIGHT Pravin Jadhav

VASTU SHILP

Bhagwan Jagwani KRUTI SYSTEMS Sameena Jahangir

RGM | FGAI Anshul Jain

I UTHRA & I UTHRA LAW OFFICES

Dheeraj Jain RHA PRAXIS INITIATIVE

Nikita Jain SKP BUSINESS CONSULTING LLP Rohit Jain SINGHANIA & PARTNERS LLP Sanjiv Kumar Jain

VARDHAMAN CUSTOMS CLEARING & FORWARDING **AGENICIES** Sanyogita Jain

KNM & PARTNERS Chinmay Jani CHINMAY JANI ARCHITECT

Abhinava Jayaswal LAWYER

Anand Kumar Jha CENTRAL BOARD OF EXCISE & CUSTOMS

Abhijit Joglekar RELIANCE INFRASTRUCTURE ITD.

Sanjay Joseph INCOMF TAX DEPARTMENT (INDIA)

Pivush Joshi CLARUS LAW ASSOCIATES Yogesh Joshi

SPEEDWELL TECHNOLOGIES PVT. LTD.

Kunal Juneia MP LAW OFFICES

Kumalva Kale SHELTER ASSOCIATES

Vikas Kallianpur VASTU SHILP

Atul Kansal INDUS ENVIRONMENTAL SERVICES PVT. LTD.

Pranav Kapadia NAVYATA LIFESPACE Aditi Kapoor

TRILEGAL

Vishal Kapoor MINISTRY OF POWER

Raias Kasbekar RAJAS KASBEKAR PRIVATE PRACTICE

Shrinath Kasi RELIANCE INFRASTRUCTURE I TD

Kripi Kathuria . PHOENIX LEGAL

Vandita Kaul DEPARTMENT OF FINANCIAL SERVICES, MINISTRY OF FINANCE

Charandeep Kaur TRII EGAI

Ramneet Kaur ASP ASSOCIATES

Mitalee Kaushal KNM & PARTNERS

Arun Kedia VAV LIFE SCIENCES P. LTD.

Sanjay Kesari EMPLOYEE'S PROVIDENT FUND ORGANISATION

Giridhar Kesavan VINZAS SOLUTIONS INDIA PVT. LTD.

Gautam Khaitan O P KHAITAN & CO

Farrukh Khan DIWAN ADVOCATES

Mohd. Wasiq Khan DIWAN ADVOCATES

Dhiraj Khandelwal KHANDELWAL DHIRAJ & ASSOCIATES

Naveen Khanna SUNRISE FREIGHT FORWARDERS Tanva Khare

Yogesh Malhan

Pragati Malik

Vipender Mann

RGM LEGAL

Manish Mathur

N ARCHITECTS

HL Meena

Ajoy Mehta

Atul Mehta

Dara Mehta

LITTLE & CO.

Dipti Mehta

Pankaj Mehta

Preeti G. Mehta

KANGA & CO.

UNO ARCH

Gunjan Mishra

LAW OFFICES

UNO ARCH

Nilendu Mishra

Saurabh Misra

& ASSOCIATES,

Amit B. Mistry

CONSULTANCY

CORPORATION

Bhavin Modi

& PLANNER

Hemal Modi

SHARP & TANNAN

Privanka Mongia

PHOENIX LEGAL

Avikshit Moral

Jitendra Mukadam

AND ASSOCIATES

Hardik Mungekar

GODBOLEMUKADAM

DAISARIA ASSOCIATES

Tanvi Muraleedharan

SUDIT K. PAREKH AND CO.

DELIGHT LOGISTICS PVT. LTD.

JURIS CORP

JURIS CORF

Viiav Nair

ARCHITECT

Privanka Naik

KNM & PARTNERS

Ratnakar Nama

Viiavan Nambiar

Ajay Mital

SAURABH MISRA

LUTHRA & LUTHRA

Nikhil Mohan Mishra

MINISTRY OF CORPORATE AFFAIRS - REGISTRAR

INTERNATIONAL LAWYERS

LAXMICHAND CHHEDA

SOUTH DELHI MUNICIPAL

SPACE VISION - ARCHITECT

GROUP - MEMBER OF RUSSELL

BEDFORD INTERNATIONAL

МЕНТА & МЕНТА

MEHTA & MEHTA

FORTÚNE LEGAL ADVOCATES

& LEGAL CONSULTANTS

Anand Mohan Mishra

KNM & PARTNERS

Rishabh G. Mastaram

MATHUR ASSOCIATES

DEPARTMENT OF INDUSTRIES

MUNICIPAL CORPORATION

OF GREATER MUMBAI

SINGH & ASSOCIATES,

ADVOCATES AND SOLICITORS

SPACES ARCHITECTURE STUDIO

KHAITAN AND COMPANY Rajeev Kharyal TATA POWER DELHI

DISTRIBUTION LIMITED Gautam Khurana

INDIA LAW OFFICES Ankit Khushu

Shashank Kokil

Ravinder Komaragiri

THE TATA POWER

Shinoj Koshy

LAW OFFICES

Saniya Kothari

I EXĆOUNSEL

Vinod Kothari

SECRETARIES

I AW/YFR

Gordhan Kukreja

Abhiieet Kulkarni

CAPEX EQUIPMENT

RENTAL SOLUTIONS

Jagmohan Kumar

Mrityunjay Kumar

Manoi Kumar

DHINGRA &

Nitin Kumar

Raj Kumar

RÁI ENGINEERS

Vinav Kumar

CERSAI

Mukesh Kumar

KNM & PARTNERS

AARKITEK COMBINE

MADHAV DESIGN GROUP

Arvind Kumar Bhatnagar ARVIND KUMAR & ASSOCIATES

Parveen Kumar Sharma

Manoj Kumar Singh

Shreedhar T. Kunte

SHARP & TANNAN

Samira Lalani

PHOENIX LEGAL

DESAI & DIWANJI

Khushboo Luthra

SUPER FREIGHT

Divva Malcolm

KOCHHAR & CO.

Minhaz Lokhandwala

SINGHANIA & PARTNERS LLP

Balkrishna M. Mandrekar

SINGH & ASSOCIATES,

ADVOCATES AND SOLICITORS

GROUP - MEMBER OF RUSSELL

BEDFORD INTERNATIONAL

AARKITEK COMBINE

MANOJ & ASSOCIATES

SINGH - ATTORNEYS-AT-LAW

J. SAGAR ASSOCIATES.

ADVOCATES & SOLICITORS

Anup Kulkarni

Aiai Kumar

VINOD KOTHARI & CO.

PRACTICING COMPANY

COMPANY LIMITED

LUTHRA & LUTHRA

KACHWAHA & PARTNERS Kamal Kishore

SUNRISE FREIGHT FORWARDERS

Vaibhav Nautiyal INDUS ENVIRONMENTAL SERVICES PVT. LTD.

Harendar Neel J. SAGAR ASSOCIATES, ADVOCATES & SOLICITORS

Sanjay Nirmal MUNICIPAL CORPORATION OF GREATER MUMBAI

Parag Pai *MITI* 

Divyanshu Pandey J. SAGAR ASSOCIATES, ADVOCATES & SOLICITORS

Janak Pandya NISHITH DESAI ASSOCIATES

Niraj Pangam G.L. PANGAM & ASSOCIATES

Ajay Pant INDUS ENVIRONMENTAL SERVICES PVT. LTD.

Amit Parab SHELTER ASSOCIATES

Rajiv Paralkar DEOLE BROS

Kunal Pareek TATA POWER DELHI DISTRIBUTION LTD.

Amir Z. Singh Pasrich I.L.A. PASRICH & COMPANY

Sameer Patel DESAI & DIWANJI

Sanjay Patil BDH INDUSTRIES LIMITED Vijay E. Patil

MUNICIPAL CORPORATION OF GREATER MUMBAI

Soumya Patnaik J. SAGAR ASSOCIATES, ADVOCATES & SOLICITORS

Alok Patnia ALOK RANJAN & ASSOCIATES

Ashish Patole Ashok Poojary MARS SHIPPING AGENCY

Joseph Pookkatt

APJ-SLG LAW OFFICES Rashmi Pradeep CYRII AMARCHAND

MANGALDAS Anush Raajan

BHARUCHA & PARTNERS Ajay Raghavan

TRILEGAL

Ravishankar Raghavan MAJMUDAR & PARTNERS

Hafeez Rahman I.L.A. PASRICH & COMPANY

Vasanth Rajasekaran SETH DUA & ASSOCIATES

N.V. Raman MP LAW OFFICES Sharanya G. Ranga

ADVAYA LEGAL Dipak Rao

SINGHANIA & PARTNERS LLP Meghna Rao

SINGHANIA & PARTNERS LLP Yomesh Rao YMS CONSULTANTS LTD. Shruti Rathore

DIWAN ADVOCATES

Ankita Ray CYRIL AMARCHAND MANGALDAS

Purushottam Redekar *GM ARCH PVT. LTD.* Hiren Ruparel

BALAJI SHIPPING AGENCY Dheeraj Ruri

DEEP CONSULTANCY AND BUSINESS SERVICES

Rajneesh Sabharwal TATA POWER DELHI DISTRIBUTION I TD

Suparna Sachar O.P. KHAITAN & CO.

Shamik Saha PHOENIX LEGAL Priyanka Sahi

GRANT THORNTON INDIA LLP M. S. Sahoo

IN. S. SAIDO INSOLVENCY AND BANKRUPTCY BOARD OF INDIA (IBBI) Keshav Saini KNM & PARTNERS Sirisha Sampat KANGA & CO.

Hitesh Sanghvi HITESH SANGHVI LAW OFFICES

Kanwar Sanjay SWAIT ARCH.

Daya Saran SUPER FREIGHT

Jaspal Sarowa JASPAL SAROWA

Heemanshu Satija P. J. ASSOCIATES

Vijay Satpute POWER SOLUTIONS Sunil Sawant

POWER SOLUTIONS Sukrit Seth

SETH DUA & ASSOCIATES Tarun Sethi

AARKITEK COMBINE

J. SAGAR ASSOCIATES, ADVOCATES & SOLICITORS

Dilip S. Shah RELIANCE INFRASTRUCTURE LTD.

Gunjan Shah DESAI & DIWANJI Manish Shah

SUDIT K. PAREKH AND CO. Paresh Shah

RPS LOGISTICS Prasham Shah JURIS CORP

Raj Shah NINA ELECTRICAL CORPORATION

Vijay Shah *ARCHITECT* Garima Shahi

SINGHANIA & PARTNERS LLP A. Shaila MAHARASHTRA SALES

TAX DEPARTMENT Ashwani Sharma

R.S. ASSOCIATES Himani Sharma

AXON PARTNERS LLP L.N. Sharma

L.N. Sharma R.S. ASSOCIATES Manoranjan Sharma KNM & PARTNERS Rupali Sharma

KOCHHAR & CO. Saumya Sharma

LEXCOUNSEL Saurabh Sharma

*JURIS CORP* Shipra Sharma

MINISTRY OF SHIPPING Sangita Shet

MITI

Sujoy Shet *MITI* 

Santosh Shetty INTERNATIONAL CARGO TERMINALS AND INFRASTRUCTURE PRIVATE LIMITED

Ashutosh Shingate EATON INDUSTRIAL SYSTEMS PRIVATE LIMITED Arjun Shiv TRILEGAL Vishnu Shriram

PHOENIX LEGAL Prabhat Shroff

SHROFF & COMPANY Vikram Shroff

NISHITH DESAI ASSOCIATES Akash Shukla

PWC INDIA

A.K. Singh VARDHAMAN CUSTOMS CLEARING & FORWARDING AGENCIES

Aakarsh Singh UNIVERSAL LEGAL

Akanksha Singh DIWAN ADVOCATES

Bhisham Singh MNC MANAGEMENT SOLUTIONS & KAPSON LAW

Dileep Singh SAMSUNG INDIA ELECTRONICS PVT. LTD.

Dinesh Singh SCL PVT. LIMITED Ranvir Singh

R.S. ASSOCIATES

Sajai Singh J. SAGAR ASSOCIATES, ADVOCATES & SOLICITORS

Shailendra Singh

Sheetlesh Singh MNRD & ASSOCIATES

Subodh Singh OFFICE OF CHIEF COMMISSIONER OF CUSTOMS

Vijiya Singh APJ-SLG LAW OFFICES

Amardeep Singh Bhatia MINISTRY OF CORPORATE AFFAIRS - REGISTRAR

Shakti Singh Champawat DESAI & DIWANJI

Mukesh Singhal KNM & PARTNERS

Ravinder Singhania SINGHANIA & PARTNERS LLP

Alok Sinha ALOK SINHA & CO. Neha Sinha LUTHRA & LUTHRA LAW OFFICES ACKNOWLEDGMENTS

Nilesh Vikamsey

& DESIGNERS

Rajiv Wadhwa

CONTROL (P) LTD.

Rajiv Wadhwa

& CONSULTANTS

Girish Wadwekar

Abhijeet Yadav THF TATA POWFR

COMPANY LIMITED

KNM & PARTNERS

NEERAJ BHAGAT & CO.

Sanjay Yadav SOUTH DELHI MUNICIPAL

CLARUS LAW ASSOCIATES

BPJS KETENAGAKERJAAN

MENTARI FREIGHT SERVICES

PT ANTAR BENUA CAHAYA

PT MULYA ABADI ASRO

HERMAWAN JUNIARTO

INDONESIA NOTARY

ORGANIZATION

Hizban Achmad

INDO KARYA SENIOR

Robertus Adinugraha

INFORMATION CENTER

ALI BUDIARDJO, NUGROHO,

REKSODIPUTRO, MEMBER

Widiarahmi Afiandari

MULYADI & PARTNERS

TERPADU SATU ATAP) SURABAYA TIMUR

INFORMATION CENTER

MAKARIM & TAIRA S.

ADNAN KELANA HARYANTO

UPTSĂ (UNIT PELAYANAN

NURJADIN SUMONO

Eko Agus Supiadi

(ONE-STOP SHOP)

Hilman Ahmad

Lia Alizia

Fessy Alwi

Cindy Aniani

& HERMANTO

Karina Antonio

NURJADIN SUMONO

JAVA DISTRIBUTION

Hizkia Ardianto

FY

MULYADI & PARTNERS

Sasono Ardi Hersubeno

PT PLN (PERSERO), EAST

NOTARY

LAND DATA AND

MELLI DARSA & CO.

Shamy Adrian

Nafis Adwani

OF LEX MUNDI

Ι ΔΝΙΟ ΠΔΤΔ ΔΝΙΟ

Akriti Yaday

Manoj Yadav

Neha Yadav

I EXCOUNSEL

CORPORATION

Sumiti Yadava

**INDONESIA** 

I AW FIRM

KHIMJI KUNVEŔJI & CO.

Vinayak Vishwas Patil

AÁY AAR ELECTRICALS

PLVK POWER ENGINEERS

MOKSHA COMMUNICATIONS

CREATIVE CONSULTANTS

255

Praveer Sinha TATA POWER DELHI DISTRIBUTION LIMITED

Sanjay Sinha MINISTRY OF LABOUR & EMPLOYMENT

Suharsh Sinha AZB & PARTNERS

Vineet Sinha KNM & PARTNERS

Veena Sivaramakrishnan JURIS CORP

Preetha Soman NISHITH DESAI ASSOCIATES

Shweta Soni FORTUNE LEGAL ADVOCATES & LEGAL CONSULTANTS

Akhil Srivastava Y R ELECTRICALS

SINGHANIA & PARTNERS LLP

DEEP CONSULTANCY AND

Rudra Srivastava

Aravind Srivatsan

INDIMET PVT. LTD.

BUSINESS SERVICES

Abhishek Swaroop

LUTHRA & LUTHRA

Medha Tamhanekar

UNIVERSAL LEGAL

KNM & PARTNERS

LEGASIS SERVICES PRIVATE

Stephanie Tellis

Chetan Thakkar

KANGA & CO

Anand Thakur

Piyush Thareja

Pooja Thomas

PHÓENIX LEGAL

VENTRANS INDIA

Suhas Tuljapurkar

Prakash Veer Tyagi

ADVAYA LEGAL

Chahat Varma

Ashok Vashist

Ajay Verma

Dipankar Vig

DHINGRA &

R.S. ASSOCIATES

JURIS CHAMBERS

MP LAW OFFICES

Sameep Vijayvergiya

SINGH - ATTORNEYS-AT-LAW

Uday Y. Vaiandar

THE BRIHAN MUMBAI

TRANSPORT UNDERTAKING

ELECTRIC SUPPLY &

INDIA LAW OFFICES

LEGASIS SERVICES PRIVATE

Ramesh K. Vaidyanathan

GATEWAY RAIL FRIGHT LIMITED

Amit Tiwari

KEI INDUSTRIES LTD.

NEERAJ BHAGAT & CO.

LAW OFFICES

PWĆ INDIA

Raiesh Taval

Anuja Talukder

PWC INDIA

Nitim Subhash

Surendra Suri

Cucu Asmawati SIMBOLON & PARTNERS LAW FIRM

Ibrahim Assegaf ASSEGAF, HAMZAH & PARTNERS

Nyoman Astawa PT PLN (PERSERO) INDONESIA STATE ELECTRICITY CORPORATION

Hamud M. Balfas LAW OFFICE OF HBP & PARTNERS

Reynalda Basya Ilyas BUDIDJAJA & ASSOCIATES

Dimas Bimo MELLI DARSA & CO.

Fabian Buddy Pascoal HANAFIAH PONGGAWA & PARTNERS

Prianto Budi PT PRATAMA INDOMITRA KONSULTAN - MEMBER OF RUSSELL BEDFORD INTERNATIONAL

Tony Budidjaja BUDIDJAJA & ASSOCIATES

Didin Cahya Wahyudin INDONESIAN PUBLIC TAX CONSULTANTS ASSOCIATION (AKP2I ASOSIASI KONSULTAN PAJAK PUBLIK INDONESIA)

Deded Chandra BPJS KESEHATAN

Teresa Chiquita MAKARIM & TAIRA S.

Roy Coastrio LAWYER

Juni Dani BUDIDJAJA & ASSOCIATES

Melli Darsa MELLI DARSA & CO.

Reginald A. Dharma ADNAN KELANA HARYANTO & HERMANTO

Nawangwulan Dilla Savitri RIVAI TRIPRASETIO & PARTNERS

Natasha Djamin OENTOENG SURIA & PARTNERS

Bama Djokonugroho BUDIDJAJA & ASSOCIATES

Estu Dyah

Asma El Moufti PT TERMINAL PETIKEMAS SURABAYA

Ahmad Fadli BRIGITTA I. RAHAYOE & PARTNERS

Nurulita Fauzie BRIGITTA I. RAHAYOE & PARTNERS

Edly Febrian Widjaja BUDIDJAJA & ASSOCIATES

Fajar Febriandi PT TOYOTA MOTOR MANUFACTURING

Ratna Febrina SF CONSULTING

Lr. Fetnayeti MINISTRY OF TRADE

Aprilda Fiona Butarbutar APRILDA FIONA & PARTNERS LAW FIRM

Sinuhadji Frans Yoshua OENTOENG SURIA & PARTNERS Widigdya Gitaya WSG & COMPANY Michael Hadi

PT KREDIT BIRO INDONESIA JAYA (KBIJ) Joei Hadi Nata Tan

TYCON CONTRACTOR Mohammad Iqbal Hadromi HADROMI & PARTNERS

Melanie Sri Handayani BANK INDONESIA

Abdul Haris M. Rum HIMPUNAN KONSULTAN HUKUM PASAR MODAL

Hariyanto S.H. HARIYANTO & PARTNERS Stefanus Haryanto

ADNAN KELÁNA HARYANTO & HERMANTO Ibnu Hasan

TNB & PARTNERS Yansah Hasstriansyah

BADAN PELAYANAN TERPADU SATU PINTU (BPTS)

Erwandi Hendarta HADIPUTRANTO, HADINOTO & PARTNERS

Anang Hidayat PT GPI LOGISTICS

Nurman Hidayat INDONESIA INVESTMENT COORDINATING BOARD

Brigitta Imam Rahayoe BRIGITTA I. RAHAYOE & PARTNERS

Adiwidya Imam Rahayu BRIGITTA I. RAHAYOE & PARTNERS

Deshaputra Intanperdana HADROMI & PARTNERS

Jamaslin James Purba JAMES PURBA & PARTNERS

Pak Jatmiko DISTRICT COURT OF SURABAYA

Edy Junaedi BADAN PELAYANAN TERPADU SATU PINTU (BPTS)

Brinanda Lidwina Kaliska MAKARIM & TAIRA S. Mirza Karim KARIMSYAH LAW FIRM

Othman Karim

KARIMSYAH LAW FIRM Shakuntala Kartikasari PTI ARCHITECTS

Anita Lucia Kendarto NOTARIS & PEJABAT PEMBUAT AKTA TANAH

Johan Kurnia HADIPUTRANTO, HADINOTO & PARTNERS

Ayu Katarina Kusnadi OENTOENG SURIA & PARTNERS

Winita E. Kusnandar KUSNANDAR & CO.

Diana Kusumasari BUDIDJAJA & ASSOCIATES Jatmiko Adi Kusumo

INTERIORS & CO. Rosevelt Riedel Lontoh ALI BUDIARDJO, NUGROHO, REKSODIPUTRO, MEMBER OF LEX MUNDI

Noorfina Luthfiany BANK INDONESIA Syamsul Ma'Arif MAHKAMAH AGUNG REPUBLIK INDONESIA

Bobby R. Manalu SIREGAR SETIAWAN MANALU

Yasser Mandela BUDIDJAJA & ASSOCIATES

Manumpak Manurung Benny Marbun

PT PLN (PERSERO) INDONESIA STATE ELECTRICITY CORPORATION

Ahmad Maulana ASSEGAF, HAMZAH & PARTNERS

Mario Maurice Sinjal NURJADIN SUMONO MULYADI & PARTNERS

Amalia Mayasari SIMBOLON & PARTNERS LAW FIRM

Ella Melany HANAFIAH PONGGAWA & PARTNERS

Any Miami PWC INDONESIA

Kristo Molina WITARA CAKRA ADVOCATES (IN ASSOCIATION WITH WHITE & CASE LLP)

Fifiek Mulyana SH MULYANA ABRAR & ADVOCATES

Sri Mulyati RIVAI TRIPRASETIO & PARTNERS

Alexander Nainggolan HADROMI & PARTNERS

Safita Ratna Narthfilda OENTOENG SURIA & PARTNERS

Imran Nating INDONESIAN ASSOCIATION OF RECEIVERS AND ADMINISTRATORS (AKPI)

Ratih Nawangsari OENTOENG SURIA & PARTNERS

Rizana Noor PT KREDIT BIRO INDONESIA JAYA (KBIJ)

Monasisca Noviannei INDONESIA INVESTMENT COORDINATING BOARD

Putra Nugraha WITARA CAKRA ADVOCATES (IN ASSOCIATION WITH WHITE & CASE LLP)

Reza Nurtjahja PT URBANE INDONESIA

Inta Oviyantari PTI ARCHITECTS

Heru Pambudi MINISTRY OF FINANCE

Agung Pangestu Wijaya PT DANADIPA BERTU

Ay Tjhing Phan PWC INDONESIA

Abraham Pierre *KPMG* 

Deni Prasetyo LAND DATA AND INFORMATION CENTER

Norbertus Hengky Pratoko INDONESIAN LOGISTICS AND FORWARDERS ASSOCIATION

Fredie Pratomo PT BINATAMA AKRINDO Ety Puspitasari CKB LOGISTICS

Indra Raharja APRILDA FIONA & PARTNERS LAW FIRM

Dewi Sri Rahayu NOTARIS & PPAT

Tantia Rahmadhina RIVAI TRIPRASETIO & PARTNERS Ricardo Simanjuntak

& PARTNERS

Ι ΔW/ FIRM

RICARDO SIMÁNJUNTAK

SIMBOLON & PARTNERS

Nien Rafles Siregar

Risbert Soelaiman

Ardi Haqi Solla

OTORITA'S JASA

AUTHORITY

FY

Nadia Sorava

TNB & PARTNERS

Selvana Stella Oviona

Tirtamarta Sudarman

Bambang Suprijanto

Puspita W. Surono

Hantriono Susizo

PTI ARCHITECTS

Randy Suwenli

& PARTNERS

Aria Suyudi

CONSULTANT

ASSOCIATES

Arief Tejo S.

Pieter Talaway

PIETER TALAWAY &

Kurniawan Tanzil

MAKARIM & TAIRA S.

Achmad Tri Cahyono

FINANCIAL SERVICES

Gatot Triprasetio

PWC INDONESIA

SIMBOLON & PARTNERS

Sony Panji Wicaksono

BAŃK INDONESIA

Arojoto Wisanto

Haykel Widiasmoko

ABDUL HAKIM GARUDA

NUSANTARA, HARMAN

BAM DECORIAT INDONESIA

KEUANGAN - INDONESIA

RIVAI TRIPRASETIO & PARTNERS

OTORITAS IASA

AUTHORITY

Runi Tusita

Trina Uli

LAW FIRM

& PARTNER

Garry Wood

PT KREDIT BIRO

Pelopor Yanto

Jono Yeo

Akbar 7ainuri

LAND DATA AND

INDONESIA JAYA (KBIJ)

INFORMATION CENTER

KARIMSYAH LAW FIRM

BUDIDJAJA & ASSOCIATES

INDONESIAN LOGISTICS AND

FORWARDERS ASSOCIATION

PT BINTANG TIMUR

HANÁFIAH PONGGAWA

Atik Susanto

Otie Sutedi

ST Suwandi

MINISTRY OF FINANCE

MINISTRY OF FINANCE

**OENTOENG SURIA & PARTNERS** 

PT PESAT JAYA UTAMA

BUDIDIAIA & ASSOCIATES

Yudianta Medio N. Simbolon

SIREGAR SETIAWAN MANALU

KEUANGAN - INDONESIA

FINANCIAL SERVICES

Dhamma Ratna NOTARIS & PEJABAT

PEMBUAT AKTA TANAH Jean H. Reksodiputro

PT PEFINDO BIRO KREDIT Sophia Rengganis

PWC INDONESIA

Rengganis Rennganis HADROMI & PARTNERS

Reza Riztama PT PRATAMA INDOMITRA KONSULTAN - MEMBER OF RUSSELL BEDFORD INTERNATIONAL

Mahesa Rumondor ADNAN KELANA HARYANTO & HERMANTO

Valdano Ruru MAKARIM & TAIRA S.

Ayudi Rusmanita NURJADIN SUMONO MULYADI & PARTNERS

HIMPUNAN KONSULTAN

HUKUM PASAR MODAL

ÓENTOENG SURIA & PARTNERS

**OENTOENG SURIA & PARTNERS** 

PT ANDHIKA PRIMA PERKASA

Mahardikha K. Sardjana

HADINOTO & PARTNERS

Nur Asyura Anggini Sari

INDONESIA INVESTMENT

COORDINATING BOARD

Harment Sembiring

INDONESIA NATIONAL SINGLE WINDOW

ARMAND YAPSUNTO

MI IHARAMSYAH &

PARTNERS (AYMP)

Erwin Setiawan

Indra Setiawan

OF LEX MUNDI

Arief Setvadi

Lardi SH

ALI BUDIARDJO, NUGROHO,

REKSODIPUTRO, MEMBER

PKF ACCOUNTANTS &

**BUSINESS ADVISERS** 

LARDI & PARTNERS

Kevin Omar Sidharta

ALI BUDIARDJO, NUGROHO,

LAND OFFICE OF SURABAYA

REKSODIPUTRO, MEMBER

Taji M. Sianturi

TAJI & REKAN

OF LEX MUNDI

Obed Simamora

FΥ

Indra Safitri

Ayundha Sahar

Darma Saputra

BANK INDONESIA

Widodo Saputro

HADIPUTRANTO,

BANK ÍNDONESÍA

Haryo Sedewo

Ibrahim Senen

Rika Salim

Mohammad Zamroni ZAMRO I AW FIRM Jacob Zwaan KPMG

#### **IRAN, ISLAMIC REP.**

TRADE PROMOTION ORGANIZATION OF IRAN

Sareh Abadtalab STATE ORGANIZATION FOR REGISTRATION OF DEEDS AND PROPERTIES

Camellia Abdolsamad INTERNATIONAL LAW OFFICE OF DR. BEHROOZ AKHIAGHI & ASSOCIATES

Morteza Adab COMPANY REGISTRATION OFFICE

Ali Ahmadi TEHRAN CHAMBER OF COMMERCE, INDUSTRIES AND MINES

Mousa Ahmadi ISLAMIC AZAD UNIVERSITY

Behrooz Akhlaghi INTERNATIONAL LAW OFFICE OF DR. BEHROOZ AKHIAGHI & ASSOCIATES

Hamidreza Alipour Shirsavar ISLAMIC AZAD UNIVERSITY

Ali Amani DAYA-RAHYAFT AUDITING & MANAGEMENT SERVICES

Gholam Ali Asghari GREAT TEHRAN ELECTRICITY DISTRIBUTION COMPANY (GTEDC)

Zaver Avat IRÁNIAN NATIONAL TAX ADMINISTRATION (INTA)

Toktam Aynehkar PERSOL CORPORATION

Fatemeh Bagherzadeh FARJAM LAW OFFICE

Rambod Barandoust CONSULTANT

Hamid Berenikar OFFICE OF HAMID BERENJKAR

Somaveh Bodaghi CENTRAL BANK OF THE ISLAMIC REPUBLIC OF IRAN

Golsa Daghighi INTERNATIONAL LAW OFFICE OF DR. BEHROOZ AKHLAGHI & ASSOCIATES

Gholam-Hossein Davani DAYA-RAHYAFT AUDITING & MANAGEMENT SERVICES

Morteza Dezfoulian

Sofie Djagharbekian TOROSSIAN, AVANESSIAN & ASSOCIATES

Sepideh Dowlatshahi BARTAR ASSOCIATES LAW FIRM

Maryam Ebrahimi DENTONS

Maryam Ebrahimi Ghaleaziz STATE ORGANIZATION FOR REGISTRATION OF DEEDS AND PROPERTIES

Roza Finifar INTERNATIONAL LAW OFFICE OF DR. BEHROOZ AKHLAGHI & ASSOCIATES Shirin Ozra Entezari DR. SHIRIN O. ENTEZARI & ASSOCIATES

Seyyed Amir Hossein Etesami SECURITIES AND EXCHANGE ORGANIZATION OF IRAN

Shahin Fadakar INTERNATIONAL LAW OFFICE OF DR. BEHROOZ AKHLAGHI & ASSOCIATES

Soroosh Falahati

BAYAN EMROOZ

Allahyar Ghajar

Nasim Gheidi

I AW OFFICE

Amir Hosseini

Nasim Jahanbani

COMPANY (GTEDC)

IRAN CREDIT SCORING

Mohammad Jalili

Jafar Jamali

Hossein Kakhki

Farid Kani

GREAT TEHRAN

TEHRAN MUNICIPALITY -

FANAVARAN SHAHR CO.

GHEIDI & ASSOCIATES

S. Arash H. Mirmalek

PERSOL CORPORATION

PERSOL CORPORATION

**FI FCTRICITY DISTRIBUTION** 

SECURITIES AND EXCHANGE

ORGANIZATION OF IRAN

IRAN CUSTOMS OFFICE

A.M. MAHALLATI & CO.

CENTRAL RANK OF THE

Mahnaz Mehrinfar

Ali Mirzaie

I AW FIRM

Vahid Nasiri

Mehdi Mousavi

BAYAN EMROOZ

Fariba Norouzi

Rasoul Nowrouzi

Zohreh Papi

INTERNATIONAL LAW

OFFICE OF DR. BEHROOZ

AKHLAGHI & ASSOCIATES

Fatemeh Sadat Mirsharifi

MINISTRY OF COMMERCE

STATE ORGANIZATION

FOR REGISTRATION OF

Golazin Mokhtari

ATIEH ASSOCIATES

DEEDS AND PROPERTIES

Hamidreza Mokhtarian

MEHR INTERNATIONAL

PERSOL CORPORATION

INTERNATIONAL LAW FIRM

PARSIAN INSURANCE CO.

CENTRAL BANK OF THE

TEHRAN MUNICIPALITY -

FANAVARAN SHAHR CO.

Mohammad Rahmani

BAYAN EMROOZ

Yahva Ravegani

PRAELEGAL IRAN

Farmand Pourkarim

ISLAMIC REPUBLIC OF IRAN

Gholam Reza Malekshoar

ISLAMIC REPUBLIC OF IRAN

ATIEH ASSOCIATES

Maiid Mahallati

Encveh Seved Sadr INTERNATIONAL LAW INTERNATIONAL LAW FIRM OFFICE OF DR. BEHROOZ AKHLAGHI & ASSOCIATES

> Ahmad Shabanifard INTERNATIONAL CENTRE OF HIGHER EDUCATION. AUSTRALIA

Sara Shabanifard **RS COMPONENT** 

Atiyeh Rezaei

& ASSOCIATES

Negin Saberi

DR. SHIRIN O. ENTEZARI

INTERNATIONAL LAW

Emadaldin Sakhaei

OFFICE OF DR. BEHROOZ

MINISTRY OF ECONOMIC

AND FINANCE AFFAIRS

AKHLAGHI & ASSOCIATES

Khatereh Shahbazi INTERNATIONAL LAW OFFICE OF DR. BEHROOZ AKHLAGHI & ASSOCIATES

Farzan Shirvanbeigi TEHRAN MUNICIPALITY FANAVARAN SHAHR CO.

Rajat Ratan Sinha RCS PVT. LTD. BUSINESS ADVISORS GROUP

Pedram Soltani PERSOL CORPORATION

Sepideh Taheri STATE ORGANIZATION FOR REGISTRATION OF DEEDS AND PROPERTIES

Mohammad Reza Talischi PERSOL CORPORATION

Ebrahim Tavakoli BARTAR ASSOCIATES LAW FIRM

Vrej Torossian TOROSSIAN, AVANESSIAN

& ASSOCIATES Gholam Hossein Vahidi

DR. VAHIDI & ASSOCIATES Zohreh Yazdani Paraei

FNGINEER Ahmad Yousefi

ATTORNEY-AT-LAW

Parham Zahedi GHEIDI & ASSOCIATES LAW OFFICE

Hamed Zamami BARTAR ASSOCIATES LAW FIRM

Flham Zareie INTERNATIONAL LAW OFFICE OF DR. BEHROOZ AKHLAGHI & ASSOCIATES

IRAO

FY

GEZAIRI TRANSPORT IRAQI COMPANY LTD.

Ahmed Abboud Al Janabi MENA ASSOCIATES MEMBER OF AMERELLER RECHTSANWÄLTE

Hadeel Salih Abboud Al-Janabi MENA ASSOCIATES, MEMBER OF AMERELLER RECHTSANWÄLTE

Mohammad Abdul Hassan Ammar Abdul Jabbar

INTERNATIONAL LAW FIRM PROGER SPA

Alkaznaji Abdulhassan ALKAZNAJI ABDULHASSAN Hazim Akram ATTORNEY-AT-LAW

Qussay Jafar Al Alawi Mohammed Al-Badri AMANAT BAGHDAD (BAGHDAD MAYORALTY)

Hussein Al-Fadhili ATTORNEY-AT-LAW

Hussein Al-Hadeethi Nafa Ali

MINISTRY OF ELECTRICITY Oismah Ali

CENTRAL BANK OF IRAQ Ihsan Jasim Al-Khalidi

MINISTRY OF PLANNING Rashid Al-Khouri

RASHID AL-KHOURI

Zuhair Al-Maliki AL-MALIKI & ASSOCIATES I AW FIRM

Ghath Raad Al-Nidawi MINISTRY OF PLANNING

Rukaya Sabaah Al-Oqabee MINISTRY OF PLANNING

Sattar Al-Oassy ACCOUNTANT

Azhar Al-Rubaie MINISTRY OF PLANNING

Ali Al-Rubaii

Maysa Alshukr MAYSA ALSHUKR

Florian Amereller AMERELLER RECHTSANWÄLTE

Suhaib Asad PWC JORDAN

Raad N. Athab RAAD N. ATHAB

Munther B. Hamoudi AL-BURAQ ENGINEERING CO. LTD.

Malik Bair MENA ASSOCIATES,

MEMBER OF AMERELLER RECHTSANWÄLTE

Ahmed Dawood BHC LAW FIRM LLC

Greg Englefield CONFLUENT LAW GROUP

Rafeef Hadeed CENTRAL BANK OF IRAQ

Safaa Hadi Ghani CENTRAL BANK OF IRAQ

Nadhim Mansi Hafid

Daniel Heintel MENA ASSOCIATES, MEMBER OF AMERELLER **RECHTSANWÄLTE** 

Abdulaziz Jabbar Abdulaziz COMPANY REGISTRAR

DIRECTOR GENERAL Mohamad Rasool Jaber

Riyadh Hassan Japak

Shahad Jassem BHC LAW FIRM LLC

Deepak John BRIDGEWAY SHIPPING & CLEARING SERVICES

Jwad Kadhim Kareem AL-SHAMS SHOW

> Garret Farrelly MATHESON

OF LEX MUNDI

Laura Feelv FLIGENE E COLLINS SOLICITORS

ACKNOWLEDGMENTS 257

Mohamad Khalil

Ahmed Abbas Khareem Mohamad Khareem

Zaid Mahdi ADIB COMPANY

Modher Taha Majeed AL TAMIMI & COMPANY ADVOCATES & LEGAL CONSULTANTS

Hassan Melih HASSAN MELIH

Ali Mohammad Kanbar

Khalid Mozan AL MOZAN COMPANIES GROUP

Rasha Nadeem RHC I AW FIRM I I C Adnan K. Nahidh

CONFLUENT LAW GROUP

CONFLUENT LAW GROUP

KASB GENERAL CONTRACTING

SIYAH GROUP

Ammar Naji

Tom Nolda

Ammar Ralobide

Akram Saeed

Dhirar Salim

FOR TAXES

PROGER SPA

Ahmed Sauode

AHMED SAUODE

Stephan Stephan

PWC JORDAN

Khaled Yaseen

Dahlia Zamel

AL-SAQER ADVISERS

& LEGAL SERVICES

MENA ASSOCIATES,

ESB INTERNATIONAL

MCCANN FITZGERALD

COONEY CAREY CONSULTING

EUGENE F. COLLINS SOLICITORS

Gillian Dully LK SHIELDS SOLICITORS,

MEMBER OF IUS LABORIS

Kenneth Egan ARTHUR COX. MEMBER

ITD - MEMBER OF RUSSELL

BEDFORD INTERNATIONAL

John Comerford

RECHTSANWÄLTE

Havthem Zaved

PWC JORDAN

IRELAND

Seán Barton

Miranda Cox

PWC IRFI AND

Emma Doherty

Gavin Doherty

MATHESON

MEMBER OF AMERELLER

Abdelrahman Sherif

DLA MATOUK BASSIOUNY

(PART OF DLA PIPER GROUP)

AMMAR RALOBIDE

ATTORNEY-AT-LAW

Kareem Salim Kamash

GENERAL COMMISSION

Mohammed Mustafa Sami

Frank Flanagan MASON HAYES & CURRAN

Orla Hegarty UNIVERSITY COLLEGE DUBLIN Thomas Johnson

IRISH BUILDING CONTROL INSTITUTE

William Johnston ARTHUR COX, MEMBER OF LEX MUNDI

Liam Kennedy A&L GOODBODY

Eamonn Madden COONEY CAREY CONSULTING LTD. - MEMBER OF RUSSELL BEDFORD INTERNATIONAL

Bernadette McArdle IRISH BUILDING CONTROL INSTITUTE

Gerry McCartney IRISH CREDIT BUREAU

Brid McCoy AMOSS SOLICITORS

Eddie Meaney DHL EXPRESS

Kevin Meehan COMPASS MARITIME LTD.

Heather Murphy MATHESON

James O'Boyle THE PROPERTY REGISTRATION AUTHORITY

Brian O'Malley A&L GOODBODY

Laura O'Sullivan MASON HAYES & CURRAN

Maurice Phelan MASON HAYES & CURRAN

Kevin Quinn PWC IRELAND

Brendan Ringrose WHITNEY MOORE

Mark Traynor A&L GOODBODY

Joe Tynan PWC IRELAND

Marcus Walsh A&L GOODBODY

Patrick Walshe PHILIP LEE SOLICITORS

Emma Weld-Moore DANIEL MURPHY SOLICITORS

Maura Young IRISH CREDIT BUREAU

#### ISRAEL

Ben Baharav S. HOROWITZ & CO., MEMBER OF LEX MUNDI

Moshe Balter *BALTER, GUTH, ALONI LLP* Yuval Bar-Gil

YIGAL ARNON & CO.

Jacob Ben-Chitrit YIGAL ARNON & CO.

Jeremy Benjamin GOLDFARB SELIGMAN & CO.

Marina Benvenisti RUTH CARGO

Rona Bergman Naveh GROSS, KLEINHENDLER, HODAK, HALEVY, GREENBERG & CO. Roy Caner ERDINAST BEN NATHAN & CO. ADVOCATES

Doron Cohen RAVEH, RAVID & CO. CPAS - MEMBER OF RUSSELL BEDFORD INTERNATIONAL

Itay Deutsch NASCHITZ, BRANDES, AMIR & CO.

Jonathan Finklestone ERDINAST BEN NATHAN

& CO. ADVOCATES Eliran Furman YIGAL ARNON & CO.

Viva Gayer ERDINAST BEN NATHAN & CO. ADVOCATES

Tuvia Geffen NASCHITZ, BRANDES, AMIR & CO.

Ido Gonen GOLDFARB SELIGMAN & CO.

Amos Hacmun HESKIA-HACMUN LAW FIRM

Liron HaCohen YIGAL ARNON & CO.

Yael Hershkovitz GROSS, KLEINHENDLER, HODAK, HALEVY, GREENBERG & CO.

Tali Hirsch Sherman MINISTRY OF CONSTRUCTION AND HOUSING Mirit Hoffman Reif DAVE WOLF & CO. LAW FIRM Yossi Katsay

RUTH CARGO Zeev Katz

PWC ISRAEL Vered Kirshner

PWC ISRAEL

Adam Klein GOLDFARB SELIGMAN & CO.

Gideon Koren GIDEON KOREN & CO. LAW OFFICES

Andrew Larah STEINMETZ, HARING, GURMAN & CO.

Hadas Lavi S. HOROWITZ & CO., MEMBER OF LEX MUNDI

Dana Leshem ERDINAST BEN NATHAN & CO. ADVOCATES

Michelle Liberman S. HOROWITZ & CO., MEMBER OF LEX MUNDI

Sharon Liberman PWC ISRAEL

Amnon Lorch YIGAL ARNON & CO.

Liron Mendelevitz KRIEF ALBATROS LTD.

Michael Mograbi PELTRANSPORT

Rotem Muntner RUTH CARGO

Gil Oren YIGAL ARNON & CO.

Daniel Justin Permut STEINMETZ, HARING, GURMAN & CO. Doron Sadan PWC ISRAEL Dan Sharon DAN SHARON - CONSULTING ENGINEERS 2002 LTD. Daniel Singerman COFACEBDI

Yoav Tal ERDINAST BEN NATHAN & CO. ADVOCATES

Eran B. Taussig BALTER, GUTH, ALONI LLP Eylam Weiss

WEISS-PORAT & CO. Zeev Weiss

WEISS-PORAT & CO.

Ita Yarmish DAVE WOLF & CO. LAW FIRM Michal Zohar Neistein NASCHITZ, BRANDES,

AMIR & CO.

# ITALY

WHITE & CASE LLP Paolo Acciari MINISTERO DELL'ECONOMIA E FINANZE

Fabrizio Acerbis PWC ITALY

Giuseppe Alemani ALEMANI E ASSOCIATI Iacopo Aliverti Piuri

DENTONS Federico Antich

STUDIO DELL'AVVOCATO ANTICH

Umberto Antonelli STUDIO LEGALE ASSOCIATO AD ASHURST LLP

Gea Arcella CIVIL LAW NOTARY, LAWYER

Claudia Adele Aresu PWC - TAX AND LEGAL SERVICES

> Roberto Argeri CLEARY GOTTLIEB STEEN & HAMILTON LLP

Gaetano Arnò PWC - TAX AND LEGAL SERVICES

Clemente Arricale PRIVATE ENGINEER -CLEMENTE ARRICALE

Gianluigi Baroni PWC - TAX AND LEGAL SERVICES

Alvise Becker PWC - TAX AND LEGAL SERVICES

Vlad Beffa STUDIO SAVOIA

Susanna Beltramo STUDIO LEGALE BELTRAMO

Claudia Beranzoli COURT OF APPEAL OF ROME

Carlo Berarducci CARLO BERARDUCCI ARCHITECTURE

Paola Bernardo PWC - TAX AND LEGAL SERVICES

Marta Bianchi PWC - TAX AND LEGAL SERVICES Edoardo Augusto Bononi STUDIO LEGALE ASSOCIATO AD ASHURST LLP Mariano Davoli

& ASSOCIATI

LAW FIRM

PIROLA PENNUTO ZEI

CLEARY GOTTLIEB STEEN

Daniele De Giorgi

& HAMILTON LLP

Antonio De Martinis

Francesca De Paolis

SALVATORE DE PAOLIS

ABBATESCIANNI STUDIO

CLEARY GOTTLIEB STEEN

COURT OF APPEAL OF ROME

STUDIO NOTARILE FERRARI

STUDIO LEGALE SINATRA

LEGALE E TRIBUTARIO

STUDIO LEGALE

Rosa Del Sindaco

Claudio Di Falco

& HAMILTON LLP

Claudio Di Mario

ADL CONSULTING

Silvia Digregorio

Francesco Falsetti

SALINI IMPREGILO

Maddalena Ferrari

Guiseppe Ferrelli

Barbara Mirta Ferri

Gianclaudio Fischetti

PWC - TAX AND

LEGAL SERVICES

PWC - TAX AND

LEGAL SERVICES

Paolo Franceschetti

Emanuele Franchi

Filippo Frigerio

STUDIO LEGALE

Bruno Frugis

Paolo Gallarati

Andrea Gangemi

STUDIO LEGALE

Daniele Geronzi

Marialaura Frittella

PWC ITALY

AGENZIA DELLE ENTRATE

CARABBA & PARTNERS

PORTOLAÑO CAVALLO

COCUZZA E ASSOCIATI

NCTM STUDIO LEGALE

PORTOLANO CAVALLO

Vincenzo Fabrizio Giglio

LEGALE DEL LAVORO

GRIECO E ASSOCIATI

Valentino Guarini

PWC - TAX AND

LEGAL SERVICES

Federico Guasti

Francesco lodice

& HAMILTON LLP

Alberto Irace

Giovanni Izzo

STUDIO LEGALE GUASTI

COURT OF APPEAL OF ROME

CLEARY GOTTLIEB STEEN

ARIETI S.P.A. ACEA GROUP

ABBATESCIANNI STUDIO

LEGALE E TRIBUTARIO

Francesca Inchingolo

Antonio Grieco

GIGLIO & SCOFFERI STUDIO

LEGANCE AVVOCATI ASSOCIATI

ITALIAN REVENUE AGENCY

Pier Andrea Fré Torelli Massini

SPASARO DE MARTINIS

Gianluca Borraccia PWC - TAX AND LEGAL SERVICES

Giampaolo Botta SPEDIPORTO - ASSOCIAZIONE SPEDIZIONIERI CORRIERI E TRASPORTATORI DI GENOVA

Giuseppe Broccoli BDA STUDIO LEGALE

Marco Buffarini MINISTERO DELL'ECONOMIA E FINANZE

Claudio Burello PWC - TAX AND LEGAL SERVICES

Sergio Calderara CLEGAL

Federico Calloni STUDIO CORNO - MEMBER OF RUSSELL BEDFORD INTERNATIONAL

Claudia Caluori STUDIO DELL'AVVOCATO ANTICH

Gianluca Cambareri TONUCCI & PARTNERS

Antonio Campagnoli IL PUNTO REAL ESTATE ADVISOR

Paolo Canal ORSINGHER ORTU – AVVOCATI ASSOCIATI

Stefano Cancarini

PWC - TAX AND

LEGAL SERVICES

Gianni Carfì Pavia

PWC - TAX AND

LEGAL SERVICES

Cecilia Carrara

Sandro Cecili

Nicla Cimmino

Ottavia Civardi

Stefano Colla

PWC - TAX AND

LEGAL SERVICES

Fabrizio Colonna

STELÉ PERELLI

STUDIO LEGALE

Barbara Corsetti

STUDIO LEGALE

Filippo Corsini

Barbara Cortesi

Antonio Cutini

PWC - TAX AND LEGAL SERVICES

Marco Cosa

PWC ITALY

PORTOLANO CAVALLO

CHIOMENTI STUDIO LEGALE

STUDIO LEGALE GUASTI

NCTM STUDIO LEGALE

Salvatore Cuzzocrea

Ludovica Citarella

Domenico Colella

ORSINGHER ORTU -

AVVOCATI ASSOCIATI

BDA STUDIO LEGALE

PWC ITALY

LEGANCE AVVOCATI ASSOCIATI

ARIETI S.P.A. ACEA GROUP

A. HARTRODT ITALIANA SRL

Mattia Colonnelli de Gasperis

COLONNELLI DE GASPERIS

Alton Morgan

Sharon Neil Smith

Camara Nelson

CONTRACTORS

ARTAX LIMITED

FOGA DALEY

WEST INDIES HOME

Sandralvn Nembhard

Shyvonne Osborne

Gina Phillipps Black

Shalise Porteous

Norman Rainford

Judith Ramlogan

Paul Randall

Hilary Reid

Norman Shand

KINGSTON AND ST.

COMPANIES OFFICE

**KPMG** 

MEMBER OF LEX MUNDI

NATIONAL LAND AGENCY

MYERS, FLETCHER & GORDON,

CREDITINFO JAMAICA LIMITED

MYERS, FLETCHER & GORDON,

MEMBER OF LEX MUNDI

ANDREW CORPORATION

IAMAICA PUBLIC SERVICE

MEMBER OF LEX MUNDI

LIVINGSTON, ALEXANDER &

CREDITINEO JAMAICA LIMITED

CREDITINFO JAMAICA LIMITED

MYERS, FLETCHER & GORDON,

TAYLOR CONSTRUCTION LTD.

TAYLOR-WRIGHT & COMPANY

MEMBER OF LEX MUNDI

Marvalyn Taylor-Wright

Lorraine Thomas-Harris

INTERNATIONAL CO. LTD.

NATIONAL LAND AGENCY

NATIONAL LAND AGENCY

JAMAICA PUBLIC SERVICE

LIVINGSTON, ALEXANDER &

TAYLOR-WRIGHT & COMPANY

TAYLOR-WRIGHT & COMPANY

Angelean Young-Daley

COMPANY LIMITED

JAMAICA PUBLIC SERVICE

LEVY ATTORNEYS-AT-LAW

Lori-Ann Thompson

LEVY ATTORNEYS-AT-LAW

Tana'ania Small Davis

Hakon Stefansson

Craig Stephen

Danielle Stiebel

Humprey Taylor

Sherica Taylor

LEX CARIBBEAN

LTN LOGISTICS

John Vassell

Cheriese Walcott

Dominic Williams

COMPANY LIMITED

Lisa Williams

Anwar Wright

Scott Wright

DUNNCOX

MYERS, FLETCHER & GORDON,

Jacqueline Simmonds

COMPANY LIMITED

Chantal Simpson

LEGIS-ALTON E. MORGAN &

PATTERSON MAIR HAMILTON

CO ATTORNEYS-AT-LAW

Ignazio La Candia PIROLA PENNUTO ZEI & ASSOCIATI

Pietro La Fortezza DLA PIPER

Cecilia Laporta BDA STUDIO LEGALE

Francesco Laureti NCTM STUDIO LEGALE

Stefano Liotta ARIETI S.P.A. ACEA GROUP

Alessandra Livreri A. HARTRODT ITALIANA SRL

Enrico Lodi CRIF S.P.A.

Ottavia Lombardo DLA PIPER

Claudio Lumaca AGENZIA DELLE ENTRATE

Stefano Macchi di Cellere MACCHI DI CELLERE GANGEMI LLP

Federico Magi PWC - TAX AND LEGAL SERVICES

Carlo Majer LEXELLENT

Roberta Marconi ITALIAN REVENUE AGENCY

Anna Chiara Margottini ORSINGHER ORTU – AVVOCATI ASSOCIATI

Laura Marretta ROMOLOTTI MARRETTA

Donatella Martinelli STUDIO LEGALE ASSOCIATO TOMMASINI E MARTINELLI

Federico Mattei PWC - TAX AND LEGAL SERVICES

Carloandrea Meacci STUDIO LEGALE ASSOCIATO AD ASHURST LLP

Gianluca Medina STUDIO LEGALE ASSOCIATO AD ASHURST LLP

Gilberto Melchiorri UNITED NATIONS ECONOMIC COMMISSION FOR EUROPE

Michele Melchiorri UNITED NATIONS ECONOMIC COMMISSION FOR EUROPE

Laura Mellone BANK OF ITALY

Priscilla Merlino NUNZIANTE MAGRONE

Marco Monaco Sorge TONUCCI & PARTNERS

Maria Teresa Monteduro MINISTERO DELL'ECONOMIA E FINANZE

Micael Montinari PORTOLANO CAVALLO STUDIO LEGALE

Davide Moretti BANK OF ITALY

Valeria Morosini TOFFOLETTO E SOCI LAW FIRM, MEMBER OF ILIS LABORIS

Monica Negrini BDA STUDIO LEGALE

Gianmatteo Nunziante NUNZIANTE MAGRONE Luca Occhetta PIROLA PENNUTO ZEI & ASSOCIATI

Fabiana Padroni RISTUCCIA & TUFARELLI

Luciano Panzani COURT OF APPEAL OF ROME

Ignazio Pasquetti STUDIO PASQUETTI S.I.P. 2C Giovanni Patti

ABBATESCIANNI STUDIO LEGALE E TRIBUTARIO Gino Pazienza

ENER-PRICE Federica Periale

STUDIO LEGALE ASSOCIATO AD ASHURST LLP

Federica Pianta COCUZZA E ASSOCIATI

Annamaria Pinzuti STUDIO LEGALE ASSOCIATO AD ASHURST LLP

Maria Progida PWC - TAX AND LEGAL SERVICES

Daniele Raynaud RAYNAUD STUDIO LEGALE Valentina Ricci

STELÉ PERELLI

Marianna Ristuccia RISTUCCIA & TUFARELLI

Filippo Maria Riva PWC - TAX AND LEGAL SERVICES

Cinzia Romano STUDIO LEGALE SALVATORE DE PAOLIS Tommaso Edoardo Romolotti ROMOLOTTI MARRETTA

Michele Salemo STUDIOCREDIT

Francesca Salerno LEGANCE AVVOCATI ASSOCIATI

Mike Salerno KRCOM

Giuseppe Santarelli TONUCCI & PARTNERS

Vera Santomartino MINISTERO DELL'ECONOMIA E FINANZE

Arturo Santoro PIROLA PENNUTO ZEI

& ASSOCIATI Guido Savelli SPASARO DE MARTINIS

LAW FIRM Paolo Savini

AGENZIA DELLE ENTRATE Filippo Savoia

STUDIO SAVOIA

Felice Schipani AGENZIA DELLE ENTRATE

Alice Scotti STUDIO LEGALE GUASTI

Lidia Maria Sella STUDIO CORNO - MEMBER OF RUSSELL BEDFORD INTERNATIONAL

Andrea Semmola STUDIO LEGALE ASSOCIATO AD ASHURST LLP

Susanna Servi CARABBA & PARTNERS Chiara Sestagalli STUDIO LEGALE ASSOCIATO AD ASHURST LLP

Ginevra Sforza PORTOLANO CAVALLO STUDIO LEGALE

Massimiliano Silvetti LEGÁLIA

Carlo Sinatra STUDIO LEGALE SINATRA Manlio Carlo Soldani

Lorenzo Sozio SPASARO DE MARTINIS LAW FIRM

Elisa Sulcis STUDIO LEGALE SINATRA

Maria Antonietta Tanico STUDIO I EGALE TANICO

Andrea Tedioli STUDIO LEGALE TEDIOLI

Giuseppe Telesca AGENZIA DELLE ENTRATE

Roberto Tirone

COCUZZA E ASSOCIATI Francesca Tironi

PWC - TAX AND LEGAL SERVICES

Davide Tollardo SPASARO DE MARTINIS LAW FIRM

Giacinto Tommasini STUDIO LEGALE ASSOCIATO TOMMASINI E MARTINELLI Stefano Tresca ISEED

Luca Tufarelli RISTUCCIA & TUFARELLI

Valentina Turco PORTOLANO CAVALLO STUDIO LEGALE

Rachele Vacca de Dominicis GRIECO E ASSOCIATI

Mario Valentini PIROLA PENNUTO ZEI & ASSOCIATI

Elisabetta Ventrella BDA STUDIO LEGALE

Fabio Zanchi BDA STUDIO LEGALE

Emilio Zendri ARIETI S.P.A. ACEA GROUP

Domenico Zuccaro CLEARY GOTTLIEB STEEN & HAMIITON I I P

Filippo Zucchinelli PWC - TAX AND LEGAL SERVICES

# JAMAICA

CARL CHEN & ASSOCIATES

FREIGHT HANDLERS LIMITED

INTERPLAN MARITIME AND

TRANSPORT LIMITED RIVI GARDENER &

ASSOCIATE LTD. THE SHIPPING ASSOCIATION

OF JAMAICA

Rollin Alveranga MINISTRY OF WATER, LAND, ENVIRONMENT AND CLIMATE CHANGE

Althea Anderson LEX CARIBBEAN Danielle Archer THE LAW PRACTICE OF DANIELLE S. ARCHER & ASSOCIATES

Gregory Bennett NATIONAL ENVIRONMENT & PLANNING AGENCY

Rachel Bond PATTERSON MAIR HAMILTON

Christopher Bovell DUNNCOX

Errington Case JAMAICA PUBLIC SERVICE COMPANY LIMITED

Terrence Cooper CRIF NM CREDIT ASSURE LIMITED

Brian Denning

PWC JAMAICĂ

Damion Dodd

PWC JAMAICA

ABTAX LIMITED

Nicole Foga

FOGA DALEY

Thalia Francis

Lecia Gave Taylor

HYLTON & HYLTON

Kav-Ann Graham

DELEON & CO

Narda Graham

Gabrielle Grant

Howard Harris

DEVELOPMENT

FOGA DALEY

MYERS, FLETCHER & GORDON,

GOVERNMENT & COMMUNITY

MEMBER OF LEX MUNDI

Marsha Henry-Martin

MINISTRY OF LOCAL

Matthew A. Hogarth

NUNES, SCHOLEFIELD

NUNES, SCHOLEFIELD

IAMAICA PÚBLIC SERVICE

Donovan Jackson

DELEON & CO.

Topaz Johnson

DUNNCOX

Grace Lindo

DELEON & CO.

Melinda Lloyd

Rachael Lodge

FOGA DALEY

Marlon Lowe

DEPARTMENT

Zaila McCalla

OF JAMAICA

Karen McHugh

Karlene McKenzie

Jaime Mendoza

(UNCTAD), GENEVA

CABINET OFFICE OF THE

GOVERNMENT OF JAMAICA

UNITED NATIONS CONFERENCE

ON TRADE & DEVELOPMENT

PWC JAMAICA

COMPANY LIMITED

IAMAICA CUSTOMS

THE SUPREME COURT

WII MOT HOGARTH & CO

DUNNCOX

NUNES, SCHOLEFIELD

KPMG

Joan Ferreira-Dallas

Jemelia Davis THE SUPREME COURT OF JAMAICA

#### JAPAN

KANSAI ELECTRIC POWER

Daiki Akahane LAW OFFICES OF AKAHANE, ISEKI & HONDA (AIH LAW)

Fumika Cho WHITE & CASE

Jeffrey Dressler WHITE & CASE

Takuya Eguchi MORI HAMADA & MATSUMOTO - OSAKA

Toyoki Emoto ATSUMI & SAKAI

Shuntaro Fujii ANDERSON MORI & TOMOTSUNE

Kiyoshi Fujita ADACHI, HENDERSON, MIYATAKE & FUJITA

Miho Fujita ADACHI, HENDERSON, MIYATAKE & FUJITA

Tatsuya Fukui ATSUMI & SAKAI

Shinnosuke Fukuoka NISHIMURA & ASAHI

David Gilmore HERBERT SMITH FREEHILLS

Tomoko Goto NISHIMURA & ASAHI

Taichi Haraguchi ERNST & YOUNG TAX CO.

Yuichi Hasegawa ADACHI, HENDERSON, MIYATAKE & FUJITA

Shunsuke Honda ANDERSON MORI & TOMOTSUNE

Kai Hoshino EY

Keisuke Imon WHITE & CASE

Hiroshi Inagaki HANKYU HANSHIN EXPRESS CO. LTD.

Ryuji Ino ERNST & YOUNG TAX CO. Akiko Isoyama

PWC TAX JAPAN Jun Ito

KINTETSU WORLD EXPRESS, INC.

Saki Kamiya ANDERSON MORI & TOMOTSUNE

Kazuo Kasai WHITE & CASE

Hiroshi Kasuya BAKER & MCKENZIE

Yuijro Katayama NISHIMURA & ASAHI

Kenji Kawakami FUTABA CORPORATION

Toriuchi Kazuki ALPS LOGISTICS CO. LTD.

Takumi Kiriyama NISHIMURA & ASAHI

Akemi Kito PWC TAX JAPAN

Akiko Kobayashi CREDIT INFORMATION CENTER CORP. BAKER & MCKENZIE Hiroyuki Konishi KONISHI TAX AND ACCOUNTING

Masayoshi Kobayashi

Yasuyuki Kuribayashi CITY-YUWA PARTNERS

Takafumi Masukata NIPPON EXPRESS CO., LTD.

Hiroaki Matsui NISHIMURA & ASAHI

Naoki Matsuo CITY-YUWA PARTNERS

Nakano Michiaki SOUTH TORANOMON LAW OFFICES

Kazuya Miyakawa PWC TAX JAPAN

Toshio Miyatake ADACHI, HENDERSON, MIYATAKE & FUJITA

Teppei Mogi *OH-EBASHI LPC & PARTNERS* Michihiro Mori

*NISHIMURA & ASAHI* Tatsuaki Murakami

NISHIMURA & ASAHI Hirosato Nabika CITY-YUWA PARTNERS

Hideto Nakai KINDEN CORP.

Ken Nakatsuka NAKATSUKA KEN TAX ACCOUNTING OFFICE

Keisuke Nishimura WHITE & CASE

Miho Niunoya ATSUMI & SAKAI

Fumiya Obinata NISHIMURA & ASAHI Takeshi Ogura

OGURA ACCOUNTING OFFICE

Daisuke Omote ATSUMI & SAKAI

Takashi Saito CITY-YUWA PARTNERS

Hitomi Sakai

KOJIMA LAW OFFICES Yuka Sakai

CITY-YUWA PARTNERS

GARVEY SCHUBERT BARER LAW FIRM

Kei Sasaki ANDERSON MORI & TOMOTSUNE

Tetsuro Sato BAKER & MCKENZIE

Yuri Sugano NISHIMURA & ASAHI

Sachiko Sugawara ATSUMI & SAKAI

Tomoyuki Susukida WHITE & CASE

Junya Suzuki BAKER & MCKENZIE Yasuyuki Suzuki STANDARD CHARTERED BANK

Yoshimasa Takagi *EY*  Hiroaki Takahashi ANDERSON MORI & TOMOTSUNE

Hiroto Takahashi ATSUMI & SAKAI

Y. Takahashi SANKYU INC

> Junichi Tobimatsu TOBIMATSU LAW

> > Yamamoto Tomohide KINDEN CORP.

Takaharu Totsuka ANDERSON MORI & TOMOTSUNE

Naohiro Toyoda AEON FINANCIAL SERVICE CO. LTD.

Yoshito Tsuji OBAYASHI CORPORATION

Takeo Tsukamoto NISHIMURA & ASAHI Ichiro Tsumiomri

EY

Shougo Tsuruta PWC TAX JAPAN

Yoshihiro Tsutaya ANDERSON MORI & TOMOTSUNE

Yuichi Urata OH-EBASHI LPC & PARTNERS

Jun Usami WHITE & CASE

Kenji Utsumi NAGASHIMA OHNO & TSUNEMATSU

Tatsuya Yagishita DAITO KOUN CO. LTD.

Mizuho Yamada WHITE & CASE

Michi Yamagami ANDERSON MORI & TOMOTSUNE

Shunichi Yamamoto

# JORDAN

DEPARTMENT OF LANDS & SURVEY

# ΕY

Hayja'a Abu Al Hayja'a TALAL ABU GHAZALEH LEGAL SERVICES CO. Nayef Abu Alim

PREMIER LAW FIRM LLP Hanin Abughazaleh

AL TAMIMI & COMPANY ADVOCATES & LEGAL CONSULTANTS

Fatina Abweini MINISTRY OF JUSTICE

Waleed Adi EMRC ENERGY AND MINERALS REGULATORY COMMISSION

Malak Al Hasoun MINISTRY OF JUSTICE

Haifa Al Kiali MAGISTRATES COURT

Zeina Al Nabih AL TAMIMI & COMPANY ADVOCATES & LEGAL CONSULTANTS

Abd El Rahman M. Al Qatawenh *ATTORNEY*  Wijdan Al Rabadi EMRC ENERGY AND MINERALS REGULATORY COMMISSION Anwar Ellaian

Vincent Flamant

Fadiz A. Freij

Talah Ghosheh

Rami Hadidi

LAW FIRM

Tariq Hammouri

George Hazboun

Reem Hazboun

Jenan Hijjawi

DEPARTMENT

THE JORDANIAN ELECTRIC

POWER CO. LTD. (JEPCO)

BEIRUTI ATTORNEYS &

COUNSELORS AT LAW

AMAWI & CO. ADVOCATES & LEGAL CONSULTANTS

HADIDI & CO ATTORNEYS

HAMMOURI & PARTNERS

INTERNATIONAL CONSOLIDATED

INTERNATIONAL CONSOLIDATED

FOR LEGAL CONSULTATIONS

FOR LEGAL CONSULTATIONS

COMPANIES CONTROL

Mohammad Hussein

Tayseer Ismail Ibrahim

NOUR ALSHARQ TRADE

& COMPANY SERVICES

ABDULLAH & PARTNERS

HAMMOURI & PARTNERS

ALI SHARIF ZU'BI, ADVOCATES

& LEGAL CONSULTANTS,

MEMBER OF LEX MUNDI

ASSOCIATES, CONSULTANTS

Abdullah Jaradat

Farah Jaradat

Emad Karkar

PWC JORDAN

Rakan Kawar

Samer Kawar

SAMER KAWAR &

Ahmed Khalifeh

Nadeen Khraset

Nadeen Khresab

Hussein Kofahy

Ammar Krayim

Lama Krayim

Rasha Laswi

Firas Malhas

Hala Mujalli

MUNICIPALITY

LAWYERS

Khaldoun Nazer

KHALIFEH & PARTNERS

LAW FIRM

AND LEGAL ADVISORS

HAMMOURI & PARTNERS

ABDULLAH & PARTNERS

ABDULLAH LAW FIRM

CENTRAL BANK OF IORDAN

KRAYIM CONSTRUCTION

KRAYIM CONSTRUCTION

INTERNATIONAL BUSINESS

Ola Khalil Mohammad

Nour Nayef Momani

GREATER AMMAN

CENTRAL BANK OF JORDAN

CENTRAL BANK OF JORDAN

LEGAL ASSOCIATES

ZALLOUM & LASWI LAW FIRM

LAW FIRM

AL REFA'I INTERNATIONAL

TRANSPORT & CLEARING EST.

AQABA CONTAINER TERMINAL

Ziad Al Shufiyyen EMRC ENERGY AND MINERALS REGULATORY COMMISSION

Maha Al-Abdallat CENTRAL BANK OF JORDAN Mohammad Al-Akhras

PWC JORDAN

Rawan Alameddin HAMMOURI & PARTNERS LAW FIRM

Eman M. Al-Dabbas INTERNATIONAL BUSINESS LEGAL ASSOCIATES

CENTRAL BANK OF JORDAN

ALIAZY & CO. ADVOCATES

& LEGAL CONSULTANTS

HAMMOURI & PARTNERS

EMRC ENERGY AND MINERALS

REGULATORY COMMISSION

CENTRAL BANK OF JORDAN

AMAWI & CO. ADVOCATES

AMAWI & CO. ADVOCATES

& LEGAL CONSULTANTS

& LEGAL CONSULTANTS

KHALIFEH & PARTNERS

Mohammed Amawi

Ahmad Amoudi

CRIF JORDAN

Faisal Asfour

Raaed Asfour

MUNICIPALITY

Hatem Barakat

Jafar Barham

Aya Bassoumi

Ayham Batarseh

Raeda Bawadi

Yotta Bulmer

LAW FIRM

MAGISTRATES COURT

BEIRUTI ATTORNEYS &

COUNSELORS AT LAW

HAMMOURI & PARTNERS

Mohammad Beiruti

I AW FIRM

Murad Awamleh

GREATER AMMAN

JORDAN CUSTOMS

HAMMOURI & PARTNERS

ZÁLLOUM & LASWI LAW FIRM

I AW/YERS

ISTD

Sabri S Al-Khassib

AMMAN CHAMBER

Naser Al-Mughrabi

Ghada Al-Sha'arawi

BEIRUTI ATTORNEYS &

COUNSELORS AT LAW

Zaid Al-Sha'rawi

Hussien Alsorakhi

Eid M. Alwrikat

JUSTICE PALACE

Essa Amawi

ISTD

OF COMMERCE

Liana Al-Mufleh

LAW FIRM

PWC JORDAN

Moath Alshin

Ashraf Alia'fari

Zeinab Aljaafreh

Omar Aljazy

Majd Nemeh INTERNATIONAL CONSOLIDATED FOR LEGAL CONSULTATIONS

Hamza Obidat INTERNATIONAL CONSOLIDATED FOR LEGAL CONSULTATIONS

Mohammad Ouglat ISTD

Mhanna Qattan GREATER AMMAN MUNICIPALITY

Naji Qutieshat INTERNATIONAL BUSINESS LEGAL ASSOCIATES

Osama Y. Sabbagh THE JORDANIAN ELECTRIC POWER CO. LTD. (JEPCO)

Tareq Sahouri SAHOURI & PARTNERS LLC

Siwar Saket KHALIFEH & PARTNERS LAWYERS

Majdi Salaita ALI SHARIF ZU'BI, ADVOCATES & LEGAL CONSULTANTS, MEMBER OF LEX MUNDI

Lana Salameh *JC LAW* 

Omar Salhea ISTD

Omar Sawadha HAMMOURI & PARTNERS LAW FIRM

Manhal Sayigh THE JORDANIAN ELECTRIC POWER CO. LTD. (JEPCO)

Adele Shaban JC LAW

Mohammed Y. Shaban AMIN KAWAR & SONS CO.

Nadia Shahin AMIN KAWAR & SONS CO.

Areen Shraideh INTERNATIONAL BUSINESS LEGAL ASSOCIATES

Stephan Stephan PWC JORDAN

Mohammed-Hanif Tarajia ABDULLAH & PARTNERS

Moawyah Tarawneh KHALIFEH & PARTNERS LAWYERS

Khaled Tuffaha KPMG KAWASMY & PARTNERS CO.

Azzam Zalloum ZALLOUM & LASWI LAW FIRM

Mahmoud Ziuod THE JORDANIAN ELECTRIC POWER CO. LTD. (JEPCO)

Deema Abu Zulaikha TALAL ABU GHAZALEH LEGAL SERVICES CO.

# Kareem Zureikat

Dinara Abdirova

OLYMPEX ADVISERS

Emil Halilyevich Abdrashitov NOTARY ASSOCIATION OF THE ALMATY CITY

Sardar Inarovich Abdysadykov NOTARY ASSOCIATION OF THE ALMATY CITY

Kuben Abzhanov BAKER & MCKENZIE Kuben Abzhanov ED GRATA INTERNATIONAL Saule Akhmetova

GRATA INTERNATIONAL Altynbek Akpanov

ECONOMIC RESEARCH INSTITUTE KAZAKHSTAN Akmaral Akylbayeva

ARNA PARTNERS Gaukhar Alibekova MINISTRY OF NATIONAL ECONOMY

Assel Aralbayeva SUPREME COURT OF THE REPUBLIC OF KAZAKHSTAN

Andrey Artyushenko ARTYUSHENKO & PARTNERS Samat Aryshev

ALMATY ÉNERGO ZBYT Yermek Aubakirov

MICHAEL WILSON & PARTNERS LTD.

Zarina Baikenzhina WHITE & CASE

Rakhat Baisuanov ARNA PARTNERS

Aigul Baizhanova MINISTRY OF JUSTICE

Elmira Battal SYNERGY PARTNERS LAW FIRM

Aidos Bekov JSC STATE CREDIT BUREAU

Arman Berdalin SAYAT ZHOLSHY & PARTNERS

Aidyn Bikebayev SAYAT ZHOLSHY & PARTNERS

Timur Bizhanov MINISTRY OF REGIONAL DEVELOPMENT

Aizhan Bozaeva MINISTRY OF FINANCE

Aziza Bozhakanova MINISTRY OF JUSTICE

Victoria Chagay ARTYUSHENKO & PARTNERS Alexander Chumachenko

*AEQUITAS LAW FIRM* Yuliya Chumachenko *AEQUITAS LAW FIRM* 

Dmitriy Chumakov SAYAT ZHOLSHY & PARTNERS

Saltanat Dauletova Ye KPMG KAZAKHSTAN OJ Ruslan Degtyarenko Nu

DENTONS KAZAKHSTAN LLP

CENTIL LAW FIRM Sungat Essimkhanov NUCLEAR AND ENERGY SUPERVISION AND CONTROL COMMITTEE OF THE

MINISTRY OF ENERGY Alexander Giros PARADIGM PROJECTS KAZAKHSTAN

Ardak Idayatova AEQUITAS LAW FIRM

Majra Iskakova ALMATY ENERGO ZBYT

Kamil Jambakiyev NORTON ROSE FULBRIGHT

Galiya Joldybayeva MINISTRY OF NATIONAL ECONOMY Mariyash Kabikenova REHABILITATION MANAGER Elena Kaeva

PWC KAZAKHSTAN

Aybek Kambaliyev GRATA INTERNATIONAL

Saltanat Kamenova ECONOMIC RESEARCH INSTITUTE KAZAKHSTAN

Maksud Karaketov CENTIL LAW FIRM

Alimzhan Karkinbaev MINISTRY OF REGIONAL DEVELOPMENT

Anel Kassabulatova SIGNUM LAW FIRM

> Aigerim Kauldasheva SUPREME COURT OF THE REPUBLIC OF KAZAKHSTAN

Madina Kazhimova MINISTRY OF NATIONAL ECONOMY

Saltanat Kemalova SIGNUM LAW FIRM

Lyazzat Kereitbayeva MINISTRY OF NATIONAL ECONOMY

Yekaterina Khamidullina AEQUITAS LAW FIRM

Olga Kim CENTIL LAW FIRM

> Askar Konysbayev GRATA INTERNATIONAL Alexander Korobeinikov

BAKER & MCKENZIE Nurlan Kubenov

KPMG KAZAKHSTAN Gaukhar Kudaibergenova

SIGNUM LAW FIRM

AEQUITAS LAW FIRM Gulmira Lamacharipova MINISTRY OF JUSTICE

Elena Lee MICHAEL WILSON & PARTNERS LTD.

Madina Makanova

Yerzhan Manasov LINKAGE & MIND LLP

Marzhan Mardenova PWC KAZAKHSTAN

Yessen Massalin OLYMPEX ADVISERS

Nurkhan Mermankulov SUPREME COURT OF THE REPUBLIC OF KAZAKHSTAN

Bolat Miyatov GRATA INTERNATIONAL Victor Mokrousov

DECHERT KAZAKHSTAN LLP Elena Motovilova

MINISTRY OF FINANCE

Andrei Mukazhanov ALMATY ENERGO ZBYT

Daniyar Mussakhan NORTON ROSE FULBRIGHT Abylkhair Nakinoy

SIGNUM LAW FIRM

Yevgeniya Nossova DECHERT KAZAKHSTAN LLP

Kulbatyrov Nurlan ECONOMIC RESEARCH INSTITUTE KAZAKHSTAN Islambek Nurzhanov SYNERGY PARTNERS LAW FIRM 261

ACKNOWLEDGMENTS

BMF PARTNERS LAW FIRM LLP

Nikita Sergeevich Vasilchuk

ENERGOPROMSTROIPROEKT

DECHERT KAZAKHSTAN LLP

Larissa Yemelyanova

AEQUITAS LAW FIRM

Aigerim Yermahanova

MINISTRY OF NATIONAL

Olga Olegovna Yershova

NOTARY ASSOCIATION

Yerzhan Yessimkhanov

GRATA INTERNATIONAL

Bakytgul Zhabaginova

ECÓNOMIC RESEARCH

Zhanar Zhandossova

SUPREME COURT OF THE

Liza Zhumakhmetova

SIGNUM LAW FIRM

COURT OF ALMATY

Sofiva Zhvlkaidarova

SIGNUM LAW FIRM

PYRAMID BUILDERS

**KFNYA** 

Philip Aluku

SDV TRANSAMI

Hillary Biwott

Dennis Chiruba

**ADVOCATES** 

Philip Coulson

Oliver Fowler

Peter Gachuhi

A4 ARCHITECT

Ben Githinii

Milly Jalega

Barack Barkwang

COULSON HARNEY LLP

Mohammed A. Bhatti

BHATTI ELECTRICAL LIMITED

CAPITAL MARKETS AUTHORITY

ANJARWALLA & KHANNA

COULSON HARNEY LLP

KAPLAN & STRATTON

KAPLAN & STRATTON

Francis Gichuhi Kamau

APT DESIGN SOLUTIONS

William Ikutha Maema

MAEMA ADVOCATES

MAEMA ADVOCATES

B.M. MUSAU & CO.

ISEME KAMALI &

ISEME, KAMAU &

Abdilatif Jarso

**ADVOCATES** 

REPUBLIC OF KAZAKHSTAN

Balykov Daulen Zhumalovich

INTER-DISTRICT ECONOMIC

Bulat Zhulamanov

Saken Zhailauov

INSTITUTE KAZAKHSTAN

SAEN ENGINEERING GROUP

BMF PARTNERS LAW FIRM LLP

OF THE ALMATY CITY

Aigerim Tyurebayeva

KŘMG KÁZAKHŚTAN

Anara Urakova

Azim Usmanov

CENTIL LAW FIRM

Aliya Utegaliyeva

Sergei Vataev

**ECONOMY** 

IIC

PWC KAZAKHSTAN

Ruslan Omarov FIRST CREDIT BUREAU Sergazy Omash

SUPREME COURT OF THE REPUBLIC OF KAZAKHSTAN

Kazieva Orynkul STATE REVENUE COMMITTEE

Yuliya V. Petrenko BMF PARTNERS LAW FIRM LLP

Andrey Yuriyevich Ponomarenko ALMATY BRANCH OF THE RSE RESEARCH AND PRODUCTION CENTER OF LAND CADASTRE

Aigerim Raikhanova

Taizhanova Roza OLYMPEX ADVISERS

Gaukhar Sapina

ECONOMY

Talgat Sariev

SIGNUM I AW FIRM

SIGNUM LAW FIRM

Yerlan Serikbayev

PARTNERS LTD.

Aida Shadirova

Abai Shaikenov

WHITE & CASE

Elmira Shamayeva

Sofia Shaykhrazieva

Meruert Sisembaeva

MINISTRY OF FINANCE

SYNERGY PARTNERS LAW FIRM

SYNERGY PARTNERS LAW FIRM

Alzhan Stamkulov

Nurzhan Stamkulov

SIGNUŃ LÁW FIRM

FIRMA PARITET I TD

Zarina Syzdykova

Dana Tokmurzina

PWC KAZAKHSTAN

Mirat Tokombayev

COMMITTEE OF THE

Yerzhan Toktarov

Botanova Totynur

Shynggys Turez ECONOMIC RESEARCH

Maria Turganbaeva

MINISTRY OF JUSTICE

DEVELOPMENT

CENTIL LAW FIRM

Alexandr Tvo

INSTITUTE KAZAKHSTAN

Nurken Turmakhambetov

MINISTRY OF REGIONAL

MINISTRY OF ENERGY

NUCLEAR AND ENERGY

SUPERVISION AND CONTROL

SAYAT ZHOLSHY & PARTNERS

STATE REVENUE COMMITTEE

Zhaslan Alimgazinovich

GRATA INTERNATIONAL

Ulan Stybayev

Sultanbekov

CENTIL LAW FIRM

MICHAEL WILSON &

DECHERT KAZAKHSTAN I I P

DENTONS KAZAKHSTAN LLP

Darya Ryapissova GRATA INTERNATIONAL

MINISTRY OF NATIONAL

Nazym Seidakhmetova

Kenneth Kamaitha KAPLAN & STRATTON

Martha Kamanu-Mutugi KENYA POWER

Cathrine Kamau DELUXE INKS LIMITED

Reuben Njoroge Kamau Kabbau

DREAMS ARCHITECTS Samuel Kamunyu

CAPITAL MARKÉTS AUTHORITY

Apollo Karumba PWC KENYA

Ronald Khavagali B.M. MUSAU & CO. ADVOCATES

Hassan Kibet ISEME, KAMAU & MAEMA ADVOCATES

Alan Kigen KAMOTHO MAIYO & MBATIA ADVOCATES

William M. Kilonzo

Timothy Kiman SIGINON FREIGHT LTD.

Meshack T. Kipturgo SIGINON FREIGHT LTD.

Owen Koimburi MAZARS KENYA

Emmanuel Kubo SISULE MUNYI KILONZO & ASSOCIATES

Evelyn Kyania B.M. MUSAU & CO. ADVOCATES

David Lekerai ISEME, KAMAU & MAEMA ADVOCATES

Eric Lukoye KENYA TRADE NETWORK AGENCY (KENTRADE)

Dominic Makau CENTRAL ELECTRICALS INTERNATIONAL LTD.

Jacob Malelu B.M. MUSAU & CO. ADVOCATES

Nicholas Malonza SISULE MUNYI KILONZO & ASSOCIATES

Esther Manthi CAPITAL MARKETS AUTHORITY

James Mburu Kamau ISEME, KAMAU & MAEMA ADVOCATES

Ken Melly ISEME KAMAU & MAEMA ADVOCATES (DLA PIPER)

Emma Miloyo DESIGN SOURCE

Mansoor A. Mohamed RUMAN SHIPCONTRACTORS I IMITED

Peter Momanyi MAZARS KENYA

Titus Mukora PWC KENYA

Teresia Munywoki B.M. MUSAU & CO. ADVOCATES

John Muoria WARUHIU K'OWADE & NG'ANG'A ADVOCATES Benjamin Musau B.M. MUSAU & CO. ADVOCATES

Peter Musyimi KENYA LAW REFORM COMMISSION

Susan Mutinda B M MUSAU & CO

ADVOCATES Arnold Mutisya

COULSON HARNEY LLP

KENYA POWER Jane Mutulili I A FEMME ENGINEERING

SERVICES LTD.

THE ARCHITECTURAL ASSOCIATION OF KENYA

Peter Mwaura ANJARWALLA & KHANNA ADVOCATES

James Ndegwa KENYA POWER

Christina Nduba-Banja COULSON HARNEY LLP

Mbage Ng'ang'a WARUHIU K'OWADE & NG'ANG'A ADVOCATES

Christine Njau ISEME, KAMAU & MAEMA ADVOCATES

Victor Njenga KAPLAN & STRATTON

Chege Njoroge LESINKO NJOROGE & GATHOGO

Jacqueline Njoroge B.M. MUSAU & CO. ADVOCATES

Alex Nyagah

Rose Nyongesa ISEME, KAMAU & MAEMA ADVOCATES

Conrad Nyukuri *AXIS KENYA* 

Robert Oimeke ENERGY REGULATORY COMMISSION (ERC)

John Ojwang NAIROBI CITY COUNTY GOVERNMENT

Sam Omukoko METROPOL CORPORATION LTD.

Esther Omulele MMC AFRICA LAW

Andrew Ondieki PWC KENYA

Phillip Onyango KAPLAN & STRATTON

> Tom Odhiambo Onyango TRIPLEOKLAW ADVOCATES

Cephas Osoro HORWATH ERASTUS & CO. MEMBER, CROWE HORWARTH INTERNATIONAL

Charles Osundwa KAPLAN & STRATTON

Andrew Ragui PWC KENYA

> Sonal Sejpal ANJARWALLA & KHANNA ADVOCATES

Joseph Taracha CENTRAL BANK OF KENYA Maureen W. Makutano AXIS KENYA

Angela Waki COULSON HARNEY LLP

Evelyn Wamae KENYA TRADE NETWORK AGENCY (KENTRADE)

Arphaxade Wanjala

Angela Waweru KAPLAN & STRATTON

John Wekesa *KENYA POWER* 

Edmond Wesonga B.M. MUSAU & CO. ADVOCATES

# KIRIBATI

MINISTRY OF PUBLIC WORKS AND UTILITIES

Kenneth Barden ATTORNEY-AT-LAW

Susan Barrie TOBARAOI TRAVEL

Raweita Beniata OLP KIRIBATI

lerevita Biriti KIRIBATI CHAMBER OF COMMERCE AND INDUSTRY

Tomitiana Eritama MINISTRY OF LABOUR & HUMAN RESOURCES DEVELOPMENT

Mantaia Kaongotao MK LAW & CO.

Tieri Kautuntamoa BUSINESS & COMPANIES REGULATORY DIVISION, BUSINESS REGULATORY CENTRE, MINISTRY OF COMMERCE, INDUSTRY & COOPERATIVES

Motiti Moriati Koae DEVELOPMENT BANK OF KIRIBATI

Laokiri Koreaua KIRIBATI TAX OFFICE

Tion Neemia SHIPPING AGENCY OF KIRIBATI

Tiiroa Roneti MINISTRY OF COMMERCE, INDUSTRY AND TOURISM

Mautaake Tannang KIRIBATI ELECTRICAL CONSULTING & CONTRACTING SERVICES

Naata Tekeaa DEVELOPMENT BANK

OF KIRIBATI Tauniu Teraoi Moy TOBARAOI TRAVEL

Reei Tioti MINISTRY OF ENVIRONMENT, LANDS & AGRICULTURE DEVELOPMENT (MELAD)

# KOREA, REP.

Arnold Yoohum Baek KIM & CHANG

Jennifer Min-Sook Chae KOREA CREDIT BUREAU

Kyoung Soo Chang SHIN & KIM Seung Hee Grace Chang SHINHAN CUSTOMS SERVICE INC. Ki Young Kim

YULCHON LLC

BARUN LAW LLC

Seong Won (David) Kim

Sang-jin Kim

HANARO TNS

YULCHON II C

Wonhvung Kim

Yoon Young Kim

YOON & YANG LLC

Youn Jong Kim SHINHAN CUSTOMS

Seong-Cheon Ko

Joonghoon Kwak

Dong Hun Lee

BARUN LAW LLC

Eugene Lee

Hongyou Lee

Jae-Hahn Lee

Kyu Wha Lee

Kyung Yoon Lee

SOJONG PARTNERS

KIM & CHANG

Moonsub Lee

Sangmin Lee

KIM & CHANG

KIM & CHANG

YULCHON LLC

Young Jin Lee

Yong-Hee Lim

Yunseok Lim

Young Min Kim

Jae Wook Oh

Yon Kyun Oh

KIM & CHANG

KIM & CHANG

KIM & CHANG

Danbi Park

Grace Park

Jihye Park

LFF & KO

Sang II Park

SHIÑ & KIM

Sang-ug Ryu

KIM & CHANG

Jeona Seo

Yong Seok Park

HWANG MOK PARK PC

SUPREME COURT OF KOREA

BARUN LAW LLC

YOON & YANG LLC

SAMI

SUPREME COURT OF KOREA

PRICEWATERHOUSECOOPERS

SUPREME COURT OF KOREA

Su Yeon Lee

Seung Yoon Lee

LÉE & KO

Alex Joong-Hyun Lee

SERVICE INC.

SAMĨ

LEE & KO

SAMIL

HWANG MOK PARK PC

PRICEWATERHOUSECOOPERS

PRICEWATERHOUSECOOPERS

KOREA CUSTOMS SERVICE

PANÁLPINA KOREA LTD.

KIM, CHANGE & LEE

Sun Kyoung Kim

Rieu Kim

KEPCO

Paavan Chhabra HEALY CONSULTANTS GROUP PLC

Junghoon Cho KOREAN ELECTRICAL CONTRACTORS ASSOCIATION

Min Kyong Cho WHITE & CASE LLP FOREIGN LEGAL CONSULTANT OFFICE

Sung-Min Cho JOYANG LOGISTICS

Young-Dae Cho KIM & CHANG

Jinhyuk Choi BARUN LAW LLC

Kyung-Joon Choi KIM, CHANGE & LEE

Paul Jihoon Choi

BARUN LAW LLC Sung-Soo Choi KIM & CHANG

Robert Flemer

KIM & CHANG

Mark Goodrich

BARUN LAW LLC

YOON & YANG LI C

HEALY CONSULTANTS

KOREA CUSTOMS SERVICE

PRICEWATERHOUSECOOPERS

Sang-Goo Han

Sang-Hoon Han

SHIN & KIM

Young Huh

GROUP PLC

Ji-Sang Hur

C.W. Hyun

KIM & CHANG

James I.S. Jeon SOJONG PARTNERS

Jae-Wook Jeong

SHIN & KIM

Changho Jo

Bo Moon Juna

KIM & CHANG

HANARO TNŠ

Hyukjun Jung

Jinku Kang

I FF & KO

SAMI

BARUN LAW IIC

Kvung-won Kang

Young-Seok Ki

Byung-Tae Kim

Chul Man Kim

YULCHON LLC

Jennifer Min Sun Kim

SOJONG PARTNERS

Jong-Hyun Kim

SHIN & KIM

SHIN & KIM

SHIN & KIM

PRICEWATERHOUSECOOPERS

Haeng Chang Jung

SANNI

lason Ha

WHITE & CASE LLP FOREIGN LEGAL CONSULTANT OFFICE

Isabel Cleaver HEALY CONSULTANTS GROUP PLC

Nada Bourahmah

Naimah Brown

Alok Chuah

Bader Ali Dashti

ADMINISTRATION

Fouad Douglas

AL-SHATTI & CO.

**ADMINISTRATION** 

Mahmoud Ezzat

CAPITAL MARKET

Jomon George

Michel Ghanem

MEYSAN PARTNERS

MEYSAN PARTNERS

Sam Habbas

& PARTNERS

Marc-Aurele Grassin

ASAR – AL RUWAYEH

Mohammed Haneefa MAERSK KUWAIT CO. W.L.L.

Hussein M. Hassan ABDULLAH KH. AL-AYOUB & ASSOCIATES, MEMBER

OF LEX MUND

Samir Ibrahim

& PARTNERS

SYSTEMS

Dany Labaky

Ahmed Labib

& PARTNERS

Aniu Menon

OF LEX MUND

Ayman Nada

Seth Ochiena

GROUP PLC

& CO.

CAPITAI MARKET

Wael S. Khalifa

ALRAAI LAW FIRM

Jad Jabre ASAR – AL RUWAYEH

GLOBAL CLEARINGHOUSE

Mazen A. Khoursheed

PACKAGING & PLASTIC

INDUSTRIES CO. KSCC

THE LAW OFFICE OF

AL-ESSA & PARTNERS

ASAR – AL RUWAYEH

ABDULLAH KH. AL-AYOUB & ASSOCIATES, MEMBER

Abdulrahman Mohamad

AUTHORITY OF KUWAIT

ÁL MARKAZ LAW FIRM

HEALY CONSULTANTS

Rabea Saad Al-Muhanna

HORWATH AL-MUHANNA

8 CO

Haya Essa Al Zayed

MINISTRY OF JUSTICE

AUTHORITY OF KUWAIT

HORWATH AL-MUHANNA

Talal Edan

CUSTOMS - GENERAL

CUSTOMS - GENERAL

PRICEWATERHOUSECOOPERS

FY

THE LAW OFFICES OF MISHARI

AI-GHAZALI AND RAWAN

MISHARI AI -GHAZALI

AL-ADWANI LAW FIRM

Maysaa Mousa Bushihri

ABDULRAZZAQ ABDULLAH & PARTNERS LAW FIRM

KUWAIT MUNICIPALITY

Twinkle Anie Chacko

Minah Seo HWANG MOK PARK PC

Ji Seon Kim HWANG MOK PARK PC

Changho Seong SEOUL CENTRAL DISTRICT COURT

Mi-Jin Shin *KIM & CHANG* Philippe Shin

SHIN & KIM Moon-Bae Sohn

KOREA CREDIT BUREAU Ahn Soovoung

HWANG MOK PARK PC

Kiwon Suh CHEONJI ACCOUNTING CORPORATION

Catherine J. Yeo KIM & CHANG

Elizabeth Shinwon Yoon SHINHAN CUSTOMS SERVICE INC.

Jae-Yoon Yoon KOREA CUSTOMS SERVICE

Huiwon Yun HUIWON YUN PRIVATE PRACTITIONER

# козоvо

KPMG ALBANIA SHPK MINISTRY OF ECONOMIC DEVELOPMENT (MED)

MINISTRY OF TRADE

USAID PARTNERSHIPS FOR DEVELOPMENT PROJECT

Leonora Beka KALO & ASSOCIATES

Gani Bucaj ENERGY REGULATORY OFFICE

Destan Bujupaj DESTAN BUJUPAJ ENFORCEMENT AGENT

Shyqiri Bytyqi VALA CONSULTING

Ali Curri KESCO Naim Devetaku

VALA CONSULTING

Sokol Elmazaj BOGA & ASSOCIATES

Mirjeta Emini BOGA & ASSOCIATES

Yllka Emini TAX ADMINISTRATION OF KOSOVO

Haxhi Gashi UNIVERSITY OF PRISHTINA, LAW FACULTY

Adea Geci AB OLIVIER & ASSOCIATES LLC

Lorena Gega PRICEWATERHOUSECOOPERS AUDIT SH.P.K.

Jashar Goga KOSOVO CUSTOMS

Valon Hasani LAWYER

Bujar Haxhidauti

KÓSOVO CUSTOMS Rudina Heroi-Puka

KESCO

# Naim Huruglica KOSOVO CUSTOMS

Rifat Hyseni TAX ADMINISTRATION OF KOSOVO

Albert Islami ALBERT ISLAMI & PARTNERS Liresa Kadriu

VALA CONSULTING Arben Kelmendi KELMENDI & PARTNERS LLC

Leonik Mehmeti DELOITTE

Fitore Mekaj BOGA & ASSOCIATES

Delvina Nallbani BOGA & ASSOCIATES

Driton Nikaj RAIFFEISEN LEASING KOSOVA SH.P.K. Besim Osmani

AB OLIVIER & ASSOCIATES LLC Besim Osmani INTERLEX ASSOCIATES LLC

Valdet Osmani ARCHITECT ASSOCIATION OF KOSOVO

Loreta Peci PRICEWATERHOUSECOOPERS

AUDIT SH.P.K. Naser Prapashtica CRIMSON CAPITAL

Blerim Prestreshi SCLR PARTNERS

Ilaz Ramajli RAMAJLI & PARTNERS CO. Vigan Rogova ETHEM ROGOVA LAW FIRM

Ariana Rozhaja VALA CONSULTING

Shendrit Sadiku PRICEWATERHOUSECOOPERS KOSOVO

Sami Salihu TAX ADMINISTRATION OF KOSOVO

Arbena Shehu NOTARY CHAMBER OF THE REPUBLIC OF KOSOVO

Teki Shehu

Ardi Shita Fatmir Stublla

Arbresha Tuhina BAKER TILLY KOSOVO

Gëzim Xharavina ARCHITECTURAL, DESIGN AND ENGINEERING

Arta Xhema BAKER TILLY KOSOVO

Lulzim Zeka BAKER TILLY KOSOVO

Petrit Zeka BAKER TILLY KOSOVO Shpend Zeka

PRICEWATERHOUSECOOPERS KOSOVO

Ruzhdi Zenelaj *DELOITTE* 

Ruzhdi Zeqiri CRIMSON CAPITAL

Shaha Zylfiu CENTRAL BANK OF THE REPUBLIC OF KOSOVO

# KUWAIT

TALAL ABU-GHAZALEH LEGAL (TAG-LEGAL)

Maged Abd Al Hady HORWATH AL-MUHANNA & CO.

Mohammad Abdal ZAIN GROUP

Nader Abdelaziz ASAR – AL RUWAYEH & PARTNERS

Sherif Shawki Abdel-Fattah PRICEWATERHOUSECOOPERS AL-SHATTI & CO.

Farid Abdin MAERSK KUWAIT CO. W.L.L.

Ahmed Abdou ASAR – AL RUWAYEH

& PARTNERS Abdulrazzaq Abdullah

ABDULRAZZAQ ABDULLAH & PARTNERS LAW FIRM Hossam Abdullah

AL-HOSSAM LEGAL Hani Abu Daqa CREDIT INFORMATION

NETWORK Mohammad Abulwafa ASAR – AL RUWAYEH

& PARTNERS Lina A.K. Adlouni ADLOUNI & PARTNERS

LEGAL CONSULTANTS & ATTORNEYS LAW FIRM Hossam Afify

PRICEWATERHOUSECOOPERS AL-SHATTI & CO.

Basma Akbar CAPITAL MARKET AUTHORITY OF KUWAIT

Khaldah Al Ali MINISTRY OF FINANCE

Hanan Al Gharabally CAPITAL MARKET AUTHORITY OF KUWAIT

Jasim Mohammad Al Habib KUWAIT MUNICIPALITY

Hamad M. Al Mashaan AL-AHLIA CONTRACTING GROUP

Heyam Al Mehri MINISTRY OF JUSTICE

Meshari Al Nusf KUWAIT INSURANCE COMPANY

Hashem Al Qallaf KUWAIT CITY FIRST

INSTANCE COURT Rezq Al Sammak KUWAIT INSURANCE COMPANY

Nouf Al Sanea CAPITAL MARKET AUTHORITY OF KUWAIT

Ahmed Abdul Aziz Al Thuwaikh

KUWAIT CITY FIRST INSTANCE COURT

Fahad Al Zumai KUWAIT UNIVERSITY

Ayyad Al-Adwani AL-ADWANI LAW FIRM

Aiman Alaraj KEO INTERNATIONAL CONSULTANTS

Waleed Al-Awadhi CENTRAL BANK OF KUWAIT Abdullah Al-Ayoub ABDULLAH KH. AL-AYOUB & ASSOCIATES, MEMBER OF LEX MUNDI

Abrar Alazemi MINISTRY OF FINANCE

Anwar Al-Bisher ALBISHER LEGAL GROUP

Ahmed Aldhoayan ALRAAI LAW FIRM

Areej Aldulaimi MINISTRY OF JUSTICE

Omar Hamad Yousuf Al-Essa THE LAW OFFICE OF AL-ESSA & PARTNERS

Nada F.A. Al-Fahad GEC DAR GULF ENGINEERS

Adaweyah Alfailakawi MINISTRY OF COMMERCE

THE LAW OFFICES OF MISHARI

AL-GHAZALI AND RAWAN

Rawan M. Al-Ghazali

MISHARI AL-GHAZALI

AUTHORITY OF KUWAIT

Hanan Almudhahkah

MINISTRY OF FINANCE

AUTHORITY OF KUWAIT

AREF INVESTMENT GROUP

Nora Al-Haroun

CAPITAL MARKET

Shaikhah Alhelal

Rasha Al-Naibari

CAPITAL MARKET

Waleed Alowaiyesh

AUTHORITY OF KUWAIT

AUTHORITY OF KUWAIT

CAPITAL MARKET

Yousef Alroumi

CAPITAL MARKET

Jasem Alsharekh

ALRAAI LAW FIRM

Adnan Alsharrah

Fahed Al-Subaih

Haya Alzayed

CAPITAL MARKET

**NFTWORK** 

CREDIT INFORMATION

Tarig Hamad Alshatti

AL-DOSTOUR LAW FIRM

AUTHORITY OF KUWAIT

MINISTRY OF JUSTICE

ARDU RAHMAN MOHAMAD

AL-BAHAR AND SONS WLL

ASAR – AL RUWAYEH

AL-TWAIJRI & PARTNERS

Waleed BenHassan

Piyush Bhandari

CONSULTANCY

CONSULTANCY

Priyanka Bhandari

CREDIT INFORMATION

INTUIT MANAGEMENT

INTUIT MANAGEMENT

Naied Abdul Aziz

Akusa Batwala

Lutfi Ben Fatma

& PARTNERS

NETWORK

Jasem Al-Oun

Lulwha Alfahad

CONSULTANTS

AND INDUSTRY

MINISTRY OF FINANCE

Mohammed Radwan ALRAAI LAW FIRM

Johnson Rajan INTUIT MANAGEMENT CONSULTANCY

Ganesh Ramanath PRICEWATERHOUSECOOPERS AL-SHATTI & CO.

Abdulwahab Abdullatif Sadeq MEYSAN PARTNERS

Aya Salih *AL-ADWANI LAW FIRM* 

Ibrahim Sattout ASAR – AL RUWAYEH & PARTNERS

Afrah Shabeeb THE LAW OFFICES OF MISHARI AL-GHAZALI AND RAWAN MISHARI AL-GHAZALI

Chetan Sharma ABDULLAH KH. AL-AYOUB & ASSOCIATES, MEMBER OF LEX MUNDI

Emad Tawfiq

David Walker ASAR – AL RUWAYEH & PARTNERS

Abdullah Y. Al Khurafi MIRAS LEGAL

Ahmed Zakaria BOUBYAN CAPITAL INVESTMENT

#### KYRGYZ REPUBLIC

Almaz Abdiev DEPARTMENT OF CADASTRE AND REGISTRATION OF RIGHTS ON IMMOVABLE PROPERTY

Yulia Abdumanapova BAKER TILLY BISHKEK LLC

Gulnara Akhmatova LAWYER

Atabek Akhmedov GRATA INTERNATIONAL

Sanzhar Aldashev GRATA INTERNATIONAL

Bayansulu Bassepova PWC KAZAKHSTAN

Kerim Begaliev CENTIL LAW FIRM

Elena Bit-Avragim VERITAS LAW AGENCY

Samara Dumanaeva KOAN LORENZ

Nurlan Dzhusumaliev MINISTRY OF ECONOMY

Bakytbek Dzhusupbekov DEPARTMENT OF CADASTRE AND REGISTRATION OF RIGHTS ON IMMOVABLE PROPERTY

Victor Efremov VERITAS LAW AGENCY

Akjoltoi Elebesova CREDIT INFORMATION BUREAU ISHENIM

Chynara Esengeldieva KOAN LORENZ

Kymbat Ibakova KOAN LORENZ

Indira Ibraimova MEGA STROY LLC

Aidaraliev Erkin Isagalievich ALTERNATIVA GARANT LAW FIRM Saara Kabaeva KOAN LORENZ Merim Kachkynbaeva KALIKOVA & ASSOCIATES

*LAW FIRM* Elena Kaeva

PWC KAZAKHSTAN Amanbek Kebekov

DEPARTMENT OF CADASTRE AND REGISTRATION OF RIGHTS ON IMMOVABLE PROPERTY

Sultan Khalilov KALIKOVA & ASSOCIATES LAW FIRM

Evgeny Kim KOAN LORENZ

Nurdin Kumushbekov USAID BEI BUSINESS ENVIRONMENT IMPROVEMENT PROJECT (BY PRAGMA CORPORATION)

Kuttubai Marzabaev ORION CONSTRUCTION COMPANY

Chinara Moldobaeva Umtul Muratkyzy KOAN LORENZ

Mariya Nazarova PWC KAZAKHSTAN

Karlygash Ospankulova IGROUP, PUBLIC ASSOCIATION

Elena Petrova JSC BISHKEKKYRYLUSH

Nargiz Sabyrova VERITAS LAW AGENCY

Aisanat Safarbek Kyzy GRATA INTERNATIONAL

Emil Saryazhiev CREDIT INFORMATION BUREAU ISHENIM

Erkin Saryazhiev KOMPANION BANK CJSC

Kanat Seidaliev GRATA INTERNATIONAL

Saodat Shakirova ARTE LAW FIRM

Tatyana Shapovalova Aidin Omuralievich Sharsheev CENTRAL COLLATERAL REGISTRATION OFFICE UNDER

MINISTRY OF JUSTICE Anvar Suleimanov

PWC KAZAKHSTAN Guljan Tashimova ORION CONSTRUCTION COMPANY

Nurlan Sadykovich Temiraliev MINISTRY OF JUSTICE

Jibek Tenizbaeva KOAN LORENZ

Idaiat Toktash LAW FIRM LEX

Asel Tursuniiazova KUMAREL NURAMIR LLC

Gulnara Uskenbaeva AUDIT PLUS

Gulnara Uskenbaeva SUPPLIER ASSOCIATION -COMMITTEE MEMBER OF CCI Mansur Usmanov

Mega Stroy LLC

# LAO PDR

Chonchanok Akarakitkasem LS HORIZON LIMITED (LAO) Anthony Assassa VDB LOI

Phetmany Boualivong ELECTRICITE DU LAOS

Thatsnachone Bounthanh XANGLAO ENGINEERING CONSULTANTS

Siri Boutdakham LAO LAW & CONSULTANCY GROUP

Khammuan Bouxatry ZICOLAW (LAOS) SOLE CO. LTD.

Xaynari Chanthala LS HORIZON LIMITED (LAO)

Chatchai Chanyuttasart HUNG HUANG (LAO) LOGISTICS CO. LTD.

Nawika Charoenkitchatorn LAO PREMIER INTERNATIONAL LAW OFFICE

Sirikarn Chattrastrai LAO PREMIER INTERNATIONAL LAW OFFICE

Rawat Chomsri LAO PREMIER INTERNATIONAL LAW OFFICE

Agnès Couriol DFDL

Bounyong Dalasone LAO PREMIER INTERNATIONAL LAW OFFICE

Bounyasith Daopasith LAO PREMIER INTERNATIONAL LAW OFFICE

Aristotle David ZICOLAW (LAOS) SOLE CO. LTD.

Simeuang Douangbouddy XANGLAO ENGINEERING CONSULTANTS

Somlith Duangchanpasert

Daodeuane Duangdara VDB LOI

Steve Goddard ARION LEGAL

Petlumpanh Inthajuck ELECTRICITE DU LAOS

Bounlay Kangmanivanh VDB LOI

Valyna Keochomsi LS HORIZON LIMITED (LAO)

Dokkeo Keovongsa BANK OF LAO PDR

Phetlamphone Khanophet BANK OF LAO PDR

Sisomephieng Khanthalivanh BANK OF LAO PDR

Kan Khuprasert LAO PREMIER INTERNATIONAL LAW OFFICE

Ganesan Kolandevelu KPMG LAO CO. LTD.

Natchar Leedae LAO PREMIER INTERNATIONAL LAW OFFICE

Anna Linden SCIARONI & ASSOCIATES Ha Manh Nguyen

EY

Christian Metzger Vongsa Nanthavong ELECTRICITE DU LAOS Tuan Nhu Nguyen

Souvanno S. Phabmixay SV LEGAL ADVOCATE (LAO) CO. LTD. Janis Gavars

OF LEX MUNDI

ESTMA LTD.

Andris Ignatenko

Viesturs Kadiķis

Valters Kalme

Irina Kostina

OF LEX MUNDI

SADALES TIKLS AS

Dainis Leons

Indrikis Liepa

Dainis Locs

COBALT LÈGAL

Rolands Lūsveris

Zane Markvarte

I AW OFFICE

Ivo Maskalans

COBALT LEGAL

Baiba Orbidane

OF LEX MUNDI

Guna Paidere

llze Rauza

PWC LATVIA

Lelde Rozentale

Elina Rozulapa

Andris Škutāns

Sandra Stipniece

Darja Tagajeva

PWC LATVIA

Ruta Teresko

BIROIS

AZ SERVICE LTD.

Jānis Timermanis

Edgars Timpa

Ingus Užulis

Elina Vilde

Sabine Vilka

COBALT LEGAL

Armands Viskers

ELLEX KLAVINS, MEMBER

ELLEX KLAVINS, MEMBER

BALTIC LEGAL

Krista Zariņa

OF LEX MUND

Agate Ziverte

PWC LATVIA

Daiga Zivtina

OF LEX MUNDI

Vadims Zvicevics

COBALT LEGAL

Maris Vainovskis

EVERSHEDS BITANS

EVERSHEDS BITANS

AS KREDĪTINFORMĀCIJAS

STATE LABOUR INSPECTORATE

PUBLIC UTILITIES COMMISSION

CHAMBER OF SWORN

NOTARIES OF LATVIA

AB WAYS

FR3

SADALES TIKLS AS

Snezhina Kazakova

DHL EXPRESS LATVIA

ELLEX KLAVINS, MEMBER

COURT ADMINISTRATION

MARKVARTE LEXCHANGE

ELLEX KLAVINS, MEMBER

REGISTER OF ENTERPRISES

STATE LAND SERVICE OF

THE REPUBLIC OF LATVIA

ELLEX KLAVINS, MEMBER

PUBLIC UTILITIES COMMISSION

PUBLIC UTILITIES COMMISSION

Viengsavanh Phanthaly ZICOLAW (LAOS) SOLE CO. LTD.

Nampanya Phayboun ZICOLAW (LAOS) SOLE CO. LTD.

Komonchanh Phet-asa ELECTRICITE DU LAOS

Vassana Phetlamphanh ELECTRICITE DU LAOS

Sengny Phimmany SCIARONI & ASSOCIATES

Khamphaeng Phochanthilath ZICOLAW (LAOS) SOLE CO. LTD.

Viengsamone Phommavongsa

LAO PREMIER INTERNATIONAL

LAO PREMIER INTERNATIONAL

LAO INTERCONSULT CO. LTD.

COLLIERS INTERNATIONAL

STATE LABOUR INSPECTORATE

Ketsana Phommachanh MINISTRY OF JUSTICE Chansamone Phommachanto

TEC LOGISTICS

BANK OF LAO PDR

Latsamy Sysamouth

MINISTRY OF JUSTICE

Danyel Thomson

Arpon Tunjumras

Patthana Xaykosy

Monmany Yaganagi

Raivis Bušmanis

LATVIJAS BANKA

OF TAX ADVISERS

Andris Dimants

COBALT LEGAL

OF LEX MUNDI

OF LEX MUNDI

Edvīns Draba

& PARTNERS

PWC LATVIÁ

Kalvis Engīzers

COBALT LEGAL

Kristīne Gailīte

COBALT LEGAL

Kaspars Freimanis

Jānis Dreimanis

Valters Diure

Anete Dimitrovska

ELLEX KLAVINS, MEMBER

ELLEX KLAVINS, MEMBER

COURT ADMINISTRATION

Zlata Elksniņa-Zaščirinska

PRIMUS ATTORNEYS-AT-LAW

LAW FIRM SORAINEN

LATVIAN ASSOCIATION

Andis Čonka

Ainis Dabols

LAW OFFICE

LAW OFFICE

ΙΑΤΥΙΑ

Huong Vu

FΥ

Phonexay Southiphong

DESIGN GROUP CO. LTD.

Bob Weetol Livingstone

UNITED METHODIST

ATTORNEY-AT-LAW

Nim'ne E. Mombo

PKF INTERNATIONAL

HUMAN RESOURCE

HUMAN RESOURCE

Ndubuisi Nwabudike

SANNOH & PARTNERS

James Nyenpan

LEGAL WATCH

BRO'S ELECTRIC

Manzuer A. Raji

Arabella Reed

Sylvester Rennie

Boye A. Robertson

CORPORATIONS (MCC)

Philomena Bloh Sayeh

CENTER FOR NATIONAL

(NATIONAL ARCHIVES)

Ocelia Scott

Yancy Seeboe

DOCUMENTS & RECORDS

CENTRAL BANK OF LIBERIA

ASSOCIATION OF LIBERIA

Steven D. Seimavula

PKF INTERNATIONAL

WEST CONSTRUCTION

SHERMAN & SHERMAN

ALLIANCE CONSULTING

ENGINEERS, PLANNERS

& SURVEYORS INC.

Christoper C. Swen

LIBERIA LTD. (BBTELL)

Darlington Y. Talery

KEMP & ASSOCIATES

Ambrose Taplah

Justin Tengbeh

I AW OFFICE

Nyenati Tuan

J. Awia Vankan

ASSOCIATES, INC.

ASSOCIATES, INC.

BEST BRAINS TECHNOLOGY

LIBERIA REVENUE AUTHORITY

NATIONAL CUSTOM BROKERS

ASSOCIATION OF LIBERIA

TUAN WREH LAW FIRM

HERITAGE PARTNER &

T. Negbalee Warner

HERITAGE PARTNER &

Benjamin M. Togbah

COOPER & TOGBAH

Robert Smallwood

Victor B Smith

Roland D. Siaka

LIBERIA, INC.

Albert S Sims

PWC

NATIONAL CUSTOM BROKERS

MONROVIA CITY

LEGAL WATCH

PWC

AND CONSTRUCTION

ASSOCIATES (BECCA)

AFSAT CORPORATION

Bill Nyumah

Klade Neufville

Brenda Brewer Moore

ASSOCIATION OF LIBERIAN

PROFESSIONALS (ALHRP)

ASSOCIATION OF LIBERIAN

PROFESSIONALS (ALHRP)

**UNIVERSITY** 

Jura Lynch

# LEBANON

Nadim Abboud LAW OFFICE OF A. ABBOUD & ASSOCIATES

Nina Abdallah KHATTAR ASSOCIATES

Nada Abdelsater-Abusamra ABDELSATER ABUSAMRA & ASSOCIATES - ASAS LAW

Marie Abi Antoun ABDELSATER ABUSAMRA & ASSOCIATES - ASAS LAW

Nancy Abou Ghaida MENA CITY LAWYERS

Riham Al Ali SMAYRA LAW OFFICE

Zeina Azzi OBEID & MEDAWAR LAW FIRM Corinne Baaklini MENA CITY LAWYERS

Jean Baroudi BAROUDI & ASSOCIATES

Boutros Bou Lattouf
EBL BUREAU IN BEIRUT

Tony Boutros RUSSELL BEDFORD INTERNATIONAI

Najib Choucair CENTRAL BANK OF LEBANON

Alice Choueiri MENA CITY LAWYERS

Hadi Diab SMAYRA LAW OFFICE

Mario El Cheikh AGC SAL

Richard El Mouallem PWC LEBANON

Nada Elsayed PWC LEBANON

Hadi Fathallah ESCO FATHALLAH & CO.

Izzat Fathallah ESCO FATHALLAH & CO.

Wafic Fathallah ESCO FATHALLAH & CO.

Ribal Fattal LAW OFFICE OF A. ABBOUD & ASSOCIATES

Elie Feghali BADRI AND SALIM EL MEOUCHI LAW FIRM, MEMBER OF INTERLEGES

Lea Ferzli BAROUDI & ASSOCIATES

Serena Ghanimeh ABDELSATER ABUSAMRA & ASSOCIATES - ASAS LAW

Ghassan Haddad BADRI AND SALIM EL MEOUCHI LAW FIRM, MEMBER OF INTERLEGES

Rawad Halawi

Rayan Hdayfe EMEA LEGAL COUNSELS

Walid Honein BADRI AND SALIM EL MEOUCHI LAW FIRM, MEMBER OF INTERLEGES

Chawkat Houalla ADIB & HOUALLA LAW OFFICE

Fady Jamaleddine MENA CITY LAWYERS

Mohammad Joumaa PWC LEBANON Georges Jureidini COSERV SARL -PANALPINA AGENTS

Elie Kachouh ELC TRANSPORT SERVICES SAL Georges Kadige

KADIGE & KADIGE LAW FIRM Michel Kadige

KADIGE & KADIGE LAW FIRM Raydan Kakoun

BADRI AND SALIM EL MEOUCHI LAW FIRM,

MEMBER OF INTERLEGES Tatiana Kehdy BAROUDI & ASSOCIATES

Najib Khattar KHATTAR ASSOCIATES

Abdo Maatouk SMAYRA LAW OFFICE

Georges Mallat *HYAM G. MALLAT LAW FIRM* Nabil Mallat

HYAM G. MALLAT LAW FIRM Aline Matta TALAL ABU-GHAZALEH LEGAL (TAG-LEGAL)

Rachad Medawar OBEID & MEDAWAR LAW FIRM

Mirvat Moustapha MENA CITY LAWYERS

Andre Nader NADER LAW OFFICE

Rana Nader NADER LAW OFFICE

Toufic Nehme LAW OFFICES OF TOUFIC NEHME

Rana Osman MENA CITY LAWYERS

Nehman Rhayem ELECTRICITÉ DU LIBAN

Mireille Richa TYAN & ZGHEIB LAW FIRM

Jihan Rizk *KHATTAR ASSOCIATES* 

> Jihad Rizkallah BADRI AND SALIM EL MEOUCHI LAW FIRM, MEMBER OF INTERLEGES

Yara Romanos BADRI AND SALIM EL MEOUCHI LAW FIRM, MEMBER OF INTERLEGES

Mustafa Saadeh TYAN & ZGHEIB LAW FIRM

Christelle Sakr TYAN & ZGHEIB LAW FIRM Nisrine Mary Salhab

HYAM G. MALLAT LAW FIRM Rached Sarkis CONSULTANT

Mona Sfeir *HYAM G. MALLAT LAW FIRM* Rami Smayra

SMAYRA LAW OFFICE Nady Tyan

TYAN & ZGHEIB LAW FIRM Alaa Zeineddine EMEA LEGAL COUNSELS

# **LESOTHO**

Archiplan Studio Bidvest Panalpina Logistics KHATLELI TOMANE MOTEANE (KTM) ARCHITECTS MASERU MUNICIPAL COUNCIL

Emile du Toit EY

Motselisi Khiba HARLEY & MORRIS Mannete Khotle COMPUSCAN LESOTHO

Makali Lepholisa LESOTHO REVENUE AUTHORITY

Qhalehang Letsika MEI & MEI ATTORNEYS INC.

Mateboho Litlhakanyane QUANTUM CONSULTANTS

Monica Louro WEBBER NEWDIGATE

Veronica Matiea HIGH COURT

> John Mclean COMPUSCAN LESOTHO

Renate Mholo EY Denis Molyneaux WEBBER NEWDIGATE

Tseliso Monaphathi HIGH COURT

Ntlatlapa Mosae SELLO-MAFATLE ATTORNEYS

Molupe Mothepu LESOTHO REVENUE AUTHORITY

Daan Roberts WEBBER NEWDIGATE

Duduzile Seamatha PWC

Tiisetso Sello-Mafatle SELLO-MAFATLE ATTORNEYS

Lindiwe Sephomolo

ASSOCIATION OF LESOTHO EMPLOYERS AND BUSINESS Starford Sharite HIGH COURT

Hennie Smit

PWC SOUTH AFRICA Mooresi Tau Thabane

Marorisang Thekiso PWC

Phoka Thene LETŠENG DIAMONDS Mark Frederick Webber

HARLEY & MORRIS

Dieter Winkler COMPUSCAN LESOTHO

# LIBERIA

Arthur Abdulai *EXPRESS HANDLING SERVICES* Kofi Abedu-Bentsi

BAKER TILLY LIBERIA Adebayo M. Adeyemi

TSC ENGINEERING AND CONSTRUCTION CONSULTANTS, INC.

Rajesh Angepat BOLLORÉ AFRICA LOGISTICS

Patrick Bono FRONTIER LOGISTICS INC

Henry N. Brunson FEDEX

William Buku LIBERIA REVENUE AUTHORITY F. Augustus Caesar Jr. CAESAR ARCHITECTS, INC.

Eva-Mae Campbell CAESAR ARCHITECTS, INC.

Preston Chea Doe THELMA LAW & ASSOCIATES

Clarence Cooper FRONTIER LOGISTICS INC Henry Reed Cooper

COOPER & TOGBAH LAW OFFICE John Davis

LIBERIA BANK FOR DEVELOPMENT AND INVESTMENT

Morris Davis KEMP & ASSOCIATES Frank Musah Dean DEAN & ASSOCIATES

Samuel Dennis Jr.

Moses Dolo

CORPORATION

Fonsia Donzo

Folbay Edwin

Francis Folleh

LAW OFFICE

Lucia Gbala

Deweh Gray

BRO'S ELECTRIC

SEB ELECTRICAL TEAM

CENTRAL BANK OF LIBERIA

FRONTIER LOGISTICS INC

SEB ELECTRICAL TEAM

AND CONSTRUCTION

ASSOCIATES (BECCA)

George Fonderson

BAKER TILLY LIBERIA

Arthur W.B. Fumbah

HERITAGE PARTNER &

ASSOCIATION OF LIBERIA

ASSOCIATES, INC.

FEMALE LAWYERS

LIBERIA ELECTRICITY

JSGB & ASSOCIATES

LEGAL CONSULTANTS

LIBERIA BUSINESS REGISTRY

Momolu G. Kanda Kai

Sophie Kayemba Mutebi

ALLIANCE CONSULTING

ENGINEERS. PLANNERS

ASSOCIATION OF LIBERIAN

PROFESSIONALS (ALHRP)

ASSOCIATION OF LIBERIAN

PROFESSIONALS (ALHRP)

& SURVEYORS INC.

Ionah Soe Kotee

HUMAN RESOURCE

HUMAN RESOURCE

HENRIES LAW FIRM

Kwaiwo Kotee

Cooper Kruah

Ernest Hughes

CORPORATION

Ruth Jappah

Cyril Jones

JÓNES & JONES

CONGLOE AND

Boakai Kollie

PWC

ASSOCIATES INC.

Abu Kamara

BAKER TILLY LIBERIA

Christine Sonpon Freeman COOPER & TOGBAH

Emmanuel Enders

LIBERIA ELECTRICITY

#### LIBYA

ALTERAZ ENGINEERING CONSULTANTS

GOLDEN PLANNER ARCHITECTURE AND ENGINEERING

ZAHAF & PARTNERS LAW FIRM Ahmed Abdulaziz MUKHTAR, KELBASH & ELGHARABLI

Abdallah B. Al Hasse CONSULTANCY HOUSE

Abdudayem Elgharabli MUKHTAR, KELBASH & ELGHARABLI

Abdul Salam El-Marghani PWC

Husam Elnaili *PWC* 

Mahmoud ELSheikh UNIVERSITY OF TRIPOLI

Ahmed Ghattour AHMED GHATTOUR & CO.

Paolo Greco P&A LEGAL

Jalal Hamad CONSULTANCY HOUSE

Hassan Hassaan DLA MATOUK BASSIOUNY (PART OF DLA PIPER GROUP)

Bahloul Kelbash MUKHTAR, KELBASH & ELGHARABLI

Belkasem Magid Obadi GENERAL ELECTRICITY COMPANY OF LIBYA (GECOL)

Ibrahim Maher DLA MATOUK BASSIOUNY (PART OF DLA PIPER GROUP)

Mahmud Mukhtar MUKHTAR, KELBASH & ELGHARABLI

Ali Naser LIBYAN CREDIT INFORMATION CENTER

Abuejila Saif Annaser SAIF ANNASER LAW OFFICE

Muftah Saif Annaser SAIF ANNASER LAW OFFICE

Abdulkarim Tayeb LIBYAN CREDIT INFORMATION CENTER

Mazen Tumi TUMI LAW FIRM

#### LITHUANIA

Loreta Andziulyte ECOVIS PROVENTUSLAW LAW FIRM

Artūras Asakavičius LAW FIRM SORAINEN & PARTNERS

Andrea August AGENCY FOR INVESTMENTS AND COMPETITIVENESS

Pavel Balbatunov

Lina Balbatunova

Rimgailė Baliūnaitė NATIONAL COMMISSION FOR ENERGY CONTROL AND PRICES

Petras Baltusevičius DSV TRANSPORT UAB

Jomilė Baranauskaitė VALIUNAS ELLEX Donatas Baranauskas VILNIAUS MIESTO 14 - ASIS NOTARU BIURAS

Kornelija Basijokiene *GLIMSTEDT* Vilius Bernatonis

OF LEX MUNDI

TARK GRUNTE SUTKIENE

Andrius Bogdanovičius JSC CREDITINFO LIETUVA Ausra Brazauskiene

LAW FIRM ELLEX VALIUNAS IR PARTNERIAI, MEMBER

Alina Burlakova LAW FIRM ELLEX VALIUNAS IR PARTNERIAI, MEMBER OF LEX MUNDI

Daiva Čekanavičienė GLIMSTEDT

Robertas Čiočys LAW FIRM ELLEX VALIUNAS IR PARTNERIAI, MEMBER OF LEX MUNDI

Justas Ciomanas LITHUANIAN CHAMBER OF NOTARIES

Giedre Dailidenaite PRIMUS ATTORNEYS-AT-LAW

lgnas Dargužas LAW FIRM SORAINEN & PARTNERS

Aurelija Daubaraitė LAW FIRM SORAINEN & PARTNERS

Asta Daudaitė MINISTRY OF ECONOMY

Gintaras Daugela BANK OF LITHUANIA

Giedre Domkute AAA LAW

Artur Drapeko LAW FIRM SORAINEN & PARTNERS

Dalia Foigt COBALT LEGAL

Reda Gabrilavičiūtė MINISTRY OF JUSTICE

Aida Ganusauskaitė LAW FIRM ELLEX VALIUNAS IR PARTNERIAI, MEMBER OF LEX MUNDI

Karolina Gasparke BNT ATTORNEYS-AT-LAW

Yvonne Goldammer BNT ATTORNEYS-AT-LAW Živilė Golubevė

NATIONAL COMMISSION FOR ENERGY CONTROL AND PRICES Joana Gramakovaitė

PWC LITHUANIA Dovile Greblikiene VALIUNAS ELLEX

Kostas Grigaitis AAA LAW

Skomantas Grigas D. ZABIELA, M. RINDINAS AND S. GRIGAS LAW FIRM ZRG

Arturas Gutauskas PRIMUS ATTORNEYS-AT-LAW

Frank Heemann BNT ATTORNEYS-AT-LAW

Rokas Jankus MOTIEKA & AUDZEVIČIUS Ieva Kairytė PWC LITHUANIA Inga Karulaityte-Kvainauskiene ECOVIS PROVENTUSLAW LAW FIRM

Romualdas Kasperavičius STATE ENTERPRISE CENTRE OF REGISTERS

Milda Kaupelienė MINISTRY OF ECONOMY Ionas Kiauleikis

LAW FIRM SORAINEN & PARTNERS

Laura Kirilevičiūtė MINISTRY OF ECONOMY

Agnė Kisieliauskaitė VALIUNAS ELLEX

Augustas Klezys LAW FIRM SORAINEN & PARTNERS

Tomas Kontautas LAW FIRM SORAINEN & PARTNERS

Dalius Kontrimavičius NATIONAL COMMISSION FOR ENERGY CONTROL AND PRICES

leva Krivickaitė LAW FIRM SORAINEN & PARTNERS

Gediminas Kuncevicius INTERMODAL

CONTAINER SERVICE Egidijus Kundelis PWC LITHUANIA

Lauras Lukosius BALTIC FREIGHT SERVICES

Odeta Maksvytytė PRIMUS ATTORNEYS-AT-LAW

Linas Margevicius LEGAL BUREAU OF LINAS MARGEVICIUS

Vilius Martišius METIDA LAW FIRM ZABOLIENE AND PARTNERS

Laura Matukaityte LAW FIRM SORAINEN & PARTNERS

Jolita Meškelytė MINISTRY OF JUSTICE

Tautginas Mickevicius MINISTRY OF JUSTICE

Bronislovas Mikūta STATE ENTERPRISE CENTRE OF REGISTERS

Donata Montvydaitė LAW FIRM ELLEX VALIUNAS IR PARTNERIAI, MEMBER OF LEX MUNDI

Nerijus Nedzinskas PWC LITHUANIA

Michail Parchimovič MOTIEKA & AUDZEVIČIUS

Algirdas Pekšys LAW FIRM SORAINEN & PARTNERS

Šarūnė Prankonytė PRIMUS ATTORNEYS-AT-LAW

Justina Rakauskaitė GLIMSTEDT

Marius Rindinas D. ZABIELA, M. RINDINAS AND S. GRIGAS LAW FIRM ZRG

Greta Roguckytė TARK GRUNTE SUTKIENE

Vytautas Sabalys LAW FIRM SORAINEN & PARTNERS Svajone Saltauskiene VILNIUS CITY 29TH NOTARY'S OFFICE

Simona Šarkauskaitė D. ZABIELA, M. RINDINAS AND S. GRIGAS LAW FIRM ZRG Peggy Goossens

PIERRE THIELEN AVOCATS

GSK STOCKMANN + KOLLEGEN

Andreas Heinzmann

Véronique Hoffeld

LUXEMBOURG SARL

Chantal Keereman

Florence Lhyvernay

LAW FIRM LOESCH

Evelvne Lordona

Laurent Lucius

OF LUXEMBOURG

Hawa Mahamoud

Jeannot Medinger

Philipp Metzschke

Marco Peters

Wim Piot

CREOS LUXEMBOURG SA

ARENDT & MEDERNACH SA

CREOS LUXEMBOURG SA

PAUL WURTH GEPROLUX SA

PWC LUXEMBOURG

Elisa Ragazzoni

Judith Raiimakers

LUXEMBOURG SARL

DECKER BRAUN AVOCATS

PAUL WURTH GEPROLUX SA

ARENDT & MEDERNACH SA

GSK STOCKMANN + KOLLEGEN

LOYENS & LOEFF

Jean-Luc Schaus

Roger Schintgen

Phillipe Schmit

Alex Schmitt

Valerio Scollo

BONN & SCHMITT

Marielle Stevenot

MNKS LAW FIRM

PWC LUXEMBOURG

PWC LUXEMBOURG

Massimo Trifilio

Davide Visin

Candice Wiser

BONN & SCHMITT

MACEDONIA, FYR

Igor Aleksandrovski

Ljubinka Andonovska

CENTRAL REGISTRY OF THE

REPUBLIC OF MACEDONIA

NATIONAL BANK OF THE REPUBLIC OF MACEDONIA

EMIL MIETARI LAW OFFICE

EMIL MIFTARI LAW OFFICE

ĂPOSTOLSKA &

ALEKSANDROVSKI

Natasha Andreeva

Zlatko Antevski

Dina Apostolova

Dina Apostolovska

LAWYERS ANTEVSKI

OPF PARTNERS

Tom Loesch

ARENDT & MEDERNACH SA

ARENDT & MEDERNACH SA

CHAMBER OF COMMERCE

GSK STOCKMANN + KOLLEGEN

OF THE GRAND-DUCHY

BONN & SCHMITT

François Kremer

Paul Lanois

LAWYER

LOYENS & LOEFF

Arvydas Sedekerskis LITHUANIAN ELECTRIC ENERGY ASSOCIATION

Aušra Sičiūnienė VILNIUS CITY MUNICIPALITY

Donatas Šliora TARK GRUNTE SUTKIENE

Agneska Stanulevic

Gintarė Stonienė

Marius Stračkaitis LITHUANIAN CHAMBER OF NOTARIES

leva Tarailiene STATE ENTERPRISE CENTRE OF REGISTERS

Monika Tukačiauskaitė LAW FIRM SORAINEN & PARTNERS

Vvgantas Vaitkus

Vilija Vaitkutė Pavan

BANK OF LITHUANIA

Aanietė Venckiene

LAW FIRM SORAINEN

VALIUNAS ELLEX

Adriius Veavs

& PARTNERS

Darius Zabiela

Ernesta Žiogienė

Povilas Žukauskas

OF LEX MUNDI

Audrius Žvybas

**I UXEMBOURG** 

OF LUXEMBOURG

Sébastien Binard

Eleonora Broman

LUXEMBOURG SARI

LOYENS & LOFF

Christel Dumont

Catherine Dupont

Gérard Eischen

OF LUXEMBOURG

ADMINISTRATION DE

L'ENREGISTREMENT ET

Thomas Feider

DES DOMAINES

DENTONS

Margherita Gentili

PWC LUXEMBOURG

CHAMBER OF COMMERCE

OF THE GRAND-DUCHY

DENTONS

Tom Baumert

Louis Berns

GUMSTEDT

Daiva Ušinskaitė-Filonovienė TARK GRUNTE SUTKIENE

NATIONAL COMMISSION FOR

ENERGY CONTROL AND PRICES

D. ZABIELA, M. RINDINAS AND

S. GRIGAS LAW FIRM ZRG

PRIMUS ATTORNEYS-AT-LAW

LAW FIRM ELLEX VALIUNAS

CHAMBER OF COMMERCE

ARENDT & MEDERNACH SA

ARENDT & MEDERNACH SA

OF THE GRAND-DUCHY

IR PARTNERIAI, MEMBER

Maja Atanasova GEORGI DIMITROV ATTORNEYS

Dragan Blažev TIMELPROJECT ENGINEERING Vladimir Bocevski

CAKMAKOVA ADVOCATES Jela Boskovic Ognjanoska

LAWELL ATTORNEYS Ljupco Cvetkovski

DDK ATTORNEYS-AT-LAW Dragan Dameski

DDK ATTORNEYS-AT-LAW Irene Dimitrieviki

**CAKMAKOVA ADVOCATES** Flena Dimova

CAKMAKOVA ADVOCATES

Ana Georgievska DIMA FORWARDERS

Dimche Georgievski DIMA FORWARDERS Boian Gerovski

IKRP ROKAS & PARTNERS

Katarina Ginoska GEORGI DIMITROV ATTORNEYS

Marijana Gjoreska CENTRAL REGISTRY OF THE REPUBLIC OF MACEDONIA

Angelina Gogusevska TITANIJA DOOFI - SKOPIE

Verica Hadzi Vasileva-Markovska AAG - ANALYSIS AND ADVISORY GROUP

Ana Hadzieva-Angelovska DDK ATTORNEYS-AT-LAW

Aleksandar Ickovski

Maia Jakimovska THE LAW OFFICE OF MAJA JAKIMOVSKA

Aneta Jovanoska Traianovska LAWYERS ANTEVSKI

Fmilija Kelesoska Sholjakovska DDK ATTORNEYS-AT-LAW

Risto Kitev MEPOS OPERATIVA I TD Zlatko T. Kolevski

KOLEVSKI LAW OFFICE Stanko Korunoski CENTRAL REGISTRY OF THE

REPUBLIC OF MACEDONIA Vladimir Kostoski

APOSTOLSKA & ALEKSANDROVSKI

Andrea Lazarevska GEORGI DIMITROV ATTORNEYS Ivana Lekic

PWC MACEDONIA

Georgi Markov PWC MACEDONIA

Emil Miftari EMIL MIFTARI LAW OFFICE

Vlatko Mihailov EMIL MIFTARI LAW OFFICE

Petra Mihailovska CAKMAKOVA ADVOCATES

Oliver Mirchevski EVN MACEDONIA

Irena Mitkovska LAWYERS ANTEVSKI

Biljana Mladenovska Dimitrova LAWYERS ANTEVSKI

Martin Monevski MONEVSKI LAW FIRM Vojdan Monevski MÓNEVSKI LAW FIRM Svetlana Neceva

LAW OFFICE PEPELJUGOSKI Ilija Nedelkoski

ĆAKMAKOVA ADVOCATES Elena Nikodinovska

EMIL MIFTARI LAW OFFICE Marina Nikoloska CAKMAKOVA ADVOCATES

Martin Odzaklieski MINISTRY OF TRANSPORT

AND COMMUNICATIONS Boiana Paneva

I AW FIRM TRPENOSKI Aleksandar Penovski LAW FIRM TRPENOSKI

Ana Pepeljugoska LAW OFFICE PEPELJUGOSKI

Valentin Pepeljugoski LAW OFFICE PEPELJUGOSKI

Iva Petrovska CAKMAKOVA ADVOCATES

Andrea Popovski CENTRAL REGISTRY OF THE REPUBLIC OF MACEDONIA

Sonia Risteska ANALYTICA MK

Liubica Ruben MENS LEGIS LAW FIRM

Sasho Saltirovski EVN MACEDONIA

Radovan Sanclic LAW FIRM TRPENOSKI

Lidija Sarafimova-Danevska NATIONAL BANK OF THE REPUBLIC OF MACEDONIA

Simonida Shosholceva-Giannitsakis **IKRP ROKAS & PARTNERS** 

Diino Skriieli VICTORIA SPED D.O.O. SKOPJE Sonia Stoicevska

CAKMAKOVA ADVOCATES

Blagoj Stojevski EVN MACEDONIA

Ana Stojilovska ANALYTICA MK

Dragica Tasevska NATIONAL BANK OF THE REPUBLIC OF MACEDONIA

Paul Tobin PWC BULGARIA

Elena Todorovska LAWELL ATTORNEYS

Toni Traianov MACEDONIAN CREDIT BUREAU AD SKOPJE

Dragan Trajkovski FITEK Svetlana Trendova

APOSTOLSKA & ALEKSANDROVSKI

Stefan Trost EVN MACEDONIA

Natasha Trpenoska Trenchevska LAW FIRM TRPENOSKI

Slavce Trpeski AGENCY FOR REAL

ESTATE CADASTRE Vladimir Vasilevski

BETASPED D.O.O.

Ivana Velkovska PWC MACEDONIA Tome Velkovski

AAG - ANALYSIS AND ADVISORY GROUP Sladjana Zafirova TIVÁ-AS D.O.O.E.L. -

VALANDOVO Dragisa Zlatkovski

SISKON I TD

# MADAGASCAR

JOHN W. FFOOKS & CO Natacha Adrianjakamanarivo CABINET MAZARS FIVOARANA Liva Harisoa Andriamahady

MADAGASCAR LAW OFFICES

Laura Andriamaniato SMR & HR ASSOCIATES SA

> Fric Robson Andriamibaia ECONOMIC DEVELOPMENT BOARD OF MADAGASCAR

Tsirv Andriamisamanana

Aimée Andrianasolo OFFICE DE REGULATION ÉLECTRICITÉ (ORE)

Lalaina Andrianina Rakotonaivo LEXEL JURIDIQUE & FISCAL

Andry Andriantsilavo OFFICE DE REGULATION ÉLECTRICITÉ (ORE)

Cedric Catheline BUREAU DE LIAISON SGS

Frédéric Christophe Ranjatoely LEXEL JURIDIQUE & FISCAL

Eric Diore De Perigny SFAI

Yves Duchateau BOLLORÉ AFRICA LOGISTICS MADAGASCAR

Raphaël Jakoba MADAGASCAR CONSEIL INTERNATIONAL

Hanna Keyserlingk CABINET HK JURIFISC

Jody Pruvot

CABINET HK JURIFISC Pascaline R. Rabearisoa DELTA AUDIT DELOITTE

Mirado Ambininjara Rabearintsoa

MADAGASCAR LAW OFFICES Rija Rabeharisoa

CABINET MAZARS FIVOARANA Ketakandriana Rabemananjara

OFFICE DE REGULATION ÉLECTRICITÉ (ORE)

Sahondra Rabenarivo MADAGASCAR LAW OFFICES

Jeannot Julien Padoue Rafanomezana FTUDE DE ME IEANNOT **RAFANOMFZANA** 

Tahina Rajaona MADAGASCAR LAW OFFICES

Pierrette Rajaonarisoa BOLLORÉ AFRICA LOGISTICS MADAGASCAR

Jean Sylvio Rajaonson ETUDE ME. RAJAONSON

Fetrahanta Sylviane Rakotomanana PRICEWATERHOUSECOOPERS TAX & LEGAL MADAGASCAR -PWC MADAGASCAR

Corinne Holy Rakotoniaina PRICEWATERHOUSECOOPERS TAX & LEGAL MADAGASCAR -PWC MADAGASCAR

267

ACKNOWLEDGMENTS

Parson Harivel Razafindrainibe

ETUDE RAZAFINDRAINIBE

Lisiniaina Razafindrakoto

BUREAU DE LIAISON SGS

LEXEL JURIDIQUE & FISCAL

CABINET D'AVOCAT

Everson Bandawe

ALLIANCE FREIGHT

Andrew Chimpololo

Runcain Chimwala

AGENCY LIMITED

Richard Chinawa

Ricky Chingota

Maryann Chitseko

Gautoni D. Kainia

KAINIA & DZONZI

Innocent Kalua

**D&A ATTORNEYS** 

Griffin Kamanga

SPINE CARGO CO.

Cyprian Kambili

PARTNERSHIP

Alfred Kaponda

Mavbuto Kasote

PARTNERSHIP

ASSOCIATES

Noel Misanio

SAVJANI & CO.

PWC MALAWI

Misheck Msiska

Charles Myula

Mtchuka Mwale

Patricia Mwase

Yusuf Nthenda

Grant Nyirongo

ELEMECH DESIGNS

EΥ

KAMWAZA DESIGN

Alfred Majamanda

James Masumbu

MBENDERA & NKHONO

Vyamala Aggriel Moyo

Arthur Alick Msowoya

DUMA ELECTRICS LTD. -

CONTROL SYSTEMS AND

Matthews Mwadzangati

BLANTYRE CITY COUNCIL

NICHOLLS & BROOKES

CREDIT DATA CREDIT

CHIDOTHE, CHIDOTHE & COMPANY

REFERENCE BUREAU LTD.

ENERGY MANAGEMENT

WILSON & MORGAN

TEMBENU, MASUMBU & CO.

**ESCOM** 

Dannie J. Kamwaza

KAMWAZA DESIGN

Frank Edgar Kapanda

SUPREME COURT OF APPEAL

SAVIANI & CO.

FΥ

CONTINENTAL FREIGHT

OCEAN AIR FREIGHT SERVICES

UNIVERSITY OF MALAWI

(POLYTECHNIC COLLEGE)

SERVICES LIMITED

/ RAVOAJANAHARY

Olivier Ribot

Louis Sagot

LOUIS SAGOT

MALAWI

Hery Rakotonindrainv OFFICE DE REGULATION ÉLECTRICITÉ (ORE)

Lanto Tiana Ralison

PWC MADAGASCAR

ARTCHIC MADAGASCAR

Fidèle Armand Rakotonirina CABINET MAZARS EIVOARANA Harotsilavo Rakotoson SMR & HR ASSOCIATES SA

PRICEWATERHOUSECOOPERS

TAX & LEGAL MADAGASCAR -

Handry Orlando Ramananarivo

Andriamahafaly Ramanantsoa

MINISTÈRE DE L'EQUIPEMENT,

DES PROJETS PRÉSIDENTIELS

FT DF I 'AMÉNAGEMENT

LEXEL JURIDIQUE & FISCAL

DU TERRITOIRE

Aviva Ramanitra

INTERNATIONAL

Roland Ramarijaona

DELTA AUDIT DELOITTE

Laingo Ramarimbahoaka

MADAGASCAR CONSEIL

Tsiry Ramiadanarivelo

PWC MADAGASCAR

Felanasoa Randrianiafy

MINISTÈRE DE LA JUSTICE

Oméga Rasetanarimalala

MINISTÈRE DE L'EQUIPEMENT,

DES PROJETS PRÉSIDENTIELS

MADAGASIKARA / RANOLIE

CENTRALE DE MADAGASCAR

MADAGASCAR LAW OFFICES

MADAGASCAR INTERNATIONAL

ET DE L'AMÉNAGEMENT

DU TERRITOIRE

Sylvia Rasoarilala

BANKY FOIBEN'I

Sahondra Rasoarisoa

Henintsoa Ratiarison

CONTAINER TERMINAL

Mahery Ratsimandresy

Rotsy Ratsimbarison

MADAGASCAR CONSEIL

Théodore Raveloarison

Princy Raveloharison

PWC MADAGASCAR

PWC MADAGASCAR

CABINET HK JURIFISC

DELTA AUDIT DELOITTE

Chantal Razafinarivo

CABINET RAZAFINARIVO

Landy Raveloson

JARY - BUREAU D'ÉTUDES

ARCHITECTURE INGÉNIERIE

PRICEWATERHOUSECOOPERS

Andriamisa Ravelomanana

PRICEWATERHOUSECOOPERS

Jean Marcel Razafimahenina

TAX & LEGAL MADAGASCAR -

TAX & LEGAL MADAGASCAR -

Michael Ratrimo

SERVICES LTD.

INTERNATIONAL

PRIME LEX

DELTA AUDIT DELOITTE

William Randrianarivelo

PRICEWATERHOUSECOOPERS

TAX & LEGAL MADAGASCAR -

Reena Purshtam Donns Shawa RD CONSULTANTS

# MALAYSIA

BANK NEGARA MALAYSIA BURSA MALAYSIA

INLAND REVENUE BOARD OF MALAYSIA

PLATINUM TAX CONSULTANTS SDN BHD

WORLDGATE EXPRESS SERVICES SDN BHD Aniza Abd Manaf

CREDIT BUREAU MALAYSIA SDN BHD

Azura Abd Rahman LAND & MINES OFFICE

Nor Azimah Abdul Aziz COMPANIES COMMISSION

Idayu Abdul Rahim COMPANIES COMMISSION

Sonia Abraham AZMAN, DAVIDSON & CO.

Wilfred Abraham ZUL RAFIQUE & PARTNERS, ADVOCATE & SOLICITORS

Wan Nur Ain Nabilah AZMI & ASSOCIATES

Muhammad Arif Harinder TITIMAS LOGISTICS SDN BHD

Nur Sajati Binti Asan Mohamed AZMI & ASSOCIATES

Wan Amir Azlan AZMI & ASSOCIATES

Shamsuddin Bardan MALAYSIAN EMPLOYERS FEDERATION

Mohd Nawawi bin Hj Said Abdullah TENAGA NASIONAL BERHAD

Ahmad Fuad bin Md Kasim TENAGA NASIONAL BERHAD

Che Adnan Bin Mohamad NADI CONSULT ERA SDN BHD

Tahir bin Mohd Deni TENAGA NASIONAL BERHAD

YM Tengku Rohana Binti Tengku Nawawi LAND & MINES OFFICE

KC Chan FREIGHT TRANSPORT NETWORK SDN BHD

Hong Yun Chang TAY & PARTNERS

Lee Cheng Keat PERUNDING MEKTRIK SDN BHD

Chow Keng Chin INDRA GANDHI & CO

Eric Chin CTOS DATA SYSTEMS SDN BHD

Jacky Choi JEFF LEONG, POON & WONG

Jack Chor CHRISTOPHER LEE & CO. Melinda Marie D'Angelus

AZMI & ASSOCIATES Ruzaida Daud

ENERGY COMMISSION Indra Gandhi

INDRA GANDHI & CO.

Puan Morhaniza Hamir MALAYSIA PRODUCTIVITY CORPORATION

Khalid Hashim AZMI & ASSOCIATES

Noor Hassan MALAYSIA PRODUCTIVITY CORPORATION

Andrew Heng FERRIER HODGSON MH SDN BHD

Abdul Hafiz Bin Hidzir TENAGA NASIONAL BERHAD

Wong Hin Loong AZMAN, DAVIDSON & CO.

Ang Seng Hing USHAMAS FORWARDING (M) SDN BHD

Wei En Hoong TAY & PARTNERS

Mohamad Ali Abdul Husain NORTH PORT (MALAYSIA) BHD Dato' Dr. Sallehudin Ishak LAND & MINES OFFICE

Kumarakuru Jai FERRIER HODGSON

MH SDN BHD Abdul Azis Japri

TENAGA NASIONAL BERHAD Norhaiza Jemon

COMPANIES COMMISSION Manfred Tee Jeok Renn SHEARN DELAMORE & CO.

Jamielyn Jimmy JEFF LEONG, POON & WONG

JEFF LEONG, POON & WONG

Amos Kok

LOH Kok Leong

INTERNATIONAL

Christopher Lee

Richard Lee

Seen Yin Lee

Jeff Leong

Alex Lian

Koon Huan Lim

SKRINE, MEMBER

OF LEX MUNDI

San Peen Lim

MH SDN BHD

Kin Sin Low

Lim Litt

PWC MALAYSIA

FERRIER HODGSON

AZMI & ASSOCIATES

John Matthew

RUSSELL BEDFORD LC

OF RUSSELL BEDEORD

& COMPANY - MEMBER

CHRISTOPHER LEE & CO

JEFF LEONG, POON & WONG

JEFF LEONG, POON & WONG

JEFF LEONG, POON & WONG

JEFF LEONG, POON & WONG

JEFF LEONG, POON & WONG

Ahmad Lutfi Abdull Mutalip

Ir. Bashir Ahamed Maideen

CHRISTOPHER LEE & CO.

NADI CONSULT ERA SDN BHD

Cing-Cing Lee AZMI & ASSOCIATES

Dato' Dr. Ir. Andy K. H. Seo Komathi P. Karuppanan AZMI & ASSOCIATES Kim Yong Pang FERRIER HODGSON MH SDN BHD

MH SDN BHD Tan Kar Peng KAMARUDDIN WEE & CO.

ADVOCATES & SOLICITORS Aurobindo Ponniah PWC MALAYSIA

Khairon Niza Md Akhir

Arvind Menon

Hasliana Mohamad

AZMI & ASSOCIATES

AZMI & ASSOCIATES

OF KUALA LUMPUR

AZMI & ASSOCIATES

AZMI & ASSOCIATES

Muzzamir Mohd Mydin

Zuhaidi Mohd Shahari

Rohaizad Mohd Yusof

NORTH PORT (MALAYSIA) BHD

Mohd Yusoff Mokhzani Aris

MALAYSIA PRODUCTIVITY

COMPANIES COMMISSION

SHEARN DELAMORE & CO.

MINISTRY OF INTERNATIONAL

Noor Wahida Noordin

TRADE AND INDUSTRY

AZMAN, DAVIDSON & CO.

Tamilmaran A/L Palaniappan

NORTH PORT (MALAYSIA) BHD

CORPORATION

Marina Nathan

Swee Kee Na

Allison Ong

Hock An Ong

BDO

Azmi Mohd Ali

COMPANIES COMMISSION

RANHILL BERSEKUTU SDN BHD

TENAGA NASIONAL BERHAD

Hanani Hayati Mohd Adhan

Nik Mohd Fadhil Bin Salleh

FIRE AND RESCUE DEPARTMENT

Aminah Bt Abd Rahman MINISTRY OF URBAN WELLBEING, HOUSING AND LOCAL GOVERNMENT

Ahmad Ridha Abdul Razak ABRAZ ARKITECTS

Muzawipah Bt Md. Salim TENAGA NASIONAL BERHAD

Sugumar Saminathan MALAYSIA PRODUCTIVITY CORPORATION

Victor Saw Seng Kee PRICEWATERHOUSECOOPERS ADVISORY SERVICES SDN BHD

Zamzuri Selamat SYARIKAT BEKALAN AIR SELANGOR SDN BHD (SYABAS)

Fiona Sequerah CHRISTOPHER LEE & CO.

Jagdev Singh *PWC MALAYSI*A

Adeline Thor Sue Lyn RUSSELL BEDFORD LC & COMPANY - MEMBER OF RUSSELL BEDFORD INTERNATIONAL

Muhendaran Suppiah MUHENDARAN SRI

Esther Tan ZUL RAFIQUE & PARTNERS, ADVOCATE & SOLICITORS Shu Shuen Tan ZUL RAFIQUE & PARTNERS, ADVOCATE & SOLICITORS

Raphael Tay CHOOI & COMPANY

Hemant Thakore RANHILL BERSEKUTU SDN BHD

Kenneth Tiong THE ASSOCIATED CHINESE CHAMBERS OF COMMERCE AND INDUSTRY OF MALAYSIA (ACCCIM)

Vijayakumar Varutharaju TENAGA NASIONAL BERHAD

Siti Wahida Binti Sheikh Hussien CREDIT BUREAU

MALAYSIA SDN BHD

Anne Wai Yee Wong JEFF LEONG, POON & WONG

Wan Rosmawati Wan Ibrahim MALAYAN BANKING BERHAD

Chee Lin Wong SKRINE, MEMBER OF LEX MUNDI

Keat Ching Wong ZUL RAFIQUE & PARTNERS, ADVOCATE & SOLICITORS

Yeoh Keng Yao TITIMAS LOGISTICS SDN BHD

Khairani M. Yusof MALAYSIA PRODUCTIVITY CORPORATION

# MALDIVES

AVANT-GARDE LAWYERS

Samih Adam MALDIVES MONETARY AUTHORITY

Junaina Ahmed SHAH, HUSSAIN & CO. BARRISTERS & ATTORNEYS

Mohamed Ahsan ARCHENG STUDIO

Mohamed Shahdy Anwar SUOOD ANWAR & CO. -ATTORNEYS-AT-LAW

Jatindra Bhattray PWC MALDIVES

Asma Chan-Rahim SHAH, HUSSAIN & CO. BARRISTERS & ATTORNEYS

Fazleena Fakir MALDIVES MONETARY AUTHORITY

Aishath Haifa SHAH, HUSSAIN & CO. BARRISTERS & ATTORNEYS

Mohamed Hameed ANTRAC HOLDING PVT. LTD.

Ameelia Hussain MALDIVES MONETARY AUTHORITY

Abdul Rasheed Ibrahim CUSTOMS SERVICE

Ishan Ibrahim ASIA FORWARDING PVT. LTD.

Yameen Ibrahim SUOOD ANWAR & CO. -ATTORNEYS-AT-LAW Savithri Karunaratne

EY Prasanta Misra

PWC MALDIVES

Mohamed Munavvar MUNAVVAR & ASSOCIATES LAW FIRM

Ahmed Murad MAZLAN & MURAD LAW ASSOCIATES

Ismail Nashid MALDIVES CUSTOMS SERVICE Hassan Raaif Mohamed

MALDIVES MONETARY AUTHORITY

Sulakshan Ramanan EY

Sumeera Rodrigo

Ahmed Saif STELCO

Manal Shihab

F١

MALI

RCFAO

Shuaib M. Shah SHAH, HUSSAIN & CO. BARRISTERS & ATTORNEYS

Mizna Shareef SHAH, HUSSAIN & CO. BARRISTERS & ATTORNEYS

SUOOD ANWAR & CO. -

MALDIVES CUSTOMS SERVICE

ATTORNEYS-AT-LAW

Sumudu Wijesundara

Lubna Zahir Hussain

OF THE MALDIVES

CREDITINEO VOLO

Assadeck Allasane

DES DOLIANES

Oumar Bane

ΜΔΤΡΔΝΙS

MATRANS

JURIFIS CONSULT

Mariam Bocoum

Mahamane I. Cisse

Boubacar Coulibaly

Sekou Dembele

SEKOU DEMBELE

MALL (ALT-MALL)

Mamadou Diarra

Mariama Doumbia

Abdoulaye Fofana

Gaoussou Haîdara

IURIFIS CONSULT

Konaté

CADET

CADET

ICON SARL

MATRANS

MATRANS

Baba Haidara

Fatoumata D. Diarra

AFRICAN LEGAL & TAX

CABINET ILIRI-PARTNER

ETUDE GAOUSSOU HAIDARA

ETUDE GAOUSSOU HAIDARA

Abdoul Karim Samba Timbo

Mamadou Ismaïla Konate

AGENCE D'ARCHITECTURE

AGENCE D'ARCHITECTURE

Gaoussou A.G. Konaté

Mohamadi Magassa

ETUDE MAÎTRE

CABINET LEXIS CONSEILS

DIRECTION GÉNÉRALE

THE LAW COMMISSION

Fathimath Sodhaf

Celestin Maiga SYTRAM

Bérenger Y. Meuke JURIFIS CONSULT

Claudia Randrianavory JOHN W. FFOOKS & CO.

Bourema Sagara JURIFIS CONSULT

Alassane T. Sangaré NOTARY

Oumar Sanogo DIRECTION DE L'INSPECTION DU TRAVAIL

Djibril Semega CABINET SEAG CONSEIL

Mamadou Moustapha Sow CABINET SOW & ASSOCIÉS

Boubacar Thiam ASSOCIATION PROFESSIONNELLE DES BANQUES ET ETABLISSEMENT FINANCIERS DU MAII

Abdoulaye Toure CELLULE TECHNIQUE DES REFORMES ET DU CLIMAT DES AFFAIRES

Moctar Toure COMMISSION DE REGULATION DE L'ELECTRICITE ET DE L'EAU

Imirane A. Touré DIRECTION NATIONALE DE L'URBANISME ET DE L'HABITAT

Lasseni Touré ETUDE GAOUSSOU HAIDARA Alassane Traoré ICON SARL

# MALTA

CENTRAL BANK OF MALTA Shawn Agius INLAND REVENUE DEPARTMENT Matthew Attard

GANADO ADVOCATES

Nicole Attard GVZH ADVOCATES

Mark Attard Montalto MINISTRY OF JUSTICE

Anthony Azzopardi DEPARTMENT OF INDUSTRIAL AND EMPLOYMENT RELATIONS

Kevan Azzopardi MALTA FINANCIAL SERVICES AUTHORITY (MFSA)

Leonard Bonello GANADO ADVOCATES

Amanda Bonnci GVZH ADVOCATES

Christopher Borg ENEMALTA PLC

Kris Borg Dr. KRIS BORG & ASSOCIATES - ADVOCATES

Mario Raymond Borg INLAND REVENUE DEPARTMENT

Martina Borg Steven GVZH ADVOCATES

Karl Briffa GVZH ADVOCATES

Josianne Brimmer FENECH & FENECH ADVOCATES Joseph Buhagiar

MALTA ENTERPRISE

GVZH ADVOCATES

Katia Cachia GVZH ADVOCATES Simon Camilleri

CREDITINFO Joseph Caruana MALTA FINANCIAL SERVICES

AUTHORITY (MFSA) Laragh Cassar CAMILLERI CASSAR ADVOCATES

Kyle DeBattista CAMILLERI PREZIOSI

David Felice ARCHITECTURE PROJECT

Neville Gatt *PWC MALTA* Steve Gingell

PWC MALTA Sandro Grech

SG MALTA LIMITED -CORRESPONDENT OF RUSSELL BEDFORD INTERNATIONAL Karl Grech Orr GANADO ADVOCATES Roberta Gulic Hammett

*PWC MALTA* Kurt Hyzler

GVZH ADVOCATES Consuelo Marzi

GANADO ADVOCATES

Michael Mifsud IDENTITY MALTA AGENCY

Henri Mizzi CAMILLERI PREZIOSI

John Paris CREDITINFO

Jonathan Scerri ENEMALTA PLC

Jude Schembri PWC MALTA

lan Stafrace IAN STAFRACE LEGAL

Pierre Theuma

Dimitris Tsoukalas W.J. PARNIS ENGLAND

Andrei Vella CAMILLERI PREZIOSI

Luca Vella GVZH ADVOCATES

Simone Vella Lenicker ARCHITECTURE PROJECT

Quentin Zahra EUROFREIGHT

Andrew J. Zammit GVZH ADVOCATES

# MARSHALL ISLANDS

BANK OF MARSHALL ISLANDS MARSHALLS ENERGY COMPANY Helkena Anni

MARSHALL ISLANDS REGISTRY Kenneth Barden

ATTORNEY-AT-LAW Tune Carlos PACIFIC INTERNATIONAL, INC.

Raquel De Leon MARSHALL ISLANDS SOCIAL SECURITY ADMINISTRATION Kenneth Gideon

PII SHIPPING

Avelino R. Gimao Jr. MARSHALL ISLANDS SOCIAL SECURITY ADMINISTRATION

Richard W. Hamlin OKNEY & HAMLIN Don Hess

College of the Marshall Islands

Jerry Kramer PACIFIC INTERNATIONAL, INC.

Lani Milne ENVIRONMENTAL PROTECTION AGENCY - MARSHALL ISLANDS

Philip A. Okney LAW OFFICE OF PHILIP A. OKNEY

Steve Philip CHAMBER OF COMMERCE

Dennis James Reeder REEDER & SIMPSON

Michael Slinger CHAMBER OF COMMERCE David M. Strauss

# ATTORNEY-AT-LAW

Mohamed Abdallahi Bellil

Wane Abdelaziz CHAMBRE DE COMMERCE, D'INDUSTRIE ET D'AGRICULTURE DE MAURITANIE

Sid'Ahmed Abeidna

Jemal Abde Nasser Ahmed DIRECTION GÉNÉRALE DES DOUANES

Kane Aly GUICHET UNIQUE MAURITANIA

Mohamed Lemine Ould Babiye BANQUE CENTRALE DE MAURITANIE

Dieng Adama Boubou BANQUE CENTRALE DE MAURITANIE

Mohamed Marouf Bousbe

Moulaye Ahmed Boussabou BANQUE CENTRALE DE MAURITANIE

Mohamed Cheikh Abdallah AFACOR - AUDIT FINANCE ASSISTANCE COMPTABLE ORGANISATION SARL

Brahim Ebety

Moulaye El Hassen Kamara SOCERE LAMBERT SOMEC MAURITANIE (SLSM)

Fadel Elaoune MINISTÈRE DES AFFAIRES ECONOMIQUES ET DU DÉVELOPPEMENT

Boumiya Hamoud

Cheikhany Jules CHEIKHANY JULES LAW OFFICE

Oumar Sada Kelly ASSURIM CONSULTING

Mohamed Koum Maloum BETEM INGENIERIES DE L'ENERGIE ET DE L'EAU

Mohamed Lemine O/Bah Mohamed Lemine Selmane

MINISTÈRE DES AFFAIRES ECONOMIQUES ET DU DÉVELOPPEMENT Mohamed Salem Mah TRIBUNAL DE COMMERCE DE NOUAKCHOTT ACKNOWLEDGMENTS

Satyajit Bundhoo

BOOLELL CHAMBERS

ENSAFRICA (MAURITIUS)

BANYMANDHUB

Adele Catherine

Bernard Chan Sing

SERVICES I TD

AND BUSINESSES.

D P Chinien

Ah Tow

MAURITIUS NETWORK

REGISTRAR OF COMPANIES

CORPORATE AND BUSINESS

**REGISTRATION DEPARTMENT** 

Stephanie Chong Mei Lin

MCB GROUP LIMITED

MCB GROUP LIMITED

Jenifer Chung

Jessen Coolen

Asmaa Coowar

PWC MAURITIUS

Amritraj Dassyne

Veda Dawoonauth

OF MAURITIUS

(MAURITIUS)

Colinière

A. Delbar

CUSTOMS HOUSE

Amil Emandin

ASSOCIATION

TRANSITAIRES

Yannick Fok

(MAURITIUS)

J. Gilbert Gnany

Chavi Gonpot

BLC CHAMBERS

MCB GROUP LÍMITED

Tilotma Gobin Jhurry

BANK OF MAURITIUS

Yandraduth Googoolye

BANK OF MAURITIUS

MADUN GUJADHUR

Moorari Guiadhur

CHAMBERS

Gopaul Gupta

VELOGIC LTD.

Arvin Halkhoree

**PWC MAURITIUS** 

Rubishwur Hemoo

MINISTRY OF LOCAL

GOVERNMENT AND

OUTER ISLANDS

OUTER ISLANDS

Navin Jowahoor

AUTHORITY

Nooreena Hosany

MINISTRY OF LOCAL

GOVERNMENT AND

Deoyani Hurrynag

REGISTRAR GENERAL

WASTEWATER MANAGEMENT

Arzeenah Hassunally

JURISTCONSULT CHAMBERS

CHAMBERS OF NOTARIES

EVERSHEDS SUTHERLAND

Martine de Fleuriot de la

ENSAFRICA (MALIRITILIS)

BROKERS ASSOCIATION

Carolyn Desvaux de Marigny ENSAFRICA (MAURITIUS)

Shalinee Dreepaul-Halkhoree

JURISTCONSULT CHAMBERS

PROFESSIONNELLE DES

EVERSHEDS SUTHERLAND

PWC MAURITIUS

269

Moustapha Maouloud GUICHET UNIQUE MAURITANIA

Bah Elbar M'beirik CHAMBRE COMMERCIALE AUPRÈS DE LA COUR D'APPEL DE NOUAKCHOTT

Abdou M'Bodj Ould Med Yahya

DIRECTION GÉNÉRALE DES DOMAINES ET DU PATRIMOINE DE L'ÉTAT

Mazar Mohamed Mahmoud Hmettou SOCIÉTÉ MAURITANIENNE

D'ELECTRICITÉ (SOMELEC) Ahmed Salem Mohamed Vall DIRECTION GÉNÉRALE

DES IMPÔTS Layti Ndiaye SOGECO MAURITANIA

SOGECO MAURITANIA Mine Ould Abdoullah CABINET D'AVOCAT OUILD ABDOULLAH

Ishagh Ould Ahmed Miské CABINET ISHAGH MISKE

Moustapha Ould Bilal TRIBUNAL DE COMMERCE DE NOUAKCHOTT

M'Hamed Ould Bouboutt MINISTÈRE DES AFFAIRES ECONOMIQUES ET DU DÉVELOPPEMENT Abdellahi Ould Charrouck

ATELIER ARCHITECTURE

Hassena Ould Ely

NOUAKCHOTT

DF MAURITANIF

BUREAU CAUPID

ETUDE ME ALIOU

SALL & ASSOCIÉS

PORT AUTONOME DE

Mohamed Yarguett MINISTÈRE DU PÉTROLE, DE

Daygarasen Amoomoogum

COMMERCE AND INDUSTRY

MAURITIUS CHAMBER OF

L'ENERGIE ET DES MINES

Sophie Teffahi

NOUAKCHOTT

MAURITIUS

SUPREME COURT

Wasoudeo Balloo

Keshav Beeharry

Valerie Bisasur

Urmila Boolell

BLC CHAMBERS

BANYMANDHUB

**BOOLELL CHAMBERS** 

MCB GROUP LIMITED

Khoushwant Bheem Singh

KPMG

NOTARY

Aliou Sall

PORT AUTONOME DE

Ahmed Ould Radhi

BANOUE CENTRALE

Haimoud Ould Ramdan

MINISTÈRE DE LA JUSTICE

Mohamed Elmokhtar Roueiha

ET DESIGN

Nishi Kichenin JURISTAX

Thierry Koenig ENSAFRICA (MAURITIUS)

Anthony Leung Shing PWC MAURITIUS

Jayram Luximon CENTRAL ELECTRICITY BOARD Malcolm Moller

APPLEBY Bala Moonsamy

CMT INTERNATIONAL LTD. Ramdas Mootanah

ARCHITECTURE & DESIGN LTD.

Manisha Mootoocurpen BANYMANDHUB BOOLELL CHAMBERS

Ashwin Mudhoo JURISTCONSULT CHAMBERS

Loganayagan Munian ARTISCO INTERNATIONAL

Khemila Narraidoo JURISTCONSULT CHAMBERS

Nicholas Ng EVERSHEDS SUTHERLAND (MAURITIUS)

Daniel Ng Cheong Hin MAURITIUS CARGO COMMUNITY SERVICES LTD.

Stéphanie Odayen JURISTCONSULT CHAMBERS

Nawsheen Oozeer BOARD OF INVESTMENT (MAURITIUS)

Cristelle Parsooramen BANYMANDHUB BOOLELL CHAMBERS

Elsie Rasolohery Pascal ENSAFRICA (MAURITIUS)

Hasanali Pirbhai MADUN GUJADHUR CHAMBERS

Varuna Punchoo NOTARY

Iqbal Rajahbalee BLC CHAMBERS

Lilowtee Rajmun MAURITIUS EXPORT ASSOCIATION

Vivekanand Ramburun CUSTOMS AND EXCISE DEPARTMENT

Dhanraj Ramdin MAURITIUS REVENUE AUTHORITY

Jayshen Rammah MERITS CONSULTING ENGINEERS LTD.

Annabelle Ribet JURISTCONSULT CHAMBERS

Nicolas Richard JURISTCONSULT CHAMBERS

André Robert BLC ROBERT & ASSOCIATES

Purmessur Sarwansingh MINISTRY OF LOCAL GOVERNMENT AND OUTER ISLANDS

Hurrydeo Seebchurrun CENTRAL ELECTRICITY BOARD

Geetanjali Seewoosurrun CENTRAL ELECTRICITY BOARD

Gilbert Seeyave BDO FINANCIAL SERVICES LTD. Steven Sarangavany Sengayen STEVEN & ASSOCIATES LAW FIRM

Bhavish Sewraz JURISTCONSULT CHAMBERS

Deviantee Sobarun REGISTRAR GENERAL Menzie Sunglee

CENTRAL ELECTRICITY BOARD Dhanesswurnath Vikash

Thakoor BANK OF MAURITIUS Muhammad R.C. Uteem

UTEEM CHAMBERS Amy Vaulbert de Chantilly

JURÍSTCONSULT CHAMBERS Nashenta Vuddamalay Zindel ENSAFRICA (MAURITIUS) Bobby Yerkiah

KPMG

# MEXICO

Comisión Reguladora De Energía Instituto Registral y

CATASTRAL DEL ESTADO DE NUEVO LEÓN

NOTARÍA PÚBLICA 62 SECRETARIAT OF LABOUR

AND SOCIAL WELFARE Andrea Melissa Alanís Ochoa PENA MOURET ABOGADOS SC Jaime Alejandro Gutiérrez Vidal INSTITUTO FEDERAL DE ESPECIALISTAS DE CONCURSOS MERCANTILES

Federico Alvarez Gonzalez WHITE & CASE SC

Miguel Andrade Gómez ASOCIACIÓN MEXICANA DE AGENTES

Lesly Arellano RIVADENEYRA, TREVINO & DE CAMPO SC

Francisco Samuel Arias González NOTARY PUBLIC 28

Francisco Javier Arias Vazque

José Alejandro Astorga Hilbert INSTITUTO FEDERAL DE ESPECIALISTAS DE CONCURSOS MERCANTILES

Rodrigo Avendano WHITE & CASE SC

Maria Paulina Avendaño Verduzco GOODRICH, RIQUELME Y ASOCIADOS

Alberto Avila FEDERATION OF INTERAMERICAN CONSTRUCTION INDUSTRY (FIIC)

Elsa Regina Ayala Gómez SECRETARÍA DE ECONOMÍA, DIRECCIÓN GENERAL DE NORMATIVIDAD MERCANTIL (RUG) Alfonso Azcona Anaya

ZITYMERKA SA DE CV Vanessa Barajas

HUB LOGISTICS MEXICO Jorge Barrero Stahl SANTAMARINA Y STETA SC Rodrigo Barros MINISTRY OF FINANCE

Hernando Becerra de Cima GONZALEZ CALVILLO SC

Luis Horacio Bortoni Vazquez SECRETARIA DE DESARROLLO URBANO (SEDUE) -SECRETARIAT FOR URBAN

DEVELOPMENT AND ECOLOGY Andrea Burgos Harfush CREEL, GARCÍA-CUÉLLAR, AIZA Y ENRIQUEZ SC

Gilberto Calderon GALAZ, YAMAZAKI, RUIZ URQUIZA SC, MEMBER OF DELOITTE TOUCHE TOHMATSU LIMITED

Adrian Martin Camacho Fernandez COMISIÓN FEDERAL DE ELECTRICIDAD

Enrique Camarena Dominguez MAQUEO, DE GARAY Y AGUILAR SC

Samuel Campos Leal GONZALEZ CALVILLO SC Carlos Cano

PWC MEXICO

MULTITRASLADOS

Tomás Cantú González CANTU ESTRADA Y MARTINEZ (CEM ABOGADOS)

Carlos Carbajal J.A. TREVIÑO ABOGADOS SA DE CV

Fernando Antonio Cardenas Gonzalez

NOTARY PUBLIC #44 Lisa Carral F.

SANTAMARINA Y STETA SC Pedro Carreon

PWC MEXICO

María Casas López BAKER & MCKENZIE

Kathalina Chapa Peña CAF-SIAC CONTADORES

Carlos Chávez GALICIA ABOGADOS SC

Ernesto Chávez INTERCONTINENTAL NETWORK SERVICES

Carlos A. Chávez Pereda J.A. TREVIÑO ABOGADOS SA DE CV

Rodrigo Conesa RITCH MUELLER, HEATHER Y NICOLAU, SC

Bruno Cordova PWC MEXICO

Samanta Cornu Sandoval SECRETARIA DE DESARROLLO URBANO (SEDUE) -SECRETARIAT FOR URBAN DEVELOPMENT AND ECOLOGY

Nancy Mireya Coronado Perez DIRECCION DE PROTECCION CIVIL (CIVIL PROTECTION AGENCY)

Jose Covarrubias-Azuela SOLÓRZANO, CARVAJAL, GONZÁLEZ Y PÉREZ-CORREA SC

Juan Paulo Cruz de la Curz PODER JUDICIAL DEL ESTADO DE NUEVO LEÓN David Cuellar

David Cuellar PWC MEXICO Carlos De la Garza MARTINEZ, ALGABA, DE HARO, CURIEL Y GALVAN-DUQUE SC Ricardo Gonzalez Orta

URQUÍZA SC, MEMBER OF DELOITTE TOUCHE

TOHMATSU LIMITED

GALAZ, YAMAZAKI, RUIZ

Antonio Gonzalez Rodriguez

GALAZ, YAMAZAKI, RUIZ

URQUIZA SC, MEMBER

Jose Gonzalez-Elizondo

Alvaro Gonzalez-Schiaffino

BASHAM, RINGE Y CORREA,

SERVICIO DE ADMINISTRACIÓN

GUERRA GOMEZ, ABOGADOS

MEMBER OF JUS LABORIS

OF DELOITTE TOUCHE

TOHMATSU LIMITED

BAKER & MCKENZIE

James Graham

Sergio Granados

Adrian Guarneros

Antonio Guerra Gomez

Mario Alberto Gutiérrez

NADER, HAYAUX & GOEBEL

Roberto Hernandez Garcia

David Hoyos de la Garza

SERVICIO DE ADMINISTRACIÓN

KPMG CARDENAS DOSAL SC

María Concepción Isoard

RITCH MUELLER, HEATHER

RUSSELL BEDFORD MÉXICO

- MEMBER OF RUSSELL

Diana Juárez Martínez

BAKER & MCKENZIE

Adrian Kohlmann

KOVA INNOVACIÓN

SÁNCHEZ DEVANNY

SÁNCHEZ DEVANNY

Luis Leyva Martinez

Carlos López Juárez

Alfonso López Lajud

SÁNCHEZ DEVANNY

Rogelio Lopez-Velarde

Jose Antonio Lozada Capetillo

HEFTYE Y SORIA SC

TRIBUNAL SUPERIOR

CIUDAD DE MÉXICO

DE LUSTICIA DEL LA

Y ASOCIADOS

ESEVERRI SC

LOPEZ VELARDE,

GOODRICH, RIQUELME

COMISÍON NACIONAL

BANCARIA Y DE VALORES

Ricardo León-Santacruz

ESEVERRI SC

ESEVERRI SC

BEDFORD INTERNATIONAL

Alfredo Kupfer Dominguez

SÁNCHEZ DEVANNY

SOLÓRZANO, CARVAJAL, GONZÁLEZ Y PÉREZ-CORREA SC

Yves Hayaux-du-Tilly

F. Abimael Hernández

PWC MEXICO

TRIRI ITARIA

PW/C MEXICO

COMAD SC

ESEVERRI SC

TRIBI ITARIA

Ivan Imperial

Y NICOLAU, SC

Jorge Jiménez

Viesca

Ricardo Ibarra

3CT

Jorge de Presno BASHAM, RINGE Y CORREA, MEMBER OF IUS LABORIS

Franco Alberto Del Valle Prado DEL VALLE, PRADO Y FERNANDEZ, SC

Tracy Delgadillo Miranda J.A. TREVIÑO ABOGADOS SA DE CV

Julia Díaz MULTITRASLADOS

Carlos Diez Garcia GONZALEZ CALVILLO SC

Felipe Dominguez MOORE STEPHENS OROZCO MEDINA SC

Dolores Enriquez

David Escalante KPMG CARDENAS DOSAL SC

Isaura Escobar DELEGACIÓN DE AZCAPOTZALCO

Miguel Espitia BUFETE INTERNACIONAL

Miguel Espitia GLOBAL BUSINESS UNIVERSITY

Alfredo Falconer Orbe COMISION NACIONAL BANCARIA Y DE VALORES

Lucía Fernández GONZALEZ CALVILLO SC

Pedro Flores

MOORE STEPHENS

Julio Flores Luna

Y ASOCIADOS

Y AGUILAR SC

Manuel Galicia

Carriles

OROZCO MEDINA SC

GOODRICH, RIQUELME

Valente Fuentes Tello

MAQUEO, DE GARAY

GALICIA AROGADOS SC

Maria Antonieta Galvan

Eduardo Garcia Fraschetto

Paulo Gabriel Garza González

SÁNCHEZ DEVANNY

PODER JUDICIAL DEL

Arturo Garza-Mátar

SÁNCHEZ DEVANNY

Jose Alberto Gonzalez

GONZALEZ CALVILLO SC

Pamela Gonzalez

KPMG CARDENAS DOSAL SC

ESTADO DE NUEVO LEÓN

TRIBUINAL SUPERIOR

DE JUSTICIA DEL LA

CIUDAD DE MÉXICO

Mauricio Gamboa

TRANSUNION DE

MEXICO SA SIC

Brenda Garcia

PWC MEXICO

ESEVERRI SC

ESEVERRI SC

Victor Fernandez Sanchez COMISIÓN FEDERAL DE ELECTRICIDAD Arturo Lozano Guerrero CANTU ESTRADA Y MARTINEZ (CEM ABOGADOS)

Gerardo Maltos GRUPO SYS

Gabriel Manrique RUSSELL BEDFORD MÉXICO -MEMBER OF RUSSELL BEDFORD INTERNATIONAL

Esteban Maqueo Barnetche MAQUEO, DE GARAY Y AGUILAR SC

José Antonio Marquez González NOTARY PUBLIC #2

Renato Martínes Quezada EC LEGAL

Carlos Manuel Martinez PWC MEXICO

Gerardo Martínez RIVADENEYRA, TREVINO & DE CAMPO SC

Victor Hugo Núñez Martínez MEXICAN TAX ADMINISTRATION SERVICE (SAT)

Juan Sergio Alfonso Martínez González COMISIÓN FEDERAL DE ELECTRICIDAD

Ana Lilia Martínez Valdés SECRETARÍA DE ECONOMÍA -MINISTRY OF ECONOMY

Mariana Maxinez GALAZ, YAMAZAKI, RUIZ URQUIZA SC, MEMBER OF DELOITTE TOUCHE TOHMATSU LIMITED

Jose Alberto Miguel Perez SECRETARÍA DE ECONOMÍA, DIRECCIÓN GENERAL DE NORMATIVIDAD MERCANTIL (RUG)

Angel Humberto Montiel Trujano

TRÍBUNAL SUPERIOR DE JUSTICIA DEL LA CIUDAD DE MÉXICO

Ignacio R. Morales Lechuga NOTARÍA 116

Daniel Moran GONZALEZ CALVILLO SC

Guillermo Moran GALAZ, YAMAZAKI, RUIZ URQUIZA SC, MEMBER OF DELOITTE TOUCHE TOHMATSU LIMITED

Emilio Rodriguez Muniz MEXICAN TAX ADMINISTRATION SERVICE (SAT)

Eloy F. Muñoz M. IMEYEL SOLUCIONES INTEGRALES SA DE CV

Juan Nájera NDA NAJERA DANIELI & ASOCS

Jorge Narváez Hasfura BAKER & MCKENZIE

Javier Luis Navarro Velasco BAKER & MCKENZIE

Mario Neave GALAZ, YAMAZAKI, RUIZ URQUIZA SC, MEMBER OF DELOITTE TOUCHE TOHMATSU LIMITED

Pablo Nosti Herrera MIRANDA & ESTAVILLO SC María José Ortiz Haro GALICIA ABOGADOS SC

Gilberto Osio SOLÓRZANO, CARVAJAL, GONZÁLEZ Y PÉREZ-CORREA SC

Cynthia Irene Osio Sanchez COMAD SC

Raúl Paniahua NADER, HAYAUX & GOEBEL Sonia Paredes Sepúlveda

PENA MOURET ABOGADOS SC Victor Paz CAF-SIAC CONTADORES

Gabriel Peña Mouret PENA MOURET ABOGADOS SC

Sergio Peña Zazueta TRANSUNION DE MEXICO SA SIC

Arturo Perdomo GALICIA ABOGADOS SC Eduardo Perez Armienta MOORE STEPHENS

OROZCO MEDINA SC Luis Uriel Pérez Delgado GOODRICH, RIQUELME Y ASOCIADOS

José Jacinto Pérez Silva OPERADORA TERRA REGIA SA

Pablo Perezalonso Eguía RITCH MUELLER, HEATHER Y NICOLAU, SC

> Fernando Pérez-Correa SOLÓRZANO, CARVAJAL, GONZÁLEZ Y PÉREZ-CORREA SC Guillermo Piecarchic PMC LAW SC

José Piecarchic Cohen

Federico Pineda HUB LOGISTICS MEXICO

Ricardo Platt FEDERATION OF INTERAMERICAN CONSTRUCTION INDUSTRY (FIIC)

Gizeh Polo CREEL, GARCÍA-CUÉLLAR, AIZA Y ENRIQUEZ SC

Víctor Manuel Ponce Rosendo JUNTA LOCAL DE CONCILIACIÓN Y ARBITRAJE DE NUEVO LEON

David Eugenio Puente-Tostado SÁNCHEZ DEVANNY ESEVERRI SC

Eric Quiles Gutierrez WHITE & CASE SC

Olga Cristina Ramirez Acosta SECRETARIA DE DESARROLLO URBANO (SEDUE) -SECRETARIAT FOR URBAN DEVELOPMENT AND ECOLOGY

Jorge Francisco Ramirez Mazlum MEXICAN TAX ADMINISTRATION SERVICE (SAT)

Manuel Ramos BUFETTE DE OBRAS, SERVICIOS Y SUMINISTROS SA DE CV

Carolina Ramos Ballesteros MIRANDA & ESTAVILLO SC

Brindisi Reyes Delgado RITCH MUELLER, HEATHER Y NICOLAU, SC Eduardo Reyes Díaz-Leal BUFETE INTERNACIONAL Héctor Reyes Freaner

BAKER & MCKENZIE Hector Francisco Reyes Lopez SECRETARIA DE DESARROLLO URBANO (SEDUE) -SECRETARIAT FOR URBAN

DEVELOPMENT AND ECOLOGY Claudia Ríos PWC MEXICO

Fernando Rivadeneyra RIVADENEYRA, TREVINO & DE CAMPO SC

Jose Ignacio Rivero GONZALEZ CALVILLO SC

Beatriz Robles CAF-SIAC CONTADORES

Alba Rodriguez Chamorro COMISION NACIONAL BANCARIA Y DE VALORES

Irazu Rodríguez Garza COMISIÓN FEDERAL DE ELECTRICIDAD

Cecilia Rojas GALICIA ABOGADOS SC Maria Eugenia Romero Torres

MINISTRY OF FINANCE Raúl Sabagun

BUFETE INTERNACIONAL Juan Pablo Sainz NADER, HAYAUX & GOEBEL

José Roberto Salinas SALINAS PADILLA, ROMAN ÁVILA & ASSOCIATES, LEGAL FIRM SC

Jorge Sanchez GALAZ, YAMAZAKI, RUIZ URQUIZA SC, MEMBER OF DELOITTE TOUCHE TOHMATSU LIMITED

Lucero Sánchez de la Concha BAKER & MCKENZIE

Luis Sanchez Galguera GALAZ, YAMAZAKI, RUIZ URQUIZA SC, MEMBER OF DELOITTE TOUCHE TOHMATSU LIMITED

Rodrigo Sanchez Mejorada SÁNCHEZ-MEJORADA, VELASCO Y RIBÉ

Karla Sanchez Reyes SECRETARÍA DE ECONOMÍA, DIRECCIÓN GENERAL DE NORMATIVIDAD MERCANTIL (RUG)

Alberto Sanchez Rodriguez DIRECCION DE PROTECCION CIVIL (CIVIL

PROTECTION AGENCY) Cristina Sanchez Vebber

SÁNCHEZ DEVANNY ESEVERRI SC

Carlos Sánchez-Mejorada y Velasco SÁNCHEZ-MEJORADA Y ASOCIADOS

Cristina Sánchez-Urtiz MIRANDA & ESTAVILLO SC

Quetzalcoatl Sandoval Mata VELEZ Y SANDOVAL SC

Ricardo Sandoval Ortega COMISIÓN FEDERAL DE ELECTRICIDAD

María Esther Sandoval Salgado INSTITUTO FEDERAL DE ESPECIALISTAS DE CONCURSOS MERCANTILES José Santiago GRUPO IMEV, SA DE CV Monica Schiaffino Pérez LITTI ER MEXICO ACKNOWLEDGMENTS

PACIFIC INTERNATIONAL, INC.

DIVISION OF FORESTRY & MARINE CONSERVATION

Ronald Pangelinan

Salomon Saimon

Nora Sigrah

Joseph Vitt

STORAGE. INC.

MOI DOVA

UNION FENOSA

Alexei Bosneaga

CONSTRUCTION

Olga Ceban

Roman Ceban

Valeriu Cernei

Valentina Chiner

Ludmila Ciubaciuc

COBZAC & PARTNERS

Andrei Crigan MOLDOVA BUSINESS

PEOPLE ASSOCIATION

PWC MOLDOVA

Silviu Foca

Iulia Furtuna

Ana Galus

TURCAN CAZAC

TURCAN CAZAC

Vasile Gherasim

Roger Gladei

Silvia Grosu

PWC MOLDOVA

Andrian Guzun

Patricia Handraman

GLADEI & PARTNERS

COBZAC & PARTNERS

VERNON DAVID & ASSOCIATES

ACI PARTNERS LAW OFFICE

Vladimir Iurkovski

Schoenherr

Roman Ivanov

Cristina Martin

SCHOENHERR

Ana lovu

POPA & ASSOCIATES

GLADEI & PARTNERS

Victoria Goncearuc

COBZAC & PARTNERS

Anastasia Dereveanchina

BIROUL DE CREDIT - MOLDOVA

PWC MOLDOVA

Daniel Cobzac

A&P ENTERPRISES INC.

MICRONESIAN LEGAL

POHNPEI TRANSFER &

NATIONAL COMMISSION

FOR FINANCIAL MARKETS

MINISTRY OF REGIONAL

ACI PARTNERS LAW OFFICE

DEVELOPMENT AND

Andrei Caciurenco

NATIONAL UNION OF JUDICIAL OFFICERS

MOLDOVA BUSINESS

PEOPLE ASSOCIATION

GLADEI & PARTNERS

MINISTRY OF ECONOMY

SERVICES CORPORATION

FSM DEVELOPMENT BANK

Jerry Kramer

Simon Lihpai

271

Arturo Suárez KPMG CARDENAS DOSAL SC

Juan Francisco Torres Landa Ruffo

HOGAN LOVELLS Jaime A. Tovar Villegas NOTARÍA 116

Jaime A. Treviño J.A. TREVIÑO ABOGADOS

Roberto Treviño Ramos PODER JUDICIAL DEL

ESTADO DE NUEVO LEÓN Alfonso Vargas

RITCH MUELLER, HEATHER Y NICOLAU, SC

Layla Vargas Muga GOODRICH, RIQUELME Y ASOCIADOS

Camilo Vazquez Lopez SANTAMARINA Y STETA SC

Denise Carla Vazquez Wallach SECRETARÍA DE ECONOMÍA, DIRECCIÓN GENERAL DE NORMATIVIDAD MERCANTIL (RUG)

José Luis Vega Garrido GOODRICH, RIQUELME Y ASOCIADOS

Rodrigo Vejar Félix MAQUEO, DE GARAY Y AGUILAR SC

Luis Miguel Velasco Lizárraga SÁNCHEZ DEVANNY ESEVERRI SC

Enrique Lavin Velez MEXICAN TAX ADMINISTRATION SERVICE (SAT)

Adrian Roberto Villagomez Aleman COMAD SC

Claudio Villavicencio GALAZ, YAMAZAKI, RUIZ URQUIZA SC, MEMBER OF DELOITTE TOUCHE TOHMATSU LIMITED

Paula Villavicencio GONZALEZ CALVILLO SC

Juan Pablo Villela Vizcaya CREEL, GARCÍA-CUÉLLAR, AIZA Y ENRIQUEZ SC

Antonio Zuazua KPMG CARDENAS DOSAL SC

# MICRONESIA, FED. STS.

Marcelino Actouka POHNPEI UTILITIES CORPORATION

Nixon Anson POHNPEI UTILITIES CORPORATION

Rusty Carlos POHNPEI STATE ENVIRONMENTAL PROTECTION AGENCY

Lam Dang CONGRESS OF THE FSM

Erick Divinagracia RAMP & MIDA LAW FIRM Mark Heath MICRONESIA REGISTRATION

ADVISORS, INC.

Angela Matcov AGENCY OF LAND RELATIONS AND CADASTRE STATE ENTERPRISE "CADASTRU"

Mihaela Mitroi PWC ROMANIA

Alexandru Munteanu PWC MOLDOVA

Serghei Munteanu MINISTRY OF REGIONAL DEVELOPMENT AND CONSTRUCTION

Oxana Novicov NATIONAL UNION OF JUDICIAL OFFICERS

Igor Odobescu ACI PARTNERS LAW OFFICE

Aelita Orhei GLADEI & PARTNERS

Vladimir Palamarciuc TURCAN CAZAC

Bodiu Pantelimon SRL RECONSCIVIL

Carolina Parcalab ACI PARTNERS LAW OFFICE

Iulian Paşatii GLADEI & PARTNERS

Maya Pircalab ACI PARTNERS LAW OFFICE

Vladimir Plehov Dumitru Popescu

PWC MOLDOVA

Irina Popușoi COBZAC & PARTNERS

Irina Rotari MINISTRY OF ECONOMY

Elena Sadovici CUSTOMS SERVICE OF THE REPUBLIC OF MOLDOVA

Alexandru Savva

Adrian Sorocean ACI PARTNERS LAW OFFICE

Tatiana Stavinschi PWC MOLDOVA

Liviu Surdu GLORINAL SRL

Lilia Tapu *PWC MOLDOVA* Cristina Tiscul-Diaconu

ACI PARTNERS LAW OFFICE

Alexander Tuceac

Alexander Turcan TURCAN CAZAC

#### MONGOLIA

Amarmurun Amartuvshin LEHMAN, LEE & XU

Odgerel Amgalan MONLOGISTICS WORLDWIDE LLC

Dunnaran Baasankhuu MINTER ELLISON

Munkhjargal Baashuu GTS ADVOCATES LLP

Telenged Baast MONLOGISTICS WORLDWIDE LLC

Minjae Baek ANDERSON AND ANDERSON I I P

Molor Bakhdal

Nandinchimeg Banzragch TSOGT & NANDIN Delgermaa Bataa

*NEW LOGISTICS LLC* Uranzaya Batdorj *TSETS LLP* 

Dashzeveg Bat-Erdene DELOITTE

Azzaya Batsuuri ELECTROSETIPROJECT, LLC

Solongo Battulga GTS ADVOCATES LLP Altanduulga Bazarragchaa UBEDN

Jacob Blacklock LEHMAN, LEE & XU

Bayar Budragchaa ELC LLP ADVOCATES

David C. Buxbaum ANDERSON AND ANDERSON LLP

Tsendmaa Choijamts PWC MONGOLIA

Khatanbat Dashdarjaa ARLEX CONSULTING SERVICES Zoliargal Dashnyam

GTS ADVOCATES LLP Otgontuya Davaanyam ANDERSON AND

ANDERSON LLP Tseveensuren Davkharbayar MONGOL ADVOCATES

Onchinsuren Dendevsambuu DELOITTE Elisabeth Ellis

MINTER ELLISON

Gerel Enebish LEHMAN, LEE & XU Sanjkhand Erdenebaatar

PWC MONGOLIA Alimaa Erdenebat HOGAN LOVELLS

Oyunbold Ganchimeg THE BANK OF MONGOLIA

Dulguun Gantumur *MINTER ELLISON* Simon Guidecog

Dermot Kane KANE TUNELLING LLC

Undram Lhagvasuren

ANAND ADVOCATES LAW FIRM Azzaya Lkhachin

*PWC MONGOLIA* Amarjargal Lkhagvaa

LEHMAN, LEE & XU Ganzorig Luvsan UBEDN

Bayarmanla Manljav MONGOLYN ALT (MAK) CORPORATION

Christopher Melville HOGAN LOVELLS

Ulziimaa Naidandorj MONGOLIAN COMPANY FORMATION LLC

Mend-Amar Narantsetseg GTS ADVOCATES LLP

Tsogt Natsagdorj TSOGT & NANDIN

Enkhtsetseg Nergui ANAND ADVOCATES LAW FIRM

Bayarsaikhan Nyamragchaa TSAST CONSTRUCTION LLC Sebastian Rosholt MINTER ELLISON

Scott Schlink *MINTER ELLISON* Bayarjargal Sodbaatar

ANAND ADVOCATES LAW FIRM Tumurkhuu Sukgbaatar

UBEDN Ganbayar Surmaajav

THE BANK OF MONGOLIA Ganbagana Togtokhbavar

DELOITTE Enkhtuvshin Tsetsegmaa

ANDERSON AND ANDERSON LLP

Ganzaya Tsogtgerel ANDERSON AND ANDERSON LLP

Dudgen Turbat THE BANK OF MONGOLIA Munkh-Orgil Tuvaandorj ANAND ADVOCATES LAW FIRM

Alicia Yen HEALY CONSULTANTS GROUP PLC

Khosbayar Zorig ARLEX CONSULTING SERVICES

# MONTENEGRO

CEDIS

MINISTRY OF ECONOMY Anja Abramovic PRELEVIĆ LAW FIRM

Jelena Bogetić BDK ADVOKATI

Bojana Bošković MINISTRY OF FINANCE

Bojan Božović HARRISONS SOLICITORS

Dragoljub Cibulić

BDK ADVOKATI Milan Dakic

BDK ADVOKATI

Vladimir Dašić BDK ADVOKATI

Savo Djurović ADRIATIC MARINAS D.O.O.

Dragan Draca PRICEWATERHOUSECOOPERS CONSULTING D.O.O.

Veselin Dragićević CHAMBER OF ECONOMY OF MONTENEGRO, SECTOR FOR ASSOCIATIONS AND ECONOMIC DEVELOPMENT

Sladana Dragović NORMAL COMPANY

Dragana Filipovic MINISTRY OF SUSTAINABLE DEVELOPMENT AND TOURISM

Mile Gujić NORMAL COMPANY

Danilo Gvozdenović MINISTRY OF SUSTAINABLE DEVELOPMENT AND TOURISM

Fata Hodžić LAW OFFICE VUJAČIĆ

Ana Jankov BDK ADVOKATI

Nada Jovanovic CENTRAL BANK OF MONTENEGRO

Milica Jovicevic MONTENOMAX Radoš-Lolo Kastratović ADVOKATSKA KANCELARIJA Redouane Assakhen

CENTRE RÉGIONAL

D'INVESTISSEMENT

Fassi-Fihri Bassamat

CABINET BASSAMAT

MINISTÈRE DE L'URBANISME ET DE L'AMÉNAGEMENT

MINISTÈRE DE L'URBANISME

ET DE L'AMÉNAGEMENT

Adnane Bahija

DAR ALKHIBRA

& ASSOCIÉE

Toufig Benali

DU TERRITOIRE

Meriem Benis

HAJJI & ASSOCIÉS

Badria Benjelloun

DU TERRITOIRE

Karim Benkirane

Mohamed Benkirane

ESPACE TRANSIT

ESPACE TRANSIT

Meriem Benzakour CABINET D'AVOCATS MORSAD

Oussama Boualam

UGGC LAW FIRM

AGENCE NATIONALE DE LA

CONSERVATION FONCIÈRE

CARTOGRAPHIE (ANCFCC)

AGENCE MAROCAINE POUR

LE DEVELOPPEMENT DE

L'ENTREPRISE (AMDE)

Marie-Amélia da Silva

CHASSANY WATRELOT

PWC ADVISORY MAROC

DU CADASTRE ET DE LA

Bouchaib Chahi

Abdallah Chater

CENTRE RÉGIONAL

D'INVESTISSEMENT

Anas Chorfi

Mahat Chraibi

Marques

& ASSOCIÉS

Driss Debbagh

Merieme Diouri

DAR ALKHIBRA

Hamid Errida

Kunal Fabiani

Safia Fassi-Fihri

Simon Guidecoa

Houda Habachi

Kamal Habachi

Amin Hajji

HB LAW FIRM LLP

HB LAW FIRM LLP

HAJJI & ÄSSOCIÉS

CABINET H-AVOCATS

CABINET H-AVOCATS

Bahya Ibn Khaldoun

RABAT, MAROC

UNIVERSITÉ M.V. SOUISSI

Zohra Hasnaoui

Ahmad Hussein

ВАКОИСНІ & НАВАСНІ -

ВАКОИСНІ & НАВАСНІ -

BFR ASSOCIÉS

ACCOUNTHINK

MAROC SARLAU

KETTANI LAW FIRM

Mohssin El Makoudi

ETUDE DE NOTARIAT MODERNE

LYDEC

Ali Bouarine

Milica Komar VUKMIROVIC MISIC LAW FIRM

Ana Krsmanović MINISTRY OF FINANCE

Nikola Martinović ADVOKATSKA KANCELARIJA

PRICEWATERHOUSECOOPERS

Milica Milanovic

Ivan Nikolic

TOTAL SPED

Novica Pesic

PESIC & BAICETA

PESIC & BAJCETA

Luka Popović

CEED

BDK ADVOKATI

Dragana Radević

Radovan Radulovic

MINISTRY OF FINANCE

PRICEWATERHOUSECOOPERS

MONTENOMAX

Ivan Radulović

Dražen Raičković

CONSULTING D.O.O.

Slaven Šćepanović

CENTRAL BANK OF

HARRISONS SOLICITORS

Saša Vujačić LAW OFFICE VUJAČIĆ

LAW OFFICE VUIAČIĆ

Lana Vukmirovic Misic

MONTECCO INC D.O.O.

Sandra Zdravkovic

Diordie Zejak

RDK ADVOKATI

lelena Zivkovic

MOROCCO

PORTNET SA

BHIRAT

EUROFAST GLOBAL

Idriss Abou Mouslim

CREDITINFO MAROC

CABINET ADYEL

Samir Agoumi

DAR ALKHIBRA

Aishah Alkaff

Amina Ammor

Maïlis Andrieu

& ASSOCIÉS

CREDITINEO MAROC

CHASSANY WATRELOT

Ali Alamri

Abdelkrim Karim Adyel

Sidimohamed Abouchikhi

MOROCCAN CARGO PARTNER

MINISTRY OF SUSTAINABLE

DEVELOPMENT AND TOURISM

VUKMIROVIC MISIC LAW FIRM

Tatjana Vujosevic

SCEPANOVIC LAW OFFICE

FINANCEPIUS

Branka Raiicic

Sead Salkovic

**FINANCEPLUS** 

Marko Tintor

MONTENEGRO

Vera Vucelic

lelena Vuiisić

Zorica Pesic Bajceta

CONSULTING D.O.O.

Younes Jalal TRANSIT JALAL

Nadia Kettani KETTANI LAW FIRM

Rita Kettani KETTANI LAW FIRM

Yassir Khalil YASSIR KHALIL STUDIO

Abdelatif Laamrani LAAMRANI LAW OFFICE

Hakim Lahlou LAHLOU-ZIOUI & ASSOCIÉS

Mhammed Lahlou ETUDE DE NOTARIAT MODERNE

Zineb Laraqui CABINET ZINEB LARAQUI

Mohamed Amine Mahboub ETUDE DE ME MAHBOUB

Amine Mahfoud AMINE MAHFOUD NOTAIRE

Noureddine Marzouk PWC ADVISORY MAROC

Adil Morsad CABINET D'AVOCATS MORSAD

Ahmed Morsad CABINET D'AVOCATS MORSAD

Tayeb Mohamed Omar AVOCAT AU BARREAU DE CASABI ANCA

Hicham Oughza

Mohamed Oulkhouir CHASSANY WATRELOT & ASSOCIÉS

Abderrahim Outass FONCTION LIBÉRALE

Mohamed Rifi PWC ADVISORY MAROC

Morgane Saint-Jalmes

Mehdi Salmouni-Zerhouni SALMOUNI-ZERHOUNI LAW FIRM

Ghalia Sebti AIT MANOS

Farhat Smail ADMINISTRATION DES DOUANES ET IMPOTS INDIRECTS

Rachid Tahri ASSOCIATION DES FREIGHT FORWARDERS DU MAROC

Rim Tazi LPA-CGR AVOCATS

Kenza Yamani CHASSANY WATRELOT & ASSOCIÉS

Amine Zniber ETUDE DE NOTAIRE ZNIBER

Meryem Zoubir CHASSANY WATRELOT & ASSOCIÉS

# MOZAMBIQUE

HPF ADVOGADOS

Amina Abdala TTA – SOCIEDADE DE ADVOGADOS

Duarte Amaral da Cruz MC&A - SOCIEDADE DE ADVOGADOS RL

Luís Antunes LUFTEC – TÉCNICAS ELÉCTRICAS LDA Henrique Castro Amaro AMARO ARQUITECTOS E ASSOCIADOS LDA

Carolina Balate PWC MOZAMBIQUE

> Goncalo Barros Cardoso GUILHERME DANIEL & ASSOCIADOS

Ebrahim Bhikhá PWC MOZAMBIQUE

Abubacar Calú *ELECTROVISAO LDA* Eduardo Calú

SAL & CALDEIRA, ADVOGADOS, LDA

Alexandra Carvalho Monjardino ATTORNEY-AT-LAW

Natércio Chambule MAPUTO CITY COURT (COMMERCIAL CHAMBER)

Pedro Chilengue MOTT MACDONALD PDNA MOÇAMBIQUE, LDA

Pedro Couto CGA - COUTO, GRAÇA E ASSOCIADOS, SOCIEDADE DE ADVOGADOS

Avelar da Silva INTERTEK INTERNATIONAL LTD.

Thera Dai CGA - COUTO, GRAÇA E ASSOCIADOS, SOCIEDADE DE ADVOGADOS

Guilherme Daniel GUILHERME DANIEL & ASSOCIADOS

Fabrícia de Almeida Henriques HENRIQUES, ROCHA & ASSOCIADOS (MOZAMBIQUE LEGAL CIRCLE ADVOGADOS)

Arlinda de Lurdes Nhaquila CONSERVATÓRIA DO REGISTO DAS ENTIDADES LEGAIS

Alferio Dgedge FL&A - FERNANDA LOPES & ASSOCIADOS ADVOGADOS

Fulgêncio Dimande MANICA FREIGHT SERVICES SARL

Teresa Empis Falcão VDA - VIEIRA DE ALMEIDA & ASSOCIADOS

Ahmad Essak PWC MOZAMBIQUE Vanessa Fernandes

CGA - COUTO, GRAÇA E ASSOCIADOS, SOCIEDADE DE ADVOGADOS

Telmo Ferreira CGA - COUTO, GRAÇA E ASSOCIADOS, SOCIEDADE DE ADVOGADOS

Maria Fatima Fonseca MAPUTO CITY COURT (COMMERCIAL CHAMBER)

Pinto Fulane BANCO DE MOÇAMBIQUE

Nipul K. Govan HENRIQUES, ROCHA & ASSOCIADOS (MOZAMBIQUE LEGAL CIRCLE ADVOGADOS)

Jorge Graça CGA - COUTO, GRAÇA E ASSOCIADOS, SOCIEDADE DE ADVOGADOS

Abdul Satar Hamid BDO MOZAMBIQUE Zara Jamal *JLA* 

Adriano João PWC MOZAMBIQUE

Katia Jussub CM&A - CARLOS MARTINES & ASSOCIADOS

Gimina Langa SAL & CALDEIRA, ADVOGADOS, LDA

Rui Loforte CGA - COUTO, GRAÇA E ASSOCIADOS, SOCIEDADE DE ADVOGADOS

B. Longamane FL&A - FERNANDA LOPES & ASSOCIADOS ADVOGADOS

Fernanda Lopes FL&A - FERNANDA LOPES &

ASSOCIADOS ADVOGADOS Mara Lopes HENRIQUES, ROCHA & ASSOCIADOS (MOZAMBIQUE LEGAL CIRCLE ADVOGADOS)

Eugénio Luis BANCO DE MOÇAMBIQUE

Duarte Marques da Cruz MC&A - SOCIEDADE DE ADVOGADOS RL

Vítor Marques da Cruz MC&A - SOCIEDADE DE ADVOGADOS RL

Stayleir Marroquim MARROQUIM, NKUTUMULA, MACIA & ASSOCIADOS

Carlos Martins CM&A - CARLOS MARTINES & ASSOCIADOS

João Martins PWC MOZAMBIQUE

Tiago Martins TRANSITEX GLOBAL LOGISTICS OPERATIONS PTY. LTD.

João Mayer Moreira VDA - VIEIRA DE ALMEIDA & ASSOCIADOS

Ana Berta Mazuze HENRIQUES, ROCHA & ASSOCIADOS (MOZAMBIQUE LEGAL CIRCLE ADVOGADOS)

Jean-Louis Neves Mandelli SHEARMAN & STERLING LLP

llidio Nhamahango BDO MOZAMBIQUE

Kekobad Patel CONFEDERAÇÃO DAS ASSOCIAÇÕES ECONÓMICAS DE MOÇAMBIQUE (CTA)

Diana Ramalho SAL & CALDEIRA, ADVOGADOS, LDA

Arsénio Ricardo ELECTROCUAMBA

Christopher Tanner FAO REPRESENTATION

Acacio Tembe MOTT MACDONALD PDNA MOÇAMBIQUE, LDA

Constancio Tevete FL&A - FERNANDA LOPES & ASSOCIADOS ADVOGADOS

Liana Utxavo MANICA FREIGHT SERVICES SARL

Cesar Vamos Ver SAL & CALDEIRA, ADVOGADOS, LDA Ricardo Veloso PWC ANGOLA

Joaquim Vilanculos FL&A - FERNANDA LOPES & ASSOCIADOS ADVOGADOS ACKNOWLEDGMENTS

Hnin Thet Wai

LUCY WAYNE &

ASSOCIATES LIMITED

Lucy Wayne

COMMITTEE

Myo Win

VĎBIOI

7aw Win

COMMITTEE

COMMITTEE

Kvaw Ye Tun

NAMIBIA

Gino Ahsai

Joos Agenbach

Tiaan Bazuin

Adeline Beukes

STANDARD BANK

NAMIRIA LIMITED

Daneale C. Beukes

ENGLING, STRITTER

ENGLING, STRITTER

H.D. BOSSAU & CO.

H.D. BOSSAU & CO.

ENSAFRICA | NAMIBIA

STAUCH+PARTNERS

Dirk Hendrik Conradie

CONRADIE & DAMASEB

MAERSK NAMIBIA PTY. LTD.

STANDARD BANK NAMIBIA

ETZOI D-DUVENHAGE FIRM

Hanno D. Bossau

Stephanie Busch

Andy Chase

ARCHITECTS

Esi Chase

ADVOCATE

Mvra Craven

André Davids

Britt du Plessis

Marcha Frni

TRANSUNION

Ulrich Etzold

Stefan Hugo

PWC NAMIRIA

Frank Köpplinger

Norbert Liebich

PTY ITD

Anneri Lück

PWC NAMIBIA

KÖPPLINGER BOLTMAN

TRANSWORLD CARGO

Johann Espag CLARKE ARCHITECTS

FNS

Clifford Bezuidenhout

& PARTNERS

& PARTNERS

Benita Blume

KOEP & PARTNERS

MINISTRY OF FINANCE

KPMG ADVISORY SERVICES (NAMIBIA) PTY. LTD.

NAMIBIAN STOCK EXCHANGE

Cho Cho Wynn

Khin Phyu Win

ZICOLAW MYANMAR LTD.

Htut Khaung Win YANGON CITY DEVELOPMENT

MYANMAR GLOBAL LAW FIRM

YANGON CITY DEVELOPMENT

THILAWA SPECIAL ECONOMIC ZONE MANAGEMENT 273

# MYANMAR

AGX LOGISTICS MYANMAR CO. LTD. DUANE MORRIS & SELVAM LLP MYANMAR

PRICEWATERHOUSECOOPERS MYANMAR CO. LTD.

RAJAH & TANN LLF

Quamruddin Ahmed BAY LINE SHIPPING PTE. LTD. Mar Mar Aung

DFDL

Sam Britton ZICOLAW MYANMAR LTD.

Sher Hann Chua TILLEKE & GIBBINS MYANMAR LTD.

William Greenlee DFDL

Yu Lin Khoo ZICOLAW MYANMAR LTD.

Nay Myo Myat Ko CARE FREIGHT SERVICES LTD.

U Moe Kyaw Aye MYANMAR CUSTOMS

lean Loi

VDB LOI

Mvo Min

DFDL

Ah Lonn Maung

DIRECTORATE OF

Yee Mon Mon

SUPPLY BOARDS

Mya Myint Zu

WIN & CHO LAW FIRM

ZICOLAW MYANMAR LTD.

CARE FREIGHT SERVICES LTD.

Key Pwint Phoo Wai

JLPW LEGAL SERVICES

MYANMA APEX BANK

KELVIN CHIA YANGON LTD.

Yuwadee Theanngarm

TILLEKE & GIBBINS

MYANMAR LTD.

Su Wai Phyo

U San Lwin

Kyaw Soe Min

Cheah Swee Gim

TILLEKE & GIBBINS

MYINT THEIN & SON

WIN THIN & ASSOCIATES

Danyel Thomson

DFDL

Su Su Tin

MYANMAR LTD.

U Myint Thein

Win Naing

Nwe Oo

Nila Mu

DICA

DÉDL

Yan Lin YANGON CITY ELECTRICITY SUPPLY BOARDS

INVESTMENT AND COMPANY

YANGON CITY ELECTRICITY

ADMINISTRATION (DICA)

Prisca Mandimika MINISTRY OF LANDS AND RESETTLEMENT

John Mandy MMM CONSULTANCY

Marie Mandy MMM CONSULTANCY

Tiago Martins TRANSITEX GLOBAL LOGISTICS OPERATIONS PTY. LTD.

Memory Mbai KPMG ADVISORY SERVICES (NAMIBIA) PTY. LTD.

Johan Nel PWC NAMIBIA

Tim Parkhouse NAMIBIAN EMPLOYER'S FEDERATION

Frank Sauerbach DEUTSCHE GESELLSCHAFT FÜR INTERNATIONALE ZUSAMMENARBEIT (GIZ)

Johny M. Smith WALVIS BAY CORRIDOR GROUP

Helmut Stolze CONRADIE & DAMASEB

Axel Stritter ENGLING, STRITTER & PARTNERS

Erentia Tromp INSTITUTE OF CHARTERED ACCOUNTANTS OF NAMIBIA

Willem van Greunen KÖPPLINGER BOLTMAN

Stefan van Zijl KOEP & PARTNERS

# NEPAL

Lalit Aryal LA & ASSOCIATES CHARTERED ACCOUNTANTS

Narayan Bajaj NARAYAN BAJAJ & ASSOCIATES

Jaya Raj Bhandari NEPAL ELECTRICITY AUTHORITY

Ankit Dhakal DHAKAL & GHIMIRE LAW OFFICES, PVT. LTD.

Sarita Duwal JKK AND ASSOCIATES

Suraj Guragain LA & ASSOCIATES CHARTERED ACCOUNTANTS

Janak Raj Joshi MINISTRY OF LAND REFORM AND MANAGEMENT

Rabin K.C. CORPORATE LAW ASSOCIATES

Shreedhar Kapali SHANGRI-LA FREIGHT PVT. LTD.

Jha Kaushlendra JKK AND ASSOCIATES

Gourish K. Kharel KTO INC.

Amir Maharjan SAFE CONSULTING ARCHITECTS & ENGINEERS PVT. LTD.

Ashok Man Kapali SHANGRI-LA FREIGHT PVT. LTD.

Bijaya Mishra PRADHAN, GHIMIRE & ASSOCIATES

Anjan Neupane NEUPANE LAW ASSOCIATES Usha Pandey PRADHAN, GHIMIRE & ASSOCIATES

Dev Raj Paudyal UNIVERSITY OF SOUTHERN OUFFNSLAND Marcel Kettenis

PWC NETHERLANDS

Edwin M.A.J. Kleefstra

STOLP+KAB ADVISEURS

EN ACCOUNTANTS BV

Christian Koedam

Gerard Koster

**PWC NETHERLANDS** 

BAKER & MCKENZIE

STICHTING BUREAU

Andrej Kwitowski

Lucas Lustermans

Danique Meijer

Sharon Neven

AND MARKETS

OFFICE OF ENERGY

Hugo Reumkens

VAN DOORNE NV

Jan Willem Schenk

HOUTHOFF BURUMA

BAKER & MCKENZIE

PWC NETHERI ANDS

BAKER & MCKENZIE AMSTERDAM NV

PWC NETHERI ANDS

Kor Van Dijk BAKER & MCKENZIE

AMSTERDAM NV

Gert-Jan van Giis

Wies van Kesteren

IJsbrand Van Straten

Frédéric Verhoeven

OFFICE OF ENERGY

Reinout Vriesendorp

Floris-Jan Werners

VAN DOORNE NV

Stephan Westera

Marcel Willems

FIFI DFISHER NV

Bianco Witjes

Bob Zonderwijk

VAN DOORNE NV

DE BRAUW BLACKSTONE

Janine Verweii

REGULATION

WESTBROEK

LEXENCE

LIANDER

HOUTHOFF BURUMA

FREIGHT) BV

WESTBROEK

STIBBE

VAT LOGISTICS (OCEAN

DE BRAUW BLACKSTONE

AMSTERDAM NV

Jack Schrijver

Maaike Sips

Fedor Tanke

Manon Ultee

HVK STEVENS LEGAL BV

Rutger Schimmelpenninck

Peter Plug

**REGULATION** 

PWC NETHERLANDS

Matthias Noorlander

AKADIS BV

Martijn Lentz

KREDIET REGISTRATIE

CHAMBER OF COMMERCE

HVK STEVENS LEGAL BV

EVERSHEDS SUTHERIAND BV

AUTHORITY FOR CONSUMERS

AMSTERDAM NV

Thomas Kraan

Devendra Pradhan PRADHAN, GHIMIRE

& ASSOCIATES Rajan Sharma NEPAL FREIGHT FORWARDERS ASSOCIATION

P. L. Shrestha EVERGREEN CARGO SERVICES PVT. LTD.

Rajeshwor Shrestha SINHA VERMA LAW CONCERN Ramji Shrestha

PRADHAN, GHIMIRE & ASSOCIATES Suman Lal Shrestha H.R. LOGISTIC PVT. LTD.

Mahesh Kumar Thapa SINHA VERMA LAW CONCERN

# NETHERLANDS

MINISTRY OF FINANCE Joost Achterberg KENNEDY VAN DER LAAN

Maarten Appels

Ruud Berndsen

LIANDER Gert Jan Boeve VAN BENTHEM & KEULEN NV

Reint Bolhuis AKD LAWYERS & CIVIL LAW NOTARIES

Matthijs Bolkenstein EVERSHEDS SUTHERLAND BV Roland Brandsma

PWC NETHERLANDS Ate Bremmer

KENNEDY VAN DER LAAN Martin Brink VAN BENTHEM & KEULEN NV

Margriet de Boer JUST LITIGATION

*ADVOCATUUR BV* Wyneke de Gelder

PWC NETHERLANDS Taco de Lange AKD LAWYERS & CIVIL

LAW NOTARIES Rolef de Weijs

HOUTHOFF BURUMA Marc Diepstraten

PWC NETHERLANDS Menno Duin

VERENIGING VAN ROTTERDAMSE CARGADOORS

Sharon Edoo EVERSHEDS SUTHERLAND BV

Noël Ellens FRUYTIER LAWYERS IN BUSINESS

Arjan Enneman *EXPATAX BV* 

Jan Hockx LEXENCE

Mick Hurks HÖCKER ADVOCATEN Niels Huurdeman

HOUTHOFF BURUMA

NEW ZEALAND

RSM NEW ZEALAND (AUCKLAND)

Mo Al Obaidi HESKETH HENRY LAWYERS

Michael Brosnahan MINISTRY OF BUSINESS, INNOVATION & EMPLOYMENT Daniel Brunt

NEW ZEALAND CUSTOMS SERVICE Paul Chambers

ANDERSON CREAGH

Philip Coombe PANALPINA WORLD TRANSPORT LLP

Robyn Cox MINISTRY OF BUSINESS, INNOVATION & EMPLOYMENT

George Culver PWC NEW ZEALAND

John Cuthbertson PWC NEW ZEALAND

Matthew Davie BELL GULLY Corey Dixon

PWC NEW ZEALAND

SIMPSON GRIERSON, MEMBER OF LEX MUNDI

Igor Drinkovic MINTER ELLISON RUDD WATTS Ashton Dunn

ASTECH ELECTRICAL LTD.

Jonathan Embling MINTER ELLISON RUDD WATTS Alexandra Flaus

WEBB HENDERSON

Michael Gartshore WEBB HENDERSON Ian Gault

BELL GULLY

Tony Gault PWC NEW ZEALAND

Syvaie Ghamry MINTER ELLISON RUDD WATTS

Lucy Harris SIMPSON GRIERSON, MEMBER OF LEX MUNDI

James Hawes SIMPSON GRIERSON, MEMBER OF LEX MUNDI

Matthew Kersey RUSSELL MCVEAGH

Jeffrey Lai ANDERSON CREAGH LAI LIMITED

Kate Lane MINTER ELLISON RUDD WATTS

Michael Langdon MINTER ELLISON RUDD WATTS

Alex MacDuff RUSSELL MCVEAGH

Annaliese McIntyre WEBB HENDERSON

Andrew Minturn QUALTECH INTERNATIONAL LTD.

Phillipa Muir SIMPSON GRIERSON, MEMBER OF LEX MUNDI Robert Muir LAND INFORMATION NEW ZEALAND

lan Page *BRANZ* Mihai Pascariu

MINTER ELLISON RUDD WATTS

Jose Paul AUCKLAND CITY COUNCIL

Marcus Playle RUSSELL MCVEAGH

Silvana Schenone MINTER ELLISON RUDD WATTS

Kelvin Sue SIMPSON GRIERSON, MEMBER OF LEX MUNDI Andrew Tetzlaff

SIMPSON GRIERSON, MEMBER OF LEX MUNDI lennifer Tunna

SIMPSON GRIERSON,

MEMBER OF LEX MUNDI

LOWNDES

Ben Upton

Simon Vannini

NICARAGUA

Guillermo Abella

Samantha Aquilar

ARIAS LAW

CETREX

KPMG

Carcamo

I AW/YFR

Bernardo Arauz

Alfredo Artiles

INTERMODAL | CMA CGM

Yara Valesia Alemán Sequeira

LATAMLEX NICARAGUA

**BAUTRANS & LOGISTICS** 

Maria Alejandra Aubert

Juan Ramon Aviles Molina

SUPERINTENDENCIA DE BANCOS

Henrik Bang EXPORTADORA ATLANTIC SA

Ana Carolina Baquero Urroz

Flavio Andrés Berríos Zepeda

EXPERTIS CASTILLO Y FIALLOS

Maricarmen Espinosa de

MOLINA & ASOCIADOS

Ana Gabriel Espinoza

Maria Antonieta Fiallos

EXPERTIS CASTILLO Y FIALLOS

MULTICONSULT & CIA LTDA

Minerva Adriana Bellorín

GARCÍA & BODÁN

Soledad Balladares

I ATIN ALLIANCE

Rodríguez PACHECO COTO

Blanca Buitrago

GARCÍA & BODÁN

Edmundo Castillo

Francisco Castro

PWC NICARAGUA

Brenda Darce

CENTRAL LAW

ARIAS I AW

CETREX

Molina

Humberto Argüello

Mike Whale

LOWNDES

Blessing Ajunwo

Ahmed Akanbi

Azeez Akande

ALLIANCE LAW FIRM

AKANBI & WIGWE LEGAL

JACKSON, ETTI & EDU

Manuel Akinshola

JACOBS & BIGAELS

Bukola Akinwonmi

Jesuloba Akinyele

Dafe Akpeneye

Temidayo Alade

Ezinne Alajemba

PRACTITIONERS

Tovosi Alasi

loke Aliu

PWC NIGERIA

Folake Alabi

OLANIWUN AJAYI LP

OLANIWUN AJAYI LP

OLANIWUN AJAYI LP

OLANIWUN AJAYI LP

AKANBI & WIGWE LEGAL

BÁNWO & IGHODALO

ALUKO & OYEBODE

CORPORATE AFFAIRS

CORPORATE AFFAIRS

Usman Aliyu Mahmud

NIGERIAN COMMUNICATIONS

Al-Amin Aliyu

COMMISSION

COMMISSION

COMMISSION

Jonathan Aluju

Chioma Amadi

**PRACTITIONERS** 

Kayode Amodu

IKEYI & ARIFAYAN

Oluseye Arowolo

Sola Arifayan

Jude Ashiedu

EDUJETAGE

Zion Athora

Israel Aye

Seth Azubuike

FY

DFI OÍTTF

OLANIWUN AJAYI LP

AKANBI & WIGWE LEGAL

J.B. MAJIYAGBE & CO.

Oluwapelumi Asiwaju

AND ADVOCATES

Ebunoluwa Awosika

Anthony Ayalogu

NIGERIAN CUSTOMS

STERLING PARTNERSHIP

PERCHSTONE & GRAEYS

G. ELIAS & CO. SOLICITORS

Tomilehin Babafemi

AKINWUNMI & BUSARI

LEGAL PRACTITIONERS

PERCHSTONE & GRAEYS

NIGERIAN EXPORT PROCESSING

AND ADVOCATES

Bisola Babington

ZONE AUTHORITY

Jerrv Bakut

Zainab Babalola

AJUMOGOBIA & OKEKE

G. ELIAS & CO. SOLÍCITORS

Maimunat Aliyu

Iwilade Akintayo KUSAMOTU & KUSAMOTU

Diana Fonseca ARIAS LAW

Terencio Garcia Montenegro GARCÍA & BODÁN

Maryeling Suyen Guevara Sequeira ARIAS LAW

Federico Gurdian GARCÍA & BODÁN

Eduardo Gutierrez PACHECO COTO

Denisse Gutiérrez Rayo GARCÍA & BODÁN

Gerardo Hernandez CONSORTIUM LEGAL

Rodrigo Ibarra Rodney ARIAS LAW

Eduardo Lacayo TRANSUNION

Brenda Ninoska Martínez Aragón CONSORTIUM LEGAL

Jose Ivan Mejia Miranda GARCÍA & BODÁN

Xiomara Mena CETREX

Fernando Midence Mantilla ALVARADO Y ASOCIADOS, MEMBER OF LEX MUNDI

Soraya Montoya Herrera

Jeanethe Morales Núñez SUPERINTENDENCIA DE BANCOS

Tania Muñoz *KPMG* 

Luis Murillo REX CARGO NICARAGUA SA

Ramón Ortega *PWC* 

Jose René Orúe Cruz CENTRO DE MEDIACION Y ARBITRAJE CMA

Silvio Guillermo Otero Quiroz GLOBALTRANS INTERNACIONAL

Ivania Paguaga ARIAS LAW

Antonio Palomares DISNORTE-DISSUR

Andrea Paniagua PWC DOMINICAN REPUBLIC

Wilder Pérez AIMAR GROUP

Rigoberto Pineda PINEDA GARCÍA & ASOCIADOS

Alonso Porras PACHECO COTO

Olga Renee Torres

Yader Oswaldo Reyes Membreno GRUPO VESTA

Erwin Rodriguez PWC NICARAGUA

Carlos Taboada Rodríguez CONSORTIUM LEGAL

Patricia Rodríguez MULTICONSULT & CIA LTDA

Alfonso José Sandino Granera CONSORTIUM LEGAL

Rodrigo Taboada CONSORTIUM LEGAL

Carlos Téllez GARCÍA & BODÁN Joe Henry Thompson ESTUDIO JURÍDICO ADUANERO Diógenes Velásquez V. PACHECO COTO

Gustavo Viales ASOCIACIÓN NICARAGÜENSE DE AGENTES NAVIERAS

Diana Zelaya GARCÍA & BODÁN Mario Zelaya DGUERRERO INGS. SA

# NIGER

BCEAO

CREDITINFO VOLO MINISTÈRE DE L'ENERGIE ET DU PETROLE

PROJET SÉCURITÉ DES INSTALLATIONS ELECTRIQUES INTÉRIEURES AU NIGER (SIEIN) VII I E DE NIAMEY

Abdallah Abdoulati BANQUE CENTRALE DES ETATS DE L'AFRIOUE DE L'OUEST

Cyprien Abdoulaye DIRECTION GÉNÉRALE

DES IMPÔTS Daouda Adamou OFFICE NOTARIAL AHD

> BU BA

Mohamadou Amadou Ali FIDUCIAIRE CONSEILS ET AUDIT CER

Issouf Baco SOCIÉTÉ NIGÉRIENNE DE TRANSIT (NITRA)

Issoufou Adamou

NIGELEC

Ibrahim Boubacar Arbi CABINET D'INGÉNIERIE CONSEIL (CIC-NIGER SARL)

Amadou Boukar CELLULE DE PARTENARIAT PUBLIC PRIVÉ

Mohamed Amadou Boukar ETUDE DE MAÎTRE MOHAMED AMADOU BOUKAR

Moustapha Boukari CABINET BOUKARI

Moussa Coulibaly CABINET D'AVOCATS SOUNA-COULIBALY

Moussa Dantia MAISON DE L'ENTREPRISE NIGER

Aïssatou Djibo ETUDE DE MAÎTRE DJIBO AÏSSATOU

Ali Djimba CAT LOGISTICS

Mai Moussa Ellhadji Basshir TRIBUNAL DE GRANDE INSTANCE HORS CLASSE DE NIAMEY

Boureïma Fodi CABINET D'AVOCATS SOUNA-COULIBALY

Abder Rhamane Halidou Abdoulaye CHAMBRE NATIONALE DES

NOTAIRES DU NIGER Souley Hammi Illiassou CABINET KOUAOVI

Ali Idrissa Sounna TOUTELEC NIGER SA

Seybou Issifi URBAMED CONSULT Habibou Kane Kadoure AGENCE PROJEDIS AFRIQUE Bernar-Oliver Kouaovi

CABINET KOUAOVI Fati Kountche-Adji CABINET FATI KOUNTCHE

Zeinabou Labo Maiga *MINISTÈRE DE LA JUSTICE* Lambert Lainé

Etude de Maître Achimi Riliwanou

Aly Mamadou Ousmane MINISTÈRE DU COMMERCE ET DE LA PROMOTION DU SECTEUR PRIVÉ Sabiou Mamane Naissa

TRIBUNAL DE COMMERCE DE NIAMEY

Mamane Sani Manane BUREAU D'ETUDES BALA & HIMO

Ali Moctar CHAMBRE DES NOTAIRES DU NIGER

Sadou Mounkaila *HASKÉ SOLAIRE* 

Yayé Mounkaïla CABINET D'AVOCATS MOUNKAILA-NIANDOU

Ibrahim Mounouni BUREAU D'ETUDES BALA & HIMO

Ali Hamidou Nafissatou CELLULE DE PARTENARIAT PUBLIC PRIVÉ

Linda Rakotonavalona JOHN W. FFOOKS & CO.

Achimi M. Riliwanou ETUDE DE MAÎTRE ACHIMI RII IWANOU

Idrissa Tchernaka SCPA LBTI & PARTNERS

Hamadou Yacouba ETUDE DE MAÎTRE DODO DAN GADO HAOUA

Wouro Yahia ETUDE D'AVOCATS MARC LE BIHAN & COLLABORATEURS

Ali Yeya DIRECTION GÉNÉRALE DES IMPÔTS

Tinni Younoussa BATE INTERNATIONAL

# NIGERIA

ASO VILLA DEMO DAY CREDIT REGISTRY SERVICES

(CREDIT BUREAU) PLC FEDERAL INLAND REVENUE SERVICE

LAGOS STATE GOVERNMENT NIGERIAN MARITIME

ADMINISTRATION & SAFETY AGENCY

Ijeoma Abalogu GBENGA BIOBAKU & CO.

Ismail Abdulaziz POINTBLANK ATTORNEYS

Stella Abdulkadir JACOBS & BIGAELS

Bala Abdullahi BANK OF AGRICULTURE

Fariha Abdullahi DIKKO AND MAHMOUD SOLICITORS AND ADVOCATES Mohammed K. Abdulsalam

Innocent Abidoye NNENNA EJEKAM ASSOCIATES

Lemea Abina STERLING PARTNERSHIP Olusevi Abiodun Akinwunmi

AKINWUNMI & BUSARI LEGAL PRACTITIONERS

Zainab Abolarin CRC CREDIT BUREAU LIMITED

Akinbiyi Abudu EY

Peter Adaji CORPORATE AFFAIRS COMMISSION

Bashir H. Adamu DESIGN PLUS

Olaleye Adebiyi

Joseph Adegbite

Kunle Adegbite

Bode Adegoke

Steve Adehi

CANAAN SOLICITORS

STEVE ADEHI AND CO.

Olufunke Adekova

& ARBITRATORS

Ademola Adesalu

Adebayo Adewale

BAWAG CHAMBERS

Agbolade Adevemi

BANWO & IGHODALO

Olamilekan Adeyemo

Mary Adeyi DIKKO AND MAHMOUD

ALLIANCE LAW FIRM

SOLICITORS AND ADVOCATES

BLOOMFIELD LAW PRACTICE

Daniel Agbor UDO UDOMA & BELO-OSAGIE

Tunii Adevemi

PWC NIGERIA

Albert Adu

Davo Adu

Akram Ahmed

Balarabe Ahmed

BHAGAVAN CLEARING

AGENCY NIGERIA LTD.

MAERSK LINE NIGERIA

STERLING PARTNERSHIP

Fatima Aigbomian

Michael Ajaegbo

Kunle Ajagbe

ALLIANCE LAW FIRM

Babatunde Ajibade

SPA AIIBADE & CO.

Odein Ajumogobia

AJUMOGOBIA & OKEKE

PERCHSTONE & GRAEYS

REGISTRY

Alawale Adebambo PERCHSTONE & GRAEYS Olufunmilayo Adebanjo FIRST BANK OF NIGERIA PLC

WTS ADEBIYI & ASSOCIATES

NIGERIAN PORTS AUTHORITY

BLOOMFIELD LAW PRACTICE

AELEX, LEGAL PRACTITIONERS

CRC CREDIT BUREAU LIMITED

UDO UDOMA & BELO-OSAGIE

Olasupo Musa Adedokun

NATIONAL COLLATERAL

Mohammed Bawa CENTRAL BANK OF NIGERIA

Risikat Bukola Bello MINISTRY OF PHYSICAL PLANNING AND URBAN DEVELOPMENT

Gilbert Benson-Oladeinbo G. ELIAS & CO. SOLICITORS AND ADVOCATES

Ibifubara Berenibara AELEX, LEGAL PRACTITIONERS & ARBITRATORS

Betty Biayeibo PUNUKA ATTORNEYS & SOLICITORS

Taofeek Bola Shittu IKEYI & ARIFAYAN

Cephas Caleb ALUKO & OYEBODE

Afolabi Caxton-Martins ADCAX NOMINEES LTD.

Mercy Chibuike-Iheama CENTRE FOR MANAGEMENT DEVELOPMENT (CMD)

Ukata Christian AFRIGLOBE SHIPPING LINES LTD.

Kyzito Dakyen CENTRAL BANK OF NIGERIA

Bisola Dere STERLING PARTNERSHIP

Obinna Dike ALLIANCE LAW FIRM

Damilola Durosimi-Etti OLANIWUN AJAYI LP

Colin Egemonye GOLDSMITHS SOLICITORS

Osaro Eghobamien S.A.N. PERCHSTONE & GRAEYS

Emmanuel Egwuagu OBLA & CO.

Nnenna Ejekam NNENNA EJEKAM ASSOCIATES

Tunde Ekundayo GIANT VIEWS PLUS

David Elesinmogun ELESINMOGUN & EGWUATU

Theophilus I. Emuwa *AELEX* 

Kenneth Erikume PWC NIGERIA

Idongesit Essien NIGERIAN EXPORT PROMOTION COUNCIL (NEPC)

Samuel Etuk 1ST ATTORNEYS

Samuel Etukakpan ENABLING BUSINESS ENVIRONMENT SECRETARIAT

Ekiomado Ewere-Isaiah JACKSON, ETTI & EDU

William Ezeagu NIGERIAN EXPORT PROMOTION COUNCIL (NEPC)

Nosike Ezebo IKEYI & ARIFAYAN

Anse Agu Ezetah CHIEF LAW AGU EZETAH & CO.

Kenechi Ezezika IKEYI & ARIFAYAN

Babatunde Fagbohunlu ALUKO & OYEBODE

Omowumi Fajemiroye OLANIWUN AJAYI LP Oluwabamise Fatoke PERCHSTONE & GRAEYS Yetunde Filani WTS ADEBIYI & ASSOCIATES

Augustine Fischer APM TERMINALS

Fatai Folarin DELOITTE

Tajudeen Funsho TAJUDEEN AO FUNSHO AND ASSOCIATE

Bolaji Gabari SPA AJIBADE & CO.

Peter Gai CORPORATE AFFAIRS

COMMISSION Hassana Gambo UNIVERSAL ARCHITECTS AND ENGINEERING CONSULTS

Lionel Garrick FORTELEGAL PARTNERS

Remi Gbajumo MAGISTRATE COURT (LAGOS) Akalonu Gertrude Uzochikwa CORPORATE AFFAIRS COMMISSION Sagir Gezawa

S. S. GEZAWA & CO.

Temitope Giwa OLANIWUN AJAYI LP

Osayaba Giwa-Osagie GIWA-OSAGIE & CO

Lateefat Hakeem-Bakare AJUMOGOBIA & OKEKE

Ibrahim Hashim ELECTROMECH PRIME UTILITY RESOURCES LTD.

Tokunbo Ibrahim PWC NIGERIA

Joseph Idiong ASSOCIATION OF NIGERIAN EXPORTERS

Maymunah Idris FEDERAL MINISTRY OF JUSTICE

Anjola Ige OLANIWUN AJAYI LP Chimezie Ihekweazu

CHIKWEM CHAMBERS

Chidinma Ihemedu ALLIANCE LAW FIRM

Oluwabukola Iji SPA AJIBADE & CO.

Emmanuel Ikeakonwu DELOITTE

Nduka Ikeyi *IKEYI & ARIFAYAN* Meshach Ikpe

ABUBAKAR D. SANI & CO. Funmi Ilamah

ENABLING BUSINESS ENVIRONMENT SECRETARIAT

Ifedolapo Ilesanmi KUSAMOTU & KUSAMOTU

Oyeniyi Immanuel STREAMSOWERS & KÖHN

Ifedayo Iroche PERCHSTONE & GRAEYS

Paul Kalejaiye KUSAMOTU & KUSAMOTU

Okorie Kalu PUNUKA ATTORNEYS & SOLICITORS Evarist Kameja MKONO & CO. ADVOCATES Jelilat Kareem CRC CREDIT BUREAU LIMITED Olatunde King

BANWO & IGHODALO Dolapo Kokuyi DETAIL COMMERCIAL SOLICITORS

Ayodele Kusamotu KUSAMOTU & KUSAMOTU

Folabi Kuti PERCHSTONE & GRAEYS

Alhassan L. Alhassan HOPE ATTORNEYS

Mobolaji Ladapo OLANIWUN AJAYI LP

Abubakar Ladi Dahiru CORPORATE AFFAIRS COMMISSION

Ishaya Livinus Etsu NIGERIAN ELECTRICITY REGULATORY COMMISSION (NERC)

Tahav lorse-Sheriffs

Obinna Maduako *OLANIWUN AJAYI LP* 

Abubakar Mahmoud DIKKO AND MAHMOUD SOLICITORS AND ADVOCATES

Muhammad Mainassara CENTRAL BANK OF NIGERIA

Abdu Maiwada Abubakar KANO MAGISTRATE COURT

Oghogho Makinde ALUKO & OYEBODE

Brenda Masangwa MKONO & CO. ADVOCATES

Kolawole Mayomi SPA AJIBADE & CO.

Felicia Mosuro ADCAX NOMINEES LTD.

Bashir Mudi KANO URBAN PLANNING AND DEVELOPMENT AUTHORITY (KNUPDA)

Oluwatoyin Nathaniel G. ELIAS & CO. SOLICITORS AND ADVOCATES

Ugochi Ndebbio *KPMG* 

Juliet Ndoh IMO STATE UNIVERSITY

Justine Nidiya CORPORATE AFFAIRS COMMISSION

Ifunanya Nwajagu FEDERAL MINISTRY OF JUSTICE

Obinna Nwankwo NATIONAL COLLATERAL REGISTRY

Ugochukwu Obi PERCHSTONE & GRAEYS

V. Uche Obi ALLIANCE LAW FIRM

Nnamdi Obinwa *KPMG* 

Chijioke Odo DELOITTE

Onyinye Odogwu PUNUKA ATTORNEYS & SOLICITORS Abutu Odu

OLAJIDE OYEWOLE LLP

E.A. Offiong NATIONAL COLLATERAL REGISTRY Bayo Omole

David Omoleye

MÁTRIX SOLICITORS

KANO DISTRIBUTION

Seun Omothosho

OLANIWUN AJAYI LP

AKINWUNMI & BUSARI

LEGAL PRACTITIONERS

Funke Onakoya

Adetola Onayemi

Gabriel Onojason

AND ADVOCATES

Aaron Onyebuchi

Amede Oputa

Nnamdi Oragwu

& SOLICITORS

PUNUKA ATTORNEYS

Benedict Oregbemhe

AELEX, LEGAL PRACTITIONERS

WHITESTONE WORLDWIDE LTD.

LAGOS STATE PHYSICAL PLANNING & DEVELOPMENT

Olufemi Ososanya HLB Z.O. OSOSANYA & CO.

HOMELUX CONSTRUCTION

FIRST & FIRST INTERNATIONAL

Ignatius Nwosu Owelle

& FOLIPMENT CO. I TD

Abraham Ovakhilome

Olajumoke Oyebode

Oluwatomiwa Oyedara

AKINWUNMI & BUSARI

LEGAL PRACTITIONERS

SPA AJIBADE & CO.

Gbenga Oregun

GMT LIMITED

Ola Orewale

& ARBITRATORS

Tunde Osasona

AUTHORITY

AGENCIES

PWC NIGERIA

Taiwo Oyedele

Abiodun Oyeledun

Bukola Oyeneyin

Olubukola Oyerinde

Ademola Oyewuni

TIGER SHIPPING

Samuel Oyeyipo

COUNCIL (NEPC)

Patrick Oyong

Samuel Pamah

Mahendra Pandev

DISTRIBUTION PLC

**EKO ELECTRICITY** 

COMPANY

PRACTITIONERS

PWC NIGERIÁ

DETAIL COMMERCIAL

AKANBI & WIGWE LEGAL

NIGERIAN EXPORT PROMOTION

FEDERAL MINISTRY OF JUSTICE

BENSON AND BROTHERS

PWC NIGERIA

SOLICITORS

Olufunmilayo Osifuye

STRACHAN PARTNERS

DE SPLENDOR SOLICITORS

Fred Onuobia

ALLIANCE LÁW FIRM

ELECTRICITY COMPANY

CRC CREDIT BUREAU LIMITED

Oluwatunmise Omotoyinbo

OFFICE OF THE VICE PRESIDENT

G. ELIAS & CO. SOLICITORS

Ugonna Ogbuagu IKEYI & ARIFAYAN

Nelson Ogbuanya NOCS CONSULTS

Godson Ogheneochuko UDO UDOMA & BELO-OSAGIE

Ozofu Ogiemudia UDO UDOMA & BELO-OSAGIE

Abimbola Ogunbanjo CHRIS OGUNBANJO & CO.

Makinde Ogunleye CORPORATE CASTLES LTD.

Yvonne Oaunoiki

IKEYI & ARIFAYAN

Gloria Ogwu

& SOLICITORS

Oladimeji Ojo

Cindy Oioabo

Mercy Oiukwu

Chinvere Okafor

AND ADVOCATES

Ikenna Okafor

Adebola Ogunsanya

OLANIWUN AJAYI LP

PUNUKA ATTORNEYS

ALUKO & OYEBODE

OLAŃIWUŃ AJAYI LP

CENTRAL BANK OF NIGERIA

G. ELIAS & CO. SOLICITORS

PERCHSTONE & GRAEYS

Ngo-Martins Okonmah

Chukwuma Okoroafor

ALUKO & OYEBODE

SOLOLA & AKPANA

OLANIWUN AJAYI LP

Oluwatosin Okunrinboye

AJUMOGOBIA & OKFKF

Stephen Ola Jagun

IAGUN ASSOCIATES

Eniola Oladunjoye

Moshood Olajide

PWC NIGERIA

BANWO & IGHÓDALO

Kola B. Olatunbosun

Funmilayo Olofintuyi

Adebayo Ologe

Olumide Ologe

Ajibola Olomola

Afolasade Olowe

Temi Olowu

Uma Olugo

1ST ATTORNEYS

Olufunke Olutoye

Peter Oluwafemi

Tolulope Omidiji

PWC NIGERIA

JUDE & PARTNERS

Emmanuel Omoju

WTS ADEBIYI & ASSOCIATES

ALUKO & OYEBODE

JACKSON, ETTI & EDU

UDO UDOMA & BELO-OSAGIE

COMMISSION

KPMG

ARCHITEXT ASSOCIATES

KUSAMOTU & KUSAMOTU

PERCHÍSTONE & GRAEYS

CORPORATE AFFAIRS

Chidubem Okove

Tunde Popoola CRC CREDIT BUREAU LIMITED

Sulayman Bolanle Raheem MINISTRY OF PHYSICAL PLANNING AND URBAN DEVELOPMENT

Nura Sagir Umar HIGH COURT OF JUSTICE - KANO

Kofo Salam-Alada CENTRAL BANK OF NIGERIA

Sheriff Salami CRC CREDIT BUREAU LIMITED

Simisola Salu PWC NIGERIA

Temitope Samagbeyi EY

Abubakar Sani ABUBAKAR D. SANI & CO.

Yewande Senbore OLANIWUN AJAYI LP

Eric Sesu PWC NIGERIA

Taofeek 'Bola Shittu IKEYI & ARIFAYAN

Christine Sijuwade UDO UDOMA & BELO-OSAGIE

Olusina Sipasi AELEX, LEGAL PRACTITIONERS & ARBITRATORS

Olugbenga Sodipo IKEYI & ARIFAYAN

Similoluwa Somuyiwa OLANIWUN AJAYI LP

Adeola Sunmola UDO UDOMA & BELO-OSAGIE

Femi Sunmonu FEMI SUNMONU & ASSOCIATES-QAIS CONRAD LAUREATE SOLICITORS & NOTARY PUBLIC

Rafiu Sunmonu DELMORE ENGINEERING AND CONSTRUCTION COMPANY LIMITED

Kolade T. Olawuni BABALAKIN & CO.

ljeoma Uche *KPMG* 

Kelechi Ugbeva BLACKWOOD AND STONE LP

Chinyerugo Ugoji AELEX

Ovie E. Ukiri AJUMOGOBIA & OKEKE

Aniekan Ukpanah UDO UDOMA & BELO-OSAGIE

Adamu M. Usman F.O. AKINRELE & CO.

Ebere Uzum UDO UDOMA & BELO-OSAGIE

Uzoamaka Wemambu STANBIC IBTC BANK LTD

Uchechukwu Wigwe AKANBI & WIGWE LEGAL PRACTITIONERS

Kamaluddeen Yahaya KAMALUDDEEN YAHAYA & CO. Samuel Yisa

KPMG

Naomi Zayumba MKONO & CO. ADVOCATES

# NORWAY

Norwegian Building Authority Leif Petter Madsen

**ADVOKATFIRMA** 

Christina Norland

Ole Kristian Olsby

ADVOKATEIRMA AS

Ståle Skutle Arneson

SIMONSEN VOGT WIIG

ADVOKATFIRMAET SELMER DA

ADVOKATFIRMAET SELMER DA

ADVOKATEIRMA RÆDER DA

Kaare Christian Tapper

WIKBORG, REIN & CO.

WIKBORG, REIN & CO.

THE BRONNOYSUND

MUSCAT ELECTRICITY

DISTRIBUTION COMPANY

MUSCAT MUNICIPALITY

MAZOON ELECTRICITY

Hussein Al Balushi

Dali Al Habboub

OMAN CABLES

JAMAI & CO.

INDUSTRY (SAOG)

SNR DENTON & CO.

Hamed Amur Al Hajri

Mohammed Al Khalili

Al Waleed Al Kiyumi

SNR DENTON & CO

SNR DENTON & CO

CENTRAL BANK OF OMAN (CBO)

Hamood Al Rawahi

LEGAL ADVOCACY &

CONSULTANCY (SALEGAL)

CONSULTANCY (SALEGAL)

SAHAR ASKALAN

Ahmed Al Salmi

Eman Al Shahry

SASLO - SAID ÁL

SASLO - SAID AL

Thamer Al Shahry

SASLO - SAID AL

SHAHRY & PARTNERS

SHAHRY & PARTNERS

Said bin Saad Al Shahry

SAHAR ASKALAN

LEGAL ADVOCACY &

Abdulredha Al Lawati

Habib Murad Ali Al Raisi

AL BUSAIDY MANSOOR

COMPANY

REGISTER CENTER

Ragnar Ulsund

Kai Sølve Urke

Oyvind Vagan

**OMAN** 

HAFSLUND

Fredrik Sparre-Enger

THE BRONNOYSUND

HOMBLE OLSBY

Einar Riddervold

**ADVOKATFIRMA** 

Iselin Stolpestad

**REGISTER CENTER** 

Svein Sulland

Liss Sunde

PWC NORWAY

WIKBORG, REIN & CO.

William Peter Nordan

SIMONSEN VOGT WIIG

ADVOKATFIRMAET SELMER DA

Nanette Arvesen ADVOKATFIRMAET THOMMESSEN AS

Jan L. Backer *WIKBORG, REIN & CO.* Eli Beck Nilsen

PWC NORWAY Stig Berge ADVOKATFIRMAET THOMMESSEN AS

Elin Bergman MENON ECONOMICS

John Ole Bjørnerud HAFSLUND

Ingrid Fladberg Brucker ADVOKATFIRMA SIMONSEN VOGT WIIG

Camilla Bull HOMBLE OLSBY

ADVOKATFIRMA AS Per Arne Dæhli ADVOKATFIRMAET SELMER DA

Tron Dalheim ARNTZEN DE BESCHE ADVOKATFIRMA AS

Lars Davidsen HAFSLUND

Lill Egeland ADVOKATFIRMA SIMONSEN VOGT WIIG

Knut Ekern PWC NORWAY

Turid Ellingsen STATENS KARTVERK

Marius Moursund Gisvold WIKBORG, REIN & CO.

Gjermund Grimsby MENON ECONOMICS

Leo A. Grünfeld MENON ECONOMICS

Jarand Gule YARA INTERNATIONAL ASA Erlend Haaskjold ARNTZEN DE BESCHE

ADVOKATFIRMA AS Johan Astrup Heber

WIKBORG, REIN & CO. Hilde Høksnes

ADVOKATFIRMAET SELMER DA Heidi Holmelin

ADVOKATFIRMAET SELMER DA Odd Hylland PWC NORWAY

Anette Istre ADVOKATFIRMA SIMONSEN VOGT WIIG

Andreas Jarbø ADVOKATFIRMAET SELMER DA

Kyrre Width Kielland *ADVOKATFIRMA RÆDER DA* Jarle Kjelingtveit

UNIL ÁS Eirin Kogstad ARNTZEN DE BESCHE

ADVOKATFIRMA AS Bente Langsrud ARNTZEN DE BESCHE

ADVOKATFIRMA AS Per Einar Lunde PWC NORWAY

SHAHRY & PARTNERS Wafa Al Shuaibi SASLO - SAID AL SHAHRY & PARTNERS Zuhaira Al Sulaimani CURTIS MALLET - PREVOST, COLT & MOSLE LLP

Haitham Omar Albalulah MOHAMMED IBRAHIM LAW FIRM

Najat Al-Ismaily SNR DENTON & CO. Ahmed Aljahweri M.O. HOUSING

Adil Alsobhi ALSOBHI CONSTRUCTION

Umaima Al-Wahaibi

SNR DENTON & CO. Ahmed Amor Al Esry

EY Sahar Askalan SAHAR ASKALAN LEGAL ADVOCACY & CONSUITANCY (SALEGAL)

Russell Aycock PWC OMAN

Azhar Azmi SAHAR ASKALAN LEGAL ADVOCACY & CONSULTANCY (SALEGAL)

Piyush Bhandari INTUIT MANAGEMENT CONSULTANCY

Priyanka Bhandari INTUIT MANAGEMENT

CONSULTANCY Sadaf Buchanan SNR DENTON & CO.

Francis D'Souza

Jamie Gibson TROWERS & HAMLINS

Justine Harding SNR DENTON & CO.

Davis Kallukaran HORWATH MAK GHAZALI LLC

Faiz Khan AL BUSAIDY MANSOOR JAMAL & CO.

Pushpa Malani PWC OMAN

Mansoor Jamal Malik AL BUSAIDY MANSOOR JAMAL & CO.

Fathia Mbarak TROWERS & HAMLINS Yashpal Mehta

Unmi Muraleedharan MUAMIR DESIGN & ENGG

CONSULTANCY LLC Ahmed Naveed Farooqui OMAN CABLES

INDUSTRY (SAOG) Raghavendra Pangala

SEMAC & PARTNERS LLC

Dhanalakshmi Pillai Perumal SNR DENTON & CO.

Johnson Rajan INTUIT MANAGEMENT CONSULTANCY

Mohammed Raza EY

Khalid Rhamtalah Al-Badwi RAJAB AL KATHIRI & ASSOCIATES LEGAL CONSULTANTS

Nick Simpson SNR DENTON & CO. Ahmed Subai SASLO - SAID AL SHAHRY & PARTNERS

ACKNOWLEDGMENTS

277

Roy Thomas OMAN CABLES INDUSTRY (SAOG)

Rajesh Vaidyanathan KHIMJI RAMDAS

Simon Ward CURTIS MALLET - PREVOST, COLT & MOSLE LLP

#### PAKISTAN

CARGO CORPORATION

FEDERAL BOARD OF REVENUE

MAERSK LINE NATIONAL ELECTRIC POWER REGULATORY AUTHORITY

Tahir Abbas MCC PORT QASIM

Zaheer Abbas Chughtai QAISER & ABBAS ATTORNEYS & CORPORATE COUNSELLORS

Mahmood Abdul Ghani

ABDULLAH & HUSSAIN

Farid Ud Din Ahmad

MAHMOOD ABDUL

GHANI & CO.

KPMG

Umer Abdullah

Khalil Ahmad

ADVOCATES

Rana Ahmad

Jawad Ahmed

Shabbir Ahmed

Shahid Ahmed

Waheed Ahmed

Jamil Ahmed Khan

**ERECTION ENGINEERS** 

AND CONTRACTORS

Maiid Ahmed Khan

AND CONTRACTORS

ERECTION ENGINEERS

NAVEENA EXPORTERS

TMT LAW SERVICES

Mehmood Alam

Sved Ahmed Ali

Tabassum Ali

Sved Ali Zafar

A.R. Asad

Abbas Ali

Akhtar Ali

ΕY

Muhammed Anas Ajmal

AKHTAR ALI ASSOCIATES

SURRIDGE & REECHENO

MANDVIWALLA & ZAFAR

DACO INTERNATIONAL

TRANSPORT PVT. LTD.

Jam Asif Mehmood

AHMED & OAZI

TMT LAW SERVICES

MCC PORT QASIM

KARIM CHAMBER

Nadeem Ahmad

ORR, DIGNAM & CO.

RANA IJAZ & PARTNERS

MUHAMMAD FAROOQ & CO.

CHARTERED ACCOUNTANTS

PROCON ENGINEERING PVT.

CORPORATION PVT I TD

LEGIS INN ATTORNEYS &

CORPORATE CONSULTANTS

LTD., PART OF MASTER MOTOR

Bushra Aslam SECURITIES AND EXCHANGE COMMISSION

Muhammad Awais EY

Jahanzeb Awan KHALID ANWER & CO.

Anum Azhar SAAD RASOOL LAW ASSOCIATES

Shaezer Azmat EY

Fawad Baluch KHALID ANWER & CO.

Hasan Hameed Bhatti LAHORE WASTE MANAGEMENT COMPANY

Akeel Bilgrami NAJMI BILGRAMI COLLABORATIVE PVT. LTD.

Huzaima Bukhari *HUZAIMA & IKRAM* 

Aitzaz Aslam Chaudhary SAAD RASOOL LAW ASSOCIATES

Waheed Chaudhary LEGIS INN ATTORNEYS & CORPORATE CONSULTANTS

Salman Chima CHIMA & IBRAHIM

Khurram Shehzad Chughtai JUS & REM

Faisal Daudpota KHALID DAUDPOTA & CO.

Junaid Daudpota KHALID DAUDPOTA & CO.

Diana Dsouza DATACHECK PVT. LTD.

Huma Ejaz Zaman MANDVIWALLA & ZAFAR

Ikram Fayaz QAMAR ABBAS & CO.

Kausar Fecto KAUSAR FECTO & CO. CHARTERED ACCOUNTANTS

Aman Ghanchi UNII EVER PAKISTAN LIMITED

Asma Ghayoor SINDH BUILDING CONTROL AUTHORITY

Irfan Mir Halepota LAW FIRM IRFAN M. HALEPOTA

Asma Hameed Khan SURRIDGE & BEECHENO

Ikramul Haq HUZAIMA & IKRAM

Salman Haq FY

Khalil Hashmi SYNTHETIC PRODUCTS ENTERPRISES LIMITED

Saim Hashmi AHMED & QAZI

Faiz-ul Hassan LAND ADMINISTRATION & REVENUE MANAGEMENT INFORMATION SYSTEM (LARMIS)

Mohammad Hassan Bakshi ASSOCIATION OF BUILDERS AND DEVELOPERS OF PAKISTAN (ABAD)

Khizer Hayat DANYAL AGENCIES Dilawar Hussain DS ENGINEERING SERVICES Shaukat Hussain

Syed Intisar Hussain AL HAJ FAW MOTORS (PVT.) LIMITED

Azhar Iqbal *QURESHI LAW ASSOCIATES* Hasan Irfan Khan

IRFAN & IRFAN Fiza Islam LEGIS INN ATTORNEYS &

CORPORATE CONSULTANTS

LEGIS INN ATTORNEYS & CORPORATE CONSULTANTS Ilvas Jabbar

ŚTATE BANK OF PAKISTAN Tariq Nasim Jan

DATACHECK PVT. LTD. Zafarullah Jan KARACHI INTERNATIONAL

CONTAINER TERMINAL Ismail Javed JAVED LIMAR ENTERPRISES

Rubina Javed

TEXPERTS INTERNATIONAL M. Javed Hassan TEXPERTS INTERNATIONAL

Babur Kabir MCC PORT QASIM

Minam Karim LMA EBRAHIM HOSAIN, BARRISTERS, ADVOCATES & CORPORATE LEGAL CONSULTANTS

Habib Kazi KHALID ANWER & CO.

Mayhar Kazi RIAA BARKER GILLETTE KARACHI

Aftab Ahmed Khan SURRIDGE & BEECHENO

Ahmad Shahzad Khan MARIUM ASSOCIATES

Ameer Khan INDUS MOTORS CO. LTD.

Arif Khan QAMAR ABBAS & CO.

Bilal Khan AL HAJ FAW MOTORS (PVT.) LIMITED

Hilal Khan AL HAJ FAW MOTORS (PVT.) LIMITED

Jahan Khan SHAHEEN LOGISTICS PVT. LTD. Shahzeb N. Khan

RIAA BARKER GILLETTE Shair Khan

MCC PORT QASIM Faiz Ullah Khan Niazi SAAD RASOOL LAW

ASSOCIATES Misbah Kokab

TMT LAW SERVICES Muhammad Saleem Kundi KUNDI SERVICES LTD.

Ali Abbas Lali SAAD RASOOL LAW ASSOCIATES

Irfan Majeed NAVFENA EXPORTERS Mohsin Malik BUILDERS ASSOCIATES PVT. LTD.

Nadeem Malik PROCON ENGINEERING PVT. LTD., PART OF MASTER MOTOR CORPORATION PVT. LTD.

Muhammad Mansoor UF LOGISTICS

Basharat Mehmood QURESHI LAW ASSOCIATES

Aitzaz Manzoor Memon RIAA BARKER GILLETTE KARACHI

Muhammad Mudassir ADVOCATE HIGH COURT

Syed Muhammad Ijaz HUZAIMA & IKRAM

Kashif Mukhtar NATIONAL INDUSTRIES

Anwar Kashif Mumtaz SAIDUDDUN & CO.

Faiza Muzaffar LEGIS INN ATTORNEYS & CORPORATE CONSULTANTS

Mohammad Nadeem PROCON ENGINEERING PVT. LTD., PART OF MASTER MOTOR CORPORATION PVT. LTD.

Muhammad Gohar Nawaz LAHORE WASTE MANAGEMENT COMPANY

Faryal Nazir LMA EBRAHIM HOSAIN, BARRISTERS, ADVOCATES & CORPORATE LEGAL CONSULTANTS

Omaimah Nazir Owais Patel

DATACHECK PVT. LTD.

Ahmad Pervez Mirza ARCHITECTS AFFILIATION

Faisal Perwaiz Umer PERWAIZ UMAR ENTERPRISES

Shahbakht Pirzada RIAA BARKER GILLETTE KARACHI

Khushbakht Qaiser QAISER & ABBAS ATTORNEYS & CORPORATE COUNSELLORS

Zarfishan Qaiser QAISER & ABBAS ATTORNEYS & CORPORATE COUNSELLORS

Naveed Qamar PROCON ENGINEERING PVT. LTD., PART OF MASTER MOTOR CORPORATION PVT. LTD.

Adnan Qureshi QURESHI LAW ASSOCIATES

Junaid Qureshi PAKISTAN INTERNATIONAL CONTAINER TERMINAL

Abdul Rahman OAMAR ABBAS & CO.

Nageen Rahman *KPMG* 

Zaki Rahman LMA EBRAHIM HOSAIN, BARRISTERS, ADVOCATES & CORPORATE LEGAL CONSULTANTS

Arslan Rana MCC PORT QASIM

Kashif Rasheed PAK SUZUKI MOTOR CO. LTD. Ghulam Rasool HAIDER SHAMSI & CO., CHARTERED ACCOUNTANTS Hana Yahyal

SAIDUDDÚN & CO.

Syed Zeeshan Ali

F١

PALAU

Jun Aclan

CTSI LOGISTICS

Kenneth Barden

Tito Cabunagan

CORPORATION

TRADING CO.

Anthony Frazier

Sterlina Gabriel

AND SURVEYS

BUREAU OF LAND

Wilbert Kamerang

PALAU SHIPPING

Mouias Kangichi

Carlos Mariano

Ramsey Ngiraibai

ZONING OFFICE

Techur Rengulbai

William L. Ridpath

V. Tikei Sbal

COMMISSION

Rhinehart Silas

CORPORATION

PANAMA

Alvaro Aquilar

Gabriel Aguilar

Khatiya Asvat

Fernando Aued

PWC PANAMA

TAX@PANAMA

APC BURÓ SA

ARIAS LAW

Johanna Castillo

ETESA

Aristides Anguizola

MORGAN & MORGAN

MORGAN & MORGAN

Sylcerius Tewalei

BUREAU OF LABOUR

LOMBARDI AGUILAR GROUP

IOMBARDI AGUILAR GROUP

Mercedes Araúz de Grimaldo

PATTON, MORENO & ASVAT

PATTON, MORENO & ASVAT

Francisco A. Barrios G.

Gustavo Adolfo Bernal

Klaus Bieberach Schriebl

Giovanna Cardellicchio

WILLIAM L. RIDPATH,

KOROR PLANNING AND

BUREAU OF PUBLIC WORKS

ATTORNEY-AT-LAW (AMCIT)

FINANCIAL INSTITUTIONS

BURFAU OF REVENUE

Ken Sugiyama PALAU PUBLIC UTILITY

CUSTOMS AND TAXATION

KOROR STATE GOVERNMENT

CARLOS MARIANO LAW FIRM

COMPANY, INC.

ATTORNEY-AT-LAW

PALAU PUBLIC UTILITY

Maria Cristina Castro

WESTERN CAROLINE

Muhammad Yousuf

HAIDER SHAMSI & CO.,

CHARTERED ACCOUNTANTS

Saad Rasool SAAD RASOOL LAW ASSOCIATES

Tayyab Raza TMT LAW SERVICES Abdur Razzaq

QAMAR ABBAS & CO. Khalid A. Rehman

SURRIDGE & BEECHENO Saad Saboor FY

Ahmed Saeed SAAD RASOOL LAW

ASSOCIATES Rana Sajjad RANA IJAZ & PARTNERS

Aftab Salahuddin

Jawad A. Sarwana ABRAHAM & SARWANA

Shakil Sarwar GHANDHARA NISSAN LTD.

Mohammad Ali Seena SURRIDGE & BEECHENO

Zulfiqar Shah LAND ADMINISTRATION & REVENUE MANAGEMENT INFORMATION SYSTEM (LARMIS)

Muhammad Shahid SYNTHETIC PRODUCTS ENTERPRISES LIMITED

Shabir Sharif

MASTRADE21

Adnan Sheikh

ASSOCIATES

ASSOCIATES

COMMISSION

Masood Siddiqui

Ameena Suhail

Haris Sved Raza

Ali Thaheem

Saud ul-Hassan

Farhan Ullah

ATTORNEY

Fiza Usama

FΥ

Muhammad Tahir

ASHAKOOR & BROS

TAXPERTS

Arshad Shehzad

Barrister Sherjeel

AKRAM SHEIKH LAW

AKRAM SHEIKH LAW

Muneeb Ahmed Shiekh

MANDVIWALLA & ZAFAR

SECURITIES AND EXCHANGE

QURESHI LAW ASSOCIATES

GERRY'S DNATA PVT. LTD.

STATE BANK OF PAKISTAN

Wagas Ahmed Tamimi

DELOITTE YOUSUF ADIL,

SURRIDGE & BEECHENO

LEGIS INN ATTORNEYS &

LMA EBRÁHIM HOSAIN,

& CORPORATE LEGAL CONSULTANTS

BARRISTERS, ADVOCATES

Chaudhary Usman

CORPORATE CONSULTANTS

CHARTERED ACCOUNTANTS

Muhammad Siddique

Luis Chalhoub ICAZA, GONZALEZ-RUIZ & ALEMAN

Julio César Contreras III AROSEMENA NORIEGA & CONTRERAS

Gonzalo Córdoba APC BURÓ SA

Juan Carlos Croston MANZANILLO INTERNATIONAL TERMINAL OPERATOR MIT

Eduardo De Alba ARIAS, FÁBREGA & FÁBREGA

Claudio De Castro ARIAS, FÁBREGA & FÁBREGA

Jorge G. Lombardi Dutari LOMBARDI AGUILAR GROUP

Marisol Ellis ICAZA, GONZALEZ-RUIZ & ALEMAN

Felipe Escalona GALINDO, ARIAS & LÓPEZ

Ricardo Eskildsen Morales ESKILDSEN & ESKILDSEN

María Cristina Fábrega ARIAS LAW

Juan Pablo Fabrega Polleri FABREGA, MOLINO & MULINO

L. Fernandes THE PANAMA MARITIME CHAMBER

Michael Fernandez CÁMARA PANAMEÑA DE LA CONSTRUCCIÓN (CAPAC)

Enna Ferrer ALFARO, FERRER & RAMÍREZ

Angie Guzmán MORGAN & MORGAN

Edgar Herrera GALINDO, ARIAS & LÓPEZ

Jorge L. Lara T. INGENIERÍA LARA SA

Cristina Lewis de la Guardia GALINDO, ARIAS & LÓPEZ

Esteban Lopez Moreno *KATZ Y LOPEZ* 

Ivette Elisa Martínez Saenz PATTON, MORENO & ASVAT

Olmedo Miranda Boyd AROSEMENA NORIEGA & CONTRERAS

David M. Mizrachi Fidanque MIZRACHI, DAVARRO & URIOLA

Erick Rogelio Muñoz SUCRE, ARIAS & REYES

Mayrolis Parnther ARIAS LAW

Hassim Patel PWC PANAMA

Sebastián Perez UNION FENOSA -EDEMET - EDECHI

Nayda Price PATTON, MORENO & ASVAT

Linda Quintero PINZON LOZANO & ASOCIADOS ARQUITECTOS

Anel Roach ALEMAN, CORDERO, GALINDO & LEE

Mario Rognoni AROSEMENA NORIEGA & CONTRERAS Nelson E. Sales ALFARO, FERRER & RAMÍREZ Daniel Sessa

GALINDO, ARIAS & LÓPEZ Yinnis Solís de Amaya UNION FENOSA -EDEMET - EDECHI

Hermes Tello ELECTROMECHANICAL CONSULTING GROUP

Ramón Varela MORGAN & MORGAN

Gabriela Vasquez GALINDO, ARIAS & LÓPEZ

Mario Vlieg ALEMAN, CORDERO, GALINDO & LEE

# PAPUA NEW GUINEA

Credit & Data Bureau Limited PWC Papua New Guinea

Rob Addis PENTAGON FREIGHT SERVICES (PNG) LTD.

Ian Clarke DENTONS

Paul Cullen

Rebecca Cullen DENTONS

> Gibson Geroro GERORO LAWYERS

Simon Guidecoq

Lea Henao STEAMSHIPS TRADING COMPANY LTD.

Clarence Hoot INVESTMENT PROMOTION AUTHORITY

Lauari Ikavape INVESTMENT PROMOTION AUTHORITY

Timothy Koris

Sarah Kuman

ALLENS Peter Lowing LEAHY LEWIN NUTLEY SULLIVAN

Doug Mageo PNG POWER LTD.

Stephen Massa DENTONS

Steve Patrick GADENS LAWYERS

Ray Paul PNG CUSTOMS SERVICE

Daroa Peter INVESTMENT PROMOTION AUTHORITY

Lou Pipi NCDC MUNICIPALITY Nancy Pogla

ALLENS LINKLATERS

Desmond Pokajam INVESTMENT PROMOTION AUTHORITY

Herjit Saini DENTONS

Renee Siaguru ALLENS Sinton Spence Mbe SINTON SPENCE CHARTERED ACCOUNTANTS

Lilian Sukot PNG POWER LTD.

Alex Tongayu INVESTMENT PROMOTION AUTHORITY

Sally Weatherstone DENTONS

Stuart Wilson LCS ELECTRICAL & MECHANICAL CONTRACTORS

Alicia Yen HEALY CONSULTANTS GROUP PLC

# PARAGUAY

Perla Alderete VOUGA ABOGADOS

Bruno Angulo PWC PARAGUAY Sandybelle Avalos

RUSSELL BEDFORD INTERNATIONAL

Enrique Benitez BDO AUDITORES CONSULTORES

Maximo Gustavo Benitez Gimenez SUPERINTENDENCIA

DE BANCOS - BCP

Alex Berkemeyer BERKEMEYER, ATTORNEYS & COUNSELORS

Hugo T. Berkemeyer BERKEMEYER, ATTORNEYS & COUNSELORS

Juan Ramírez Biedermann ESTUDIO JURÍDICO LIVIERES GUGGIARI

Carlos Cañete BDO AUDITORES CONSULTORES

Pedro Cuevas ADMINISTRACIÓN NACIONAL DE ELECTRICIDAD

Sergio Dejesus KEMPER – DEJESUS & PANGRAZIO ABOGADOS Y CONSULTORES

Natalia Enciso Benitez NOTARY PUBLIC

Maria Ines Galeano OLMEDO ABOGADOS

Néstor Gamarra SERVIMEX SACI

Liliana Maria Giménez de Castillo *DIRECCIÓN GENERAL DE* 

LOS REGISTROS PÚBLICOS Lourdes Gonzalez

DIRECCIÓN GENERAL DE LOS REGISTROS PÚBLICOS

Nadia Gorostiaga PWC PARAGUAY

Sigfrido Gross Brown ESTUDIO JURIDICO GROSS BROWN

Marcelo Gul Pavoni TMF GROUP

Carl Gwynn GWYNN & GWYNN -LEGAL COUNSELLORS

Norman Gwynn SUPREME COURT OF JUSTICE Manfred Heyn FERRERE ABOGADOS Christian Kemper KEMPER – DEJESUS & PANGRAZIO ABOGADOS Y CONSULTORES ACKNOWLEDGMENTS

Cesar Angulo

ADEX

MUÑIZ, RĂMÍREZ, PERÉZ-

Evelin Aragon Grados

Jimy Atunga Rios

TRANSPORTE SA

Guilhermo Auler

PAYET, REY, CAUVI,

Jose Luis Ayllon Carreño CÁMARA PERUANA DE

Guillermo Bracamonte

RANSA COMERCIAL SA

ESTUDIO MUÑIZ, RAMIREZ,

GALLO BARRIOS PICKMANN

TAIMAN & OLAYA ABOGADOS

PEREZ-TAIMAN & OLAYA

MUÑIZ, RAMÍREZ, PERÉZ-

Alvaro Chuquipiondo

BARRIOS & FUENTES

Sandra Copacondori

BARRIOS & FUENTES

MEMBER OF RUSSELL

Ricardo de la Piedra

ESTUDIO OLAECHEA,

PAYET, REY, CAUVI,

Hugo Espinoza Rivera

ESTUDIO LLONA &

Napoleón Fernández

PÉREZ ABOGADOS

MEMBER OF LEX MUNDI

Carlos Roberto Drago Llanos

María del Pilar Falcón Castro

Fiama Fernandez Saldamando

Luis Enrique Narro Forno

GALLO BARRIOS PICKMANN

GALLO BARRIOS PICKMANN

Aleiandra Giufra Chavez

BUSTAMANTE ABOGADOS

BUSTAMANTE ABOGADOS

RUSSELL BEDFORD PERL' -

BEDFORD INTERNATIONAL

ABOGADOS

ABOGADOS

Jose Dedios

Alex Espinoza

PWC PERU

SUŇARP

SUNARP

CONUDFI

Luis Fuentes

ABOGADOS

Julio Gallo

Lorena Galvez

ESTUDIO LLONA &

**BARRIOS & FUENTES** 

Diego Gomez

ABOGADOS

BARRIOS & FUENTES

SUNAT

SUNAT

Tomas Cosco

Wilfredo Caceres

Renzo Camaiora

Fernando Castro

Stephany Giovanna Bravo de

MIRANDA & AMADO

PÉREZ ABOGADOS

Arelis Avila Tagle

I A CONSTRUCCIÓN

Brian Avalos

CONUDE

Rueda Arce

M.A.V. LOGISTICA Y

ALLER Y PINTO AROGADOS

TAIMAN & OLAYA ABOGADOS

279

Gabriel Lamas ONIX SACI CONSULTING + ENGINEERING

Pablo Livieres Guggiari ESTUDIO JURÍDICO LIVIERES GUGGIARI

Nestor Loizaga FERRERE ABOGADOS

Augusto Mengual MIATERRA

Oscar A. Mersan Galli MERSÁN ABOGADOS

María Esmeralda Moreno Rodríguez Alcalá MORENO RUFFINELLI & ASOCIADOS

Monica Núñez BERKEMEYER, ATTORNEYS & COUNSELORS

Anibal Pangrazio KEMPER – DEJESUS & PANGRAZIO ABOGADOS Y CONSULTORES

BERKEMEYER, ATTORNEYS

María Antonia Ramírez de

GWYNN & GWYNN -

LEGAL COUNSELLORS

KEMPER – DEJESUS & PANGRAZIO ABOGADOS

Veronica Recalde

Y CONSULTORES

Rafael Salomoni

Cecilia Sánchez

Carlos Torres

& COUNSELORS

Emmanuel Trulls

Andres Vera

David Vera

Walter Vera

Carlos Vouga

PFRU

& ASESORES

GARCÍA SRL

FERRERE AROGADOS

VOUGA ABOGADOS

VOUGA ABOGADOS

VOUGA ABOGADOS

VOUGA ABOGADOS

Rodolfo Vouga Muller

VOUGA ABOGADOS

AGUIRRE ABOGADOS

Guillermo Acuña Roeder

RUBIO LEGUÍA NORMAND

ESTUDIO LUIS ECHECOPAR

Marco Antonio Alarcón Piana

WHITE & CASE SC

GRUPO IBD

VOUGA AROGADOS

ESCRIBANA PÚBLICA

Mauricio Salgueiro

VOUGA ABOGADOS

SALOMONI & ASOCIADOS

Angela Schaerer de Sosa

Maria Gloria Triguis Gonzalez

BERKEMEYER, ATTORNEYS

Rocío Penavo

& ASOCIADOS

Yolanda Pereira

& COUNSELORS

Gwynn

MORENO RUFFINELLI

Rafael Gonzales BARRIOS & FUENTES AROGADOS

Gerardo Guzman DELMAR UGARTE ABOGADOS

Carlos Hernández Ladera RANSA COMERCIAL SA

Jose Antonio Honda ESTUDIO OLAECHEA, MEMBER OF LEX MUNDI

Diego Huertas del Pino BARRIOS & FUENTES AROGADOS

Felipe Eduardo Iannacone Silva SUNAT

César Ballón Izquierdo RANSA COMERCIAL SA

Sacha Larrea SCOTIABANK PFRU

Alexandra Lemke BARRIOS & FUENTES AROGADOS

Gonzalo Leo **BARRIOS & FLIENTES** AROGADOS

Juan Carlos Leon Siles ADFX

German Lora PAYET, REY, CAUVI, PÉREZ ABOGADOS

Rafael Lulli Mever REBAZA, ALCÁZAR & DE LAS CASAS ABOGADOS FINANCIEROS

Cesar Luna Victoria RUBIO LEGUÍA NORMAND

Milagros Maravi Sumar RUBIO LEGUÍA NORMAND

Orlando Marchesi PWC PFRU

Carlos Martínez Ebell RUBIO LEGUÍA NORMAND

Jesús Matos ESTUDIO OLAECHEA, MEMBER OF LEX MUNDI

Gino Menchola PWC PERU

Jorge Miranda RUBIO LEGUÍA NORMAND Diego Muñiz

ESTUDIO OLAECHEA, MEMBER OF LEX MUNDI

Juan Carlos Novoa SOCIEDAD NACIONAL DE MINERÍA, PETRÓLEO Y ENERGÍA

Lilian Oliver SUNARP

Alexandra Orbezo REBAZA, ALCÁZAR & DE LAS CASAS ABOGADOS FINANCIEROS

Luis Orreao DELMAR UGARTE ABOGADOS

Ariel Orrego-Villacorta BARRIOS & FUENTES ABOGADOS

Cristina Oviedo PAYET, REY, CAUVI, PÉREZ ABOGADOS

David Pacheco ESTUDIO OLAECHEA, MEMBER OF LEX MUNDI

Nélida Palacios SUNARP

Roxana Antonieta Pantigozo Delgado SUNAT

Edmundo Paredes SUPERINTENDENCY OF BANKING, INSURANCE AND PRIVATE PENSION FUND ADMINISTRATOR

Lucianna Polar ESTUDIO OLAECHEA, MEMBER OF LEX MUNDI Angélica Portillo Flores

SUNARP Juan Manuel Prado

Bustamante ESTUDIO LLONA & BUSTAMANTE ABOGADOS

Maribel Príncipe Hidalgo RUBIO I EGUÍA NORMAND

María José Puertas GALLO BARRIOS PICKMANN Cesar Puntriano

PWC PERU Manuel Quindimil CÁMARA DE COMERCIO AMERICANA DEL PERÚ

Bruno Marchese Quintana RUBIO LEGUÍA NORMAND

Fernando M. Ramos **BARRIOS & FUENTES** ABOGADOS

Alonso Rey Bustamante PAYET, REY, CAUVI, PÉREZ ABOGADOS

José Miguel Reyes BARRIOS & FUENTES ABOGADOS

Andrea Rieckhof GALLO BARRIOS PICKMANN Andres Rieckhof REBAZA, ALCÁZAR & DE

LAS CASAS ABOGADOS FINANCIEROS Anggie Rivera

**BARRIOS & FUENTES** ABOGADOS

Juan Manuel Robles RUBIO LEGUÍA NORMAND

Erick Rojas CÁMARA PERUANA DE LA CONSTRUCCIÓN

Martin Ruggiero PAYET, REY, CAUVI, PÉREZ ABOGADOS

Felix Arturo Ruiz Sanchez RUBIO I EGUÍA NORMAND RUBIO LEGUÍA NORMAND

Carolina Sáenz

Carolina Salcedo ESTUDIO MUÑIZ, RAMIREZ, PEREZ-TAIMAN & OLAYA

Raúl Sanchez BARRIOS & FUENTES ABOGADOS

Raul Sanchez Sabogal ADFX

Pablo Santos CONUDFI

Pablo Santos Curo ADEX

Victor Scarsi I UZ DEL SUR Martin Serkovic ESTUDIO OI AFCHFA

MEMBER OF LEX MUNDI

Hugo Silva RODRIGO, ELÍAS, MEDRANO ABOGADOS

Ricardo P. Silva ESTUDIO MUÑIZ, RAMIREZ, PEREZ-TAIMAN & OLAYA

Carla Sinchi PAYET, REY, CAUVI, PÉREZ ABOGADOS

Enrique Sebastián Soto Ruiz CONGRESO DE LA REPUBLICA lose Steck

NPG AROGADOS

Edmundo Taboada BARRIOS & FUENTES ABOGADOS

Carlos Tania NPG ABOGADOS

Claudia Tejada BARRIOS & FUENTES ABOGADOS

Xenia Tello ESTUDIO OLAECHEA, MEMBER OF LEX MUNDI

Ricardo Arturo Toma Oyama SUNAT

Arturo Tuesta PWC PERU

Manuel A. Ugarte DELMAR UGARTE ABOGADOS

lean A. Unda Valverde SOCIEDAD NACIONAL DE MINERÍA, PETRÓLEO Y ENERGÍA

Jack Vainstein VAINSTEIN & INGENIEROS SA

Erick Valderrama RUSSELL BEDFORD PERÚ MEMBER OF RUSSELL REDEORD INTERNATIONAL

Yelitza Valdivia MIRANDA & AMADO

Mitchell Alex Valdiviezo Del Carpio RUBIO I EGUÍA NORMAND

Manuel Villa-García ESTUDIO OLAECHEA, MEMBER OF LEX MUNDI

Rafael Villaran ESTUDIO LUIS ECHECOPAR GARCÍA SRL

Agustín Yrigoven GARCÍA SAYÁN ABOGADOS

Sabino Zaconeta Torres ASOCIACIÓN PERUANA DE AGENTES MARÍTIMOS

# PHILIPPINES

CREDIT INFORMATION CORPORATION

DEPARTMENT OF ENERGY Go Abigail

SIGUION REYNA MONTECILLO & ONGSIAKO

Juan Paolo Agbayani MARTINEZ VERGARA GONZALEZ & SERRANO

Ma. Carmen Agcaoili-Orena AGCAOILI & ASSOCIATES

Shirley Alinea MARTINEZ VERGARA GONZALEZ & SERRANO Charina Amanda B. Javier

SKALA ARCHITECTS Henry D Antonio

KPMG R G MANABAT & CO

Rosario Carmela Asutria SEC

Hector De Leon, Jr.

& GATMAITAN

SHAREHOLDERS

Anthony Dee

& GATMAITAN

& ONGSIAKO

FAST LINK

Evelyn Dela Cerna

ISLA LIPANA & CO.

Jenny Jean Domino

IN-LINE FORWARDER

& DY LAW OFFICES

GOLEZ LAW OFFICE

VILLANUEVA GABIONZA

PAREDES GARCIA AND

Colonel Jesus Fernandez

QUISUMBING TORRES, MEMBER FIRM OF BAKER &

MCKENZIE INTERNATIONAL

LOCAL GOVERNMENT

OF OLIFZON CITY

Florida Fomaneg ISLA LIPANA & CO.

Catherine Franco

Arnelito Garcia

CONSTRUCTION INC.

Geraldine S. Garcia

Vicente Gerochi IV

Ma. Cecilia Gironella

GIRONELLA LAW OFFICE

Carlo Miguel Romeo S. Go

SYCIP SALAZAR HERNANDEZ

George Matthew Habacon SYCIP SALAZAR HERNANDEZ

ANGARA ABELLO CONCEPCION

& GATMAITAN

& GATMAITAN

& GATMAITAN

Judy Hao

Manuel Z. Gonzalez

MARTINEZ VERGARA

GONZALEZ & SERRANO

REGALA & CRUZ LAW

OFFICES (ACCRALAW)

Jose Emmanuel Hernandez

ANGARA ABELLO CONCEPCION

Benito Jose L. de los Santos

DE GUZMAN SAN DIEGO

MEIIA & HERNANDEZ

REGALA & CRUZ LAW

OFFICES (ACCRALAW)

Charmane Kanahashi

PAREDES GARCIA AND

Justin Vincent La Chica

BUENAVENTURA, SAYOC

ROMULO, MABANTA

& DE LOS ANGELES, MEMBER OF LEX MUNDI

GOLEZ LAW OFFICE

Tadeo F. Hilado

ABS LAW FIRM

FOLLOSCO MORALLOS

SYCIP SALAZAR HERNANDEZ

AB GARCIA

& HFRCF

& GATMAITAN

Rolando Ducut

Alexander Dy

Karla Eunice

Aimee Rose dela Cruz

SYCIP SALAZAR HERNANDEZ

ASSOCIATION OF THE

Corazon Del Castillo

PHILIPPINES (SHAREPHIL)

SYCIP SALAZAR HERNANDEZ

SIGUION REYNA MONTECILLO

SYCIP SALAZAR HERNANDEZ

Ann Sherrol De los Santos

Francis Avellana BAP CREDIT BUREAU, INC. Alex B. Runes

MERALCO Manuel Batallones

BAP CREDIT BUREAU, INC. Merope Bautista

TRADECON TRADING & CONSTRUCTION

Vera Marie Bautista SYCIP SALAZAR HERNANDEZ & GATMAITAN

Rosario Cherry Bernaldo SHAREHOLDERS ASSOCIATION OF THE PHILIPPINES (SHAREPHIL)

Ronald Bernas QUISUMBING TORRES, MEMBER FIRM OF BAKER & MCKENZIE INTERNATIONAL

Irene Joy Besido Garcia KAPUNAN GARCIA & CASTILLO LAW OFFICES

Kristine Bongcaron MARTINEZ VERGARA GONZALEZ & SERRANO

Pearl Grace Cabali PUYAT JACINTO SANTOS LAW OFFICE

Juan Arturo Iluminado Cagampang de Castro DE CASTRO & CAGAMPANG-DE CASTRO LAW FIRM

ORTEGA, BACORRO, ODULIO,

Justina Callangan SEC Renato Calma

CALMA & CARBONELL

Mia Carmela Imperial

QUISUMBING TORRES,

MEMBER FIRM OF BAKER &

SYCIP SALAZAR HERNANDEZ

SYCIP SALAZAR HERNANDEZ

BUREAU OF IMPORT SERVICES

KPMG R G MANABAT & CO

QUISUMBING TORRES, MEMBER FIRM OF BAKER &

MCKENZIE INTERNATIONAL

SYCIP SAI AZAR HERNANDEZ

Thomas John Thaddeus de

AGCAOILI & ASSOCIATES

Fmerico O, de Guzman

REGALA & CRUZ LAW

OFFICES (ACCRALAW)

ANGARA ABELLO CONCEPCION

Jon Edmarc R. Castillo

MCKENZIE INTERNATIONAL

Roselle Caraiq

ISLA LIPANA & CO.

Domingo Castillo

& GATMAITAN

& GATMAITAN

Luis M. Catibayan

Ria Danielle Ching

Kenneth L. Chua

Juan Paolo F. Colet

Karl Raymond Cruz

Toni Angeli Coo

& GATMAITAN

Castro

Robert Dalaodao

IN-LINE FORWARDER

Carina Laforteza SYCIP SALAZAR HERNANDEZ & GATMAITAN

Fredieric Landicho NAVARRO AMPER & CO.

Hiyasmin Lapitan SÝCIP SALAŻAR HERNANDEZ & GATMAITAN

Everlene Lee ANGARA ABELLO CONCEPCION REGALA & CRUZ LAW OFFICES (ACCRALAW)

Jennifer I ee QUASHA ANCHETA PENA & NOLASCO

Jeva Lee AB GARCIA CONSTRUCTION INC.

Ana Liezl Pelayo IN-LINE FORWARDER

Joyce Liza Chan QUISUMBING TORRES, MEMBER FIRM OF BAKER & MCKENZIE INTERNATIONAL

Roane Alfredo Lopez ORTEGA. BACORRO. ODULIO. CALMA & CARBONELL

Herbert M. Bautista LOCAL GOVERNMENT OF QUEZON CITY

Mel A Macaraig CASTILLO LAMAN TAN PANTALEON & SAN JOSE

Sam Angelo Maducdoc KPMG R.G. MANABAT & CO.

Marlon G. Mariano LOCAL GOVERNMENT OF QUEZON CITY

Hector A. Martinez PLATON, MARTINEZ FLORES SAN PEDRO & LEAÑO

Michael Mejia DE GUZMAN SAN DIEGO MEJIA & HERNANDEZ

Enriquito J. Mendoza ROMULO, MABANTA, BUENAVENTURA SAYOC & DE LOS ANGELES, MEMBER OF LEX MUNDI

Maria Teresa Mercado-Ferrer SYCIP SALAZAR HERNANDEZ & GATMAITAN Marianne Miguel

SYCIP SALAZAR HERNANDEZ & GATMAITAN

Jesusito G. Morallos FOLLOSCO MORALLOS & HERCE

Gregorio S. Navarro NAVARRO AMPER & CO.

Perpetua Calliope Ngo MARTINEZ VERGARA GONZALEZ & SERRANO

Krisanto Karlo Nicolas NICOLAS & DF VEGA LAW OFFICES

Harold Ocampo ISLA LIPANA & CO.

Jude Ocampo OCAMPO & SURAIVO LAW OFFICES

Karen Ocampo OCAMPO & SURALVO LAW OFFICES

Gwyneth Ong MARTINEZ VERGARA GONZALEZ & SERRANO Mariah-Rose Rafaela Ong KPMG R.G. MANABAT & CO. Maria Christina Ortua

Erdan Suero

LAW OFFICES

Shennan Sy

KALAW SY VIDA

Fidel T. Valeros

LAW OFFICE

COMMISSION

SELVA & CAMPOS

PUYAT JACINTO SANTOS

Gloria Victoria Y. Taruc

ENERGY REGULATORY

Carlos Martin Tayag

ROMULO. MABANTA

& DE LOS ANGELES,

Amando Tetangco Jr.

Jolina Pauline Tuazon

Roland Glenn Tuazon

ROMULO, MABANTA,

& DE LOS ANGELES,

& DY LAW OFFICES

Gil Roberto Zerrudo

QUISUMBING TORRES,

MEMBER FIRM OF BAKER &

MCKENZIE INTERNATIONAL

ENERGY REGULATORY OFFICE

Virginia B. Viray

LAW OFFICE

POI AND

NAPRAWA KABIT

ENERGETYCZNYCH

ANDRZEJ ROGOWSKI

BLIENAVENTURA SAYOC

MEMBER OF LEX MUNDI

Martin Victorino Cusi

VILLANUEVA GABIONZA

PUYAT JACINTO SANTOS

I AW OFFICE

PUYAT JACINTO SANTOS

BUENAVENTURA, SAYOC

MEMBER OF LEX MUNDI

BANGKO SENTRAL NG PILIPINAS

Cristina Suralvo

OCAMPO & SURALVO

SYCIP SALAZAR HERNANDEZ & GATMAITAN Ma. Milagros Padernal

UY SINGSON ABELLA & CO. Sheila Mae Panares SEC

Benedicto Panigbatan SYCIP SALAZAR HERNANDEZ & GATMAITAN

Gil Christopher Paredes KPMG R.G. MANABAT & CO.

Hilario Paredes PAREDES GARCIA & GOLEZ LAW OFFICE Ma. Patricia Paz

SYCIP SALAZAR HERNANDEZ & GATMAITAN

Maria Pilar Pilares-Gutierrez CASTILIO LAMAN TAN PANTALEON & SAN JOSE

Maybellyn Pinpin-Malayo ISLA LIPANA & CO.

Hailin Quintos SYCIP SALAZAR HERNANDEZ & GATMAITAN

Revelino Rabaia ISLA LIPANA & CO.

Janice Kae Ramirez QUASHA ANCHETA PENA & NOLASCO

Frederika Rentoy LOCAL GOVERNMENT OF QUEZON CITY

OF QUEZON CITY

Ricardo J. Romulo

ROMULO, MABANTA,

& DE LOS ANGELES,

Renz Jeffrey A. Ruiz

& GATMAITAN

Neptali Salvanera

REGALA & CRUZ LAW

OFFICES (ACCRALAW)

DE GUZMAN SAÑ DIEGO

Rodolfo San Diego

MEJIA & HERNANDEZ

ASSOCIATION OF THE

Felice Suzanne Soria

REGALA & CRUZ LAW

OFFICES (ACCRALAW)

Manilyn Rose Sotelo

ISLA LIPANA & CO.

PHILIPPINES (SHAREPHIL)

SISON CORILLO PARONE & CO.

ANGARA ABELLO CONCEPCION

Jennilyn Sio

Neil Sison

SHAREHOLDERS

BUENAVENTURA, SAYOC

MEMBER OF LEX MUNDI

Patrick Henry D. Salazar OUISUMBING TORRES.

MEMBER FIRM OF BAKER &

MCKENZIE INTERNATIONAL

ANGARA ABELLO CONCEPCION

SYCIP SALÁZAR HERNANDEZ

Elaine Patricia S. Reyes-Rodolfo ANGARA ABELLO CONCEPCION REGALA & CRUZ LAW OFFICES (ACCRALAW)

Leandro Ben Robediso KPMG R.G. MANABAT & CO. Pedro P. Rodriguez

Wojciech Andrzejewski LOCAL GOVERNMENT KANCELARIA PRÁWNA PISZCZ NOREK I WSPÓLNICY SP.K.

> Marcin Bącal CHAJEC, DON-SIEMION & ZYTO LEGAL ADVISORS Tomasz Baranczyk

PWC POLAND

Michał Barłowski WARDYŃSKI & PARTNERS

Justvna Bartnik MORAWSKI & PARTNERS LAW FIRM

Woiciech Bieganski DLA PIPER WIATER SP.K.

Paulina Blukacz MINISTRY OF FINANCE

Joanna Bugajska JAMP

Rafał Burda DLA PIPER WIATER SP.K.

Kinga Cekiera BREVELLS CEKIERA OLEKSIEWICZ SP.K.

Olga Chodorowska KAMIŃSKI & PARTNERS KANCELARIA PRAWNICZA SP.K.

Małgorzata Chruściak CMS CAMERON MCKENNA

Łukasz Chruściel RACZKOWSKI PARUCH LAW FIRM IUS LABORIS POLAND GLOBAL HR LAWYERS

Karolina Czapska RACZKOWSKI PARUCH LAW FIRM IUS LABORIS POLAND GLOBAL HR LAWYERS

Katarzyna Czwartosz WHITE & CASE M. STUDNIAREK I WSPÓLNICY - KANCELARIA PRAWNA SP.K.

Michał Dąbrowski MINISTRY OF JUSTICE

Aleksandra Danielewicz DLA PIPER WIATER SP.K.

Andrzei Dmowski RUSSELL BEDFORD POLAND SP. Z O.O. - MEMBER OF RUSSELL BEDFORD INTERNATIONAL

Ewa Don-Siemion CHAJEC, DON-SIEMION & ZYTO LEGAL ADVISORS

Bartosz Draniewicz KANCELARIA PRAWA GOSPODARCZEGO I EKOLOGICZNEGO DR BARTOSZ DRANIEWICZ

Edvta Dubikowska SQUIRE PATTON BOGGS

Patryk Filipiak FILIPIAKBABICZ LEGAL, ZIMMERMAN FILIPIAK RESTRUKTURYZACJA SA

Maciei Geromin ALLERHAND INSTITUTE

Michał Gliński WARDYŃSKI & PARTNERS

Magdalena Gmur DI A PIPER WIATER SP K

Rafał Godlewski WARDYŃSKI & PARTNERS

Bartosz Groele ALLERHAND INSTITUTE

Andrzej Grześkiewicz GRIDNÉT

Marcin Hołówka KANCELARIA ADWOKATA MARCINA HOŁÓWKI

Łukasz Iwański ENERGOMIX

Michal Jadwisiak WHITE & CASE M. STUDNIAREK I WSPÓLNICY - KANCELARIA PRAWNA SP.K.

Jakub Jedrzejak WKB WIFRCIŃSKI KWIECIŃSKI, BAEHR SP.K.

Magdalena Kalińska WKR WIFRCIŃSKI KWIECIŃSKI, BAEHR SP.K.

Mateusz Kaliński KANCELARIA PRAWA RESTRUKTURYZACYJNEGO I UPADLOSCIOWEGO TATARA I WSPOLPRACOWNICY

Karolina Kalucka DLA PIPER WIATER SP.K.

Aleksandra Kaminska DENTONS

Tomasz Kański SOŁTYSIŃSKI KAWECKI & SZLEZAK

Iwona Karasek-Wojciechowicz JAGIELLONIAN UNIVERSITY

Zbigniew Korba DELOITTE DORADZTWO PODATKOWE SP. Z O.O.

Jacek Korzeniewski BAKER & MCKENZIE

Aleksandra Kozlowska DLA PIPER WIATER SP.K.

ACKNOWLEDGMENTS

281

Adam Królik KANCELARIA PRAWA RESTRUKTURYZACYJNEGO I I IPADI OSCIOWEGO TATARA I WSPOLPRACOWNICY

Iga Kwasny MOORE STEPHENS CENTRAL AUDIT SP. Z O.O.

Ewa Łachowska-Brol WIERZBOWSKI EVERSHEDS SUTHERLAND SP.K., MEMBER OF EVERSHEDS SUTHERLAND (FUROPF) LIMITED

Wojciech Langowski MILLER CANFIELD

Katarzyna Lawinska BAKER & MCKENZIE

Agnieszka Lehwark DLA PIPER WIATER SP.K.

Monika Leszko DLA PIPER WIATER SP.K. Konrad Piotr Lewandowski

MAURICE WARD & CO. SP. Z.O.O.

Agnieszka Lisiecka WARDYŃSKI & PARTNERS

Tomasz Listwan MOORE STEPHENS CENTRAL AUDIT SP. Z O.O.

Paweł Ludwiniak FITECH

Konrad Marciniuk MILLER CANFIELD

Adam Marszałek DLA PIPER WIATER SP.K.

Pawel Meus GIDE LOYRFTTF NOLIFI POLAND WARSAW

Tomasz Michalik MDDP MICHALIK DŁUSKA DZIEDZIC I PARTNERZY

Anna Miernik CLIFFORD CHANCE

Tomasz Milewski MILLER CANFIELD

Adam Morawski

CLIFFORD CHANCE

LAW FIRM

Joanna Młot CMS CAMERON MCKENNA

MORAWSKI & PARTNERS

Grzegorz Namiotkiewicz

I FX II JVAT KANCEI ARIA

NIEMIROWICZ-SZCZYTT

DLA PIPER WIATER SP.K.

Dominika Nowak

Marta Osowska

PRAWNA SP.K.

PRAWNA SP.K.

Sławomir Paruch

Krzysztof Pawlak

& SZLĘZAK

Tomasz Ostrowski

Michal Niemirowicz-Szczytt

RADCY PRAWNEGO MICHAL

WHITE & CASE M. STUDNIAREK

WHITE & CASE M. STUDNIAREK

I WSPÓLNICY - KANCELARIA

I WSPÓLNICY - KANCELARIA

RACZKOWSKI PARUCH LAW

FIRM IUS LABORIS POLAND

GLOBAL HR LAWYERS

SOŁTYSIŃSKI KAWECKI

Agata Pawlak-Jaszczak KANCELARIA PRAWNA PISZCZ, NOREK I WSPÓLNICY SP.K.

Malgorzata Pietrzak-Paciorek BAKER & MCKENZIE

Mariusz Purgał TOMASIK, PAKOSIEWICZ, GROELE ADWOKACI I RADCOWIE PRAWNI SP.P.

Anna Ratajczyk-Sałamacha GIDE LOYRETTE NOUEL POLAND WARSAW

Radosław Rudnik CHAJEC, DON-SIEMION & ZYTO LEGAL ADVISORS

Szymon Sakowski DLA PIPER WIATER SP.K.

Marek Sawicki DLA PIPER WIATER SP.K.

Gabriela Siegmund SOŁTYSIŃSKI KAWECKI & SZLĘZAK

Karol Skibniewski SOŁTYSIŃSKI KAWECKI & SZLEZAK

Michal Snitko-Pleszko BLACKSTONES

Marek Sosnowski GIDE LOYRETTE NOUEL POLAND WARSAW

Maciej Stepien PWC POLAND

Małgorzata Studniarek DLA PIPER WIATER SP.K.

Michał Subocz WHITE & CASE M. STUDNIAREK I WSPÓLNICY - KANCELARIA PRAWNA SP.K.

Michal Suska ENERGOMIX

Filip Świtała MINISTRY OF FINANCE

Jadwiga Szabat ECOVIS SYSTEM REWIDENT SP. Z O.O.

Leonart Szanajca-Kossakowski DLA PIPER WIATER SP.K.

Emil Szczepanik MINISTRY OF JUSTICE

Łukasz Szegda WARDYŃSKI & PARTNERS

Marcelina Szwed DLA PIPER WIATER SP.K.

Maciej Szwedowski SQUIRE PATTON BOGGS

Karol Tatara KANCELARIA PRAWA RESTRUKTURYZACYJNEGO I UPADLOSCIOWEGO TATARA I WSPOLPRACOWNICY

Dariusz Tokarczuk GIDE LOYRETTE NOUEL POLAND WARSAW

Mateusz Tusznio WARDYŃSKI & PARTNERS

Dominika Wagrodzka BNT NEUPERT ZAMORSKA & ZAMORSKA PARTNERZY SP.J.

Emilia Waszkiewicz BAKER & MCKENZIE

Cezary Wernic MINISTRY OF FINANCE

Sebastian Wieczorek DENTONS Anna Wietrzyńska-Ciołkowska DLA PIPER WIATER SP.K.

Anna Wojciechowska WKB WIERCIŃSKI, KWIECIŃSKI, BAEHR SP.K.

Jakub Woliński BNT NEUPERT ZAMORSKA & ZAMORSKA PARTNERZY SP.J.

Steven Wood BLACKSTONES Anna Wyrzykowska

WKB WIERCIŃSKI, KWIECIŃSKI, BAEHR SP.K.

Edyta Zalewska GIDE LOYRETTE NOUEL POLAND WARSAW

Maciej Zalewski White & Case M. Studniarek I WSPÓLNICY - KANCELARIA PRAWNA SP.K.

Anna Ziemian DLA PIPER WIATER SP.K.

Darius Zimnicki CHAJEC, DON-SIEMION & ZYTO LEGAL ADVISORS

Agnieszka Ziółek CMS CAMERON MCKENNA

Katarzyna Zukowska WARDYŃSKI & PARTNERS

Krzysztof Żyto CHAJEC, DON-SIEMION & ZYTO LEGAL ADVISORS

### PORTUGAL

Victor Abrantes INTERNATIONAL SALES AGENT Anabela Aguilar Salvado PEDRO RAPOSO &

ASSOCIADOS Bruno Andrade Alves PWC PORTUGAI

lgor Amarii MBS ADVOGADOS

Joana Andrade Correia RAPOSO BERNARDO & ASSOCIADOS

Luís Antunes LUFTEC – TÉCNICAS ELÉCTRICAS LDA

Filipa Arantes Pedroso MORAIS LEITÃO, GALVÃO TELES, SOARES DA SILVA & ASSOCIADOS, MEMBER OF LEX MUNDI

Miguel Azevedo GARRIGUES PORTUGAL SLP - SUCURSAI

João Banza PWC PORTUGAL Manuel P. Barrocas

BARROCAS ADVOGADOS Jeanine Batalha Ferreira

PWC PORTUGAL Mark Bekker BEKKER LOGISTICA

Antonio Belmar da Costa ASSOCIAÇÃO DOS AGENTES DE NAVEGAÇÃO DE PORTUGAL (AGEPOR)

Andreia Bento Simões MORAIS LEITÃO, GALVÃO TELES, SOARES DA SILVA & ASSOCIADOS, MEMBER OF LEX MUNDI

João Bettencourt da Camara CREDINFORMAÇÕES - EQUIFAX João Cadete de Matos BANCO DE PORTUGAL Susana Caetano

PWC PORTUGAL Vicente Caldeira Pires PEDRO RAPOSO & ASSOCIADOS

Inês Calor CICS.NOVA, UNIVERSIDADE NOVA DE LISBOA

Francisco Campilho EDP DISTRIBUIÇÃO -ENERGIA, SA

Vitor Campos NATIONAL LABORATORY FOR CIVIL ENGINEERING - LNEC

Rui Capote PLEN - SOCIEDADE DE ADVOGADOS, RL

Fernando Cardoso da Cunha GALI MACEDO & ASSOCIADOS

MIRANDA & ASSOCIADOS Petra Carreira

GARRIGUES PORTUGAL SLP - SUCURSAL

Isa Carvalho MBS ADVOGADOS

Jaime Carvalho Esteves PWC PORTUGAL

Filipa Castanheira de Almeida MORAIS LEITÃO, GALVÃO TELES, SOARES DA SILVA & ASSOCIADOS, MEMBER OF LEX MUNDI

Tiago Castanheira Marques ABREU ADVOGADOS

João Duarte de Sousa GARRIGUES PORTUGAL SLP - SUCURSAL

Sara Ferraz Mendonça MORAIS LEITÃO, GALVÃO TELES, SOARES DA SILVA & ASSOCIADOS, MEMBER OF LEX MUNDI

Ana Luisa Ferreira ABREU ADVOGADOS

Rita Ferreira Lopes MORAIS LEITÃO, GALVÃO TELES, SOARES DA SILVA & ASSOCIADOS, MEMBER OF LEX MUNDI

Eduardo Fonseca PWC PORTUGAL

Rui Gloria TOCHA, CHAVES & ASSOCIADOS, SROC - MEMBER OF RUSSELL BEDFORD INTERNATIONAL

Nuno Gundar da Cruz MORAIS LEITÃO, GALVÃO TELES, SOARES DA SILVA & ASSOCIADOS, MEMBER OF LEX MUNDI

Tiago Lemos PLEN - SOCIEDADE DE ADVOGADOS, RL

Bruno Lobato MOUTEIRA GUERREIRO, ROSA AMARAL & ASSOCIADOS - SOCIEDADE DE ADVOGADOS RL

Helga Lopes Ribeiro MOUTEIRA GUERREIRO, ROSA AMARAL & ASSOCIADOS - SOCIEDADE DE ADVOGADOS RL Tiago Gali Macedo GALI MACEDO & ASSOCIADOS Ana Margarida Maia Ana Sofia Silva CUATRECASAS, GONÇALVES

PWC PORTUGAI

João Silva Pereira

EM PORTUGAL

Inês Sousa Godinho

Rui Silva

PEREIRA, RL (PORTUGAL)

BARROCAS ADVOGADOS

GÓMEZ-ACEBO & POMBO

Francisco Sousa Guedes

Carmo Sousa Machado

ABREU ADVOGADOS

RAPOSO SÁ MIRANDA

Diogo Vitorino Martins

MOUTEIRA GUERREIRO,

PUERTO RICO (U.S.)

O'NEILL & BORGES LLC

ASSOCIADOS - SOCIEDADE

Martha L. Acevedo-Peñuela

COLEGIO DE ARQUITECTOS

Antonio A. Arias-Larcada

MCCONNELL VALDÉS LLC

O'NEILL & BORGES LLC

O'NEILL & BORGES LLC

Y ARQUITECTOS PAISAJISTAS

ROSA AMARAL &

Olga Angueira

DE PUERTO RICO

Hermann Bauer

Jorge Capó Matos

Odemaris Chacon

Manuel De Lemos

AIA ARQUITECTOS

PWC PUERTO RICO

Ubaldo Fernandez

Alfonso Fernández

DE PUERTO RICO

ENGINEERS LLP

CANCIO, NADAL,

RIVERA & DÍAZ

CMA ARCHITECTS &

Rubén M. Medina-Lugo

Oscar O. Meléndez-Sauri

MALLEY TAMARGO &

MELÉNDEZ-SAURI LLC

Juan Carlos Méndez

Antonio Molina

& ALVAREZ LLC

REICHARD & ESCALERA

PIETRANTONI MÉNDEZ

IVY GROUP

Pedro Janer

Antonio Escudero Viera

O'NEILL & BORGES LLC

Nelson William González

COLEGIO DE NOTARIOS

MCCONNELL VALDÉS LLC

Carla Diaz

MANUEL DE LEMOS

ESTRELLA, LLC

ENERGÍA ELÉCTRICA

DE ADVOGADOS RL

SGOC SOUSA GUEDES

OLIVEIRA COUTO &

Associados, Soc.

ADVOGADOS RL

Rui Souto

& ASSOCIADOS

Ricardo Veloso

PWC ANGOLA

ABOGADOS, SLP SUCURSAL

MIRANDA & ASSOCIADOS Carlos Pedro Marques

EDP DISTRIBUIÇÃO -ENERGIA, SA Catarina Medeiros

PWC PORTUGAL

Patricia Melo Gomes MORAIS LEITÃO, GALVÃO TELES, SOARES DA SILVA & ASSOCIADOS, MEMBER OF LEX MUNDI

Joaquim Luís Mendes GRANT THORNTON CONSULTORES LDA.

Andreia Morins

António Mouteira Guerreiro MOUTEIRA GUERREIRO, ROSA AMARAL & ASSOCIADOS - SOCIEDADE DE ADVOGADOS RL

Rita Nogueira Neto GARRIGUES PORTUGAL SLP - SUCURSAL

Eduardo Paulino MORAIS LEITÃO, GALVÃO TELES, SOARES DA SILVA & ASSOCIADOS, MEMBER OF LEX MUNDI

João Branco Pedro NATIONAL LABORATORY FOR CIVIL ENGINEERING - LNEC

Inga Petkelyte-Kilikeviciene KPL LEGAL

Pedro Catão Pinheiro GALI MACEDO & ASSOCIADOS

Acácio Pita Negrão PLEN - SOCIEDADE DE ADVOGADOS, RL

Margarida Ramalho ASSOCIAÇÃO DE EMPRESAS DE CONSTRUÇÃO, OBRAS PÚBLICAS E SERVIÇOS

Sara Reis MIRANDA & ASSOCIADOS

Maria João Ricou CUATRECASAS, GONÇALVES PEREIRA, RL (PORTUGAL)

Ana Robin de Andrade MORAIS LEITÃO, GALVÃO TELES, SOARES DA SILVA & ASSOCIADOS, MEMBER OE LEX MUNDI

Telmo Rodrigues ABREU ADVOGADOS

Filomena Rosa INSTITUTO DOS REGISTOS E DO NOTARIADO

Pedro Rosa GARRIGUES PORTUGAL SLP - SUCURSAL Francisco Salqueiro

NEVILLE DE ROUGEMONT

Maria do Ceu Santiago

GÓMEZ-ACEBO & POMBO

Cláudia Santos Malaquias

MIRANDA & ASSOCIADOS

ABOGADOS, SLP SUCURSAL

MBS ADVOGADOS

Filipe Santos Barata

& ASSOCIADOS

EM PORTUGAL

Cristina Serrazina

PEDRO RAPOSO & ASSOCIADOS Luis Mongil-Casasnovas CANCIO, NADAL, RIVERA & DÍAZ

Jose Armando Morales Rodriguez JAM CARGO SALES INC.

Jhansel Núñez ATTORNEY

Virmarily Pacheco COLEGIO DE NOTARIOS DE PUERTO RICO

Diego R. Puello Álvarez MCCONNELL VALDÉS LLC

Marta Ramirez O'NEILL & BORGES LLC

Roberto E. Reyes Perez REYES PEREZ & ASSOCIATES LLC

Jesus Rivera BANCO POPULAR DE PUERTO RICO

Kenneth Rivera-Robles FPV & GALÍNDEZ CPAS, PSC - MEMBER OF RUSSELL BEDFORD INTERNATIONAL

Victor Rodriguez MULTITRANSPORT & MARINE CO.

Victor Rodriguez PWC PUERTO RICO

Edgardo Rosa FPV & GALÍNDEZ CPAS, PSC - MEMBER OF RUSSELL BEDFORD INTERNATIONAL

Jorge M. Ruiz Montilla MCCONNELL VALDÉS LLC

Jaime Santos PIETRANTONI MÉNDEZ & ALVAREZ LLC

Tania Vazquez Maldonado BANCO POPULAR DE PUERTO RICO

Raúl Vidal y Sepúlveda OMNIA ECONOMIC SOLUTIONS LLC

#### QATAR

Hani Al Naddaf AL TAMIMI & COMPANY ADVOCATES & LEGAL CONSULTANTS

Abdulla Mohamed Al Naimi QATAR CREDIT BUREAU

Grace Alam BADRI AND SALIM EL MEOUCHI LAW FIRM, MEMBER OF INTERLEGES

Rashed Albuflasa NOBLE GLOBAL LOGISTICS

Mohammad Alkhalifa MINISTRY OF JUSTICE

Maitha Al-Naemi MINISTRY OF JUSTICE

Maryam Al-Thani QATAR CREDIT BUREAU Zied Alzobi

MINISTRY OF JUSTICE

Amira Awad MINISTRY OF JUSTICE

Imran Ayub KPMG QATAR

Piyush Bhandari INTUIT MANAGEMENT CONSULTANCY Priyanka Bhandari INTUIT MANAGEMENT CONSULTANCY

Alexis Coleman PINSENT MASONS LLP

Michael Earley SULTAN AL-ABDULLA & PARTNERS

Fouad El Haddad LALIVE LLC

Ahmed Eljaale AL TAMIMI & COMPANY ADVOCATES & LEGAL CONSULTANTS

CONSULTANTS Dalal K. Farhat Harb

FD CONSULT Mohammed Fouad SULTAN AL-ABDULLA & PARTNERS

Walid Honein BADRI AND SALIM EL MEOUCHI LAW FIRM, MEMBER OF INTERLEGES Rafig Jaffer

AL TAMIMI & COMPANY ADVOCATES & LEGAL CONSULTANTS

Tamsyn Jones KPMG QATAR

Dani Kabbani EVERSHEDS

Upuli Kasthuriarachchi PWC OATAR

Pradeep Kumar DIAMOND SHIPPING SERVICES

Frank Lucente AL TAMIMI & COMPANY ADVOCATES & LEGAL CONSULTANTS

Seem Maleh AL TAMIMI & COMPANY ADVOCATES & LEGAL CONSULTANTS

Julie Menhem EVERSHEDS

Muhammad Mitha AL TAMIMI & COMPANY ADVOCATES & LEGAL CONSUITANTS

Peter Motti DENTONS

Sujani Nisansala PWC QATAR

Neil O'Brien *PWC QATAR* Ferdinand Ray Ona II

NOBLE GLOBAL LOGISTICS Michael Palmer

SQUIRE PATTON BOGGS (MEA) LLP

Sony Pereira NATIONAL SHIPPING AND MARINE SERVICES COMPANY WLL

Johnson Rajan INTUIT MANAGEMENT CONSULTANCY

Sohaib Rubbani PWC QATAR

Lilia Sabbagh BADRI AND SALIM EL MEOUCHI LAW FIRM, MEMBER OF INTERLEGES

Mohamed Samy MINISTRY OF JUSTICE Murad Sawalha AL TAMIMI & COMPANY ADVOCATES & LEGAL CONSULTANTS

Zain Al Abdin Sharar QATAR INTERNATIONAL COURT AND DISPUTE RESOLUTION CENTRE

Ali Sophie TALAL ABU-GHAZALEH LEGAL (TAG-LEGAL)

Abdul Aziz Mohammed Sorour

MINISTRY OF JUSTICE Tabara Sy

LALIVE ĹLC

# ROMANIA

ARHIPAR SRL

Elena Abdulgani MCGREGOR & PARTNERS SCA

Daniel Alexie Cosmin Anghel

CLIFFORD CHANCE BADEA SCA

Mihai Anghel ŢUCA ZBÂRCEA & ASOCIAȚII

Gabriela Anton

ŢUCA ZBÂRCEA & ASOCIAȚII

Francesco Atanasio ENEL

loana Avram EVERSHEDS LINA & GUIA SCA

Andreea Badea DLA PIPER DINU SCA

Andrei Badiu 3B EXPERT AUDIT - MEMBER OF RUSSELL BEDFORD INTERNATIONAL

Georgiana Balan D&B DAVID ŞI BAIAS LAW FIRM

Florina Balanescu ENEL

Irina Elena Bănică POP & PARTNERS SCA ATTORNEYS-AT-LAW

Paula Boteanu DLA PIPER DINU SCA

Mihai Bucuiuman Sandra Cahu DLA PIPER DINU SCA

Maria Cambien PWC ROMANIA

Victor Cândea STATE INSPECTORATE FOR CONSTRUCTIONS

Ioana Cercel D&B DAVID ȘI BAIAS LAW FIRM

Marius Chelaru

STOICA & ASOCIAȚII -SOCIETATE CIVILĂ DE AVOCAȚI

Teodor Chirvase Veronica Cocârlea

JINGA & ASOCIAŢII Raluca Coman

CLIFFORD CHANCE BADEA SCA

Razvan Constantinescu DENTONS EUROPE - TODOR SI ASOCIATII SPARL

Paula Corban DLA PIPER DINU SCA

Anamaria Corbescu DENTONS EUROPE - TODOR SI ASOCIATII SPARL Oana Cornescu ȚUCA ZBÂRCEA & ASOCIAȚII ACKNOWLEDGMENTS

REGIONAL INSPECTORATE FOR

CONSTRUCTIONS BUCHAREST

Alexandra Ichim

Mariana lonescu

Cătălina Iordache

DIN ROMANIA

Horia Ispas

Cristian Lina

Edita Lovin

Ileana Lucian

MUSAT & ASOCIAŢII

Smaranda Mandrescu

POP & PARTNERS SCA

ATTORNEYS-AT-LAW

Gelu Titus Maravela

KINGSTON PETERSEN

Mariana Mercescu

CABINET CONSULTANTA

ECONOMICA MERCESCU

MARAVELA & ASOCIATII

Maria Cristina Metelet

POP & PARTNERS SCA

ATTORNEYS-AT-LAW

Cătălina Mihăilescu

Stefan Mihartescu

Mihaela Mitroi

PWC ROMANIA

Adriana Neagoe

Marian Mustareata

ȚUCA ZBÂRCEA & ASOCIAȚII

D&B DAVID ȘI BAIAS LAW FIRM

NATIONAL BANK OF ROMANIA

NATIONAL BĂNK OF ROMANIA

Larisa-Georgiana Negoias

Manuela Marina Nestor

NESTOR NESTOR DICULESCU

Theodor Catalin Nicolescu

CLIFFORD CHANCE BADEA SCA

DLA PIPER DINU SCA

KINGSTON PETERSEN

DLA PIPER DINU SCA

NICOLESCU & PERIANU

Raluca Onufreiciuc

Andrei Ormenean

MUSAT & ASOCIATII

Bogdan Papandopol

SI ASOCIATII SPARL

Gheorghe Pătrașcu BUCHAREST CITY HALL

Mircea Parvu SCPA PARVU SI ASOCIATII

DENTONS ELIROPE - TODOR

Gabriela Oprea

SĂVESCU & ASOCIATII

Andreea Nica

LAW FIRM

Neil McGregor

Mirela Metea

MARAVELA & ASOCIAȚII

Alexandra-Mikaela Măruțoiu

NESTOR NESTOR DICULESCU

MCGREGOR & PARTNERS SCA

Madalina Mailat

ORDINUL ARHITECŢILOR

BUCHAREST CITY HALL

Diana Emanuela Ispas

KINGSTON PETERSEN

NESTOR NESTOR DICULESCU

TUCA ZBÂRCEA & ASOCIATII

EVERSHEDS LINA & GUIA SCA

RETIRED JUDGE OF ROMANIAN

CLIFFORD CHANCE BADEA SCA

SUPREME COURT OF JUSTICE

Alina Ignat

283

Sergiu Cretu ŢUCA ZBÂRCEA & ASOCIAȚII Alexandru Cristea

ŢUCA ZBÂRCEA & ASOCIAȚII Tiberiu Csaki

DENTONS EUROPE - TODOR SI ASOCIATII SPARL

Radu Damaschin NESTOR NESTOR DICULESCU KINGSTON PETERSEN

Anca Danilescu ZAMFIRESCU RACOŢI & PARTNERS ATTORNEYS-AT-LAW

Dan Dascalu D&B DAVID ŞI BAIAS LAW FIRM Adrian Deaconu

TAXHOUSE SRL Luminita Dima

NESTOR NESTOR DICULESCU KINGSTON PETERSEN Rodica Dobre

PWC ROMANIA

Laura Adina Duca

Alina Dumitrascu CABINET CONSULTANTA

Geanina Dumitru

MUNTENIA SUD)

Nastasia Dumitru

Lidia Dutu

Serban Epure

Raluca Gabor

Adriana Gaspar

KINGSTON PETERSEN

Monica Georgiadis

DLA PIPER DINU SCA

Stefan Ghenciulescu

MUŞAT & ASOCIATII

MARAVELA & ASOCIATII

Adina Grosu DENTONS EUROPE - TODOR

ŢUCA ZBÂRCEA & ASOCIAŢII

CLIFFORD CHANCE BADEA SCA

Fanizzi Giuseppe

Magda Grigore

SI ASOCIATII SPARL

PUSCAS SI ASOCIATII

Florentina Hurdubei

DLA PIPER DINU SCA

Ana-Maria Hrituc

PROTOPOPESCU.

Romina lancu

Camelia lantuc

**ENFI** 

DIN ROMANIA

George Ghitu

ORDINUL ARHITECŢILOR

DLA PIPER DINU SCA

DLA PIPER DINU SCA

Iulia Ferăstrău-Grigore

MARAVELA & ASOCIATII

TUCA ZBÂRCEA & ASOCIATII

NESTOR NESTOR DICULESCU

BIROUL DE CREDIT

KINGSTON PETERSEN

ECONOMICA MERCESCU

ENEL (FORMER ELECTRICA

Monia Dobrescu *MUŞAT & ASOCIAŢII* Constantin Dragos-Mircea *OFFICE OF ARCHITECTURE* 

NESTOR NESTOR DICULESCU

Laurentiu Petre SĂVESCU & ASOCIAȚII

Sergiu Petrea SC TECTO ARHITECTURA SRL

Ana Maria Placintescu MUŞAT & ASOCIAŢII

Carolina Pletniuc EVERSHEDS LINA & GUIA SCA Claudiu Pop

POP & PARTNERS SCA ATTORNEYS-AT-LAW

Mihai Popa MUŞAT & ASOCIAŢII Alina Elena Popescu

MARAVELA & ASOCIAȚII

Iulian Popescu MUŞAT & ASOCIAŢII

Mariana Popescu NATIONAL BANK OF ROMANIA Tiberiu Potvesz

BITRANS LTD.

Olga Preda POP & PARTNERS SCA ATTORNEYS-AT-LAW

Elena Monica Preotescu DLA PIPER DINU SCA

Sebastian Radocea TUCA ZBÂRCEA & ASOCIATII

Laura Radu STOICA & ASOCIAŢII -SOCIETATE CIVILĂ DE AVOCAȚI

Magdalena Raducanu DENTONS EUROPE - TODOR

SI ASOCIATII SPARL Alexandra Radulescu DLA PIPER DINU SCA

Dana Rădulescu

Argentina Rafail DENTONS EUROPE - TODOR SI ASOCIATII SPARL

Corina Ricman CLIFFORD CHANCE BADEA SCA

Bogdan Riti MUŞAT & ASOCIAŢII

Ioan Roman MARAVELA & ASOCIAȚII

Angela Rosca TAXHOUSE SRL

Florica Salavtah STATE INSPÉCTORATE FOR CONSTRUCTIONS

Cristina Sandu TAXHOUSE SRL

Raluca Sanucean TUCA ZBÂRCEA & ASOCIAȚII

Andrei Săvescu SĂVESCU & ASOCIATII

Corina Simion PWC ROMANIA

Alina Solschi MUSAT & ASOCIATII

Oana Soviani DENTONS FUROPE - TODOR SI ASOCIATII SPARL

Diana Stan ORDINUL ARHITECŢILOR DIN ROMANIA

Georgiana Stan DI A PIPER DINI I SCA

Ionut Stancu NESTOR NESTOR DICULESCU KINGSTON PETERSEN

Marie-Jeanna Stefanescu RATEN-CITON

Tania Stefanita TAXHOUSE SRL Sorin Corneliu Stratula STRATULA MOCANU

& ASOCIATII Cătălina Sucaciu MARAVELA & ASOCIAȚII

Alina Tacea MUŞAT & ASOCIAŢII

Felix Tapai Diana Tătulescu

NESTOR NESTOR DICULESCU KINGSTON PETERSEN

Amelia Teis D&B DAVID ȘI BAIAS LAW FIRM

Iulian Ţepure ORDINUL ARHITECŢILOR DIN ROMANIA

Ciprian Timofte TUCA ZBÂRCEA & ASOCIAȚII

Anda Todor DENTONS EUROPE - TODOR

SI ASOCIATII SPARL Adela Topescu PWC ROMANIA

Andra Trantea

Madalina Trifan DENTONS EUROPE - TODOR SI ASOCIATII SPARL

Ada Tucă JINGA & ASOCIATII

DLA PIPER DINU SCA

Cristina Tutuianu PWC ROMANIA

Andrei Vartires DENTONS EUROPE - TODOR SI ASOCIATII SPARL

Cosmin Vasilescu DENTONS EUROPE - TODOR SI ASOCIATII SPARL

Cristina Gabriela Vedel POP & PARTNERS SCA ATTORNEYS-AT-LAW

Luigi Vendrami DHL INTERNATIONAL ROMANIA

Daniel Nicolae Vinerean Maria Vlad

JINGA & ASOCIATII Andrei Zaharescu

BUCHAREST CITY HALL Stefan Zamfirescu

ZAMFIRESCU RACOŢI & PARTNERS ATTORNEYS-AT-I AW

# RUSSIAN FEDERATION

FEDERAL CUSTOMS SERVICE FEDERAL SERVICE FOR STATE REGISTRATION, CADASTER AND CARTOGRAPHY IN MOSCOW

FEDERAL SERVICE FOR STATE REGISTRATION, CADASTER AND CARTOGRAPHY IN ST. PETERSBURG

HYUNDAI MOTOR MANUFACTURING RUS, LLC

INTRANS MOSENERGOSBYT

SAINT PETERSBURG SUPPLY COMPANY

WHITE & CASE LLP RUSSIA Andrei Afanasiev BAKER & MCKENZIE - CIS, LIMITED

Teymur Akhundov ALRUD LAW FIRM Vera Akimkina

Andrei Andreev UNIFEEDER

> Anatoly E. Andriash NORTON ROSE FULBRIGHT (CENTRAL EUROPE) LLP

Aleksei Anisimov KHAZOV, KASHKIN & PARTNERS

Vitaly Anisimov GRÁTA INTERNATIONAL

Irina Anyukhina ALRUD LAW FIRM

Suren Avakov AVAKOV TARASOV & PARTNERS

Vladimir S. Averyanov LAW OFFICE OF AVERYANOV & OLENEV

Anna Babich MANNHEIMER SWARTLING

Vladimir Barbolin CLIFFORD CHANCE

Marc Bartholomy CLIFFORD CHANCE

Gleb Bazurin LINIYA PRAVA LAW FIRM

Edward Bekeschenko BAKER & MCKENZIE - CIS, LIMITED

Evgenia Belokon NORTON ROSE FULBRIGHT (CENTRAL EUROPE) LLP

Victoria Belykh OKB - UNITED CREDIT BUREAU

Artem Berlin KACHKIN & PARTNERS

Mikhail Beshtoyev

Dmitry Bessolitsyn PRICEWATERHOUSECOOPERS I EGAI

Roman Bevzenko PEPELIAEV GROUP

Ekaterina Boeva ALRUD LAW FIRM

Sergey Bogatyev BEITEN BURKHARDT RECHTSANWÄLTE (ATTORNEYS-AT-LAW)

Andrev Bondarchuk COMMITTEE ON URBAN DEVELOPMENT AND ARCHITECTURE OF ST PETERSBURG

Natalia Borisevich UNITED CONSULTING GROUP

Julia Borozdna PEPELIAEV GROUP

Thomas Brand BRAND & PARTNER

Olga Chirkova HANNES SNELLMAN ATTORNEYS LTD.

Alexander Chizhov ΕY

Dmitry Churin

CAPITAL LEGAL SERVICES Marat Davletbaev

NEKTOROV, SAVELIEV & PARTNERS Darva Degtvareva

ALRUD LAW FIRM

Svetlana Demicheva DENTONS

German Derbushev PRICEWATERHOUSECOOPERS I FGAI

Nadezhda Karavanova

OF MOSCOW

Kamil Karihov

REITEN RURKHARDT

(ATTORNEYS-AT-LAW)

CAPITAL LEGAL SERVICES

BAKER & MCKENZIE - CIS,

RECHTSANWÄLTE

Pavel Karpunin

LIMITED

Ekaterina Karunets

Roman Kashkin

Ivan Khaydurov

& PARTNERS

& PARTNERS

LENENERGO

DLA PIPER

KHAZOV, KASHKIN

HOUGH TROFIMOV

Evgeny Khazanov

ROLL STANDARD

Snezhana Kitaeva

Ksenia Kochneva

Vadim Kolomnikov

Oleg Kolotilov

PARTNERS (KK&P)

Aleksey Konevsky

PEPELIÁEV GROUP

DEBEVOISE & PLIMPTON LLP

KULKOV, KOLOTILOV &

Anastasia Konovalova

(CENTRAL EUROPE) LLP

Vadim Konyushkevich

Alexander Korkin

PEPELIAEV GROUP

Evgenia Korotkova

Evgeniy Koshkarov

Igor Kostennikov

YUST LAW FIRM

Vadim Kovalyov

Dmitriy Kozlov

Alvona Kozvreva

Leonid Kropotov

Ekaterina Krylova

Elena Kukushkina

Leonid Kulakov

ARCHITECTURE OF

ST PETERSBURG

Dmitry Kunitsa

MORGAN LEWIS

Roman Kuzmin

Sergei L. Lazarev

RUSSIN & VECCHI

Ekaterina Lazorina

PWC RUSSIA

Bogdan Lebed

DLA PIPER

INITIATIVES

LIMITED

CAPITAL LEGAL SERVICES

UNITED CONSULTING GROUP

NORTON RÓSE FULBRIGHT

(CENTRAL EUROPE) LLP

AGENCY FOR STRATEGIC

BAKER & MCKENZIE - CIS,

COMMITTEE ON URBAN DEVELOPMENT AND

LINIYA PRAVA LAW FIRM

BUDMAKS CONSTRUCTION

DECHERT LLF

ARIVIST

LINIYA PRAVA LAW FIRM

NORTON ROSE FULBRIGHT

DEPARTMENT OF URBAN PLANNING POLICY

Yana Dianova GRATA INTERNATIONAL

Daniel Dmitriev ENERGIA LLC

Arslan Dyakiev

Natalia Dybina

Sergey Fedorov

Victoria Feleshtin

I EVINE BRIDGE

GOLSBLAT BLP

N-LOGISTICS

ISC LUKOII

Dzhaniko Gagua

Marsel Galiautdinov

Magomed Gasanov

Vladimir Vladimirovich

AND INFORMATION

Lidia Gorshkova

PEPELIAEV GROUP

Anton Grebennikov

FWD FREIGHT AND

Vladimir Grigoriyev

DEVELOPMENT AND

Anna Grishchenkova

KORELSKIY ISCHUK

DUVERNOIX LEGAL

Tevmur Gusevnov

EGOROV PUGINSKY

George Gutiev

GOLSBLAT BLP

Roman Ibriyev

Anton Isakov

GOLSBLAT BLP

Polina Kachkina

& PARTNERS

Lilia Kalinina

Maxim Kalinin

MOESK

AFANASIEV & PARTNERS

Roman Ishmukhametov

BAKER & MCKENZIE

KACHKIN & PARTNERS

Nikita Kalinichenko

NEKTOROV, SAVELIEV

BAKER & MCKENZIE

PENNVILLE HOLDINGS LIMITED

ASTAFIEV (KIAP)

laor Guschev

ARCHITECTURE OF

ST PETERSBURG

COMMITTEE ON URBAN

FORWARDING

Golobokov CENTER FOR INNOVATION

TECHNOLOGY FOUNDATION

ALRUD LAW FIRM

Ilya Fomin

& PARTNERS

KHAZOV, KASHKIN

BORENIUS ATTORNEYS RUSSIA LTD.

LEGAL

Olga Duchenko KACHKIN & PARTNERS

Elizaveta Dvoinishnikova CAPITAL LEGAL SERVICES PRICEWATERHOUSECOOPERS Sergei Lee CASTRÉN & SNELLMAN INTERNATIONAL LTD.

Evgeny Lidzhiev LIDINGS LAW FIRM

Sergey Likhachev GOLSBLAT BLP

Anastasiya Likhanova GEOMETRIYA

Gregory Linkov CENTER FOR INNOVATION AND INFORMATION TECHNOLOGY FOUNDATION

Yulia Litovtseva PEPELIAEV GROUP

Dmitry Lobachev KHRENOV & PARTNERS

Maxim Losik CASTRÉN & SNELLMAN INTERNATIONAL LTD.

Stepan Lubavsky *FINEC* 

Yulia Ludinova COMMITTEE ON URBAN DEVELOPMENT AND ARCHITECTURE OF ST PETERSBURG

Sergey Lyadov TRANS BUSINESS

Ilya Lyubchenko UNITED CONSULTING GROUP

Aleksandr Lyuboserdov PROFESSIONAL LEGAL CENTER

Alexei Yurievich Makarovsky MOESK

Bagel Maksim Anatolyevich GARANT ENERGO

Sofya Mamonova NORTON ROSE FULBRIGHT (CENTRAL EUROPE) LLP

Alisa Manaka *MOESK* 

Vilena Mandrika RUSSIN & VECCHI

lgor Marmalidi PEPELIAEV GROUP

Igor Matveyev BORENIUS ATTORNEYS RUSSIA LTD.

Ekaterina Mayorova ALRUD LAW FIRM

Vladimir Meleshin EXPRESS REGISTRATOR

Anastasia Mergasova CAPITAL LEGAL SERVICES

Maria Mikhailova MORGAN LEWIS

Stanislav Mikhaylov HOLDING RBI

Nadezhda Minina NEKTOROV, SAVELIEV & PARTNERS

Dmitry Mishin PRICEWATERHOUSECOOPERS I EGAI

Michael Morozov KPMG RUSSIA

Natalya Morozova VINSON & ELKINS

Ivan Nasonov N-LOGISTICS

Elena Nazarova SCHNEIDER GROUP Kliment Nechaev CAPITAL LEGAL SERVICES Tatiana Nikolayevna Nekrasova MOESK

Dmitry Nekrestyanov KACHKIN & PARTNERS

Tatyana Neveeva EGOROV PUGINSKY AFANASIEV & PARTNERS

Petr Nikitenko LIDINGS LAW FIRM

Alexey Nikitin BORENIUS ATTORNEYS RUSSIA LTD.

Pavel Novikov BAKER & MCKENZIE - CIS, LIMITED

Anton Novoseltsev LIDINGS LAW FIRM

Gennady Odarich PRICEWATERHOUSECOOPERS LEGAL

Elena Ogawa *LEVINE BRIDGE* Irina Onikienko

CAPITAL LEGAL SERVICES Julia Oprenko

NORTON ROSE FULBRIGHT (CENTRAL EUROPE) LLP

Ekaterina Orlova *ATTORNEY* Olga Pankova

BAKER & MCKENZIE Sergey Petrachkov ALRUD LAW FIRM

Maya Petrova BORENIUS ATTORNEYS RUSSIA I TD

Sergei Pikin ENERGY DEVELOPMENT FUND

Ivan Podbereznyak DEBEVOISE & PLIMPTON LLP

Anna Ponomareva GOLSBLAT BLP Sergei Vladimirovich Popov

OOO SKIV Ilya Povetkin

LENENERGO

Natalia Prisekina RUSSIN & VECCHI

Svetlana Prokofieva LENENERGO

Alexandr Pyatigor MOESK

Daniil Rivin BAKER & MCKENZIE

Anton Romanov DMSTR CONSTRUCTION

Alexander Rostovsky CASTRÉN & SNELLMAN INTERNATIONAL LTD.

Kirill Rubashevskiy LINIYA PRAVA LAW FIRM

Ekaterina Rudova CAPITAL LEGAL SERVICES

Alexander Rudyakov YUST LAW FIRM

Anna Rybalko DELOITTE & TOUCHE CIS

Marianna Rybynok KHRENOV & PARTNERS

Gudisa Sakania MOESK Artem Samoylov *LINIYA PRAVA LAW FIRM* Kirill Saskov

KACHKIN & PARTNERS Ulf Schneider SCHNEIDER GROUP

Maxim Semenyako IUSLAND LAW OFFICES

Vladimir Shabanov YIT SAINT-PETERSBURG JSC

Alexei Shcherbakov TSDS GROUP OF COMPANIES Alexander Shevchuk

ASSOCIATION OF INSTITUTIONAL INVESTORS

Yulia Aleksandrovna Shirokova MOESK

Vladimir Skrynnik JUST PRIVATUM LAW FIRM

Yury Smolin DE BERTI JACCHIA FRANCHINI FORLANI STUDIO LEGALE

Mihail Sergeevich Smolko GSP GROUP

Nikolay Solodovnikov PEPELIAEV GROUP

Julia Solomkina LEVINE BRIDGE

Ksenia Soloschenko CASTRÉN & SNELLMAN INTERNATIONAL LTD.

Elena Solovyeva AGENCY FOR STRATEGIC INITIATIVES

Sergey Sosnovsky PEPELIAEV GROUP

Ksenia Stepanischeva LIDINGS LAW FIRM

Elena Subocheva RUSSIN & VECCHI

Ilya Sukharnikov EY VALUATION AND ADVISORY SERVICES LLC

Andrey Sukhov DEPARTMENT OF URBAN PLANNING POLICY OF MOSCOW

Fredrik Svensson MANNHEIMER SWARTI ING

Dagadina Svetlana CLIFF LEGAL SERVICES

Dmitry Tarasov AVAKOV TARASOV & PARTNERS

Julia Tarasova

LEVINE BRIDGE Ilya Tarbaev

ABZ-DORSTROY

Vladlena Terekhina PRICEWATERHOUSECOOPERS LEGAL

Tatiana Tereshchenko PRIME ADVICE ST. PETERSBURG LAW OFFICE

Evgeny Timofeev GOLSBLAT BLP

Evgeniy Tregubenko T&T SERVICES, LLC

Sergey A. Treshchev SQUIRE PATTON BOGGS MOSCOW LLC

Alexander Tsakoev NORTON ROSE FULBRIGHT (CENTRAL EUROPE) LLP Alexandra Ulezko KACHKIN & PARTNERS

Olga Varlamova PENNVILLE HOLDINGS LIMITED ACKNOWLEDGMENTS

EAST AFRICAN COMMUNITY

Natacha Bugondo

Louis de Gonzague

VISION TECHNOLOGIES

Paul Frobisher Mugambwa

RWANDA ENERGY GROUP

GPO PARTNERS RWANDA

Francois Xavier Kalinda

ENSAFRICA RWANDA

RWANDA UTILITIES AND

REGULATORY AUTHORITY

RWANDA DEVELOPMENT

FOUNTAIN ADVOCATES

Wilson Karegyeya

Tushabe Karim

Didas Kayihura

Eudes Kayumba

Valence Kimeny

Patrice Manirakiza

Isaïe Mhayimana

ZENITH LAW FIRM

R & PARTNERS LAW FIRM

EQUITY JURIS CHAMBERS

Merard Mpabwanamaguru

CITY OF KIGALI - ONE STOP

CENTER FOR CONSTRUCTION

Alvin Mihigo

Calvin Mitali

Alex Mugire

RWANDA CUSTOMS

TRUST LAW CHAMBERS

NATIONAL BANK OF RWANDA

CABINET D'AVOCATS-CONSEILS

Jacques Munyandamutsa

RWANDA ENÉRGY UTILITY

RWANDA ENERGY UTILITY

RWANDA NATURAL RESOURCES

RWANDA NATURAL RESOURCES

AUTHORITY, OFFICE OF THE REGISTRAR OF LAND TITLES

AUTHORITY, OFFICE OF THE

REGISTRAR OF LAND TITLES

CORPORATION LIMITED

CORPORATION LIMITED

Pascal Mutesa

Patrick Mutimura

**BMP CONSULTING** 

Pothin Muvara

Grace Nishimwe

Aimable Nkuranga

Martin Nkurunziza

TRANSUNION RWANDA

GPO PARTNERS RWANDA

Richard Mugisha

Elonie Mukandoli

Léopold Munderere

KA7FNF7A

RFPRO LTD.

LANDMARK STUDIO

Théophile Kazeneza

CABINET D'AVOCATS

NATIONAL BANK OF RWANDA

BOARD

UNIVERSITY OF RWANDA

Flavia Busingye

SECRETARIAT

Mukerangabo

Claver Gakwavu

Patrick Gashagaza

Jean Havugimana

ECODESEP I TD.

Désiré Kamanzi

COMPANY

PWC

285

Anastasia Vasilieva BEITEN BURKHARDT RECHTSANWÄLTE (ATTORNEYS-AT-LAW)

Sergey Vasilliev DLA PIPER

Artem Vasyutin DELOITTE & TOUCHE CIS

Inna Vavilova PRIME ADVICE ST. PETERSBURG LAW OFFICE

Stanislav Veselov ALRUD LAW FIRM Denis E. Voevodin

NATIONAL BUREAU OF

Viktoria Aleksandrovna

CENTRAL BANK OF RUSSIA

MONASTYRSKY ZYUBA

STEPANOV & PARTNERS

CAPITAL LEGAL SERVICES

CLOSED STOCK COMPANY

DENTONS

Aleksei Volkov

CREDIT HISTORIES

PEPELIAEV GROUP

Yuriv Vorobvev

Vostrosablina MOESK

Andrey Yakushin

Vadim Yudenkov

Sergey Yurov

000 GEOTECHNIC

Vladislav Zabrodin

Roman Zaitsev

Marina Zaykova

STS ENERGY

Andrev Zelenin

Andrey Zharskiy

Roman Zhavner

DENTONS

Evgeny Zhilin

& PARTNERS

**RWANDA** 

LIMITED (GMCC)

Ray Amusengeri

Richard Balenzi

PWC

**ADVOCATES** 

Emmanuel Abijuru

CAPITAL PERFORMANCE

Angel Phionah Ampurire

TRUST LAW CHAMBERS

TRUST LAW CHAMBERS

CABINET ZÉNITH LAW FIRM

Alberto Basomingera

YUST I AW FIRM

ALRUD LAW FIRM

EGOROV PUGINSKY

Artem Zhavoronkov

AFANASIEV & PARTNERS

Ekaterina Znamenskava

BOILORÉ AFRICA LOGISTICS

GM CORPORATE CONSULT

NEKTOROV, SAVELIEV

LIDINGS LAW FIRM

DENTONS

Pius Ntazinda TRUST LAW CHAMBERS

Fred Nuwagaba EAST AFRICAN COMMUNITY SECRETARIAT

Christy Nyarwaya PWC

Emile Nzabamwita CASE CONSULTANTS

Dieudonne Nzafashwanayo ENSAFRICA RWANDA

Aaron Nzeyimana CMA-CGM RWANDA

Seth Ochieng HEALY CONSULTANTS GROUP PLC

Nelson Ogara PWC

Josue Penaloza Quispe BRALIRWA LTD.

Fred Rwihunda RFM ENGINEERING LTD.

Yves Sangano RWANDA DEVELOPMENT BOARD, OFFICE OF THE REGISTRAR GENERAL OF RWANDA

Pierre Valery Singizumukiza SINGIZUMUKIZA PIERRE VALERY - NOTARY PUBLIC

Asante Twagira ENSAFRICA RWANDA

Nelly Umugwaneza

M. Aimee Uwanyiligira RWANDA ENERGY UTILITY CORPORATION LIMITED

Maureen Wamahiu TRANSUNION RWANDA

Stephen Zawadi MILLENNIUM LAW CHAMBERS

#### SAMOA

BETHAM BROTHERS ENTERPRISES LTD.

LESA MA PENN

Ferila Brown PLANNING AND URBAN MANAGEMENT AGENCY

Lawrie Burich QUANTUM CONTRAX LTD.

Shelley Burich QUANTUM CONTRAX LTD.

Henry Tamotu Ah Ching Fiona Ey

CLARKE EY LAWYERS Patrick Fepulea'l

FEPULEA'I & SHUSTER Taulapapa Brenda

Heather-Latu LATU LAWYERS

Komisi Koria CLARKE EY LAWYERS

Herman Kruse KRUSE, ENARI & BARLOW

Matafeo George Latu LATU LAWYERS

Tima Leavai *LEAVAI LAW* 

Peato Sam Ling SAMOA SHIPPING SERVICES LTD.

Sala Theodore Sialau Toalepai SAMOA SHIPPING SERVICES LTD. Keilani Soloi SOLOI SURVEY SERVICES Leiataua Tom Tinai INSTITUTION OF PROFESSIONAL ENGINEERS SAMOA (IPES)

Leilani Va'a-Tamat VAAI HOGLUND & TAMATI LAW FIRM Shane Wulf

MWK LAWYERS

# SAN MARINO

Renzo Balsimelli UFFICIO URBANISTICA

Dennis Beccari AVV. ERIKA MARANI

Gian Luca Belluzzi STUDIO COMMERCIALE BELLUZZI

Gianna Burgagni STUDIO LEGALE E NOTARILE

Cecilia Cardogna STUDIO LEGALE E NOTARILE Vincent Cecchetti

CECCHETTI, ALBANI & ASSOCIATI

Debora Cenni

Alberto Chezzi STUDIO CHEZZI

Marco Ciacci *BANCA AGRICOLA* Sara Cupioli

UFFICIO TRIBUTARIO DELLA REPUBBLICA DI SAN MARINO Alessandro de Mattia

Azienda Autonoma di Stato per i Servizi Pubblici

Laura Ferretti SEGRETERIA DI STATO INDUSTRIA ARTIGIANATO E COMMERCIO TRASPORTI E RICERCA - DIPARTIMENTO ECONOMIA

Marcello Forcellini STUDIO CHEZZI

Davide Gasperoni UFFICIO TRIBUTARIO DELLA REPUBBLICA DI SAN MARINO Simone Gatti

WORLD LINE Cinzia Guerretti

WORLD LINE Anna Maria Lonfernini

STUDIO LEGALE E NOTARILE LONFERNINI

Erika Marani AVV. ERIKA MARANI

Lucia Mazza UFFICIO TECNICO DEL CATASTO

Daniela Mina Gianluca Minguzzi

ANTAO PROGETTI S.P.A. Emanuela Montanari

Lorenzo Moretti STUDIO LEGALE E NOTARILE Alfredo Nicolini LAWYER Sara Pelliccioni STUDIO LEGALE E NOTARILE

AVV. MATTEO MULARONI - IN ASSOCIAZIONE CON BUSSOLETTI NUZZO & ASSOCIATI Giuseppe Ragini STUDIO LEGALE E NOTARILE GIUSEPPE RAGINI

Daniela Reffi UFFICIO TECNICO DEL CATASTO Marco Giancarlo Rossini

STUDIO LEGALE E NOTARILE

## SÃO TOMÉ AND PRÍNCIPE

AGER - AUTORIDADE GERAL DE REGULACAO

CÂMARA DOS DESPACHANTES OFICIAIS - SÃO TOMÉ E PRÍNCIPE

António de Barros A. Aguiar SOCOGESTA

Eudes Aguiar AGUIAR & PEDRONHO STUDIO

Adelino Amado Pereira AMADO PEREIRA & ASSOCIADOS, SOCIEDADE DE ADVOGADOS

André Aureliano Aragão JURISCONSULTA & ADVOGADO

Nuno Barata MIRANDA & ASSOCIADOS

Jeanine Batalha Ferreira PWC PORTUGAL

Lara Beirao CENTRAL BANK OF SÃO TOMÉ E PRÍNCIPE

Angelo De Jesus Bonfim AMADO PEREIRA & ASSOCIADOS, SOCIEDADE DE ADVOGADOS

Miris Botelho Bernardo TRIBUNAL DE 1A INSTANCIA DE SAO TOMÉ (JUIZO CIVEL)

Sukayna Braganca BANCO INTERNACIONAL DE SÃO TOMÉ E PRÍNCIPE

Paula Caldeira Dutschmann MIRANDA & ASSOCIADOS

Jaime Carvalho Esteves PWC PORTUGAL

Tânia Cascais MIRANDA & ASSOCIADOS

Mirian Castelo David Pontífice BANCO INTERNACIONAL DE SÃO TOMÉ E PRÍNCIPE

Francisco Chibeles ECOMOVEL

Olinto Costa DIRECTORATE OF TAXES

Inês Barbosa Cunha *PWC PORTUGAL* Jaime de Oliveira

ODL & Associados

Celiza Deus Lima ODL & ASSOCIADOS

Cláudia do Carmo Santos MIRANDA & ASSOCIADOS

Stela dos Santoa Soares POSSER DA COSTA ADVOGADOS ASSOCIADOS

Agostinho Fernandes BANCO INTERNACIONAL DE SÃO TOMÉ E PRÍNCIPE

Edmar Ferriera Carvalho LAWYER

Maria Figueiredo MIRANDA & ASSOCIADOS Salvador Fonseca DIRECTORATE OF TAXES Abdulay Godinho DIRECÇÃO DOS REGISTOS E NOTARIADO DE SÃO TOMÉ Omar Al Ansari

Favez Al Debs

Al Sohaibani

CONSULTANTS

LEGAL ADVISORS, ABDULAZIZ

Abdulrahman Saleh Alzeraigi

ABDULNASIR AL SOHAIBANI

I AI-AIIAN & PARTNERS IN

ASSOCIATION WITH BAKER

& MCKENZIE LIMITED

PWC SAUDI ARABIA

Abdullah Al Tamimi

ADVOCATES & LEGAL

Sulaiman Al Tuwaijri

AL TAMIMI & COMPANY

SAUDI ARABIAN GENERAL

INVESTMENT AUTHORITY

Khalid Al-Abdulkareem

ALAMR GROUP COMPANY FOR

ENGINEERING CONSULTANCY

CLIFFORD CHANCE

Nizar Al-Awwad

BUREAU - SIMAH

EVERSHEDS I AW FIRM

SAUDI ARABIA CUSTOMS

LEGAL ADVISORS ARDULAZIZ

AL-GHAZZAWI PROFESSIONAL

LEGAL ADVISORS, ABDULAZIZ

I. AL-AJLAN & PARTNERS IN

Nicholas Diacos Al-Hejailan

ASSOCIATION WITH BAKER

& MCKENZIE LIMITED

SALAH AL-HEJAILAN

ALHOSHAN CPAS &

Abdulaziz Alhussan

OSOOL LAW FIRM

Sultan Almasoud

Saud Almelhem

& INCOME TAX

Naif I. Alnammi

Sultan Alqudiry

BUREAU - SIMAH

Ahmad Alsadhan

CLIFFORD CHANCE

SAUDI CREDIT

CONSULTANTS - MEMBER OF RUSSELL BEDFORD

NAIF ALJBALY LAW FIRM

SHERMAN & STERLING IN

ALMASOUD & PARTNERS

DEPARTMENT OF ZAKAT

AL-MEQHAM CERTIFIED

PUBLIC ACCOUNTANTS

Aiman Megham Almegham

Nabil Abdullah Al-Mubarak

SAUDI ARABIA CUSTOMS

Waleed Khaled AlRudaian

SAUDI ARABIAN GENERAL

INVESTMENT AUTHORITY

Abdulmohsen Alshenify

SAUDI ARABIA CUSTOMS

ASSOCIATION WITH DR. SULTAN

THE LAW FIRM OF

Omar AlHoshan

INTERNATIONAL

Naif Aljbaly

I. AL-AJLAN & PARTNERS IN

ASSOCIATION WITH BAKER

& MCKENZIE LIMITED

Afnan K. Al-Haboudal

Fahad AlDehais

Fisa Aleisa

Nasser Alfaraj

ASSOCIATION

Fatima Alhasan

SAUDI CREDIT

Luay Alamr

Ronísima Gomes Santana BANCO INTERNACIONAL DE SÃO TOMÉ E PRÍNCIPE

Fernando Lima da Trindade MINISTRY OF PUBLIC WORKS, GEOGRAPHICAL-CADASTRE,

NATURAL RESOURCES, AND ENVIRONMENT Pascoal Lima Dos Santos Daio

LAWYER

João Mayer Moreira VDA - VIEIRA DE ALMEIDA & ASSOCIADOS

Herlander Rossi Medeiros DIRECÇÃO GERAL DOS REGISTROS E DO NOTARIADO

Silvino Mendes DIRECÇÃO DE OBRAS PÚBLICAS E URBANISMO

Manuel Morais EQUADOR - VIAGENS E TURISMO LDA (AGENTE BELLETRANS)

VDA - VIEIRA DE ALMEIDA

Raul Mota Cerveira

Victor Nascimento

DESPACHANTE VICTOR

STP COUNSEL, MEMBER OF

STP COUNSEL, MEMBER OF THE MIRANDA ALLIANCE

ADVOGADOS ASSOCIADOS

Guilherme Posser da Costa

ADVOGADOS ASSOCIADOS

Cosme Bonfim Afonso Rita

CÂMARA DE COMÉRCIO,

GUICHÉ ÚNICO PARA

EBIC - EMPRESA DE

CONSTRUÇÃO CIVIL

Edinha Soares Lima

Manikson Trigueiros

POSSER DA COSTA

Afonso Varela

Idalécio Viana

FΥ

KPMG

SAUDI ARABIA

Khalid Abdulaziz

PWC SALIDI ARABIA

Rupert Agius-Pease

Naif Bader Al-Harbi

UNIFIED REGISTRY - MINISTRY

OF COMMERCE & INDUSTRY

DELOITTE & TOUCHE

THE LAW FIRM OF HATEM

ABBAS GHAZZAWI & CO.

SOLIMA & ASSOCIADOS

ADVOGADOS ASSOCIADOS

PRIVATE PRACTITIONER

AGRICULTURA E SERVIÇOS

THE MIRANDA ALLIANCE

& ASSOCIADOS

NASCIMENTO

Virna Neves

Zerna Nezef

Ana Posser

Anastácio Oliveira

POSSER DA COSTA

POSSER DA COSTA

Ilma Salvaterra

EMPRESAS

Vitor Santos

Ivan Krsikapa

Zach Kuvizić

Kosta D. Lazic

Ružica Mačukat

AGENCY (SBRA)

Miladin Maglov

AGENCY (SBRA)

Djordje Mijatov

LAW OFFICE ILIĆ

Milena Mitić

Veliko Nešić

Dimitrije Nikolić

Djurdje Ninković

Boiana Noskov

Zvonko Obradović

AGENCY (SRRA)

Igor Oljačić

Stefan Pavlovic

Časlav Petrović

Jasmina Petrović

Mihajlo Prica

Branka Rajicic

Branimir Rajsic

I AW FIRM

Marko Repić

Sonia Sehovac

I AW OFFICE

Stoian Semiz

LAW OFFICE

Marko Srdanović

Miriana Stankovic

CONSULTING GROUP

DEVELOPMENT

CONSULTING D.O.O.

KARANOVIĆ & NIKOLIC

CITY OF BELGRADE,

SERBIAN BUSINESS REGISTERS

ADVOKATSKA KANCFLARIJA

MLADENOVIC & STANKOVIC

INTERNATIONAL LAW FIRM

ZAVIŠIN SEMIZ & PARTNERS

URBANISM DEPARTMENT

PRICA & PARTNERS LAW OFFICE

PRICEWATERHOUSECOOPERS

ADVOKATSKA KANCELARIJA OLIACIC & TODOROVIC

ŽIVKOVIĆ & SAMARDŽIĆ

ZAVIŠIN SEMIZ & PARTNERS

Neda Spajić ŽIVKOVIĆ & SAMARDŽIĆ

MUNICIPALITY OF SURCIN

IN COOPERATION WITH ROKAS

OLIACIC & TODOROVIC

WOLF THEISS

Predrag Milenković

DRAŽIĆ, BEATOVIĆ &

PARTNERS LAW OFFICE

KN KARANOVIĆ & NIKOLIĆ

MLADENOVIC & STANKOVIC

INTERNATIONAL LAW FIRM

GEBRUDER WEISS D.O.O.

NINKOVIĆ LAW OFFICE

IN COOPERATION WITH ROKAS

PRICA & PARTNERS LAW OFFICE

Aleksandar Mladenović

Aleksandar Mančev

Milan Lazić

NINKOVIĆ LAW OFFICE

KUVIZIC & TADIC LAW OFFICE

LAW OFFICE KOSTA D. LAZIC

KN KARANOVIĆ & NIKOLIĆ

SERBIAN BUSINESS REGISTERS

SERBIAN BUSINESS REGISTERS

PRICA & PARTNERS LAW OFFICE

Wisam AlSindi ALSINDI LAW FIRM

Abdullah Alsowayan SAUDI ARABIAN MONETARY AGENCY

Hussain Alsudairy MINISTRY OF MUNICIPAL AND RURAL AFFAIRS

Faisal Alzamil EVERSHEDS LAW FIRM

Haroon Ansary PWC SAUDI ARABIA

Lamisse Bajunaid ALSINDI LAW FIRM

John Balouziyeh DENTONS

Nada Bashammakh ALSINDI LAW FIRM

Piyush Bhandari INTUIT MANAGEMENT CONSULTANCY

Priyanka Bhandari INTUIT MANAGEMENT CONSULTANCY

Kamal El-Batnigi KPMG

Emad El-Hout ALFANAR PRECAST

Majed Mohammed Garoub LAW FIRM OF MAJED M GAROUR

Fehem Hashmi CLIFFORD CHANCE

Amgad Husein DENTONS

Christopher H. Johnson JOHNSON & PUMP IN ASSOCIATION WITH AL-SHARIF LAW FIRM

Zaid Mahayni SEDCO HOLDING

Mohammed Majed AlQahtani UNIFIED REGISTRY - MINISTRY OF COMMERCE & INDUSTRY

Justin McGettigan *KPMG* 

Rukn Eldeen Mohammed OMRANIA & ASSOCIATES

Humaid Mudhaffr SAUDI CREDIT BUREAU - SIMAH

Grahame Nelson AL TAMIMI & COMPANY ADVOCATES & LEGAL CONSULTANTS

Johnson Rajan INTUIT MANAGEMENT CONSULTANCY

Faisal Saad Al-Bedah SAUDI ARABIA CUSTOMS

Emad Salameh AL TAMIMI & COMPANY ADVOCATES & LEGAL CONSULTANTS

Muhammad Anum Saleem EVERSHEDS LAW FIRM

Subahi Mohammed Subahi AL-GHAZZAWI PROFESSIONAL ASSOCIATION

Mohammed Yaghmour PWC SAUDI ARABIA

Soudki Zawaydeh PWC SAUDI ARABIA

### SENEGAL

BCEAO

TAX & LEGAL SA

CREDITINFO VOLO Baba Aly Barro PRICEWATERHOUSECOOPERS

Mamadou Berthe ATELIER D'ARCHITECTURE

Ibrahima Diagne GAINDE 2000

Amadou Diouldé Diallo MINISTÈRE DE L'URBANISME ET DE L'ASSAINISSEMENT

Abdoul Aziz Dieng CENTRE DE GESTION AGRÉE DE DAKAR

Malick Dieng CAFIJEX

> Alioune Badara Diop ONAS

Amadou Diop GAINDE 2000

Angelique Pouye Diop APIX AGENCE CHARGÉE DE LA PROMOTION DE L'INVESTISSEMENT ET DES GRANDS TRAVAUX

Fodé Diop ART INGÉNIERIE SUARL Medieumbe Diouf

ONAS Abdoulaye Drame CABINET ABDOULAYE DRAME Fama de Sagama Fall Gueye

ONAS Ibrahim Fave

SCI LA PROMOBILIERE Moustapha Faye

SOCIÉTÉ CIVILE PROFESSIONNELLE D'AVOCATS FRANÇOIS SARR & ASSOCIÉS

Catherine Faye Diop ORDRE DES ARCHITECTES DU SÉNÉGAL

Balla Gningue SCP MAME ADAMA GUEYE & ASSOCIÉS

Antoine Gomis SCP SENGHOR & SARR, NOTAIRES ASSOCIÉS

Matthias Hubert PRICEWATERHOUSECOOPERS TAX & LEGAL SA Abdou Kader Konaté

*ARCHITECTE DPLG* Malick Kandji *APIX AGENCE CHARGÉE* 

DE LA PROMOTION DE L'INVESTISSEMENT ET DES GRANDS TRAVAUX

Abdou Dialy Kane CABINET MAÎTRE ABDOU DIALY KANE

Mahi Kane PRICEWATERHOUSECOOPERS TAX & LEGAL SA

Sidy Kanoute AVOCAT À LA COUR

Mouhamed Kebe GENI & KEBE

Mamadou Lamine Ba *APIX* 

Doudou Charles Lo FINKONE TRANSIT SA Cheikh Loum Pouye FINKONE TRANSIT SA Mamadou Mbaye

SCP MAME ADAMA GUEYE & ASSOCIÉS Ngouda Mbaye

HECTO ENERGY Saliou Mbaye HECTO ENERGY

Birame Mbaye Seck DIRECTION DU DEVELOPPEMENT URBAIN

Elodie Dagneaux Ndiaye APIX AGENCE CHARGÉE DE LA PROMOTION DE L'INVESTISSEMENT ET DES GRANDS TRAVAUX

Sadel Ndiaye SCP NDIAYE & MBODJ

Absatou Ndiaye Samaké GENI & KEBE

Moustapha Ndoye CABINET MAITRE MOUSTAPHA NDOYE

Macoumba Niang REGISTRE DU COMMERCE ET DU CREDIT MOBILIER

Herinjiva Tahirisoa Rakotonirina

Abibatou Samb-Diouck ETUDE SAMB-DIOUCK

François Sarr SOCIÉTÉ CIVILE PROFESSIONNELLE D'AVOCATS FRANÇOIS SARR & ASSOCIÉS

Daniel-Sédar Senghor SCP SENGHOR & SARR, NOTAIRES ASSOCIÉS

Codou Sow-Seck GENI & KEBE

Ndatté Sy SENELEC

Ibra Thiombane CABINET JURAFRIK CONSEIL EN AFFAIRES (JCA)

Ndèye Khoudia Tounkara ETUDE ME MAYACINE TOUNKARA ET ASSOCIÉS

### SERBIA

HARRISONS Milos Anđelković WOLE THEISS

Senka Anđelković

NATIONAL ALLIANCE FOR LOCAL ECONOMIC DEVELOPMENT

Aleksandar Andrejic PRICA & PARTNERS LAW OFFICE

Aleksandar Arsic PRICEWATERHOUSECOOPERS CONSULTING D.O.O.

Vlado Babic AIR SPEED

Jovan Beara

Slavko Bingulac IMMORENT SINGIDUNUM D.O.O.

Jelena Bojovic NATIONAL ALLIANCE FOR LOCAL ECONOMIC DEVELOPMENT

Bojana Bregovic WOLF THEISS Milan Brkovic ASSOCIATION OF SERBIAN BANKS

Marina Bulatovic WOLF THEISS

Marija Čabarkapa AVS LEGAL

Ana Čalić Turudija PRICA & PARTNERS LAW OFFICE Dragoljub Cibulić

BDK ÁDVOKATI Vladimir Dabić THE INTERNATIONAL

CENTER FOR FINANCIAL MARKET DEVELOPMENT Marina Dacijar

BELGRADE COMMERCIAL COURT

Milan Dakic BDK ADVOKATI

Jovica Damnjanovic DEVELOPMENT CONSULTING GROUP

Vladimir Dašić BDK ADVOKATI

Gili Dekel

Lidija Djeric LAW OFFICES POPOVIC, POPOVIC & PARTNERS

Uroš Djordjević ŽIVKOVIĆ & SAMARDŽIĆ LAW OFFICE

PRICEWATERHOUSECOOPERS

Zeljko Djuric CONTINENTAL WIND Jelena Kuveliic Dmitric

CONSULTING D.O.O.

DRAŽIĆ, BEATOVIĆ &

PARTNERS LAW OFFICE

NEWTON LAW GROUP

LAW OFFICES JANKOVIĆ,

ŽIVKOVIĆ & SAMARDŽIĆ

PRICA & PARTNERS LAW OFFICE

PRICA & PARTNERS LAW OFFICE

Jovana Gavrilovic

Jelena Gazivoda

POPOVIĆ & MITIĆ

Danica Gligorijevic

Miloš Ilić

LAW OFFICE

Ana Jankov

Irena Kalmić

BDK ADVOKATI

Dušan Karalić

Marija Karalić

Milica Košutić

POPOVIĆ & MITIĆ

Vidak Kovacevic WOLF THEISS

BDK ADVOKATI

Mihajlo Jovanović

ADVÓKATSKA KANCELARIJA

A.D. INTEREUROPA, BELGRADE

OLIACIC & TODOROVIC

Nemanja Kačavenda

DMK TAX & FINANCE

DMK TAX & FINANCE

LAW OFFICES JANKOVIĆ,

Marko Janicijevic TOMIC SINDJELIC

GROZA LAW OFFICE

Dragan Draca

Iliia Drazic

Dragan Gajin

288 DOING BUSINESS 2018

Dragana Stanojević USAID BUSINESS ENABLING PROJECT - BY CARDNO EMERGING MARKETS USA LTD.

Milica Stojanović LAW OFFICES JANKOVIĆ, POPOVIĆ & MITIĆ

Petar Stojanović JOKSOVIC, STOJANOVIĆ AND PARTNERS

Nikola Sugaris ZAVIŠIN SEMIZ & PARTNERS

Robert Sundberg DEVELOPMENT CONSULTING GROUP

Marko Tesanovic WOLF THEISS

Ana Tomic JOKSOVIC, STOJANOVIĆ AND PARTNERS

Jovana Tomić ŽIVKOVIĆ & SAMARDŽIĆ LAW OFFICE

Snežana Tosić SERBIAN BUSINESS REGISTERS AGENCY (SBRA)

Goran Vucic JOKSOVIC, STOJANOVIĆ AND PARTNERS

Srećko Vujaković MORAVCEVIC, VOJNOVIC & PARTNERS IN COOPERATION WITH SCHOENHERR

Tanja Vukotić Marinković SERBIAN BUSINESS REGISTERS AGENCY (SBRA)

Milena Vuković Buha AJILON SOLUTIONS

Miloš Vulić PRICA & PARTNERS LAW OFFICE

Djordje Zejak BDK ADVOKATI

Miloš Živković ŽIVKOVIĆ & SAMARDŽIĆ LAW OFFICE

Igor Živkovski ŽIVKOVIĆ & SAMARDŽIĆ LAW OFFICE

## SEYCHELLES

PUBLIC UTILITIES CORPORATION

Fanette Albert SEYCHELLES PLANNING AUTHORITY

Clifford Andre LAW CHAMBER OF CLIFFORD ANDRE

Justin Bacharie ELECTRICAL CONSULTANT SEYCHELLES

Karishma Beegoo *APPLEBY* 

Terry Biscornet SEYCHELLES PLANNING AUTHORITY

Cyril Bonnelame OCEANA FISHERIES

Juliette Butler *APPLEBY* 

Petar Chakarov HEALY CONSULTANTS GROUP PLC

Francis Chang-Sam LAW CHAMBERS OF FRANCIS CHANG-SAM Alex Ellenberger ADD LOCUS ARCHITECTS LTD. Joseph Francois

SEYCHELLES PLANNING AUTHORITY Bernard Georges

GEORGES & GEORGES Fred Hoareau COMPANY AND

LAND REGISTRY Brian Julie

BRYAN JULIE LAW CHAMBERS Conrad Lablache

PARDIWALLA TWOMEY LABLACHE Alison Lister

SEYCHELLES REVENUE COMMISSION

Carlos Loizeau CENTRAL BANK OF SEYCHELLES Malcolm Moller APPLEBY Marcus Naiken HUNT, DELTEL & CO. LTD. Margaret Nourice

STAMP DUTY COMMISSION Brian Orr MEJ ELECTRICAL

Zara Pardiwalla PARDIWALLA TWOMEY

LABLACHE Wendy Pierre

COMPANY AND LAND REGISTRY Victor Pool OFFICE OF THE ATTORNEY GENERAL Lisa Rouillon

ATTORNEY-AT-LAW Serge Rouillon ATTORNEY-AT-LAW

Divino Sabino PARDIWALLA TWOMEY LABLACHE

Veerghese Samuel OFFICE OF THE ATTORNEY GENERAL

Anthony Savy de St. Maurice AQUARIUS SHIPPING AGENCY LTD. Kieran B. Shah

BARRISTER & ATTORNEY-AT-LAW

Brohnsonn Winslow WINSLOW NAYA CONSULTING

#### SIERRA LEONE

Amos Odame Adjei PWC GHANA

Alfred Akibo-Betts NATIONAL REVENUE AUTHORITY Padrina Ardua Annan

PWC GHANA Awoonor Renner

BCAR - BEACARD CHAMBERS AWOONOR RENNER Gideon Ayi-Owoo PWC GHANA

lsiaka Balogun KPMG

Abdul Akim Bangura ASSOCIATION OF CLEARING AND FORWARDING AGENCIES SIERRA LEONE Mallay F. Bangura ELECTRICITY DISTRIBUTION AND SUPPLY AUTHORITY

Philip Bangura BANK OF SIERRA LEONE Ayesha Bedwei

PWC GHANA Adiatu Iyamide Betts

KPMG Anthony Y. Brewah BREWAH & CO.

Nicholas Colin Browne-Marke

Siman Mans Conteh INCOME TAX BOARD OF APPELLATE COMMISSIONERS Kwesi Amo Dadson

PWC GHANA Samiria Decker

CLAS CONSULT LTD. Momoh Dumbuya ELECTRICITY DISTRIBUTION AND SUPPLY AUTHORITY

Manilius Garber JARRETT-YASKEY, GARBER & ASSOCIATES: ARCHITECTS (JYGA)

Francis Kwame Gerber HALLOWAY & PARTNERS SOLICITORS

Cyril Jalloh NATIONAL SOCIAL SECURITY AND INSURANCE TRUST

Mohamed Jalloh AKIM AND SATU C&F AGENCY Ahmed Yassin Jallo-Jamboria

Ransford Johnson LAMBERT & PARTNERS, PREMIERE CHAMBERS

Jerrie Kamara KPMG

Alieyah Keita

Patrick Syl Kongo NATIONAL REVENUE AUTHORITY

Lansana Kotor-Kamara FAST TRACK COMMERCIAL COURT

George Kwatia PWC GHANA

Millicent Lewis-Ojumu CLAS CONSULT LTD.

Michala Mackay CORPORATE AFFAIRS COMMISSION OF SIERRA LEONE

Ibrahim Mansaray FAST TRACK COMMERCIAL COURT

Clifford Marcus-Roberts KPMG

Tamba P. Ngegba MINISTRY OF WORKS HOUSING AND INFRASTRUCTURE (MWH&I)

Francis Nyama ELECTRICITY DISTRIBUTION AND SUPPLY AUTHORITY

Afolabi Oluwole CUSTOMERWORTH

Eduard Parkinson ELECTRICITY DISTRIBUTION AND SUPPLY AUTHORITY

Alusine Sesay JUDICIARY OF SIERRA LEONE Sahid Mohammed Sesay SERRY KAMAL & CO

Mohamed Sherrington Samura ELECTRICITY GENERATION AND TRANSMISSION COMPANY (EGTC) Vivian Solomon Kohe Hasan

REED SMITH

MINISTRY OF MANPOWER

RAJAH & TANN SINGAPORE LLP

**BUILDING & CONSTRUCTION** 

Wong Kum Hoong ENERGY MARKET AUTHORITY

RSP ARCHITECTS PLANNERS

& ENGINEERS (PTE) LTD.

ACCOUNTING & CORPORATE REGULATORY

CORPORATE REGULATORY

INLAND REVENUE AUTHORITY

RAJAH & TANN SINGAPORE LLP

RAJAH & TANN SINGAPORE LLP

WONG TAN & MOLLY LIM LLC

NEXIA TS TAX SERVICES

WONG PARTNERSHIP LLP

CORPORATE REGULATORY

BUILDING & CONSTRUCTION

PH CONSULTING PTE. LTD.

Wai Hui Ling BUILDING & CONSTRUCTION

BUILDING & CONSTRUCTION

NEXIA TS TAX SERVICES

AUTHORITY, ACRA

AUTHORITY, ACRA

ACCOUNTING &

Jay Jay JUST R. TRANSPORT

ENTERPRISE PTE. LTD.

Chong Kah Kheng

Poh Chee Kai

Soo How Koh

Huen Poh Lai

K. Latha

Dave Lau

Yvonne Lay

Lee Lay See

Eng Beng Lee

Yuan Lee

Edwin Leow

Yik Wee Liew

Joshua Lim

Kenneth Lim

AUTHORITY

William Lim

AUTHORITY

Joseph Liow

STRAITS LAW

Eugene Luah

DREW NAPIER

AUTHORITY

Loh Meiling

Nikisha Mirpuri

PWC SINGAPORE

DNKH LOGISTICS

REED SMITH

Girish Naik

Daryl Ng

PTE. LTD

Chang Bek Mei

Meng May Lim

Pena Hona Lim

CREDIT BUREAU

SINGAPORE PTE. LTD.

ACCOUNTING &

AUTHORITY, ACRA

ALLEN & GLEDHILL LLP

PTF ITD

OF SINGAPORE

PWC SINGAPORE

AUTHORITY

Kaiwei Ho

SUPREME COURT OF SIERRA LEONE

Millicent Stronge DELUXE CHAMBER

Donald Samuel Williams NATIONAL REVENUE AUTHORITY (NRA), LARGE TAXPAYERS OFFICE (LTO), DOMESTIC TAX DEPARTMENT (DTD)

Oluyemisi Williams CLAS CONSULT LTD.

Prince Williams CORPORATE AFFAIRS COMMISSION OF SIERRA LEONE

## SINGAPORE

MINISTRY OF TRADE & INDUSTRY STATE COURTS

Lim Ah Kuan SP POWERGRID LTD.

Yvonne Ang PUBLIC UTILITIES BOARD

Caroline Berube HJM ASIA LAW & CO LLC

Piyush Bhandari INTUIT MANAGEMENT CONSULTANCY

Priyanka Bhandari INTUIT MANAGEMENT CONSULTANCY

Andrew Chan ALLEN & GLEDHILL LLP

Ewe Jin Chan ECAS CONSULTANT PTE. LTD.

Jason Chan ALLEN & GLEDHILL LLP

Tan Chau Yee HARRY ELIAS PARTNERSHIP

POLARIS LAW CORPORATION

YC Chee *RSM CHIO LIM LLP* Hooi Yen Chin

SP POWERGRID LTD.

Chee Beow Chna

CORPORATION LTD.

INSOLVENCY AND PUBLIC

CHIP ENG SENG

Eng Christopher

TRUSTEE'S OFFICE

TAN PENG CHIN LLC

TETRAFLOW PTE LTD.

BUILDING & CONSTRUCTION

Charmaine Deng

CREDIT BUREAU

SINGAPORE PTE. LTD.

ENVIRONMENT AGENCY

Kit Min Chye

Kamil Dada

AUTHORITY

Joseph Foo

Sandy Foo

DRFW NAPIFR

THE NATIONAL

Miah Fok

Na Chin Lock

Beng Hong Ong WONG TAN & MOLLY LIM LLC Teo Han Ping

MINISTRY OF MANPOWER Mark Quek ALLEN & GLEDHILL LLP

Teck Beng Quek LAND TRANSPORT AUTHORITY

Johnson Rajan INTUIT MANAGEMENT CONSULTANCY

Lim Bok Hwa Sandy JUST R. TRANSPORT ENTERPRISE PTE. LTD.

Jimmy Soh YUSEN LOGISTICS SINGAPORE PTE LTD.

Hak Khoon Tan ENERGY MARKET AUTHORITY

Henry Tan NEXIA TS TAX SERVICES PTE. LTD.

Kristy Tan ALLEN & GLEDHILL LLP

Martin Tan URBAN REDEVELOPMENT AUTHORITY

Tav Lek Tan PWC SINGAPORE

Yong Seng Tay ALLEN & GLEDHILL LLP

Joo Heng Teh TEH JOO HENG ARCHITECTS

Siu Ing Teng SINGAPORE LAND AUTHORITY

Edwin Tong ALLEN & GLEDHILL LLP

Keam Tong Wong WOH HUP PRIVATE LIMITED

Kok Siong Wong STEVEN TAN RUSSELL BEDFORD PAC - MEMBER OF RUSSELL BEDFORD INTERNATIONAL

Siew Kwong Wong ENERGY MARKET AUTHORITY Isaac Yong FIRE SAFETY & SHELTER

DEPARTMENT

l in 7han REED SMITH

Yin 7ili BUILDING & CONSTRUCTION AUTHORITY

## SLOVAK REPUBLIC

ZÁRECKÝ ZEMAN

Beáta Babačová ČECHOVÁ & PARTNERS S.R.O.

Ján Budinský CRIF - SLOVAK CREDIT BUREAU, S.R.O.

Peter Čavojský CLS ČAVOJSKÝ & PARTNERS, S.R.O

Katarína Čechová ČECHOVÁ & PARTNERS S.R.O.

Tomas Cermak WFINHOLD LEGAL

Tomáš Cibuľa WHITE & CASE S.R.O.

Peter Drenka HAMALA KLUCH VÍGLASKÝ S.R.O.

Jan Dvorecky SCM LOGISTICS S.R.O.

Matúš Fojtl GEODESY, CARTOGRAPHY AND CADASTRE AUTHORITY

SOUIRE PATTON BOGGS

HAMALA KLUCH VÍGLASKÝ S R O

Tatiana Hlušková MINISTRY OF ECONOMY

WHITE & CASE S.R.O.

Miroslav Jalec ZÁPADOSLOVENSKÁ

Mária Juraševská PWC SLOVAKIA

Michaela Jurková

ZUKALOVÁ - ADVOKÁTSKA KANCELÁRIA S.R.O. Marián Kapec

WHITE & CASE S.R.O. Martin Kluch ΗΑΜΑΙΑ ΚΙΠΟΗ

Ivan Kolenič ČECHOVÁ & PARTNERS S.R.O.

Roman Konrad PROFINAM SRO

Miroslav Kopac NATIONAL BANK OF SLOVAKIA

PARTNERS, S.R.O

NOTARSKA KOMORA

Gabriela Kubicová PWC SLOVAKIA

AK, S.R.O.

WHITE & CASE S.R.O.

PWC SLOVAKIA Petra Murínová

DISTRIBUČNÁ AS

JNC LEGAL S.R.O.

Andrea Olšovská PRK PARTNERS S.R.O.

Simona Rapavá WHITE & CASE S.R.O.

AK, S.R.O.

PWC SLOVAKIA Nikoleta Scasna

PWC SLOVAKIA

Marek Follrich

Roman Hamala

Peter Hodál

Veronika Hrušovská PRK PARTNERS S.R.O.

Lucia Huntatová JNC LEGAL S.R.O.

DISTRIBUČNÁ AS

ČECHOVÁ & PARTNERS S.R.O. Tomáš Kamenec

ZÁPADOSLOVENSKÁ DISTRIBUČNÁ AS Kristina Klenova

VÍGLASKÝ S.R.O.

Jakub Kováčik CLS ČAVOJSKÝ &

Karol Kovács SLOVENSKEJ REPUBLIKY

Soňa Lehocká ALIANCIAADVOKÁTOV

Alex Medek

Nina Molcanova

DEDÁK & PARTNERS

Miloš Nagy ZÁPADOSLOVENSKÁ

Jaroslav Niznansky

Gerta Sámelová-Flassiková ΑΠΑΝCΙΑΑDVOKÁTOV

Zuzana Satkova

Michal Simunic ČECHOVÁ & PARTNERS S.R.O. Jaroslav Škubal

PRK PARTNERS S.R.O. Jakub Vojtko

JNC LEGAL S.R.O. Otakar Weis

Christiana Serugova

PWC SLOVAKIA

Nina Kristarič

Uroš Križanec

SKM LAW FIRM

Sabina Lamut

LAMUTS D.O.O

Borut Leskovec

Miroslav Marchev

Matiaž Miklavčič

Nastia Merlak

SODODOO

Eva Možina

SCHOENHERR

Domen Neffat

Mateia Odar

Neli Okretič

Ela Omersa

Sonja Omerza

DFIOITTE

Aliaz Perme

Petra Plevnik

NOTARIAT

DEI OITTE

Vesna Ložak

IADEK & PENSA D O O - O P

JADEK & PENSA D.O.O. - O.P.

ODVETNISKA DRUZRA NEFEAT

Jera Majzelj ODVETNIKI ŠELIH & PARTNERJI

JADEK & PENSA D.O.O. - O.P.

PWC SVETOVANJE D.O.O.

Bojan Mlaj ENERGY AGENCY OF THE

ODVETNISKA DRUZBA NEFFAT

ODVETNIKI ŠELIH & PARTNERJI

IADEK & PENSA DOO - OP

FABIANI, PETROVIČ, JERAJ, REJC ATTORNEYS-AT-LAW LTD.

Nataša Pipan-Nahtigal ODVETNIKI ŠELIH & PARTNERJI

ODVETNIKI ŠELIH & PARTNERJI

JADEK & PENSA D.O.O. - O.P.

JADEK & PENSA D.O.O. - O.P.

Andreja Škofič Klanjšček

NOTARY OFFICE KOŠAK

SUPREME COURT OF THE

ODVETNIKI ŠELIH & PARTNERJI

REPUBLIC OF SLOVENIA

Katarina Vodopivec

SUPREME COURT OF THE

REPUBLIC OF SLOVENIA

Irena Vodopivec Jean

BANK OF SLOVENIA

LAW FIRM MIRO SENICA

AND ATTORNEYS LTD.

Bojan Podgoršek

Anja Primožič

Špela Remec

Patricija Rot

Sanja Savič

Bostjan Sedmak

Branka Sedmak

Nives Slemenjak

SCHOENHERR

Gregor Stroiin

Tilen Terlep

ODVETNIK SEDMAK

DELOITTE

DELOITTE

Rok Starc

Jasmina Rešidović

NOTARY OFFICE KOŠAK

REPUBLIC OF SLOVENIA

PWC SLOVAKIA

Katarina Zaprazna PWC SLOVAKIA

Michal Záthurecký WHITE & CASE S.R.O.

Miroslav Zaťko ČECHOVÁ & PARTNERS S.R.O. Dagmar Zukalová

ACKNOWLEDGMENTS

FABIANI, PETROVIČ, JERAJ, REJC ATTORNEYS-AT-LAW ITD

BDO SVETOVANIE D O O

JADEK & PENSA D.O.O. - O.P.

JADEK & PENSA D.O.O. - O.P.

SOLOMON ISLANDS

Ana Vran

Katja Wostner

Petra Zapušek

Nina Žefran

Tina Žvanut Mioč

CREDIT & DATA

BUREAU LIMITED

MINISTRY OF LAND,

HOUSING AND SURVEY

PACIFIC ARCHITECTS LTD.

Agnes Atkin

Don Boykin

Julie Haro

SOL - LAW

Anthony Frazier

COMPANIES LTD.

John Katahanas

Sebastian Keso

Judy Kirchner

Silverio Lene

Wayne Morris

SOL - LAW

TRADCO SHIPPING

BJS AGENCIES LTD.

MORRIS & SOJNOCKI

Maurice Nonipitu

KRAMER AUSENCO

Andrew Radclyffe

John Sullivan

Makario Tagini

GLOBAL LAWYERS

BARRISTERS & SOLICITOR

Whitlam K. Togamae

WHITLAM K TOGAMAE

Abdul Rahmad Haji Abdalla

ADMINISTRATION -MUNICIPALITY OF MOGADISHU

Abdikarin Mohamed Ahmed

HORN LEGAL CONSULTING

HORN LEGAL CONSULTING

HORN LEGAL CONSULTING

SIMATECH INTERNATIONAL -

Marvan Ahmed Harun

SOL - LAW

LAWYERS

Yolande Yates

SOMALIA

Abdalla

SERVICES

SERVICES

SERVICES

Mohamed Ali

SIMA MARINE LTD.

GOH & PARTNERS

BANADIR REGIONAL

MINISTRY OF LABOUR AND SOCIAL AFFAIRS

Ismail Abdullahi

Tahlil H Ahmed

CHARTERED ACCOUNTANTS

Gregory Joseph Sojnocki MORRIS & SOJNOCKI

CHARTERED ACCOUNTANTS

PREMIERE GROUP OF

DFI OITTF

289

ZUKALOVÁ - ADVOKÁTSKA KANCELÁRIA S.R.O.

# **SLOVENIA**

Mojca Fakin

Ana Filipov

Pavle Flere

DFI OITTE

Aleksander Ferk

FILIPOV O.P.D.O.O.

Alenka Gorenčič

Mia Gostinčar

Eva Gostisa

Nika Bosnič ODVETNIKI ŠELIH & PARTNERJI Maša Drkušić ODI LAW FIRM Andrej Ekart LOCAL COURT MARIBOR

FABIANI, PETROVIČ, JERAJ, REJC ATTORNEYS-AT-LAW LTD.

PWC SVETOVANIE D.O.O.

LAW FIRM MIRO SENICA

Hermina Govekar Vičič

LAW FIRM MIRO SENICA

PWC SVETOVANIE D.O.O.

AND ATTORNEYS I TD

BANK OF SLOVENIA

Damijan Gregorc

Barbara Hočevar

Branko Ilić

ODI LAW FIRM

Andraž Jadek

ODI LAW FIRM

Andrej Jarkovič

JARKOVIČ LTD.

Jernej Jeraj

Boris Kastelic

Lovro Kleindienst

Sašo Koderman

Gregor Kovačič

Neža Kranjc

Miro Košak

ODVETNIK SEDMAK

LAW FIRM JANEŽIČ &

FABIÁNI, PETROVIČ, JERAJ,

FINANCIAL INSTITUTION OF

THE REPUBLIC OF SLOVENIA

TRANSOCEAN SHIPPING

NOTARY OFFICE KOŠAK

JADEK & PENSA D.O.O. - O.P.

ODVETNIKI ŠELIH & PARTNERJI

REJC ATTORNEYS-AT-LAW LTD.

Matjaž Jan

JADEK & PENSA D.O.O. - O.P.

AND ATTORNEYS LTD.

Daud Ali Abdulle HOLAC CONSTRUCTION COMPANY

Abdulkadir Ali Adow MAYOR'S OFFICE AT THE MUNICIPALITY OF MOGADISHU

Bile Dhoore EAST AFRICA MODERN ENGINEERING COMPANY (EAMECO)

Abdi Abshir Dorre SOMALI CHAMBER OF COMMERCE & INDUSTRY

Mohamed Dubad EAST AFRICA MODERN ENGINEERING COMPANY (FAMECO)

Hassan Mohammed Farah HOLAC CONSTRUCTION COMPANY

Omar Mohamed Farah HOLAC CONSTRUCTION COMPANY

Abdiwahid Osman Haji MOGADISHU LAW OFFICE

Mahad Hassan HORN LEGAL CONSULTING SERVICES

Mahdi Hassan DARYEEL SHIPPING AND FORWARDING

Sadia Hassan

Abdirahman Hassan Wardere MOGADISHU UNIVERSITY

Hassan Abukar Hirabe HOLAC CONSTRUCTION COMPANY

Said Mohamed Hussein MINISTRY OF COMMERCE & INDUSTRY

Ahmed Jama Kheire ADAMI GENERAL SERVICE

Godfrey Maina Macharia Ahmed Mahmoud

Abdiwahid Mohamed SOMALI CHAMBER OF COMMERCE & INDUSTRY

Mariam Mohamed

Bashir Mohamed Sheikh MOGADISHU UNIVERSITY

Ali Mohamud Mahadalle HIJAZ CLEARANCE AND FORWARDING SERVICE

Samia Saciid EAST AFRICA MODERN ENGINEERING COMPANY (EAMECO)

Hassan Yussuf INTERNATIONAL BANK OF SOMALIA

## SOUTH AFRICA

BIDVEST PANALPINA LOGISTICS PINSENT MASONS AFRICA LLP

Douglas Ainslie

Nicolaos Akritidis PARADIGM ARCHITECTS

Okyerebea Ampofo-Anti WEBBER WENTZEL

Kobus Blignaut ATTORNEY

Zamadeyi Cebisa WEBBER WENTZEL Brendon Christian BUSINESS LAW BC Haydn Davies

WEBBER WENTZEL Gretchen de Smit

Heather Dodd SAVAGE + DODD ARCHITECTS Anine Greef TRANSUNION Daneille Halters

TRANSUNION Nastascha Harduth WERKSMANS INC.

Julian Jones CLIFFE DEKKER HOFMEYR INC.

Tobie Jordaan CLIFFE DEKKER HOFMEYR INC.

J. Michael Judin JUDIN COMBRINCK INC. ATTORNEYS

Lisa Koenig TRANSUNION

> Jeffrey Kron NORTON ROSE FULBRIGHT SOUTH AFRICA

David Kruyer CONCARGO PTY. LTD.

Johnathan Leibbrandt WEBBER WENTZEL

Eric Levenstein WERKSMANS INC.

Shoayb Loonat ENUMERATE CONSULTING Kyle Mandy

PWC SOUTH AFRICA Venashrie Mannar

ADAMS & ADAMS Tiago Martins TRANSITEX GLOBAL LOGISTICS OPERATIONS PTY. LTD.

Patt Mazibuko CITY OF JOHANNESBURG -BUILDING DEVELOPMENT MANAGEMENT

Terrick McCallum BAKER & MCKENZIE

Katlego Mmuoe Azwindini Molaudzi

CITY OF JOHANNESBURG -BUILDING DEVELOPMENT MANAGEMENT

Laban Naidoo CITY OF JOHANNESBURG -BUILDING DEVELOPMENT MANAGEMENT

Graeme Palmer GARLICKE & BOUSFIELD INC.

Shannon Quinn JUDIN COMBRINCK INC. ATTORNEYS

Kwanele Radebe THE STANDARD BANK OF SOUTH AFRICA LIMITED

Malope Ramagaga *CITYPOWER* Lucinde Rhoodie *CLIFFE DEKKER HOFMEYR INC.* 

Wesley Rosslyn-Smith UNIVERSITY OF PRETORIA

BOWMANS David Short FAIRBRIDGES ATTORNEYS

**Richard Shein** 

Rajat Ratan Sinha RCS PVT. LTD. BUSINESS ADVISORS GROUP

Richard Steinbach NORTON ROSE FULBRIGHT SOUTH AFRICA

Danie Strachan ADAMS & ADAMS Zaidah Swart

WOLFSOHN AND ASSOCIATES Anton Theron

TONKIN CLACEY PRETORIA Paul Vermeulen

CITYPOWER Jean Visagie

PWC SOUTH AFRICA Rory Voller

COMPANIES AND INTELLECTUAL PROPERTY COMMISSION (CIPC)

Anthony Whittaker CITYPOWER

St. Elmo Wilken

Gareth Williams-Wynn KARTER MARGUB & ASSOCIATES Colin Wolfsohn WOLFSOHN AND ASSOCIATES

#### **SOUTH SUDAN**

Mufti Othaneil Akum MINISTRY OF JUSTICE Roda Allison Dokolo

LOMORO & CO. ADVOCATES Monyluak Alor Kuol

LIBERTY ADVOCATES LLP Jimmy Araba Parata

ENGINEERING COUNCIL OF SOUTH SUDAN

Gabriel Isaac Awow MINISTRY OF JUSTICE

Premal Bataviya INFOTECH GROUP

Leo Bouma NEWTON LAW GROUP

Soro Edward Eli IMPORT FORUM INTERNATIONAL LIMITED

Halim Gebeili NEWTON LAW GROUP

Ajo Noel Julius Kenyi AJO & CO. ADVOCATES Benson Karuiru

EY

Jimmy Kato JIREH SERVICES COMPANY LIMITED

Nawaz Khan SOUTH SUDAN ENGINEERING SOLUTIONS

Hellen Achiro Lotara NATIONAL MINISTRY OF LABOUR, PUBLIC SERVICE & HUMAN RESOURCES

DEVELOPMENT Monywiir Marial AJO & CO. ADVOCATES

Ramadhan A.M. Mogga RAMADHAN & LAW ASSOCIATES

Issa Muzamil JUBA ASSOCIATED ADVOCATES Peter Atem Ngor RHINO STARS Peter Pitya MINISTRY OF HOUSING

Lomoro Robert Bullen LOMORO & CO. ADVOCATES Pelayo de Salvador Morell

Iván Delgado González

DESALVADOR REAL

ESTATE LAWYERS

PÉREZ - ÎLORCA

Iván Escribano

Rossanna D'Onza

BAKER & MCKENZIE

J&A GARRIGUES SLP

EVERSHEDS NICEA

GÓMEZ-ACEBO &

Patricia Garcia

CUATRECASAS,

Adriadna Galimany

POMBO ABOGADOS

BAKER & MCKENZIE

GONCALVES PEREIRA

**BAKER & MCKENZIE** 

Borja García-Alamán

J&Á GARRIGUES SLP

J&A GARRIGUES SLP

NOTARIO DE BILBAO

Juan Ignacio Gomeza Villa

Alvaro González-Escalada

Flaminia González-Barba Bolza

Cristino Gomez

ARKITANDEM SL

Manuel Gomez

WHITE & CASE

David Grasa Graell

Carlos Hernández

METROPOLITANA DE

& ICONTAINERS.COM

URÍA & MENÉNDEZ

Gabriele Hofmann

Pablo Hontoria

PÉREZ - LIORCA

Juan Miguel Hernandez

MEMBER OF LEX MUNDI

FOURI AW ABOGADOS

Alejandro Huertas León

Guillermo Lillo Jaramillo

María Lourdes López Rivera

Esperanza Lopez Rodriguez

J&A GARRIGUES SLP

**I&A GARRIGUES SLE** 

URÍA & MENĖNDEZ,

J&A GARRIGUES SLP

Marina Lorente

Alberto Lorenzo

Joaquin Macias

ASHURST LLP

ASHURST I I P

Daniel Marín

Fernández

GÓMEZ-ACEBO &

POMBO ABOGADOS

Ignacio Martín Martín

CAZORLA ABOGADOS, SLP

BANCO DE ESPAÑA

Julio Isidro Lozano

Alberto Manzanares

Gregorio Marañon Medina

MARAÑON LONGORIA SL

LVA LUIS VIDAL + ARCHITECTS

MEMBER OF LEX MUNDI

PWC SPAIN

ADUANAS Y TRANSPORTES

LOGESTA

AGG

Herrera

Ignacio García Silvestre

Valentín García González

Julia Fernández Esteban

Jeremaih Sauka MINISTRY OF JUSTICE

James Tadiwe NATIONAL CONSULTANTS ASSOCIATION

Mut Turuk TURUK & CO.ADVOCATES

Daniel Wani ENGINEERING COUNCIL OF SOUTH SUDAN

Simon Patrick Wani AJO & CO. ADVOCATES

# **SPAIN**

EQUIFAX IBERICA MINISTERIO DE ECONOMÍA

INDUSTRIA Y COMPETITIVIDAD Basilio Aguirre

REGISTRO DE LA PROPIEDAD DE ESPAÑA Iñigo Alejandre

ASHURST LLP Maria Alonso

Javier Álvarez

ASOCIACION/

Irene Arévalo

WHITE & CASE

& ASSOCIADOS

Nuria Armas

Ana Armijo

ASHURST LLP

Denise Bejarano

PÉREZ - LIORCA

Monika Beltram

Vicente Bootello

Agustín Bou

SOLCAISUR S.L.

Antonio Bravo

EVERSHEDS NICEA

Laura Camarero

Lola Cano

BAKER & MCKENZIE

Rosalia Cambronero

DIRECCIÓN GENERAL

DEL ESPACIO PÚBLICO.

BANCO DE ESPAÑA

ELÉCTRICA SAU

PWC SPAIN

Ignacio Castrillón Jorge

Miguel Cruz Amorós

IBERDROLA DISTRIBUCIÓN

AYUNTAMIENTO DE MADRID

IAUSAS

J&A GARRIGUES SLP

MONEREO MEYER

MARINEL-LO ABOGADOS

Héctor Bouzo Cortejosa

J&A GARRIGUES SLP

COLEGIO NACIONAL DE

Serena Argente Escartín

RAPOSO BERNARDO

BANCO DE ESPAÑA

INGENIEROS DEL ICAI

DLA PIPER SPAIN

Angel Alonso Hernández URÍA & MENÉNDEZ, MEMBER OF LEX MUNDI

Alfonso Alvarado Planas DIRECCIÓN GENERAL DE INDUSTRIA, ENERGÍA Y MINAS

Jacobo Archilla Martín-Sanz

Marina Martinez BAKER & MCKENZIE

Jorge Martín-Fernández CLIFFORD CHANCE

Alberto Mata THE SPAIN AMERICAN BAR ASSOCIATION

José Manuel Mateo J&A GARRIGUES SLP

María Jesús Mazo Venero CONSEJO GENERAL DEL NOTARIADO

José María Menéndez Sánchez ASOCIACION/ COLEGIO NACIONAL DE INGENIEROS DEL ICAI

Valentín Merino López VALENTÍN MERINO AROUITECTOS SL

Alberto Monreal Lasheras PWC SPAIN

Pedro Manuel Moreira Dos Santos SCA LEGAL SLP

Enrique Moreno Serrano URÍA & MENÉNDEZ, MEMBER OF LEX MUNDI

Pedro Neira CAZORLA ABOGADOS, SLP

Àlex Nistal Vázquez MONEREO, MEYER & MARINEL-LO ABOGADOS SLP

Nicolás Nogueroles Peiró COLEGIO DE REGISTRADORES DE LA PROPIEDAD Y MERCANTII ES DE ESPAÑA

Rafael Núñez-Lagos de Miguel URÍA & MENÉNDEZ, MEMBER OF LEX MUNDI

Álvaro Felipe Ochoa Pinzón J&A GARRIGUES SLP

Juan Oñate LINKLATERS

Francisco Pablo DHL EXPRESS

Isabel Palacios CLIFFORD CHANCE

Daniel Parejo Ballesteros J&A GARRIGUES SLP

Julio Peralta de Arriba WHITE & CASE

Patricia Pila DLA PIPER SPAIN

María José Plaza ASOCIACION/ COLEGIO NACIONAL DE INGENIEROS DEL ICAI

Carlos Pol JAUSAS

Carolina Posse GÓMEZ-ACEBO & POMBO ABOGADOS

Ignacio Quintana Elena PWC SPAIN

Nelson Raposo Bernardo RAPOSO BERNARDO & ASSOCIADOS

Álvaro Rifá URÍA MENÉNDEZ

Javier Rodríguez GÓMEZ-ACEBO & POMBO ABOGADOS

Eduardo Rodríguez-Rovira URÍA & MENÉNDEZ, MEMBER OF LEX MUNDI

Álvaro Rojo J&A GARRIGUES SLP

> Javier Romeu TIBA INTERNACIONAL SA

Mireia Sabate BAKER & MCKENZIE Jaime Salvador

RUSSELL BEDFORD ESPAÑA AUDITORES Y CONSULTORES SL - MEMBER OF RUSSELL BEDFORD INTERNATIONAL

Eduardo Santamaría Moral J&A GARRIGUES SLP Pablo Santos Eita

DELOITTE ABOGADOS Marcos Soberón

LINKLATERS Raimon Tagliavini URÍA MENÉNDEZ

Francisco Téllez de Gregorio FOURLAW ABOGADOS

Adrián Thery J&A GARRIGUES SLP

Ivan Tintore Subirana METROPOLITANA DE ADUANAS Y TRANSPORTES & ICONTAINERS.COM

Alejandro Valls BAKER & MCKENZIE

Adrián Vázquez URÍA & MENÉNDEZ, MEMBER OF LEX MUNDI

Juan Verdugo J&A GARRIGUES SLP

J&A GARRIGUES SLP

#### SRI LANKA

Asanka Abeysekera *TIRUCHELVAM ASSOCIATES* Anushika Abeywickrama *F.J. & G. DE SARAM* Nihal Sri Ameresekere

CONSULTANTS 21 LTD. Nandi Anthony CREDIT INFORMATION

BUREAU OF SRI LANKA Surangi Arawwawala PWC SRI LANKA

Peshala Attygalle NITHYA PARTNERS

Harsha Cabral CHAMBERS OF HARSHA CABRAL

Dilmini Cooray D.L. & F. DE SARAM

Savantha De Saram D.L. & F. DE SARAM

Chamari de Silva F.J. & G. DE SARAM

Suvendrini Dimbulana D.L. & F. DE SARAM

Nilmini Ediriweera JULIUS & CREASY Manjula Ellepola

F.J. & G. DE SARAM Amila Fernando

JULIUS & CREASY Anjali Fernando

F.J. & G. DE SARAM Avomi Fernando

EMPLOYERS' FEDERATION OF CEYLON P.N.R. Fernando COLOMBO MUNICIPAL COUNCIL

Thuwaraka Ganeshan TIRUCHELVAM ASSOCIATES Thambippillai Gobalasingam DELOITTE

Jivan Goonetilleke D.L. & F. DE SARAM

Naomal Goonewardena NITHYA PARTNERS

Shehara Gunasekera F.J. & G. DE SARAM

M. Basheer Ismail DELOITTE

David Jacob FITS EXPRESS PVT. LTD.

Sonali Jayasuriya-Rajapakse D.L. & F. DE SARAM

Niral Kadawatharatchie FREIGHT LINKS INTERNATIONAL (PTE.) LTD.

Rajah Kadirgama FAST TRANSIT LOGISTICS PVT. LTD.

Charana Kanankegamage F.J. & G. DE SARAM

H.E.I. Karunarathna COLOMBO MUNICIPAL

COUNCIL Chamila Karunarathne

F.J. & G. DE SARAM Sankha Karunaratne

F.J. & G. DE SARAM Janaka Lakmal

CREDIT INFORMATION BUREAU OF SRI LANKA

Ishara Madarasinghe F.J. & G. DE SARAM

Sujeewa Mudalige PWC SRI LANKA

> Kandiah Neelakandan NEELAKANDAN & NEELAKANDAN

Abirami Nithiananthan TIRUCHELVAM ASSOCIATES

Nirosha Peiris TIRUCHELVAM ASSOCIATES

Priyantha Peiris COLOMBO MUNICIPAL COUNCIL

Dayaratne Perera COLOMBO MUNICIPAL COUNCIL

Nissanka Perera PWC SRI LANKA

W.A. Chulananda Perera DEPARTMENT OF CUSTOMS

Sunil Premarathna DEPARTMENT OF CUSTOMS

Nishan Premathiratne CHAMBERS OF HARSHA CABRAI

Sabaratnam Rajendran

DEPARTMENT OF CUSTOMS Rasheedha Ramjani

TIRUCHELVAM ÁSSOCIATES Hiranthi Ratnayake

PWC SRI LANKA

Sanjeewanie Ratnayake CREDIT INFORMATION BUREAU OF SRI LANKA Mohamed Rizni SPEED INTERNATIONAL FREIGHT SYSTEMS LTD. ACKNOWLEDGMENTS

MINISTRY OF SUSTAINABLE

DEVELOPMENT, ENERGY, SCIENCE AND TECHNOLOGY

GLITZENHIRN AUGUSTIN & CO.

ST. LUCIA

Clive Antoine

Natalie Augustin

Oswald Augustin

JOSEPH SHIPPING

SUPREME COURT

FLOISSAC FLEMING

Geoffrey Duboulay FLOISSAC FLEMING

Michael Duboulay

FLOISSAC FLEMING

RICHARD FREDERICK AND

**FINISTERRE ATTORNEYS** 

Brenda Floissac-Fleming FLOISSAC FLEMING

PETER I. FOSTER & ASSOCIATES

LYDIA FAISALS' CHAMBERS

& ASSOCIATES

& ASSOCIATES

& ASSOCIATES

Sylma Finisterre

& ASSOCIATES

Peter I. Foster

Carol J. Gedeon

Garth George

SERVICES LTD.

& ASSOCIATES

Natasha James

SUPREME COURT

John Larcher

Kareem Larcher

**Richard Peterkin** 

Candace Polius

Martin S. Renee

COMPANY

GRANT THORNTON

POLIUS & ASSOCIATES

RENEE'S CONSTRUCTION

Matthew T. Sargusingh

PROCUREMENT SERVICES

INTELLECTUAL PROPERTY

REGISTRY OF COMPANIES AND

TRI-FINITY ASSOCIATES

Catherine Sealys

INTERNATIONAL

Chala Smith

Finelle Smith

Avery Trim

GRANT THORNTON

MINISTRY OF PHYSICAL

AND URBAN RENEWAL

REMY & ASSOCIATES

DEVELOPMENT, HOUSING.

Leandra Gabrielle Verneuil CHAMBERS OF JENNIFER

Bradley Paul

EASTERN CARIBBEAN

CHANCERY CHAMBERS

ST. LUCIA ELECTRICITY

Chervl Goddard-Dorville

Claire Greene-Malaykhan

PETER I. FOSTER & ASSOCIATES

J.H. LARCHER'S ELECTRICS LTD.

J.H. LARCHER'S ELECTRICS LTD.

BRADLEY PAUL ASSOCIATES

FLOISSAC FLEMING

Lvdia Faisal

Judge Francis Belle

EASTERN CARIBBEAN

Sardia Cenac-Prospere

291

Heshika Rupasinghe *TIRUCHELVAM ASSOCIATES* Shane Silva

JULIUS & CREASY Priya Sivagananathan

JULIUS & CREASY A.H. Sumathipala

NEELAKANDAN & NEELAKANDAN

Harshana Suriyapperuma SECURITIES & EXCHANGE COMMISSION

J.M. Swaminathan JULIUS & CREASY

Shehara Varia F.J. & G. DE SARAM

G.G. Weerakkody COLOMBO MUNICIPAL

Charmalie Weerasekera *LAWYER* Oshani Wijewardena

D.L. & F. DE SARAM

JOHN WILSON PARTNERS

ST. KITTS AND NEVIS

John Wilson

Michella Adrien

MICHELLA ADRIEN

GRANT THORNTON

WEBSTER LAW FIRM

TROPICAL SHIPPING

Dahlia Joseph Rowe

ATTORNEYS-AT-LAW

Shaunette Pemberton

GRANT THORNTON

Steadroy Pemberton

R & T DESIGN-BUILD

Heidi Lynn Sutton

FIVE DIÁMOND SERVICES

CONSULTANTS GROUP LTD.

LAW OFFICES OF T.A.C.T.

LIBURD & H.D. SUTTON

Sanshe N.N. Thompson

ST. KITTS FLECTRICITY

HALIX CORPORATION

Larry Vaughan CUSTOMS AND EXCISE

DEPARTMENT

Deborah Tyrell

DEPARTMENT

WAIWYNLAW

Lennox Warner

AND PARTNER

LENNOX WARNER

Charles Wilkin QC

Collin Williams

ROYAL LOGISTICS

KELSICK, WILKIN & FERDINAND

Leonora Walwyn

INLAND REVENUE AUTHORITY

Rayana Dowden

Bernie Greaux

JOSEPH ROWE

Adeola Moore

COMPANY LTD

Tony Scatliffe II

Charlene Berry

SCOTIABANK

Neil Coates

THE LAW OFFICES OF

#### ST. VINCENT AND THE GRENADINES

CENTRAL WATER AND SEWERAGE AUTHORITY

ST. VINCENT ELECTRICITY SERVICES I TD

Kay R.A. Bacchus-Browne KAY BACCHUS-BROWNF CHAMBERS

Stanley DeFreitas DEFREITAS & ASSOCIATES

Vilma Diaz de Gonsalves CORPORATE SERVICES INC.

Theona R. Flizee-Stapleton COMMERCE & INTEL'ECTUAL PROPERTY OFFICE (CIPO)

Zhinga Horne Edwards LAW CHAMBERS OF ZHINGA HORNE EDWARDS

Stanley John ELIZABETH LAW CHAMBERS

Moulton Mayers MOULTON MAYERS ARCHITECTS

Martin Sheen COMMERCE & INTELLECTUAL PROPERTY OFFICE (CIPO)

Shelford Stowe MINISTRY OF HOUSING, INFORMAL HUMAN SETTLEMENTS, LANDS AND SURVEYS

Trevor Thompson TVA CONSULTANT

#### **SUDAN**

Omer Abdel Ati OMER ABDELATI LAW FIRM

Ali Abdelrahman Khalil SHAMI, KHALIL & SIDDIG ADVOCATES

Mohammed Abdullah Mohammed SDV LOGISTICS

Wala Hassan Aboalela EL KARIB & MEDANI ADVOCATES

Abdalla Abuzeid ABDALLA A. ABUZEID & ASSOCIATES

Mohamed Ibrahim Adam DR. ADAM & ASSOCIATES

Hatim Al Hag

Abdalla Bashir Ibrahim Alataya MAHMOUD ELSHEIKH OMER & ASSOCIATES ADVOCATES

Imtinan Ali CIASA

Omer El Sharif Abdulla EMIRATES ISLAMIC BANK

Ahmed Fldirdiri SUDANESE COMMERCIAL LAW OFFICE (SCLO)

Mohamed Elebodi CIASA

Ahmed M. Elhillali AMERICAN SUDANESE CONSULTING INC.

Mustafa Elshiekh CIASA

Hatim Elshoush EL BARKAL ENGINEERING COMPANY

Evhab Fadl MAHMOUD ELSHEIKH OMER & ASSOCIATES ADVOCATES

Huzeifa Fareed Ahmed Osman MAHMOUD ELSHEIKH OMER & ASSOCIATES ADVOCATES

Nazar Hamad AL SHAIEA COMPANY Amr Hamad Omar

EMIRATES ISLAMIC BANK Ahmed Hamoda Elnour

SUDAN ELECTRIC DISTRIBUTION COMPANY

Elwaleed Hussein CIASA

Mohamed Ibrahim SOMARAIN ORIENTAL CO.

Alaa Jalal Eldin Mohamed Ibrahim MAHMOUD ELSHEIKH OMER & ASSOCIATES ADVOCATES

Ahmed Mahdi MAHMOUD EI SHEIKH OMER & ASSOCIATES ADVOCATES

Ghada Mahmoud Elieedawi SOMARAIN ORIENTAL CO.

Tarig Mahmoud Elsheikh Omer MAHMOUD ELSHEIKH OMER & ASSOCIATES ADVOCATES

Amin Mekki Medani EL KARIB & MEDANI **ADVOCATES** 

Lamis Mohamed Abdalgadir Osman MAHMOUD ELSHEIKH OMER & ASSOCIATES ADVOCATES

Sayab Mohamed Osman Ibrahim Swar MAHMOUD ELSHEIKH OMER & ASSOCIATES ADVOCATES

Tarig Monim TM ADVISORY

> Tarig Mubarak EL KARIB & MEDANI ADVOCATES

Abdulhakim Omar SDV LOGISTICS

Ravan Omer OMER ABDELATI LAW FIRM **Enas Salih** 

SHAMI, KHALIL & SIDDIG ADVOCATES

Abdelkhalig Shaib ASAR – AL RUWAYEH & PARTNERS

Wafa Shami SHAMI, KHALIL & SIDDIG ADVOCATES

Husameldin Taha SUDANESE COMMERCIAL LAW OFFICE (SCLO)

Marwa Taha SHAMI, KHALII & SIDDIG ADVOCATES

Abdel Gadir Warsama Ghalib DR. ABDEL GADIR WARSAMA GHALIB & ASSOCIATES LEGAL FIRM

Mohamed Zain KAYAN CONSULTANCY

# SURINAME

NOTARIAAT RI OM Robert Bottse HBN LAW

Sieglien Burleson Dennis Chandansingh DCA ACCOUNTANTS & CONSULTANTS

Anneke Chin-A-Lin Joanne Danoesemito VSH SHIPPING

Anoeschka Debipersad A.E. DEBIPERSAD & ASSOCIATES

Norman Doorson MANAGEMENT INSTITUTE GLIS

Marcel K. Eyndhoven N.V. ENERGIEBEDRIJVEN SURINAME

Kenneth Foe A. Man

Dirk Heave

Rachelle Jong-Along-Asan HAKRINBANK NV

Antoon Karg LIM A. PO LAW FIRM

Johan Kastelein KASTELEIN DESIGN

Satish Mahes

HAKRINBANK NV Henk Naarendorp CHAMBER OF COMMERCE & INDUSTRY

Joanne Pancham CHAMBER OF COMMERCE & INDUSTRY

Edwards Rediosentone N.V. ENERGIEBEDRIJVEN SURINAME

Adiel Sakoer

NV EKLIPZE LOGISTICS Tjanderwatie Sieglien Sewdien

COSTER ADVOCATEN Prija Soechitram CHAMBER OF COMMERCE & INDUSTRY

Albert D. Soedamah LAWFIRM SOEDAMAH

& ASSOCIATES Jane Peggy Tjon COSTER ADVOCATEN

Silvano Tjong-Ahin MANAGEMENT INSTITUTE GLIS

Carol-Ann Tjon-Pian-Gi LAWYER AND SWORN TRANSLATOR

Milton van Brussel BDO

Jennifer van Dijk-Silos LAW FIRM VAN DIJK-SILOS

Kenneth van Gom GOM FOOD INDUSTRIES NV

Baboelal Widjindra CHAMBER OF COMMERCE & INDUSTRY

Andy Wong N.V. ENERGIEBEDRIJVEN SURINAME

Anthony Wong GENERAL CONTRACTORS ASSOCIATION OF SURINAME

#### SWA7II AND

FEDERATION OF SWAZILAND EMPLOYERS AND CHAMBER OF COMMERCE KPMG

Lucas Bhembe EZULWINI MUNICIPALITY

Ray Dlamini BICON CONSULTING ENGINEERS Veli Dlamini INTERFREIGHT PTY. LTD.

Chris Forte SWAZI SURVEYS

Earl John Henwood HENWOOD & COMPANY Rickard Jansson

PANALPINA AB

Elena Kadelburger

Almira Kashani

Jarle Kjelingtveit

Rikard Lindahl

Dennis Linden

**I ANTMÄTERIET** 

LÄNTMÄTERIET

OFFICE (SCRO)

ADVOKATBYRÅ

**ADVOKATBYRA** 

Jesper Schönbeck

Mikael Söderman

ADVOKATFIRMAN

**BASTLING & PARTNERS** 

MILLER ROSENFALCK LLP

FLOOD HERSLOW HOME

MEMBER OF LEX MUNDI

Carl Johan Wallnerström

MARKETS INSPECTORATE

Magnus Wennerhorn

WHITE & CASE

Anna Werner

**SWITZERLAND** 

BÄR & KARRER AG

STAIGER ATTORNEYS-

Mvriam Büchi-Bänteli

PWC SWITZERLAND

PWC SWITZERI AND

Martin Burkhardt

LENZ & STAEHELIN

Massimo Calderan

AITENBURGER I TO

FRORIEP LEGAL AG

Boudry Charles

Elavio Delli Colli

LENZ & STAFHELIN

Stefan Eberhard

OBERSON ABELS SA

IFGAL + TAX

Ivo Cathry

I ALIVE

Lukas Bühlmann

Marc Bernheim

Rashid Rahar

AT-LAW LTD.

(ENERGIMARKNADSINSPEKTIONEN)

ELMZELL ADVOKATBYRÅ AB,

MEMBER OF IUS LABORIS

ADVOKATFIRMAN VINGE KB,

Astrid Trolle Adams

Petter Vaeren

Albert Wållgren

SWEDISH ENERGY

Karl-Arne Olsson

WESSLAU SODERQVIST

ADVOKATFIRMAN VINGE KB,

MEMBER OF LEX MUNDI

Christoffer Monell

Heléne Lindqvist

Inger Lindhe

UNIL ÁS

PRICEWATERHOUSECOOPERS

MILLER ROSENFALCK LLP

MILLER ROSENFALCK LLP

ADVOKATEIRMAN VINGE KR

BOLAGSVERKET - SWEDISH COMPANIES REGISTRATION

MANNHEIMER SWARTLING

MEMBER OF LEX MUNDI

Kim Jokinen

ÖHRLINGS

ΔR

Andrew Linsey PWC SWAZILÂND

Mangaliso Magagula MAGAGULA & HLOPHE

Nhlanhla Maphanga LANG MITCHELL ASSOCIATES

Gabsile Maseko ROBINSON BERTRAM

Tshidi Masisi-Hlanze MASISI-HLANZE ATTORNEYS

Sabelo Masuku HOWE MASUKU NSIBANDE ATTORNEYS

Thandiwe Mkandla HENWOOD & COMPANY

Kenneth J. Motsa ROBINSON BERTRAM

George Mzungu M&E CONSULTING ENGINEERS

Knox Nxumalo ROBINSON BERTRAM KOBLA OUASHIE AND

RODRIGUES & ASSOCIATES

INTEGRATED DEVELOPMENT

Kobla Quashie

José Rodrigues

OF MBABANE

Pieter Smoor

John Thomson

CONTRACTORS

Manene Thwala

Patricia Zwane

SWEDEN

ÖHRI INGS

Mats Berter

MAQS LAW FIRM

Alexander Broch

Laura Carlson

Åke Dahlqvist

Mia Edlund

Lars Hartzell

Elisabeth Heide

Erik Hygrell

IIC

AВ

TRANSUNION ITC

SWAZILAND PTY. LTD.

STOCKHOLM CITY HALL

ASHURST ADVOKATBYRÅ AB

PRICEWATERHOUSECOOPERS

ÖRESUNDS REDOVISNING AB

STOCKHOLM UNIVERSITY,

DEPARTMENT OF LAW

BAKER & MCKENZIE

ELMZELL ADVOKATBYRÅ AB,

ASHURST ADVOKATBYRÅ AB

WISTRAND ADVOKATBYRÅ

MEMBER OF IUS LABORIS

Charles Andersson

Therese Andersson

Bongani Simelane

MUNICIPAL COUNCIL

CONSULTANTS (IDC)

MORMOND ELECTRICAL

THWALA ATTORNEYS

Bradford Mark Walker

BRAD WALKER ARCHITECTS

ASSOCIATES

Suzanne Eckert WENGER PLATTNER

Jana Essebier VISCHER AG

Robert Furter PESTALOZZI, MEMBER OF LEX MUNDI

Gaudenz Geiger STAIGER ATTORNEYS-AT-LAW LTD

Riccardo Geiser ALTENBURGER LTD. LEGAL + TAX

Matthias Giger CEVA LOGISTICS

Olivier Hari SCHELLENBERG WITTMER LTD.

Thomas H. Henle IL INDUSTRIE-LEASING LTD. Anouk Hirt

BÄR & KARRER AG

Ani Homberger LALIVE

David Jenny VISCHER AG

L. Mattias Johnson FRORIEP LEGAL AG

Cyrill Kaeser LENZ & STAEHELIN

Michael Kramer PESTALOZZI, MEMBER OF LEX MUNDI

Cédric Lenoir LALIVE

Beat Luescher AZ ELEKTRO AG

Valerie Meyer Bahar NIEDERER KRAFT & FREY AG Kaisa Miller

EY

Andrea Molino MAG LEGIS SA Konrad Moor

BÜRGI NÄGELI LAWYERS Marco Mühlemann

EY

Angela Oppliger VISCHER AG

Daniela Reinhardt PWC SWITZERLAND

Alexander Reus DIAZ REUS & TARG LLP

Roman Rinderknecht EY

Ueli Schindler AECOM/URS

Daniel Schmitz PWC SWITZERLAND

Corinne Studer HANDELSREGISTERAMT DES KANTONS

Jean-Paul Vulliéty LALIVE

Patrick Weber EKZ ELEKTRIZITÄTSWERKE DES KANTONS ZÜRICH

Stefan Zangger BELGLOBE INTERNATIONAL LLC Marc Zimmermann

LENZ & STAEHELIN

SYRIAN ARAB REPUBLIC

ΕY

Alaa Ahmad SYRIAN STRATEGIC THINK TANK RESEARCH CENTER Sadi Alkhouri

KPMG SYRIA Serene Almaleh

SULTANS LAW Layla Alsamman

DÉLOITTE SYRIA Jamil Ammar RUTGERS LAW SCHOOL

Ghada Armali SARKIS & ASSOCIATES

Reem Awad COMMERCE & ENGINEERING CONSULTANTS Mohammad Khaled

Darwicheh TALAL ABU-GHAZALEH

LEGAL (TAG-LEGAL) Richard El Mouallem

PWC LEBANON

Nada Elsayed PWC LEBANON

Anas Ghazi MEETHAK - LAWYERS & CONSULTANTS

Gordon Gray NATIONAL U.S.-ARAB CHAMBER OF COMMERCE

Fadi Kardous KARDOUS LAW OFFICE

Mamon Katbeh CENTRAL BANK OF SYRIA Hussein Khaddour

SYRIAN LEGAL BUREAU

Alaa Nizam ALAA NIZAM LAW OFFICE Gabriel Oussi OUSSI LAW FIRM

Fadi Sarkis SARKIS & ASSOCIATES

Arem Taweel EBRAHEEM TAWEEL

LAW OFFICE Ebraheem Taweel FRRAHEEM TAWEEI

LAW OFFICE

# TAIWAN, CHINA

Jack Chang YANGMING PARTNERS Kuo-Ming Chang

JOINT CREDIT INFORMATION CENTER

Sur-Form Chang ACER INCORPORATED Victor Chang

LCS & PARTNERS Christine Chen WINKLER PARTNERS

Daniel Chen WINKLER PARTNERS

Edgar Y. Chen TSAR & TSAI LAW FIRM, MEMBER OF LEX MUNDI Emily Chen

LCS & PARTNERS Nicholas V. Chen PAMIR LAW GROUP

Romy Chen NATIONAL DEVELOPMENT COUNCII

Ying-Hua Chen TAIWAN STOCK EXCHANGE Yo-Yi Chen FORMOSA TRANSNATIONAL Chun-Yih Cheng FORMOSA TRANSNATIONAL

Cathy Chin TAIWAN INTERNATIONAL LOGISTICS & SUPPLY CHAIN ASSOCIATION

May Chou *APL* 

Philip T. C. Fei FEI & CHENG ASSOCIATES Mark Harty

LCS & PARTNERS Sophia Hsieh

TSAR & TSAI LAW FIRM, MEMBER OF LEX MUNDI Chin-Yun Hsu SECURITIES AND FUTURES BUREAU, FINANCIAL

SUPERVISORY COMMISSION Robert Hsu

BOLLORÉ LOGISTICS TAIWAN LTD.

Jamie Huang HUANG & PARTNERS Margaret Huang

LCS & PARTNERS

T.C. Huang HUANG & PARTNERS Charles Hwang

YANGMING PARTNERS

Gloria Juan YANGMING PARTNERS

Jung-Chang Lai TAIPEI CITY GOVERNMENT

Wei-Ping Lai YU-DING LAW FIRM

En-Fong Lan PRIMORDIAL LAW FIRM

Jenny Lee

PAMIR LAW GROUP Max Lee TSAR & TSAI LAW FIRM,

MEMBER OF LEX MUNDI Vivian Lee HUANG & PARTNERS

John Li

LCS & PARTNERS Justin Liang BAKER & MCKENZIE

Angela Lin

Frank Lin REXMED INDUSTRIES CO. LTD.

Jeffrey Lin JOINT CREDIT INFORMATION CENTER

Kien Lin JOINT CREDIT INFORMATION CENTER

Lilian Lin FINANCIAL SUPERVISORY COMMISSION, BANKING BUREAU

Ming-Yen Lin DEEP & FAR, ATTORNEYS-AT-LAW

Nelson J. Lin HUANG & PARTNERS

Rich Lin LCS & PARTNERS

Sheau Chyng Lin PRIMORDIAL LAW FIRM Tien-Tsai Lin NATIONAL CUSTOMS BROKERS ASSOCIATION OF ROC ACKNOWLEDGMENTS

Chun-Feng Wu

PORTS CORP | TD

Ja-Lin Wu

COLINCI

Pei-Yu Wu BAKER & MCKENZIE

Yen-vi Wu

Alex Yeh LCS & PARTNERS

TAJIKISTAN

OF TAJIKISTAN

WINKI FR PARTNERS

AITEN CONSULTING GROUP

ASSOCIATION OF BANKS

BAKER TILLY TAJIKISTAN

ABM TRANS SERVICE LLC

BUREAU IN TAJIKISTAN

GRATA INTERNATIONAL

ABM TRANS SERVICE LLC

DELOITTE & TOUCHE LLC

MINISTRY OF LABOR, MIGRATION AND EMPLOYMENT

Zarrina Adham

CJSC MDO HUMO

Zulfiva Akchurina

Ilhom Amirhonov

Dzhamshed Asrorov

CISC MDO HUMO

Gulanor Atobek

Amirbek Azizov

OF POPULATION

CENTIL LAW FIRM

Abdulbori Bavbabaev

HEALY CONSULTANTS

Denis Bagrov

LAW FIRM LEX

Petar Chakarov

Akhror Edgarov

CJSC MDO HUMO

PWC KAZAKHSTAN

PWC KAZAKHSTAN

Alisher Khoshimov

CENTIL LAW FIRM

Khurshed Mirziyoev

TAX COMMITTEE UNDER

REPUBLIC OF TAJIKISTAN

GRATA INTERNATIONAL

NAZRISHO & MIRZOEV

Temirlan Nildibayev

PWC KAZAKHSTAN

Ganchina Nuralieva

GRATA INTERNATIONAL

Anjelika Pazdnyakova

GRANT THORNTON LLP

CONSTRUCTORS OF TAJIKISTAN

CENTIL LAW FIRM

Bahodur Nurov

Faizali Raiabov

ASSOCIATION OF

Rustam Nazrisho

LAW FIRM LLC

Kamoliddin Mukhamedov

GOVERNMENT OF THE

Assel Khamzina

Manvel Harutyunyan

GRANT THORNTON LLP

GROUP PLC

Elena Kaeva

Manuchehr Abdusamadzoda

CIBT - CREDIT INFORMATION

Bakhtivor Abdulloev

TAIWAN INTERNATIONAL

NATIONAL DEVELOPMENT

293

Veronica Lin EIGER

You-Jing Lin CHI-SHENG LAW FIRM Julia Liu

BOLLORÉ LOGISTICS TAIWAN LTD.

Kang-Shen Liu LEXCEL PARTNERS

Shu-Ying Liu MINISTRY OF ECONOMIC AFFAIRS

FINANCIAL SUPERVISORY

Wanyi Liu

Stacy Lo

Alice Lu

Judy Lu

LEE AND LI,

Wan-Chu Lu

Joseph Ni

LEE AND LI,

MOTO

EIGER

Shiaw-Der Pan

Llovd Roberts

Ching-Ping Shao

Scarlett Tang TSAR & TSAI LAW FIRM,

MEMBER OF LEX MUNDI

Tanya Y. Teng HUANG & PARTNERS

BAKER & MCKENZIE

ATTORNEYS-AT-LAW

ATTORNEYS-AT-LAW

ECONOMIC AFFAIRS

LEXCEL PARTNERS

WINKLER PARTNERS

Huan-Kai Tseng

Vivian W. Chen

PWC TAIWAN

Antoine Wang

Felix Yifan Wang

Richard Watanabe

GIBSIN ELECTRICAL

PWC TAIWAN

Huang William

CONSULTANCY

YANGMING PARTNERS

TBBC LTD.

PWC TAIWAN

Bee Leav Teo

David Tien

LEE AND LL

C.F. Tsai

DEEP & FAR,

Chiun-Yi Tsai

MINISTRY OF

David Tsai

Rita Tsai

Yu-ti Tsai

APL

NATIONAL TAIWAN UNIVERSITY

COMMISSION,

BANKING BUREAU

LEXCEL PARTNERS

LCS & PARTNERS

ATTORNEYS-AT-LAW

MINISTRY OF INTERIOR

Patrick Pai-Chiang Chu

ATTORNEYS-AT-LAW

GOOD EARTH CPA

Firdavs S. Mirzoev NAZRISHO & MIRZOEV LAW FIRM LLC

Aisanat Safarbek Kyzy GRATA INTERNATIONAL

Nadir Saidovich SAID LTD.

Emin Sanginzoda MINISTRY OF LABOR, MIGRATION AND EMPLOYMENT OF POPULATION

Kanat Seidaliev GRATA INTERNATIONAL

Marina Shamilova LEGAL CONSULTING GROUP

Takdir Sharifov TAKDIR SHARIFOV PRIVATE PRACTITIONER

Sherzod Sodatkadamov NAZRISHO & MIRZOEV LAW FIRM LLC

Farzona Tilavova KAMOLOT 1 CONSULTING GROUP

Aliya Utegaliyeva PWC KAZAKHSTAN

Abdurakhmon Yuldoshev MINISTRY OF LABOR, MIGRATION AND EMPLOYMENT OF POPULATION

#### TANZANIA

ILALA MUNICIPAL COUNCIL KINONDONI MUNICIPAL COUNCIL

Said Athuman TANZANIA REVENUE AUTHORITY

Lydia Dominic

Lucas Elingaya EAST AFRICAN LAW CHAMBERS

Esther April Erners CRB AFRICA LEGAL

Asma Hilal CRB AFRICA LEGAL

Anitha Ishengoma TANESCO LTD.

Protase R.G. Ishengoma ISHENGOMA, KARUME, MASHA & MAGAI ADVOCATES

Sujata Jaffer NEXIA SJ TANZANIA

Faustin Joseph Kahatano ASSOCIATION ARCHITECTS OF TANZANIA

Alex Kalanje ZIMBABWE ELECTRICITY TRANSMISSION & DISTRIBUTION COMPANY

Njerii Kanyama ENSAFRICA TANZANIA ATTORNEYS

Charles Kisoka EAST AFRICAN LAW CHAMBERS

Stanley Mabiti ABENRY & COMPANY ADVOCATES

Nkanwa Magina BANK OF TANZANIA

Mandisa Maketa BOLLORÉ AFRICA LOGISTICS

Sunil Maru SUMAR VARMA ASSOCIATES Salome Masenga

I & M BANK TANZANIA

Umaiya Masoli BANK OF TANZANIA Abdul Masunga ZIMBABWE ELECTRICITY

TRANSMISSION & DISTRIBUTION COMPANY Verediana Mkabahati

BOLLORÉ AFRICA LOGISTICS Deogratius Mmasy

PWC TANZANIA Freddy Moshy

TANZANIA RÉVENUE AUTHORITY Mirumbe Mseti

PWC TANZANIA Ayoub Mtafya

NEXLAW ADVOCATES Angel Mwesiga

ABENRY & COMPANY ADVOCATES

Deogratias Myamani BANK OF TANZANIA

Athanasius Nangali ZIMBABWE ELECTRICITY TRANSMISSION & DISTRIBUTION COMPANY

Gerald Nangi AKO LAW IN ASSOCIATION WITH CLYDE & CO.

Stella Ndikimi EAST AFRICAN LAW CHAMBERS

Janet Ndyetabura

VELMA ĹAW Raymond Ngatuni ENSAFRICA TANZANIA ATTORNEYS

Burure Ngocho ISHENGOMA, KARUME, MASHA & MAGAI ADVOCATES

Alex Thomas Nguluma ENSAFRICA TANZANIA ATTORNEYS

Hope Paul ENSAFRICA TANZANIA ATTORNEYS

Charles R.B. Rwechungura CRB AFRICA LEGAL

Eve Hawa Sinare REX CONSULTING LIMITED Ambassador Mwanaidi Sinare

Maajar ENSAFRICA TANZANIA ATTORNEYS

Henry Sondo ABENRY & COMPANY ADVOCATES

Miriam Sudi PWC TANZANIA

David Tarimo PWC TANZANIA

Vulfrida Teye VELMA LAW

Regis Tissier BOLLORÉ AFRICA LOGISTICS Camilla Yusuf CRB AFRICA LEGAL

### THAILAND

ADVANCE ADJUSTING ASSOCIATES CO. LTD. (AAA) C.K. & P. ELECTRIC CO. LTD. INSPECTRUM ENGINEERING SERVICES LS HORIZON LIMITED MESI ENGINEERING CO. LTD. Metropolitan Electricity Authority Ministry of Finance

NEOEX ENTERPRISE CO. LTD. PEL ENGINEERING CO. LTD

Panida Agkavikai BANGKOK GLOBAL LAW OFFICES LIMITED

Chavapol Akkaravoranun BAKER & MCKENZIE

Narupat Amornkosit ENERGY REGULATORY COMMISSION (ERC)

Somsak Anakkasela PWC THAILAND

Salinthip Anpattanakul SILK LEGAL COMPANY LTD. Puangrat Anusanti

EY Janist Aphornratana

TMF THAILAND LIMITED Jedsada Ariyachatkul THAI CUSTOMS DEPARTMENT

Amara Bhuwanawat SIAM PREMIER INTERNATIONAL

LAW OFFICE LIMITED Nuttapon Boonchokchuay PORT AUTHORITY OF THAILAND

Janpen Boonmool TVL GLOBAL LOGISTICS

Anawat Buraphachon DEPARTMENT OF PUBLIC WORKS AND TOWN & COUNTRY PLANNING

Thanakorn Busarasopitkul PWC THAILAND

Guillaume Busschaert COMIN THAI ENGINEERING SOLUTIONS CO. LTD.

Brendan Carroll BAKER & MCKENZIE

Nopadol Chaipunya BANGKOK METROPOLITAN ADMINISTRATION

Panotporn Chalodhorn OFFICE OF THE JUDICIARY

Aye Chananan PANU & PARTNERS

Albert T. Chandler CHANDLER MHM LIMITED

BANGKOK JURIST LTD.

Udomphan Chantana DEPARTMENT OF LANDS Phadet Charoensivakon

NATIONAL CREDIT BUREAU CO. LTD.

Damrong Charoenying BANGKOK METROPOLITAN ADMINISTRATION

Chonlada Chayjaroensuksakul TVL GLOBAL LOGISTICS

Cheewin Chiangkan BAKER & MCKENZIE

Chinnavat Chinsangaram WEERAWONG, CHINNAVAT & PEANGPANOR LTD.

Weerawong Chittmittrapap WEERAWONG, CHINNAVAT & PEANGPANOR LTD.

Suphakorn Chueabunchai CHANDLER MHM LIMITED Pakwan Chuensunwankul DEPARTMENT OF BUSINESS DEVELOPMENT, MINISTRY OF COMMERCE Arunee Mahathorn

Florian Maier

FΥ

THANATHIP & PARTNERS

ANTARES ADVISORY LTD.

Thanissorn Masuchand

Rudeewan Mikhanorn

MAZARS THAILAND LTD.

Anuwat Ngamprasertkul

Bowornsith Nitiyavanich

CONSULTING CO. LTD.

Nicha Nutchayangkul

Surapol Opasatien

NATIONAL CREDIT

BUREAU CO. LTD.

Wynn Pakdeejit

BÁKER & MCKENZIE

ENERGY REGULATORY

Viroj Piyawattanametha

SILK LEGAL COMPANY LTD.

ONESTOP EXPORT SERVICE

Ratana Poonsombudlert

CHANDLER MHM LIMITED

COMMISSION (ERC)

Pakinee Pipatpoka

NATIONAL CREDIT BUREAU CO. LTD.

BAKER & MCKENZIE

Harit Na Pombejra

Panitt Pongpakdee

Ruengrit Pooprasert

& SUMFT

BLUMENTHAL RICHTER

Predee Pravichpaibul

Kanya Pujjusamai

Rangsima Rattana

LEGAL EXECUTION

LAW OFFICE LIMITED

Vunnipa Ruamrangsri

Ruthai Rugrachagarn

THAI CONTRACTORS

ADMINISTRATION

ASSOCIATION UNDER HM

THE KING'S PATRONAGE

Chaiwat Rungsipanodorn BANGKOK METROPOLITAN

Watchara Sanghattawattana THAI CONTRACTORS

ASSOCIATION UNDER HM

THE KING'S PATRONAGE

Peangnate Sathiensopon

CHANDLER MHM LIMITED

CHANDLER MHM LIMITED

Peangnate Sawatdipong

Alexander James Seeley

COUNSELLORS THAILAND

INTERNATIONAL LEGAL

LIMITED (ILCT)

CHANDLER MHM LİMITED

Ubolmas Sathiensopon

PWC THAILAND

DEPARTMENT

THAI CONTRACTORS

WEERAWONG, CHINNAVAT & PEANGPANOR LTD.

ASSOCIATION UNDER HM

THE KING'S PATRONAGE

Warantorn Rattanasombat

SIAM PREMIER INTERNATIONAL

Rangsima Pakkoh

BAKER & MCKENZIE

Pongphan Narasin

PWC THAILAND

HUGHES KRUPIĆA

LAWPLUS LTD

COUNSELLORS LIMITED

Suwanna Chuerboonchai SECURITIES AND EXCHANGE COMMISSION

Nuttita Chungsawat ANTARES ADVISORY LTD.

Paul Connelly INTERNATIONAL LEGAL COUNSELLORS THAILAND LIMITED (ILCT)

Samruay Daengduang DEPARTMENT OF BUSINESS DEVELOPMENT, MINISTRY OF COMMERCE

Monnira Danwiwat BANGKOK GLOBAL LAW OFFICES LIMITED

Thanathat Ghonkaew COMIN THAI ENGINEERING SOLUTIONS CO. LTD.

Thirapa Glinsukon PWC THAILAND

Manita Hengriprasopchoke THANATHIP & PARTNERS COUNSELLORS LIMITED

Kullakarn Indrasawat THAI CUSTOMS DEPARTMENT

Chalermpol Intarasing TILLEKE & GIBBINS

Monthcai Itisurasing LEED AP

Kanok Jullamon THE SUPREME COURT OF THAILAND

THE SUPREME COURT

Nuttinee Kaewsa-ard

THAI CONTRACTORS

Amnart Kongsakda

Alan Laichareonsup

TILLEKE & GIBBINS

OFFICES LIMITED

NATIONAL CREDIT

BUREAU CO. LTD.

Wallaya Kaewrungruang

Prasert Kongkauroptham

ASSOCIATION UNDER HM

THE KING'S PATRONAGE

BANGKOK GLOBAL LAW

Phannarat La-Ongmanee

TMF THAILAND LIMITED

Chanida Leelanuntakul

SIAM PREMIER INTERNATIONAL

INTER CONNECTIONS LOGISTICS

BAKER & MCKENZIE

LAW OFFICE LIMITED

HUGHES KRUPICA

CONSULTING CO. LTD

Atthapong Limchaikit

Sakchai Limsiripothong

Wassana Limwattanakul

TVL GLOBAL LOGISTICS

Prateep Lumrungruang

THAI CUSTOMS DEPARTMENT

& PEANGPANOR LTD.

Weerasak Loysaior

DFDL

WEERAWONG, CHINNAVAT

Woraphong Leksakulchai

William Lehane

SIAM COMMERCIAL BANK PCL

Suthatip Jullamon

OF THAILAND

Pradujduan Sirion BANGKOK GLOBAL LAW OFFICES LIMITED

Panya Sittisakonsin BAKER & MCKENZIE

Kulit Sombatsiri THAI CUSTOMS DEPARTMENT

Ratanavadee Somboon LEGAL EXECUTION DEPARTMENT

Kowit Somwaiya LAWPLUS LTD.

Audray Souche

Korapat Sukhummek PWC THAILAND

Atchara Suknaibaiboon TMF THAILAND LIMITED

Picharn Sukparangsee BANGKOK GLOBAL LAW OFFICES LIMITED

Malee Sumanotayan THAI CUSTOMS DEPARTMENT

Nuchapa Sungkakorn THAI CUSTOMS DEPARTMENT

Apinan Suntharanan SIAM COMMERCIAL BANK PCL

Pattamakan Suparp TMF THAILAND LIMITED Tanatis Suraborworn

BANGKOK METROPOLITAN ADMINISTRATION

Nattapon Suraratrangsi ZICOLAW

Ruenvadee Suwanmongkol LEGAL EXECUTION DEPARTMENT

Naddaporn Suwanvajukkasikij LAWPLUS LTD.

Hunt Talmage CHANDLER MHM LIMITED

Jedsadaporn Tamnanjit MTOUCHE CO. LTD. THAILAND

Jeffery Tan TRICHAROEN ENGINEERING CO., LTD.

Sasivimol Tanasarnti LEGAL EXECUTION DEPARTMENT

Kornjan Tangkrisanakajorn THANATHIP & PARTNERS COUNSELLORS LIMITED

Thitima Tangprasert EY

Ornanong Tesabamroong S.J. INTERNATIONAL LEGAL CONSULTING AND ADVISORY CO., LTD.

Noppramart Thammateeradaycho SIAM PREMIER INTERNATIONAL LAW OFFICE LIMITED

Norarat Theeranukoon BANGKOK GLOBAL LAW OFFICES LIMITED

Atitaya Thongboon LEGAL EXECUTION DEPARTMENT

Waraporn Tungwatcharobol RAJAH & TANN

Kitipong Urapeepatanapong BAKER & MCKENZIE

Supawadee Vajasit RAJAH & TANN Surasak Vajasit RAJAH & TANN

Chinachart Vatanasuchart *TILLEKE & GIBBINS* Kanokkorn Viriyasutum

CHANDLER MHM LIMITED Anthony Visate Loh

DELOITTE Somboon Weerawutiwong PWC THAILAND

Auradee P. Wongsaroj

CHANDLER MHM LIMITED Somchai Yungkarn

CHANDLER MHM LIMITED Yada Yuwataepakorn BAKER & MCKENZIE

### TIMOR-LESTE

Jose Abilio CUSTOMS, MINISTRY OF FINANCE

Nur Aini Djafar Alkatiri BANCO CENTRAL DE TIMOR-LESTE Rui Amendoeira

VDA - VIEIRA DE ALMEIDA & ASSOCIADOS

José Borges Guerra MIRANDA & ASSOCIADOS

Paula Caldeira Dutschmann MIRANDA & ASSOCIADOS Miguel Carreira Martins

WONG ALLIANCE João Cortez Vaz

VDA - VIEIRA DE ALMEIDA & ASSOCIADOS Ioana Custóias

MIRANDA & ASSOCIADOS

Octaviana Da S. A. Maxanches BANCO CENTRAL DE TIMOR-LESTE

Pascoela M. R. da Silva BANCO CENTRAL DE TIMOR-LESTE

Francisco de Deus Maia BANCO CENTRAL DE TIMOR-LESTE

Luis de Oliveira Sampaio JSMP - JUDICIAL SYSTEMS MONITORING PROGRAMME

Casimiro dos Santos JSMP - JUDICIAL SYSTEMS MONITORING PROGRAMME

Tony Duarte Anthony Frazier

João Galamba de Oliveira ABREU AND C&C ADVOGADOS

Tereza Garcia André MIRANDA & ASSOCIADOS

Adi Ghanie PWC INDONESIA

Eusebio Guterres UNIDO BUSINESS REGULATORY CONSULTANT

João Leite MIRANDA & ASSOCIADOS Carolina Letra

CAIXA GERAL DE DEPOSITOS (CGD) Andre Lopez

ANL TIMOR, UNIPESSOAL LDA Elisa Pereira ABREU AND C&C ADVOGADOS Vega Ramadhan PWC INDONESIA Gaurav Sareen DEI OITTE

Ricardo Silva MIRANDA & ASSOCIADOS

> Erik Stokes RMS ENGINEERING AND CONSTRUCTION

Fernando Torrão Alves CAIXA GERAL DE DEPOSITOS (CGD)

Tim Robert Watson PWC INDONESIA

# TOGO

# BCEAO

CREDITINFO VOLO

A. M. Abbi Toyi DIRECTION DES AFFAIRES DOMANIALES ET CADASTRALES

Abbas Aboulaye AUTORITÉ DE RÉGLEMENTATION DU SECTEUR DE L'ELECTRICITÉ (ARSE)

Claude Adama AQUEREBURU AND PARTNERS, SOCIÉTÉ D'AVOCATS JURIDIQUE ET FISCAL

Djifa Emefa Adjale Suku SCP DOGBEAVOU & ASSOCIES

Mensah Adje AQUEREBURU AND PARTNERS, SOCIÉTÉ D'AVOCATS JURIDIQUE ET FISCAL

Kossi Mawuse Adjedomole MARTIAL AKAKPO ET ASSOCIÉS

Komi Adjivon Kowuvi SOCIÉTÉ TOGOLAISE DES EAUX

Koudzo Mawuéna Agbemaple AUTORITÉ DE RÉGLEMENTATION DU SECTEUR

*DE L'ELECTRICITÉ (ARSE)* Martial Akakpo

MARTIAL AKAKPO ET ASSOCIÉS Nicolas Kossi Akidjetan

ORDRE NATIONAL DES ARCHITECTES DU TOGO (ONAT)

Yves Yaovi Akoue ETINSEL

Kossi Adotê Akpagana SCP DOGBEAVOU & ASSOCIES

Eklu Patrick Amendah ORDRE NATIONAL

DES ARCHITECTES DU TOGO (ONAT)

Coffi Alexis Aquereburu AQUEREBURU AND PARTNERS, SOCIÉTÉ D'AVOCATS JURIDIQUE ET FISCAL

Cécile Assogbavi ETUDE NOTARIALE ASSOGBAVI

Kossi Ayate TRIBUNAL DE LOME

Antoine Ayivi LIGUE DES GENIES

Sandrine Badjili MARTIAL AKAKPO ET ASSOCIÉS

Ibrahima Beye PRÉSIDENCE DE LA RÉPUBLIQUE DU TOGO

Assiom Kossi Bokodjin CABINET D'AVOCATS ME TOBLE GAGNON Cedric Chalvon SEGUCE TOGO

Essenouwa Degla COMPAGNIE ENERGIE ELECTRIQUE DU TOGO (CEET)

Kokou Djegnon MINISTÈRE DE L'URBANISME ET DE L'HABITAT ACKNOWLEDGMENTS

Koffi Sylvain Mensah Attoh

CABINÉT MAÎTRE

MENSAH-ATTOH

CABINET MAÎTRE

MENSAH-ATTOH

Laname Nayante

Kwami Obossou

DES DOUANES

DES RECETTES

OTR - COMMISSARIAT

Dissadama Ouro-Bodi

Francky Rakotondrina

JOHN W. FFOOKS & CO.

VIDAN ATTORNEYS-AT-LAW

Samuel Sanwogou CHAMBRE DE COMMERCE ET

D'INDUSTRIE DU TOGO (CCIT)

Adiémida Douato Soededjede

SCP DOGBEAVOU & ASSOCIES

Mouhamed Tchassona Traore

SCP DOGBEAVOU & ASSOCIES

ELECTRIQUE DU TOGO (CEET)

MARTIAL AKAKPO ET ASSOCIÉS

MINISTRY OF INFRASTRUCTURE

MINISTRY OF LANDS, SURVEY,

ETUDE ME MOUHAMED

TCHASSONA TRAORE

Gagnon Yawo Toble

CABINET D'AVOCATS

ME TOBLE GAGNON

Fafavi Tossah Adom

Senvo Komla Wozufia

COMELEC ÉLECTRICITÉ

COMPAGNIE ENERGIE

Komla Edem Zotchi

Apotevi Zekpa

TONGA

Delores Elliott

Piniena Faunula

AND CUSTOMS

Lopeti Heimuli

Taaniela Kula

Loupua Kuli

OF TONGA

MINISTRY OF REVENUE

NATURAL RESOURCES

LEGISLATIVE ASSEMBLY

PORTS AUTHORITY TONGA

TONGA DEVELOPMENT BANK

TONGA DEVELOPMENT BANK

Sione Tomasi Naite Fakahua

FAKAHUA-FA'OTUSIA

& ENVIRONMENT

Mosese Lavemai

Samisoni Masila

Seini Movete

& ASSOCIATES

LAKI NIU OFFICES

JAIMI ASSOCIATES

Tuipulotu Taufoou

DATELINE TRANS-AM SHIPPING

Laki M. Niu

Sipiloni Raass

- ARCHITECTS

OFFICE TOGOLAIS

Tihana Ana Reliiic

Galolo Soedjede CABINET DE MAÎTRE

GALOLO SOEDJEDE

Lazare Sossoukpe

SAFECO

CALAFI

Colette Migan

295

Sédjro Koffi Dogbeavou SCP DOGBEAVOU & ASSOCIES

Essiame Koko Dzoka LAWYER

Aklesso Louis-Edson Edeou VERSUS ARCHITECTURE

Bassimsouwé Edjam-Etchaki DIRECTION DES SERVICES TECHNIQUE DE LA MAIRIE Mathias A. Edorh-Komahe

LAWYER Koffi Mawunyo Equagoo CABINET D'AVOCATS MAÎTRE MENSAH-ATTOH,

KOFFI SYLVAIN Bérenger Ette PWC CÔTE D'IVOIRE

N'dane Felibigou-Edjeou

DES DOUANES Akossiwa Fonouvi CABINET DE MAÎTRE GALOLO SOEDJEDE

SOCIÉTÉ D'AVOCATS

JURIDIQUE ET FISCAL

Tchakoura Gnon

DES DOUANES

Tino Hoffer

OTR – COMMISSARIAT

SOCIÉTÉ D'AVOCATS

JURIDIQUE ET FISCAL

PRÉSIDENCE DE LA

Gilbert Josias

RÉPUBLIQUE DU TOGO

CABINET DE NOTAIRE

Amatékoé Kangni

Komivi Kassegne

COMPAGNIE ENERGIE

Kodko Cephas Keoula

Agbéwonou Koudasse

Kokou Kpeglo OTR – COMMISSARIAT

CABINET DE MAÎTRE

GALOLO SOEDJEDE

Hokaméto Kpenou

Emmanuel Mamlan

DES DOUANES

AUTORITÉ DE

KADJAKA-ABOUGNIMA

Ayélé Annie Gbadoe Deckon

AQUEREBURU AND PARTNERS,

Mèmèssilé Domingue Gnazo

CABINET DE NOTAIRE GNAZO

AOUEREBURU AND PARTNERS.

Atchroe Leonard Johnson

Sandra Ablamba Johnson

CHAMBRE DE COMMERCE ET

D'INDUSTRIE DU TOGO (CCIT)

Molgah Kadjaka-Abougnima

MARTIAL AKAKPO ET ASSOCIÉS

ELECTRIQUE DU TOGO (CEET)

CHAMBRE DE COMMERCE ET

D'INDUSTRIF DU TOGO (CCIT)

RÉGLEMENTATION DU SECTEUR

MARTIAL AKAKPO ET ASSOCIÉS

DE L'ELECTRICITÉ (ARSE)

SCP AQUEREBURU & PARTNERS

Vaimoana Taukolo MINISTRY OF COMMERCE, TOURISM AND LABOUR

Fine Tohi DATELINE TRANS-AM SHIPPING

Lesina Tonga LESINA TONGA LAW FIRM

Pesalili Tuiano MINISTRY OF INFRASTRUCTURE

Distquaine P. Tu'ihalamaka MINISTRY OF COMMERCE, TOURISM AND LABOUR

Paula Tupou ALPA ELECTRIC COMPANY LIMITED

Christine M. 'Uta'atu UTA'ATU & ASSOCIATES

Tahifisi Vehikite KTEC CONSULTANTS. KINGDOM OF TONGA ENGINEERING CONSULTANTS

Fotu Veikune MINISTRY OF INFRASTRUCTURE Dianne Warner

SKIP'S CUSTOM JOINERY LTD.

### TRINIDAD AND TOBAGO

REGULATED INDUSTRIES COMMISSION

Ashmead Ali ASHMEAD ALI & CO.

Linda M. Besson CARIBBEAN EMPLOYERS CONFEDERATION

Luis Dini HSMDT LTD.

Rosanne Dopson J.D. SELLIER & CO.

Thomas Escalante

Dennis Fakoory FAKOORY & COMPANY LTD.

Hadyn-John Gadsby J.D. SELLIER & CO.

Glenn Hamel-Smith M. HAMEL-SMITH & CO., MEMBER OF LEX MUNDI

Melissa Inglefield M. HAMEL-SMITH & CO., MEMBER OF LEX MUNDI

Randall Karim MINISTRY OF TRADE, INDUSTRY AND INVESTMENT

Sunil Lalloo GA FARRELL AND ASSOCIATES

Mariella Lange HSMDT LTD.

Orrisha Maharajh JOHNSON, CAMACHO & SINGH

Kevin Maraj PRICEWATERHOUSECOOPERS LIMITED

Christian Marquez MINISTRY OF TRADE, INDUSTRY AND INVESTMENT

Imtiaz Mohammed DELTA ELECTRICAL CONTRACTORS, LTD.

Nassim Mohammed

David Montgomery HLB MONTGOMERY & CO.

Evelyn Murphy TROPICAL SHIPPING AGENCY UNLIMITED Sheldon Mycoo SYNOVATIONS LIMITED Kevin Nurse JOHNSON, CAMACHO & SINGH

Kerry Pariag TOWN AND COUNTRY

PLANNING DIVISION Yolander Persaud ASHMEAD ALI & CO.

Sonji Pierre Chase JOHNSON, CAMACHO & SINGH

Catherine Ramnarine M. HAMEL-SMITH & CO., MEMBER OF LEX MUNDI

Krystal Richardson M. HAMEL-SMITH & CO., MEMBER OF LEX MUNDI

Clyde Roach

RÖTECH SERVICES LTD. Keith Robinson PRICEWATERHOUSECOOPERS LIMITED Andre Rudder J.D. SELLIER & CO.

Alana T.G. Russell ASHMEAD ALI & CO. Arun Seenath

*DELOITTE* Neshan Singh

MINISTRY OF TRADE, INDUSTRY AND INVESTMENT Stephen A. Singh JOHNSON, CAMACHO & SINGH Tammy Timal-Toonday GRANT THORNTON ORBIT SOLUTIONS LIMITED

Jonathan Walker M. HAMEL-SMITH & CO., MEMBER OF LEX MUNDI

Turkessa Warwick BROKERAGE SOLUTION

Tonika Wilson-Gabriel PRICEWATERHOUSECOOPERS LIMITED

## TUNISIA

Mourad Abdelmoula AFINCO, A MEMBER OF NEXIA INTERNATIONAL

Ilhem Abderrahim SOCIÉTÉ TUNISIENNE DE L'ELECRICITÉ ET DU GAZ (STEG) Adly Bellagha ADLY BELLAGHA & ASSOCIATES

Zied Ben Ali SOCIÉTÉ TUNISIENNE

D'INDUSTRIE ELECTRIQUE ET DE LUMIÈRE (STIEL)

Thouraya Ben Ghenia TRIBUNAL IMMOBILIER - TUNISIE Wassim Ben Mahmoud

BUREAU WASSEM BEN MAHMOUD

Amel Ben Rahal BANQUE CENTRALE DE TUNISIE Anis Ben Said

GLOBAL AUDITING & ADVISING Abdelfetah Benahji FERCHIOU & ASSOCIÉS

Slah-Eddine Bensaid SCET-TUNISIE

Abdessattar Berraies CABINET ZAANOUNI & ASSOCIÉS Peter Bismuth TUNISIE ELECTRO TECHNIQUE Omar Boukhdir BOLLORÉ AFRICA LOGISTICS

Mongi Bousbia SOCIÉTÉ TUNISIENNE DE L'ELECRICITÉ ET DU GAZ (STEG)

Salaheddine Caid Essebsi CAID ESSEBSI & BEN SALEM ASSOCIÉS

Elyes Chafter CHAFTER RAOUADI LAW FIRM Zine el Abidine Chafter

CHAFTER RAOUADI LAW FIRM Ali Chaouali

SOCIÉTÉ TUNISIENNE DE L'ELECRICITÉ ET DU GAZ (STEG)

Faouzi Cheikh BANQUE CENTRALE DE TUNISIE

Mona Cherif GIDE LOYRETTE NOUEL, MEMBER OF LEX MUNDI

Abdelmalek Dahmani DAHMANI TRANSIT INTERNATIONAL

Mohamed Derbel BDO

Mohamed Lotfi El Ajeri EL AJERI LAWYERS EAL

Sarra Elloumi CABINET ZAANOUNI & ASSOCIÉS

Abderrahmen Fendri CAF MEMBRE DU RÉSEAU INTERNATIONAL PWC

Noureddine Ferchiou FERCHIOU & ASSOCIÉS

Rym Ferchiou FERCHIOU & ASSOCIÉS

Amina Fradi CAF MEMBRE DU RÉSEAU INTERNATIONAL PWC

Imen Guettat CAF MEMBRE DU RÉSEAU INTERNATIONAL PWC

Anis Jabnoun GIDE LOYRETTE NOUEL, MEMBER OF LEX MUNDI

Badis Jedidi MEZIOU KNANI & ASSOCIÉS

Sami Kallel KALLEL & ASSOCIATES Mabrouk Maalaoui

CAF MEMBRE DU RÉSEAU INTERNATIONAL PWC Slim Malouche

MALOUCHE AVOCATS-CONSEILS

Samia Mayara ACCELEA ENGINEERING

Sarah Mebazaa *ARCHITECT* 

Mohamed Mgazzen SOCIÉTÉ TUNISIENNE DE L'ELECRICITÉ ET DU GAZ (STEG)

Amel Mrabet EL AJERI LAWYERS EAL

Mohamed Taieb Mrabet BANQUE CENTRALE DE TUNISIE

Hichem M'rabet SOCIÉTÉ TUNISIENNE DE L'ELECRICITÉ ET DU GAZ (STEG)

Imen Nouira CONSERVATION FONCIÈRE TUNISIA Sofian Obbaia CENTRAL BANK OF TUNISIA Olfa Othmane BANQUE CENTRALE DE TUNISIE Elvan Aziz

KPMG

PAKSOY LAW FIRM

TARLAN – BAKSI LAW FIRM

ÇAKMAK AVUKATLİK ORTAKLIĞI

SOMAY HUKUK BÜROSU

Naz Bandik Hatipoglu

Ayça Bayburan ADMD - MAVIOGLU &

ITKIB ISTANBUL TEXTILE

AND APPAREL EXPORTERS'

ALKAN LAW OFFICE

Harun Bayramoglu

ASSOCIATION

Imge Besenk

Serdar Bezen

Yesim Bezen

Ayşe Eda Biçer

Cansin Bilal

PWC TURKEY

Aysegul Bogrun

Sevma Bovdak

Başak Bumin

Esin Çamlıbel

Nabi Can Acar

Ümit Can

AND CONSULTANTS

BEZEN & PARTNERS

**BEZEN & PARTNERS** 

ÇAKMAK AVUKATLIK ORTAKLIĞI

ERSOY BILGEHAN LAWYERS

SERAP ZUVIN LAW OFFICES

SARIIBRAHIMOĞLU LAW OFFICE

PERA CONSTRUCTION

TURUNÇ LAW OFFICE

MOROĞI U ARSEVEN

Zeynep Cantimur

CAPITAL MARKETS

BOARD OF TURKEY

BENER LAW OFFICE,

Ersay Cete

AND TRADE

Sertaç Coşgun

Yavuz Dayıoğlu

Gizem Demirci

Ebru Demirhan

Rüçhan Derici

Emine Devres

Şule Dilek Çelik

Deniz Dinçer Öner

MÓROĞI Ü ARSEVEN

3E DANIŞMANLIK LTD. ŞTI.

Safa Mustafa Durakoğlu

CAKMAK AVUKATLIK

PWC TURKEY

Derva Doğan

Orkun Dokener

ÖRTAKLIĞI

DEVRES LAW OFFICE

PWC TURKEY

PWC TURKEY

Maria Lianides Çelebi

MEMBER OF IUS LABORIS

MINISTRY OF CUSTOMS

Huseyin Batuhan Çolak

HERGUNER BILGEN OZEKE

SARIIBRAHIMOĞLU LAW OFFICE

TABOGLU & DEMIRHAN

3E DANIŞMANLIK LTD. ŞTI.

CERRAHOĞLU LAW FIRM

PEKIN & PEKIN

Burak Babacan

Derya Baksı

Aslihan Balci

Habiba Raouadi CHAFTER RAOUADI LAW FIRM

Nizar Sdiri NIZAR SDIRI LAW FIRM

Ferid Smida

OFFICE DE LA TOPOGRAPHIE ET DU CADASTRE - TUNISIE

Hafedeh Trabelsi CABINET D'ARCHITECTURE HAFEDEH TRABELSI

Wassim Turki AWT AUDIT & CONSEIL

Anis Wahabi AWT AUDIT & CONSEIL

Mohamed Zaanouni CABINET ZAANOUNI & ASSOCIÉS

#### TURKEY

BOĞAZIÇI ELEKTIK DAĞITIM AŞ (BEDAŞ)

GUNDUZ SIMSEK GAGO AVUKATLIK ORTAKLIGI

Metin Abut MOROĞLU ARSEVEN

Hakan Ağu PENETRA YMM LTD.

Zeynep Ahmetoğlu MOROĞLU ARSEVEN Deniz Akbas

Fatih Akbulut

CAYA GROUP

Seda Akipek

Mev Akkavan

AND TRADE

Duvgu Alkan

Ekin Altıntaş

PWC TURKEY

AND TRADE

Avsun Atıl

AND TRADE

Serdar Ay

AND TRADE

Avkut Avdin

Murat Ayyıldız

BEZEN & PARTNERS

ERYÜREKLI LAW OFFICE

Selin Barlin Aral

PAKSOY LAW FIRM

Ergun Benan Arseven

Mehmet Mücahit Arvas

MINISTRY OF CUSTOMS

MINISTRY OF CUSTOMS

MINISTRY OF CUSTOMS

MOROĞLU ARSEVEN

Efe Can Akıncı

ADMD - MAVIOGLU &

CERRAHOĞLU LAW FIRM

HERGUNER BILGEN OZEKE

CERRAHOĞLU LAW FIRM

Sinan Akyüz MINISTRY OF CUSTOMS

Simge Akyüz-Haybat

ADMD - MAVIOGLU &

ALKAN LAW OFFICE

DEVRES LAW OFFICE

Müjdem Aksoy Çevik

ALKAN LAW OFFICE

SERAP ZUVIN LAW OFFICES

Hakan Durusel PEKIN & PEKIN

Elsen Ece Otlu PWC TURKEY

Gülşen Engin ÇAKMAK AVUKATLIK ORTAKI IĞI

Gökben Erdem Dirican PEKIN & PEKIN

Goktug Ersoy PAKSOY LAW FIRM

Naz Esen *TURUNÇ LAW OFFICE* Özgür Can Geçim

EY Tuba Gedik PWC TURKEY

Oya Gençay CENTRAL BANK OF THE REPUBLIC OF TURKEY

Mehmet Emir Göka ÇAKMAK AVUKATLIK ORTAKLIĞI

Göksu Gökay PEKIN & PEKIN

Hafize Gökçe ADMD - MAVIOGLU & ALKAN LAW OFFICE

Alev Güçlüer MOROĞLU ARSEVEN

Serkan Gul HERGUNER BILGEN OZEKE

Kenan Güler GÜLER DINAMIK GÜMRÜK MÜŞAVIRLIĞI AŞ

Onur Gülsaran CERRAHOĞLU LAW FIRM

Omer Gumusel PEKIN & BAYAR LAW FIRM

Arzum Gunalcin GÜNALÇIN HUKUK BÜROSU

Nurettin Gündoğmuş AKTIF INVESTMENT BANK AS

Zeki Gündüz PWC TURKEY

Burcu Güray MOROĞLU ARSEVEN Can Gürlek

MINISTRY OF ECONOMY

Ayşegül Gürsoy CERRAHOĞLU LAW FIRM

Tuna Gürsu MINISTRY OF CUSTOMS AND TRADE

Göktuğ Halaç BEZEN & PARTNERS

Gülin Halebak Kuşakoğlu TUYID - TURKISH IR SOCIETY

Timur Hülagü CENTRAL BANK OF THE REPUBLIC OF TURKEY

Tolga İpek HERGUNER BILGEN OZEKE

Mustafa Isik MINISTRY OF CUSTOMS AND TRADE

Sevi Islamagec MOROĞLU ARSEVEN

M. Yağız Kacar TURUNÇ LAW OFFICE

Ali Can Kahya MINISTRY OF ECONOMY

Zeynep Kalaycı PAKSOY LAW FIRM llker Karabulut 3E DANIŞMANLIK LTD. ŞTI. Özgür Karacaoğlu

MINISTRY OF CUSTOMS AND TRADE Başak Karakoç

MOROĞLU ARSEVEN Elcin Karatav

PEKIN & PEKIN Özge Kavasoğlu

THE BANKS ASSOCIATION OF TURKEY

Betül Kencebay TUYID - TURKISH IR SOCIETY

Burak Kepkep PAKSOY LAW FIRM Süleyman Kısaç

TURK TELEKOM Serhat Kisakurek BENER LAW OFFICE,

MEMBER OF IUS LABORIS Özlem Kızıl Voyvoda

ÇAKMAK AVUKATLIK ORTAKLIĞI Selman Koç

CERRAHOĞLU LAW FIRM Serhan Koçaklı KOLCUOĞLU DEMIRKAN

KOÇAKLI ATTORNEYS-AT-LAW Korhan Kocali CERRAHOĞLU LAW FIRM

Galya Kohen TABOGLU & DEMIRHAN

Umut Korkmaz PEKIN & PEKIN

Vedia Nihal Koyuncu TARLAN – BAKSI LAW FIRM

Nazım Olcay Kurt HERGUNER BILGEN OZEKE Avbala Kurtuldu

SERAP ZUVIN LAW OFFICES Dilara Leventoğlu

TABOGLU & DEMIRHAN Orhan Yavuz Mavioğlu

ADMD - MAVIOGLU & ALKAN LAW OFFICE

Maral Minasyan KOLCUOĞLU DEMIRKAN KOÇAKLI ATTORNEYS-AT-LAW

Gokhan Mirahmetoglu UNION OF CHAMBERS AND COMMODITY EXCHANGES OF TURKEY

Busra Nur ODAMAN & TASKIN LAW FIRM

Zumbul Odaman Taskin ODAMAN & TASKIN LAW FIRM Pelin Oguzer

MOROĞLU ARSEVEN

Mert Oner *KPMG* 

Yavus Oner KPMG

Volkan Oray GÜLER DINAMIK GÜMRÜK MÜSAVIRI IĞI AS

Mine Orer *ÇAKMAK AVUKATLIK ORTAKLIĞI* Kerem Utku Örer

TARLAN – BAKSI LAW FIRM Burcu Osmanoglu OSMANOGLU HUKUK |

OSMANOGLU LAW FIRM

Nursen Osmanoglu OSMANOGLU HUKUK | OSMANOGLU LAW FIRM

Mert Özden SARIIBRAHIMOĞLU LAW OFFICE Yusuf Mansur Özer

ERSOY BILGEHAN LAWYERS AND CONSULTANTS

Duygu Ozmen PEKIN & BAYAR LAW FIRM

Özlem Özyiğit YASED - INTERNATIONAL INVESTORS ASSOCIATION

Ahmed Pekin PEKIN & PEKIN

> Ferhat Pekin PEKIN & BAYAR LAW FIRM

İlknur Peksen ERSOY BILGEHAN LAWYERS AND CONSULTANTS

Ecem Pirler ÇAKMAK AVUKATLIK ORTAKLIĞI

Erenalp Rençber PEKIN & PEKIN

Dilara Saatçioğlu PWC TURKEY

Gülbin Şahinbeyoğlu CENTRAL BANK OF THE REPUBLIC OF TURKEY

Batuhan Şahmay BENER LAW OFFICE, MEMBER OF IUS LABORIS

Bulent Sarac MINISTRY OF CUSTOMS AND TRADE

Selim Sarıibrahimoğlu SARIIBRAHIMOĞLU LAW OFFICE Gülce Saydam Pehlivan

PAKSOY LAW FIRM Uğur Sebzeci

BEZEN & PARTNERS Simal Seker

PWC TURKEY Selen Senocak

KOLCUOĞLU DEMIRKAN KOÇAKLI ATTORNEYS-AT-LAW

Ömer Kayhan Seyhun CENTRAL BANK OF THE REPUBLIC OF TURKEY

Irmak Seymen ADMD - MAVIOGLU & ALKAN LAW OFFICE

Sinan Şığva GENERAL DIRECTORATE OF LAND REGISTRY AND CADASTRE

Sezil Simsek PWC TURKEY

Murat Soylu BEZEN & PARTNERS

Çağıl Sünbül PWC TURKEY

Esin Taboğlu TABOGLU & DEMIRHAN

Aysenaz Tahmaz ÇAKMAK AVUKATLIK ORTAKLIĞI

Dilara Tamtürk ADMD - MAVIOGLU & ALKAN LAW OFFICE

<sup>4</sup> Elif Tan MOROĞLU ARSEVEN

> Eda Tanriverdi TURUNÇ LAW OFFICE

Bekir Tarik Yigit GENERAL DIRECTORATE OF LAND REGISTRY AND CADASTRE ACKNOWLEDGMENTS

MaryRose Akii

Daniel Angualia

CO. ADVOCATES

Robert Apenya

Leria Arinaitwe

Justine Bagyenda

Edward Balaba

Robert Bbosa

KYEYUNE ROBERT

Alice Namuli Blazevic

& CO. ADVOCATES

Joseph Buwembo

Mark Bwambale

Matovu Emmy

Nasali Joan

AUTHORITY (KCCA)

Lwanga John Bosco

Nicholas Kabonge

Marion Kakembo

KSK ASSOCIATES

PWC UGANDA

CO. ADVOCATES

Doreen Kansiime

Stephen Kasenge

KSK ASSOCIATES

Allan Katangaza

ADVOCATES)

Arthur Katende

Baati Katende

David Katende

Sim K. Katende

& CO. ADVOCATES

Collins Dicksons

Kateshumhwa

**ADVOCATES** 

ENVIROKAD

Ali Kankaka

Francis Kamulegeya

KYAZZE, KANKAKA &

SEBALU & LULE ADVOCATES

BOWMANS (AF MPANGA,

KATENDE, SSEMPEBWA

KATENDE, SSEMPEBWA

KATENDE, SSEMPEBWA

Vincent Katutsi KATEERA & KAGUMIRE

Assumpta Kemigisha

NANGWALA, REZIDA

Sebaggala M. Kigozi

UGANDA MANUFACTURERS

& CO. ADVOCATES

Lucy Kemigisha

ASSOCIATION

Kenneth Kihembo

KSK ASSOCIATES

F١

UGANDA REVENUE AUTHORITY

& CO. ADVOCATES

& CO. ADVOCATES

PWC UGANDA

KATENDE, SSEMPEBWA

KAMPALA CAPITAL CITY

Mulindwa Muwonge Desire

BUWEMBO & CO. ADVOCATES

MARMA TECHNICAL SERVICES

BUWEMBO & CO. ADVOCATES

MARMA TECHNICAL SERVICES

BUWEMBO & CO. ADVOCATES

ΕY

BANK OF ÚGANDA

ANGUALIA, BUSIKU &

ENGORU, MÚTEBI ADVOCATES

SEBALU & LULE ADVOCATES

FBW GROUP

297

Aylin Tarlan Tüzemen TARLAN – BAKSI LAW FIRM

Eser Taşcı TUYID - TURKISH IR SOCIETY Mehmet Ali Taskin

ODAMAN & TASKIN LAW FIRM Selen Terzi Özsoylu

PAKSOY LAW FIRM Deniz Torun

ADMD - MAVIOGLU & ALKAN LAW OFFICE Oquz Tumis

*3E DANIŞMANLIK LTD. ŞTI.* Mehmet Selcuk Turkoglu

CAPITAL MARKETS BOARD OF TURKEY

PENETRA YMM LTD.

MOROĞI I ARSEVEN

HERGUNER BILGEN OZEKE

ADMD - MAVIOGLU &

Leyla Ulucan ERSOY BILGEHAN LAWYERS AND CONSULTANTS

MINISTRY OF ECONOMY

HERGUNER BILGEN OZEKE

TALAL ABU-GHAZALEH LEGAL (TAG-LEGAL)

HERGUNER BILGEN OZEKE

CERRAHOĞI U LAW FIRM

GÜLER DINAMIK GÜMRÜK MÜŞAVIRLIĞI AŞ

MEMBER OF IUS LABORIS

SERAP ZUVIN LAW OFFICES

CHAMBERS AND COMMODITY

SARIIBRAHIMOĞLU LAW OFFICE

PGLOBAL GLOBAL ADVISORY

AND TRAINING SERVICES LTD.

SOMAY HUKUK BÜROSU

SERAP ZUVIN LAW OFFICES

MMAKS ADVOCATES

TOBB - THE UNION OF

EXCHANGES OF TURKEY

Ayşegül Yalçınmani

ÇAKMAK AVUKATLIK ORTAKLIĞI

AI KAN I AW OFFICE

Burcu Tuzcu Ersin

Ibrahim Tutar

Kayra Üçer

Sait Uğur

Özlem Üntez

Burcu Urganci

Ü. Barış Urhan

Doğa Usluel

Anil Uysal

Ufuk Yalçın

Hasan Yaşar

PEKIN & PEKIN

Cüneyt Yetgin

Muhammet Yiğit

Beste Yıldızili

Can Yilmaz

Senay Yılmaz

Melis Yüksel

Murat Yülek

Izzet Zakuto

Serap Zuvin

UGANDA

BENER LAW OFFICE,

TURUNÇ LAW OFFICE

TÜSİAN

Mubaraka Nkuutu Kirunda UGANDA MANUFACTURERS ASSOCIATION

Lillian Helen Kuteesa NANGWALA, REZIDA & CO. ADVOCATES

Mercy Kyomugasho-Kainobwisho UGANDA REGISTRATION SERVICES BUREAU

Musuuza Lawrence BUWEMBO & CO. ADVOCATES

Arnold Lule ENGORU, MUTEBI ADVOCATES

Michael Malan COMPUSCAN CRB LTD.

Richard Marshall PWC UGANDA

Alex Mbonye Manzi UGANDA SHIPPERS COUNCIL

Paul Moores FBW GROUP

Robert Mugabe UGANDA REGISTRATION SERVICES BUREAU

Patrick Mugalula KATENDE, SSEMPEBWA & CO. ADVOCATES

Albert Mukasa BKA ADVOCATES

Cornelius Mukiibi C. MUKIIBI SENTAMU & CO. ADVOCATES

Priscilla Mutebi ENGORU, MUTEBI ADVOCATES

Miriam Nabatanzi UGANDA REGISTRATION SERVICES BUREAU

Harriet Nakaddu PWC UGANDA

AND CO

Victoria Nakaddu SEBALU & LULE ADVOCATES

Eva Nalwanga Gitta KASIRYE BYARUHANGA

Matthias Nalyanya LEX UGANDA ADVOCATES & SOLICITORS

Priscilla Namusikwe SHONUBI, MUSOKE & CO.

Jane Nankabirwa FBW GROUP

Diana Nannono KATENDE, SSEMPEBWA & CO. ADVOCATES

Nusula Kizito Nassuna CAPITAL MARKETS AUTHORITY

Martin Ngugi BROSBAN CONSULTANTS ARCHITECTURE AND PLANNING

Charles Odere LEX UGANDA ADVOCATES & SOLICITORS

Mercy Odu BOWMANS (AF MPANGA, ADVOCATES)

William Okello

Joseph Oteng Otogo ELECTRICITY REGULATORY AUTHORITY

Alex Rezida NANGWALA, REZIDA & CO. ADVOCATES

Moses Segawa SEBALU & LULE ADVOCATES Paul Semanda FBW GROUP Alan Shonubi SHONUBI, MUSOKE & CO.

Charles Lwanga Ssemanda BESTIN LIMITED Ambrose Turyahabwe

DHL GLOBAL FORWARDING (U) LTD. Bemanya Twebaze UGANDA REGISTRATION

SERVICES BUREAU

## UKRAINE

Yaroslav Abramov INTEGRITES Denys Absalyamov JSC UKRENERGOCHERMET

lgor Agarkov ROKADA GROUP

Mykola Agarkov EGOROV PUGINSKY AFANASIEV & PARTNERS

Mykola Aleksandrov EGOROV PUGINSKY AFANASIEV & PARTNERS

Rotov Alexander CONFEDERATION OF BUILDERS OF UKRAINE

Anna Babych AEQUO

Anastasia Belkina PWC

Gleb Bialyi EGOROV PUGINSKY AFANASIEV & PARTNERS

Aleksandr Biryukov LCF LAW GROUP

Oleg Boichuk EGOROV PUGINSKY AFANASIEV & PARTNERS

Bohdan Bon *DENTONS* Yulia Bondar

HLB UKRAINE

Timur Bondaryev ARZINGER

Alexander Borodkin VASIL KISIL & PARTNERS

Pavlo Byelousov AEOUO

Kateryna Chechulina CMS CAMERON MCKENNA LLC

laroslav Cheker KPMG

Sergey Chulkov KIEVENERGO

Graham Conlon CMS CAMERON MCKENNA LLC

lvan Demtso *KPMG* 

Aleksandr Deputat ELIT GROUP

Dmytro Donenko ENGARDE ATTORNEYS-AT-LAW Mariana Dudnyk

Igor Dykunskyy DLF ATTORNEYS-AT-LAW

Anna Folvarochna ASTERS

PW/C

Oleksandr Fomenko *KIEVENERGO* Andriy Fortunenko

AVELLUM Oleksandr Frolov CMS CAMERON MCKENNA LLC

Ivan Nikolaevich Gelyukh KIEVENERGO

Leonid Gilevich ILYASHEV & PARTNERS

Vitalii Grusevych CONFEDERATION OF BUILDERS OF UKRAINE

Yaroslav Guseynov PWC

Ilhar Hakhramanov AVELLUM

Vitalii Hamalii *PWC* 

Mykola Heletiy CMS CAMERON MCKENNA LLC

Dmytro Honcharenko ETERNA LAW

Oksana Ilchenko EGOROV PUGINSKY AFANASIEV & PARTNERS

Olga Ivanova *ARZINGER* 

Tetyana Ivanovich SPENSER & KAUFFMANN Jon Johannesson

IBCH

Oleg Kachmar VASIL KISIL & PARTNERS

Oleg Kanikovskyi PROXEN & PARTNERS

Kostiantyn Karaianov DLA PIPER UKRAINE LLC

Yuriy Katser *KPMG* 

Pavlo Khodakovsky ARZINGER

Halyna Khomenko

Vadym A. Kizlenko ILYASHEV & PARTNERS

Uliana Kolodii ZAMMLER 3PL

Maryana Kolyada

Nataliia Kondrashyna ASTERS

Stanislav Koptilin ILYASHEV & PARTNERS

Andrey Kosharny ELIT GROUP

Andrii Koshman KPMG

Vladimir Kotenko EY

Alla Kozachenko DLA PIPER UKRAINE LLC

Alona Kravchenko INYURPOLIS LAW FIRM

Alina Kuksenko ASTERS

Vitaliy Kulinich EGOROV PUGINSKY AFANASIEV & PARTNERS

Tatyana Kuzmenko AIG LAW FIRM Oles Kvyat ASTERS

Yulia Kyrpa AEQUO Oleksii Latsko EGOROV PUGINSKY

AFANASIEV & PARTNERS Yevgen Levitskyi AEQUO

Nikolay Alexandrovich Lezin KIEVGORSTROY Viktor Poternak

AIG LAW FIRM

AURORA PJSC

ASTERS

ASTERS

ASTÉRS

DENTONS

**KIEVENERGO** 

Olga Serbul

Viktoriia Prokharenko

Vadym Samoilenko

Olga Samusieva

Iuliia Savchenko

Maryana Sayenko

Natalia Selyakova

Viktor Semenyuta

Anna Shabinskava

SHABINSKAYA ANNA

Naida Shykhkerimova

Dmytro Simashko

EGOROV PUGINSKY

Natalia Spyrydonova EGOROV PUGINSKY

Andriy Stelmashchuk

Roman Stepanenko

EGOROV PUGINSKY

Andriy Stetsenko

Mykola Stetsenko

Artem Stoyanov

LCF LAW GROUP

Dmitriy Sykaluk

Dmytro Symanov

Marharyta Tatarova

Anna Tkachenko

Dmvtro Tkachenko

Dmytro Tkachenko

AND NOTARIAT AT THE

MINISTRY OF JUSTICE

STATE GEOKADASTRE

ATTORNEYS' ASSOCIATION

Andriy Tsvyetkov

Ivan Trofimenko

OF LIKRAINE

Oleg Tsvyah

GESTORS

DLA PIPER UKRAINE LLC

RIQUEZA CAPITAL GROUP, LLC

DEPT. OF STATE REGISTRATION

CAI & LENARD

ETERNÁ LAW

DENTONS

DLF ATTORNEYS-AT-LAW

CMS CAMERON

MCKENNA LLC

AVELLUM

AFANASIEV & PARTNERS

VASIL KISIL & PARTNERS

AFANASIEV & PARTNERS

AFANASIEV & PARTNERS

PRIVATE NOTARY

VIKTOROVNA

Stepan Shef

HL' UKRAINE

Victor Shekera

KPMG

KPMG

DLÁ PIPER

Anton Sintsov

Anastasia Sotir

Yulia Spolitak

ETERNA LAW

AEQUO

LAW FIRM IP & C CONSULT LLC

HLB UKRAINE

Maksym Libanov NATIONAL SECURITIES AND STOCK MARKET COMMISSION

Nickolas Likhachov SPENSER & KAUFFMANN

Artem Lukyanov DENTONS Anastasiya Lytvynenko ALKIRIS LAW FIRM

Dmytro Makarenko

Oleh Malskyy

Victor Marchan

CMS CAMERON

MCKENNA II C

Olexander Martinenko

Olena Martsynovska

Larysa Melnychuk

Arsenyy Milyutin

Ivan Mustanien

Adam Mycyk

Mariva Natsvna

AIG LAW FIRM

Artem Naumov

Yuriy Nechayev

Mykola Negrych

Anna Ogrenchuk

LCF LAW GROUP

Olena Ohonovska

Kateryna Oliynyk

Maryna Opirska

Olena Papazova

Alesya Pavlynska

Yuriy Petrenko

Konstantin Pilkov

Serhiy Piontkovsky

BAKÉR & MCKENŹIE

CAI & LENARD

Sergiy Popov

KPMG

SPENSER & KAUFFMANN

Liliya Palko

KPMG

KPMG

ARZÍNGER

EGOROV PUGINSKY

EGOROV PUGINSKY

AFANASIEV & PARTNERS

AFANASIEV & PARTNERS

DLA PIPER UKRAINE LLC

AVELLUM

INYURPOLIS LAW FIRM

GEOS DEVELOPMENT

AND CONSTRUCTION

DENTONŚ

FΥ

EGORÓV PÚGINSKY

AFANASIEV & PARTNERS

ZAMMLER 3PL

DLA PIPER UKRAINE LLC

ETERNA LAW

DENTONS

STATE SERVICE FOR GEODESY,

CARTOGRAPHY AND CADASTER

Serhii Uvarov *AVELLUM* 

Camiel van der Meij PWC

Andriy Valentinovich Vavrish CHIEF DEPARTMENT OF TOWN-PLANNING, ARCHITECTURE AND URBAN ENVIRONMENT DESIGN OF THE KIEV CITY STATE ADMINISTRATION

Slava Vlasov PWC

Yuliia Volkova AEQUO

Elena Volyanskaya LCF LAW GROUP

Olexiy Yanov LAW FIRM IP & C CONSULT LLC

Yulia Yashenkova AIG LAW FIRM

Aleksandra Yevstafyeva EGOROV PUGINSKY AFANASIEV & PARTNERS

Vasyl Yurmanovych INTEGRITES

Anton Zaderygolova DLA PIPER UKRAINE LLC

Galyna Zagorodniuk DLA PIPER UKRAINE LLC

Anna Zorya *ARZINGER* 

### **UNITED ARAB EMIRATES**

AL HAMD ELECTROMECHANICAL WORKS LLC

PEARL HOMES TECHNICAL SERVICES LLC DUBAI UAE

REED SMITH

Qurashi Abdulghani DUBAI MUNICIPALITY

Nadia Abdulrazagh NADIA ABDULRAZAGH ADVOCACY & LEGAL CONSULTATIONS

Saleh Abdurahman ARAA GROUP ADVOCATES & LEGAL CONSULTANTS

Laith Abu Qauod TALAL ABU-GHAZALEH LEGAL (TAG-LEGAL)

Hesam Aghaloui OHM ELECTROMECHANIC

Laila Al Asbahi TAMLEEK REAL ESTATE REGISTRATION TRUSTEE

Mahmood Al Bastaki DUBAI TRADE

Obaid Saif Atiq Al Falasi DUBAI ELECTRICITY AND WATER AUTHORITY

Yousuf Mohd Al Khazraji DUBAI ELECTRICITY AND WATER AUTHORITY

Abdullah Al Nasser ARAA GROUP ADVOCATES & LEGAL CONSULTANTS

Marwan Sultan Al Sabbagh DUBAI ELECTRICITY AND WATER AUTHORITY

Buti Al Subosi TAMLEEK REAL ESTATE REGISTRATION TRUSTEE

Faizan Asif Ali BLUE ZONE ELECTROMECHANICAL LLC Hussain Almatrood AL TAMIMI & COMPANY ADVOCATES & LEGAL CONSULTANTS

Layali AlMulla DUBAI MUNICIPALITY Mohammed Alsuboosi DUBAI COURTS

Yousaf Al-Suwaidi DUBAI COURTS

Piyush Bhandari INTUIT MANAGEMENT

CONSULTANCY Priyanka Bhandari INTUIT MANAGEMENT

CONSULTANCY

Maryam Bin Lahej Al-Falasi DUBAI COURTS

Mazen Boustany BAKER & MCKENZIE

Omar Bushahab BUSINESS REGISTRATION IN DEPARTMENT OF ECONOMIC DEVELOPMENT

Diego Carmona AL TAMIMI & COMPANY ADVOCATES & LEGAL CONSULTANTS

R. Chandran TRANSWORLD SHIPPING

Maggie Chang PWC UNITED ARAB EMIRATES

Pooja Dabir PWC UNITED ARAB EMIRATES

Niaz Ebrahim BRIGHT ELECTRICAL WORKS LLC

Ghassan El Asmar DUBAI ELECTRICITY AND WATER AUTHORITY

Amany El Bagoury AL SAFAR & PARTNERS ADVOCATES AND LEGAL CONSULTANTS Sved Ali Hussnain Gilani

AL MEHER CONTRACTING CO. LLC Nasim Hashim AFRIDI & ANGELL, MEMBER

OF LEX MUNDI Talal Mohammed Hassan Al-Tamimi AL TAMIMI & COMPANY

AL TAMIMI & COMPANY ADVOCATES & LEGAL CONSULTANTS

Ahmed Hegazy TAMLEEK REAL ESTATE REGISTRATION TRUSTEE

Bedarul Hoque POWER ELECTROMECHANICAL WORKS LLC Rita Jaballah

AL TAMIMI & COMPANY ADVOCATES & LEGAL CONSULTANTS

Tara Jamieson AFRIDI & ANGELL, MEMBER OF LEX MUNDI

Edger Larose Joseph AMPTEC ELECTROMECHANICAL LLC

Sony Joseph INTERTECHS ELECTROMECHANICAL CONTRACTORS LLC

Gul Kalam OHM ELECTROMECHANIC Jonia Kashalaba PWC UNITED ARAB EMIRATES Khaled Kilani ARAMEX EMIRATES LLC

Saurbh Kothari

AFRIDI & ANGELL, MEMBER OF LEX MUNDI

Vipul Kothari KOTHARI AUDITORS & ACCOUNTANTS

Ravi Kumar DUBAI TRADE

Charles S. Laubach AFRIDI & ANGELL, MEMBER OF LEX MUNDI

Daniele Lavalle AL ETIHAD CREDIT BUREAU

Rana Madi DUBAI MUNICIPALITY

Christine Maksoud BAROUDI & ASSOCIATES

Arslan Malik OHM ELECTROMECHANIC

Junaid Malik AL ETIHAD CREDIT BUREAU

Srikrishnan Mannapara SONY MEA

Shammas Manthadathil AL MURJAN ELECTRICAL INSTALLATION LLC

Lorance Mathew SAFE PLUS TECHNICAL SERVICES LLC

Mohamed Mihlar INTERGULF LTD. (AN IFFCO GROUP CO.)

Abdulla Mohamed ARAA GROUP ADVOCATES & LEGAL CONSULTANTS

Badih Moukarzel HUQOOQ LEGAL PRACTICE

Udayan Mukherjee DENTONS

Mohammed Murshed Alam AL MURJAN ELECTRICAL INSTALLATION LLC

Sarathe Natarajan NAFFCO

Himadri Pathak INTUIT MANAGEMENT CONSULTANCY

Vijendra Vikram Singh Paul TALAL ABU-GHAZALEH LEGAL (TAG-LEGAL)

lqbal Pedhiwala SHABMANS TRADING EST

Sinoj Philip Silvia Pretorius AFRIDI & ANGELL, MEMBER

OF LEX MUNDI Motaz Qaoud

AL KHAWAJA ENGINEERING CONSULTANCY

Samer Qudah AL TAMIMI & COMPANY ADVOCATES & LEGAL CONSULTANTS

Mohamed Younus Rafeeq BINLAHEJ ELECTROMECHANICAL LLC

Yusuf Rafiudeen DUBAI ELECTRICITY AND WATER AUTHORITY

Ashraf M. Rahman ADAM GLOBAL Azizur Rahman CHANCE ELECTROMECHANICAL WORKS LLC ACKNOWLEDGMENTS

ENGINEERING CONSULTANTS

Baher Yousef

GROUP (ECG)

EXPERIAN LTD.

Alexandra Adams

DLA PIPER UK LLP

CLYDE & CO

Philip Allenby

Clare Barras

Corina Barsa

CLYDE & CO.

Ravi Basra

INTERNATIONAL

Marie Batchelor

BIRKFTTS LLP

Andrew Booth

Moshe Bordon

& MCCLOY LLP

WEDLAKE BELLIP

Howard Bushell

HER MAIESTY'S

LAND REGISTRY

Ionathan Caldwell

DLA PIPER UK LLP

Brendon Christian

BUSINESS I AW BC

Karen Clarke

Colin Cochrane

REED SMITH LLP

Michael Collard

James Collinson

REED SMITH LLP

Ashley Damiral

& MCCLOY LLP

Shannon Diggory

RIGHT LEGAL ADVICE

REED SMITH LLP

Thomas Fancett

Paul Fleming

DECHERT LLP

Claire Fourel

ASHURST LLP

Nick Francis

Robert Franklin

Jack Gardener

CLYDE & CO.

CLYDE & CO.

PWC UNITED KINGDOM

Zaki Eiaz

James Cross

John Dewar

DLA PIPER UK LLP

Simon Cohen

Marlies Braun

NAFECO

Mohammed Zeen

UNITED KINGDOM

THE INSOLVENCY SERVICE

WHITE & CASE LLP LONDON

CMS CAMERON MCKENNA LLP

LUBBOCK FINE - MEMBER OF RUSSELL BEDFORD

ANDREW BOOTH ARCHITECT

MILBANK, TWEED, HADLEY

Rob Briggs CMS CAMERON MCKENNA LLP

CMS CAMERON MCKENNA LLP

SHEARMAN & STERLING LLP

5 PUMP COURT CHAMBERS

CMS CAMERON MCKENNA LLP

CMS CAMERON MCKENNA LLP

MILBANK, TWEED, HADLEY

299

Mohammed Sanaur Rahman AL BADHA ELECTRICAL & SANITARY INS. LLC

Nooshin Rahmanijade ARAA GROUP ADVOCATES & LEGAL CONSULTANTS

Johnson Rajan INTUIT MANAGEMENT CONSULTANCY

Mehul Rajyaguru AL HILI STAR ELECTROMECHANICAL WORKS LLC

Chatura Randeniya AFRIDI & ANGELL, MEMBER OF LEX MUNDI

Jochem Rossel
PWC UNITED ARAB EMIRATES

Mohammad Safwan AL HASHEMI PLANNERS,

ARCHITECTS, ENGINEERS

Mohammed Ahmed Saleh DUBAI MUNICIPALITY

Osama Shabaan TALAL ABU-GHAZALEH LEGAL (TAG-LEGAL)

Hassan Shakrouf

Advaita Sharma ADAM GLOBAL

Walid Takrouri

DUBAI COURTS

Nitin Tirath

DUBAI TRADE

Mohsen Tomh

CONSULTANCIES

WORKS LLC

WORKS LLC

DYNATRADE

CONSULTANTS

CONSULTANTS

OF LEX MUNDI

Anna White

Alan Wood

Victoria Yates

Jody Waugh

Hannan Uddin

Arun Udayabhanu

BRIGHT ELECTRICAL

Sriram Viswanathan

AUTOMOTIVE GROUP

ADVOCATES & LEGAL

Gary Watts AL TAMIMI & COMPANY

AL TAMIMI & COMPANY

AFRIDI & ANGELL, MEMBER

PWC UNITED ARAB EMIRATES

AFRIDI & ANGELL, MEMBER OF LEX MUNDI

ADVOCATES & LEGAL

CHANCE ELECTROMECHANICAL

Clinton Slogrove AL TAMIMI & COMPANY ADVOCATES & LEGAL CONSULTANTS

Izabella Szadkowska AL TAMIMI & COMPANY ADVOCATES & LEGAL CONSULTANTS

AL ETIHAD CREDIT BUREAU

Hamad Thani Mutar

**OPTIONS ENGINEERING** 

Donald Gray DARWIN GRAY LLP

Louise Gullifer OXFORD UNIVERSITY, COMMERCIAL LAW CENTER

Marc Harvey DLA PIPER UK LLP

Andrew Haywood PENNINGTONS MANCHES LLP

Nicky Heathcote HER MAJESTY'S LAND REGISTRY

Robert Hillhouse CLYDE & CO.

Jess Hogan DLA PIPER UK LLP

Chris Horrocks DECHERT LLP

Daden Hunt BIRKETTS LLP

Karl Hurley OFGEM

Michael Josypenko INSTITUTE OF EXPORT

Katherine Keenan WEDLAKE BELL LLP

Pascal Lalande HER MAJESTY'S LAND REGISTRY

Keavy Larkin OFGEM

Mickael Laurans THE LAW SOCIETY OF ENGLAND & WALES

Bob Ledsome DEPARTMENT FOR COMMUNITIES AND LOCAL GOVERNMENT

Sarah Leslie SHEPHERD & WEDDERBURN

Monika Lorenzo-Perez REED SMITH LLP

Suzy Lovell CMS CAMERON MCKENNA LLP

Ryan Lynch MEMERY CRYSTAL LLP

Joanna Macintosh LATHAM & WATKINS LLP

Neil Maclean SHEPHERD & WEDDERBURN

Neil Magrath UK POWER NETWORKS

Christopher Mallon SKADDEN, ARPS, SLATE, MEAGHER & FLOM LLP

Peter Manning SIMMONS & SIMMONS LLP

Jane Marsden MEMERY CRYSTAL LLP Charles Mayo

SIMMONS & SIMMONS LLP Antoinette McManus

PWC UNITED KINGDOM

Monika Mecevic DECHERT LLP

Paul Miller REED SMITH LLP Charlotte Moller

REED SMITH LLP

Agnes Molnar REED SMITH

Becca Naylor REED SMITH LLP Tom Neilson MILBANK, TWEED, HADLEY & MCCLOY LLP

Peter Newman MILBANK, TWEED, HADLEY & MCCLOY LLP

Kevin Nicholson
PWC UNITED KINGDOM

Phil Norton

Felicia Hanson Ofori-Quaah MILBANK, TWEED, HADLEY & MCCLOY LLP

Elizabeth Ormesher CMS CAMERON MCKENNA LLP Ivan Orsolini

REED SMITH LLP Karolina Pechanova DIAZ REUS & TARG I I P

Ross Pooley LATHAM & WATKINS LLP

Helena Potts LATHAM & WATKINS LLP

Alexander Reus DIAZ REUS & TARG LLP Lizzette Robleto de Howarth

THE LAW SOCIETY OF ENGLAND & WALES

Alex Rogan SKADDEN, ARPS, SLATE,

MEAGHER & FLOM LLP David Rough FREEDOM INFRASTRUCTURE SERVICES

Philippa Scott SHEARMAN & STERLING LLP

Angela Shaw HER MAJESTY'S LAND REGISTRY Sandra Simoni DEPARTMENT FOR

COMMUNITIES AND LOCAL GOVERNMENT Stuart Swift

MILBANK, TWEED, HADLEY & MCCLOY LLP Alex Turner

DEPARTMENT FOR COMMUNITIES AND LOCAL GOVERNMENT

Julia Vaynzof CLYDE & CO.

Amelia Villiers-Stuart WEDLAKE BELL LLP

Alistair White DI A PIPFR UK I I P

Geoff Wilkinson WILKINSON CONSTRUCTION CONSULTANTS

Nicholas Williams REED SMITH

> Alexandra Wood CLYDE & CO.

David Ziyambi LATHAM & WATKINS LLP

## **UNITED STATES**

LOS ANGELES DEPARTMENT OF WATER AND POWER Sam J. Alberts

DENTONS Benjamin Alexander GREENBERG GLUSKER FIELDS CLAMAN & MACHTINGER LLP Manish Antani EISNER JAFFE PC Pamy J. S. Arora CORNELL GROUP, INC. Eve Brackmann

STUART KANE Steven Clark CLARK FIRM PLLC

Federico Cruz

María Amalia Cruz Vilas Dhar

DHAR LAW, LLP Joshua L. Ditelberg

SEYFARTH SHAW LLP Motsa Dubois FIABCI

Michael Dyll TEXAS INTERNATIONAL FREIGHT

David Elden PARKER, MILLIKEN, CLARK, O'HARA & SAMUELIAN

Julia Fetherston BOSTON CONSULTING GROUP

Irma Foley ORRICK, HERRINGTON & SUTCLIFFE LLP

Robert Goethe CORNELL GROUP, INC.

William Gould

Javier Gutierrez STUART KANE

Tony Hadley EXPERIAN

Thomas Halket HALKET WEITZ LLP

Timi Anyon Hallem MANATT, PHELPS & PHILLIPS, LLP

Donald Hamman

Dennis Harber MIAMI LEGAL, TITLE & REMEDIATION

Sanford Hillsberg TROYGOULD PC

Neil Jacobs NI JACOBS & ASSOCIATES

Christopher Kelleher SEYFARTH SHAW LLP

Joshua Kochath COMAGE CONTAINER LINES

John LaBar HENRY, MCCORD, BEAN, MILLER, GABRIEL & LABAR PLLC

& LABAR PLLC

CLIFTONLARSONALLEN LLP Wen-Ching Lin LAW OFFICES OF

WEN-CHING LIN Bradford L. Livingston

SEYFARTH SHAW LLP

ARENT FOX LLP Dietrick Miller

TROYGOULD PC Stephanie Moura

INTERNATIONAL

Kelly J. Murray PWC UNITED STATES David Newberg COLLIER, HALPERN, NEWBERG, NOLLETTI, LLP

Samuel Nolen RICHARDS, LAYTON & FINGER, P.A., MEMBER OF LEX MUNDI Gaston Atchugarry

GUYER & REGULES,

MEMBER OF LEX MUNDI

Luis Burastero Servetto

Valeria Cabrejos

Lucia Carbajal

Augusto Cibils

PWC URUGUAY

TMF GROUP

Victoria Costa

Maria Noel Corchs

HUGHES & HUGHES

Hernán de la Euente

Fernando De Posadas

SUPERINTENDENCIA DE

SERVICIOS FINANCIEROS

Carolina Diaz De Armas

MEMBER OF LEX MUNDI

**BERGSTEIN ABOGADOS** 

Javier Fernández Zerbino

BADO, KUSTER, ZERBINO

Analía Fernández Gonzalez

BANCO CENTRAL

GUYER & REGULES,

DEL URUGUAY

& RACHETTI

Hector Ferreira

Fabiana Ferreyra

TME GROUP

Federico Florin

Sergio Franco

PWC URUGUAY

Andrés Fuentes

Diego Galante

Margarita Garcia

Alejandra García

Daniel García

PWC URUGUAY

ELÉCTRICA (UTE)

Rodrigo Goncalvez

GUYER & REGULES,

Daniel Gonzalez

MEMBER OF LEX MUNDI

POSADAS, POSADAS & VECINO

Enrique Garcia Pini

ADMINISTRACIÓN NACIONAL DE USINAS Y TRANSMISIÓN

FERRERE ABOGADOS

GUYER & REGULES,

MEMBER OF LEX MUNDI

ARCIA STORACE FUENTES MEDINA ABOGADOS

GAI ANTE & MARTINS

ESTUDIO I OZANO I TDA.

HUGHES & HUGHES

Juan Federico Fischer

FISCHER & SCHICKENDANTZ

Rosana Díaz

JOSE MARIA FACAL & CO.

ESCRIBANÍA DE LA FUENTF

POSADAS, POSADAS & VECINO

Leonardo Couto

Federico Caresani

GALANTE & MARTINS

AMORIN ABOGADOS

LUIS BURASTERO & ASOC.

POSADAS, POSADAS & VECINO

Leticia Barrios

Juan Bonet

Sofia Borba

ARCHITECT

GASTON ATCHUGARRY

AROUITECTURA-URUGUAY

Christopher O'Connell PARKER, MILLIKEN, CLARK, O'HARA & SAMUELIAN

Richard O'Neill CONSOLIDATED EDISON CO. OF NY, INC.

Eric Pezold SNELL & WILMER

Darrell Pierce DYKEMA

Shanen Prout LAW OFFICE OF SHANEN R. PROUT Kenneth Rosen

SCHOOL OF LAW

NYC DEPARTMENT

Daren M. Schlecter

LAW OFFICE OF DAREN

SHAWNCOULSON LLP

FOX ROTHSCHILD LLP

Richard Rosen

OF BUILDINGS

M SCHIECTER

William Shawn

Joseph Tannous

Michael Temin

Julie Travis

lavier Villa

IT CONSTRUCTION

Magda Theodate

Frederick Turner

TURNER & TURNER

James J. Varellas III

RUSSELL BEDFORD

Ann Marie Zaletel

SEYFARTH SHAW LLP

LAW OFFICES OF OLGA

INTERNATIONAL

Robert Wallace

STUART KANF

Olga Zalomiy

ZALOMIY, PC

Isaac B. Zaur

REISBAUM LLP

Malka Zeefe

URUGUAY

DE INFORMES

GRAFTZ NUÑFZ

VIANA & BRAUSE

Marta Alvarez

ELÉCTRICA (UTE)

Bernardo Amorín

Alfredo Arocena

AMORIN ABOGADOS

FERRERE ABOGADOS

EQUIFAX - CLEARING

JIMÉNEZ DE ARÉCHAGA,

ADMINISTRACIÓN NACIONAL

DE USINAS Y TRANSMISIÓN

DENTONS

CLARICK GUERON

VARELLAS & VARELLAS

GLÕBAL EXECUTIVE

TRADE CONSULTING

KAMINE CONSTRUCTION LAW

UNIVERSITY OF ALABAMA

Nelson Alfredo Gonzalez SDV URUGUAY

Pablo Gonzalez TMF GROUP

Renato Guerrieri GUYER & REGULES, MEMBER OF LEX MUNDI

Tomas Gurmendez POSADAS, POSADAS & VECINO

Andrés Hessdörfer OLIVERA ABOGADOS

Marcela Hughes HUGHES & HUGHES

Alfredo Inciarte Blanco ESTUDIO INCIARTE

Jimena Lanzani GUYER & REGULES, MEMBER OF LEX MUNDI

Santiago Madalena GUYER & REGULES, MEMBER OF LEX MUNDI

Leandro Marques PWC URUGUAY

Ana Claudia Marrero BERGSTEIN ABOGADOS

Enrique Martínez Schickendantz ASOCIACIÓN DE DESPACHANTES DE ADUANA DEL URUGUAY

Leonardo Melos

Ricardo Mezzera MEZZERA ABOGADOS

Alejandro Miller Artola GUYER & REGULES, MEMBER OF LEX MUNDI

Daniel Ignacio Mosco Gómez GUYER & REGULES, MEMBER OF LEX MUNDI

Pablo Mosto ADMINISTRACIÓN NACIONAL DE USINAS Y TRANSMISIÓN ELÉCTRICA (UTE)

Mateo Noseda GUYER & REGULES, MEMBER OF LEX MUNDI

María Concepción Olivera OLIVERA ABOGADOS

Juan Martín Olivera Amato OLIVERA ABOGADOS

Lucía Patrón FERRERE ABOGADOS

Mariana Pisón BERGSTEIN ABOGADOS

Walter Planells FERRERE ABOGADOS

Maria Clara Porro FERRERE ABOGADOS

María Posada SUPERINTENDENCIA DE SERVICIOS FINANCIEROS -BANCO CENTRAL DEI URUGUAY

María Carolina Queraltó ARCIA STORACE FUENTES MEDINA ABOGADOS

María Macarena Rachetti PWC URUGUAY

Agustín Rachetti Pérez BADO, KUSTER, ZERBINO & RACHETTI

Cecilia Ricciardi FISCHER & SCHICKENDANTZ Carolina Sarroca ARCIA STORACE FUENTES MEDINA ABOGADOS

Eliana Sartori PWC URUGUAY

Leonardo Slinger GUYER & REGULES, MEMBER OF LEX MUNDI

Fabiana Steinberg HUGHES & HUGHES

Dolores Storace ARCIA STORACE FUENTES MEDINA ABOGADOS

Carolina Techera PWC URUGUAY Lucia Techera GUYER & REGULES.

MEMBER OF LEX MUNDI

FISCHER & SCHICKENDANTZ Gerardo Viñoles VIÑOLES ARQUITECT STUDIO

Mario Vogel *TMF GROUP* María Eugenia Yavarone

FERRERE ABOGADOS

## UZBEKISTAN

UZBEKENERGO

Ulugbek Abdullaev DENTONS Jahongir Abdurasulov CHARGES REGISTRY OF THE

CENTRAL BANK OF UZBEKISTAN Ravshan Adilov CENTIL LAW FIRM

Azizbek Akhmadjonov KOSTA LEGAL

Rustam Akramov GRATA INTERNATIONAL

Bobir Artukmetov

Elvina Asanova GRATA INTERNATIONAL

Bokhodir Atakhanov CENTER FOR COORDINATION AND DEVELOPMENT OF SECURITIES MARKET

Jakhongir Azimov DIPLOMAT LAW FIRM

Alisher Chaykhov CHAMBER OF COMMERCE AND INDUSTRY OF UZBEKISTAN (CCIU)

Maxim Dogonkin KOSTA LEGAL

Nail Hassanov KOSTA LEGAL

Nadira Hassanova AZALIA IMPREX

Kamilla Khamraeva CENTIL LAW FIRM

Sergey Mayorov SIMAY KOM

Muzaffar Salomov CREDIT BUREAU CREDIT INFORMATIONAL-ANALYTICAL CENTRE LLC

Nizomiddin Shakhabutdinov LEGES ADVOKAT LAW FIRM

Alisher Shaykhov CHAMBER OF COMMERCE AND INDUSTRY UZBEKISTAN

Sofia Shaykhrazieva CENTIL LAW FIRM Otabek Suleimanov CENTIL LAW FIRM Nargiza Turgunova

GRĂTA INTERNATIONAL

# VANUATU

UTILITIES REGULATORY AUTHORITY OF VANUATU

Barry Amoss SOUTH SEA SHIPPING (VANUATU) LTD.

Loïc Bernier CAILLARD & KADDOUR

Alan Brown FLETCHER CONSTRUCTION

Shirley Bule BARRETT & PARTNERS

Laurence Cameron PACIFIC CUSTOMS & FREIGHT AGENCIES

> Frederic Derousseau UNELCO

Delores Elliott

David Hudson HUDSON & SUGDEN

Bill Jimmy VANUATU'S OWN LOGISTICS

Chris Kernot

FR8 LOGISTICS LTD. Sandy Mwetu MUNICIPALITY OF PORT VILA

Mark Pardoe SOUTH SEA SHIPPING (VANUATU) LTD.

(VANUATU) LTD. Nisha Rambay BARRETT & PARTNERS

Mark Stafford BARRETT & PARTNERS

Martin St-Hilaire CABINET AJC, AN INDEPENDENT CORRESPONDENT MEMBER OF DFK INTERNATIONAL

#### **VENEZUELA, RB**

Claudia Abreu BAKER & MCKENZIE

Tamara Adrian ADRIAN & ADRIAN

Yanet Aguiar DESPACHO DE ABOGADOS MIEMBROS DE NORTON

ROSE FULBRIGHT SC Juan Enrique Aigster

HOET PELAEZ CASTILLO & DUQUE Servio T. Altuve Jr.

SERVIO T. ALTUVE R. & ASOCIADOS

Leidys Amengual CONAPRI

Aixa Añez D'EMPAIRE REYNA & ASOCIADOS

Carlos Bachrich Nagy DE SOLA PATE & BROWN, ABOGADOS - CONSULTORES

Marian Basciani DE SOLA PATE & BROWN, ABOGADOS - CONSULTORES

Francesco Castiglione BAKER & MCKENZIE

Geraldine d'Empaire D'EMPAIRE REYNA & ASOCIADOS Arturo De Sola Lander DE SOLA PATE & BROWN, ABOGADOS - CONSULTORES ACKNOWLEDGMENTS

CÁMARA DE CONSTRUCCION

DESPACHO DE ABOGADOS

MIEMBROS DE NORTON

HOET PELAEZ CASTILLO

HOET PELAEZ CASTILLO

Lenhy Saraid Torrealba Flores

ROSE FUI BRIGHT SC

Eva Marina Santos

Laura Silva Aparicio

EMPRESAS MEDINA

Oscar Ignacio Torres

RENGEL & PAZ

& ASOCIADOS

Jose Valecillos

& ASOCIADOS

VIETNAM

Arnoldo Troconis

D'EMPAIRE REYNA

D'EMPAIRE REYNA

Delfin Zambrano

Viet Anh Hoang

Frederick Burke

(VIETNAM) LTD.

Tran Cong Ouoc

DIMAC LAW FIRM

BAKER & MCKENZIE

BIZCONSULT LAW FIRM

Giles Thomas Cooper

DUANE MORRIS LLC

Thi Bich Tram Dao

Thuy Linh Do

INTERNATIONAL

Dang The Duc

Thanh Duong

ALIAT LEGAL

DIMAC LAW FIRM

Thanh Long Duong

Lien Duong Hong

PWC VIETNAM

Le Hong Phong

Dai Thang Huynh

Milton Lawson

DFRINGER

Nhan Le

Anh Tuan Le

DFDI

BIZCONSULT LAW FIRM

FRESHFIELDS BRUCKHAUS

THE NATIONAL CREDIT

DUANE MORRIS LLC

RUSSIN & VECCHI

Phuong Uyen Le Hoang

INFORMATION CENTRE - THE STATE BANK OF VIETNAM

Linh Doan

INDOCHINE COUNSEL

RUSSELL BEDFORD KTC

ADVISORS - MEMBER

OF RUSSELL BEDEORD

LVN & ASSOCIATES

INDOCHINE COUNSEL

ASSURANCE & BUSINESS

GRANT THORNTON LLP

HO CHI MINH CITY POWER

CORPORATION (EVN HCMC)

TRAVIESO EVANS ARRIA

Carlos Rivero

DE VENEZUELA

CONAPRI

& DUOUF

& DUQUE

Pedro Saghy

Andreína Rondón

301

Carlos Domínguez Hernández HOET PELAEZ CASTILLO & DUQUE

Omar Fernandez Russo CEPACEX

Jose Javier Garcia PWC VENEZUELA

Maria Geige DESPACHO DE ABOGADOS MIEMBROS DE NORTON ROSE FULBRIGHT SC

Luis Ignacio Gil Palacios PALACIOS, ORTEGA Y ASOCIADOS

Adriana Goncalves BAKER & MCKENZIE

Andres Gonzalez Crespo CASAS RINCON GONZALEZ RUBIO & ASOCIADOS

Diego Gonzalez Crespo CASAS RINCON GONZALEZ RUBIO & ASOCIADOS Enrique Gonzalez Crespo

CASAS RINCON GONZALEZ

RUBIO & ASOCIADOS

HURTADO ESTEBAN Y ASOCIADOS - MEMBER

OF RUSSELL BEDFORD

RODRIGUEZ & MENDOZA

DESPACHO DE ABOGADOS

TRANSPORTE INTERNACIONAL

Rafael Alberto Medina Ulacio

MENDOZA DAVILA TOLEDO

LÓGICA OCEÁNICA, CA

MIEMBROS DE NORTON

ROSE FULBRIGHT SC

PALACIOS, ORTEGA

Alfredo Hurtado

INTERNATIONAL

Carla Hurtado

Enrique Itriago

Daniela Jaimes

Gabriela Longo

Y ASOCIADOS

Sarai Lopez

Greta Marazzi

ADRIAN & ADRIAN

EMPRESAS MEDINA

Pedro Mendoza

Maritza Meszaros

BAKER & MCKENZIE

José Manuel Ortega

PALACIOS, ORTEGA

Y ASOCIADOS

Pedro Pacheco

Bruno Paredes

LOGISTIKA TSM

PWC VENEZUELA

Bernardo Pisani

Eduardo Porcarelli

RODRIGUEZ & MENDOZA

Juan Carlos Pró-Rísquez

MIEMBROS DE NORTON

ROSE FUI BRIGHT SC

DESPACHO DE ABOGADOS

Ruth Paz

CONAPRI

PWC VENEZUELA

Lorena Mingarelli Lozzi

DE SOLA PATE & BROWN,

ABOGADOS - CONSULTORES

Loc Le Thi YKVN

Logan Leung RAJAH & TANN LCT LAWYERS

Tien Ngoc Luu VISION & ASSOCIATES

Christopher Marjoram PWC VIETNAM

Hoang Minh Duc DUANE MORRIS LLC

Duy Minh Ngo *VB LAW* 

Anh Thi Tu Nguyen INDOCHINE COUNSEL

Ha Nguyen DIMAC LAW FIRM

Huong Nguyen MAYER BROWN LLP

Khanh Ly Nguyen RUSSELL BEDFORD KTC ASSURANCE & BUSINESS ADVISORS - MEMBER OF RUSSELL BEDFORD INTERNATIONAL

Minh Tuan Nguyen VIET PREMIER LAW LTD.

Oanh Nguyen BAKER & MCKENZIE (VIETNAM) LTD.

Quoc Phong Nguyen ALIAT LEGAL

Thi Minh Ngoc Nguyen THE NATIONAL CREDIT INFORMATION CENTRE - THE STATE BANK OF VIETNAM

Thi Phuong Lan Nguyen VIETNAM CREDIT INFORMATION JSC (PCB)

Thi Phuong Thao Nguyen VIETNAM CREDIT

INFORMATION JSC (PCB) Tien Hoa Nguyen

*S&B LAW* Tieu My Nguyen

HONOR PARTNERSHIP LAW COMPANY LIMITED (HPLAW)

Tram Nguyen LVN & ASSOCIATES

Tram Nguyen YKVN

Trang Nguyen THE NATIONAL CREDIT INFORMATION CENTRE - THE STATE BANK OF VIETNAM

Dong Huong Nguyen Thi RAJAH & TANN LCT LAWYERS

Hung Duy Pham RUSSELL BEDFORD KTC ASSURANCE & BUSINESS ADVISORS - MEMBER OF RUSSELL BEDFORD INTERNATIONAL

Huong Pham YKVN

Thanh Huong Pham THE NATIONAL CREDIT INFORMATION CENTRE - THE STATE BANK OF VIETNAM

Anh Vu Phan INDOCHINE COUNSEL

Phan Nguyen Minh Phuong VN COUNSEL

Dang Anh Quan RUSSIN & VECCHI

Nguyen Que Tam CSP LEGAL LLC Van Anh Thai RUSSELL BEDFORD KTC -MEMBER OF RUSSELL BEDFORD INTERNATIONAL Nguyen Thi Hong Thang

VN COUNSEL Dinh The Phuc ELECTRICITY REGULATORY AUTHORITY OF VIETNAM

Tan Heng Thye CSP LEGAL LLC Chi Anh Tran

BAKER & MCKENZIE (VIETNAM) LTD.

Son Tran Duc RAJAH & TANN LCT LAWYERS Nam Hoai Truong

INDOCHINE COUNSEL

Tran Yen Uyen CSP LEGAL LLC

Dzung Vu LVN & ASSOCIATES Hong Hanh Vu MAYER BROWN LLP

Phuong Vu LVN & ASSOCIATES

Thu Hang Vu HONOR PARTNERSHIP LAW COMPANY LIMITED

Que Vu Thi RAJAH & TANN LCT LAWYERS Son Ha Vuong VISION & ASSOCIATES

## WEST BANK AND GAZA

PALESTINE TRADE CENTER - PALTRADE Khaldon Abu Alsoud ARAB BANK

Nidal Abu Lawi PALESTINE REAL ESTATE INVESTMENT CO.

Tareq Al Masri MINISTRY OF NATIONAL ECONOMY

Shadi Al-Haj *PWC* 

Sharhabeel Al-Zaeem AL-ZAEEM & ASSOCIATES

Haytham L. Al-Zubi AL-ZUBI LAW OFFICE

Moayad Amouri *PWC* Thaer Amro

AMRO & ASSOCIATES LAW OFFICE

Muhanad Assaf ITTQAN CONSULTING SERVICES Firas Attereh

HUSSAM ATTEREH GROUP FOR LEGAL SERVICES Duaa Aweida

ITTQAN CONSULTING SERVICES Anan Boshnag

E-FREIGHT INTERNATIONAL CO. Imad Dayyah

TRAINING & MANAGEMENT INSTITUTE (TAMI)

Ashraf Far ITTQAN CONSULTING SERVICES

Ali Faroun PALESTINIAN MONETARY AUTHORITY

Philip Farrage BAKER TILLY INTERNATIONAL Victor Ghattas *ARCO* Lina Ghbeish

PALESTINE CAPITAL MARKETS AUTHORITY

Hussein Habbab PALESTINE IJARA COMPANY

Nadeen Haddad THE PALESTINIAN COMPANY FOR OPERATIONAL AND CAPITAL LEASE (PALLEASE)

Mohannad Hajali EY

Ali Hamoudeh JERUSALEM DISTRICT ELECTRICITY COMPANY (JDECO)

George Handal BETHLEHEM FREIGHT

Omar Hannoun PALESTINE REAL ESTATE INVESTMENT CO.

Samir Hulileh PADICO HOLDINGS

Hiba I. Husseini HUSSEINI & HUSSEINI Ayman Jbail

EY Bilal Kamal KAMAL LAW FIRM Rasem Kamal

KAMAL & ASSOCIATES -ATTORNEYS AND COUNSELLORS-AT-LAW

Mohamed Khader LAUSANNE TRADING CONSULTANTS

Deena Khalaf AL KAMAL SHIPPING AND CLEARING CO. (LTD.)

Raja Khwialed COMPANIES CONTROL

Mahmoud Kittana KAMAL LAW FIRM

Sireen Lubbadeh MINISTRY OF NATIONAL ECONOMY

Dima Saad Mashaqi RAMALLAH MUNICIPALITY

Wroud Meliji THE PALESTINIAN COMPANY FOR OPERATIONAL AND CAPITAL LEASE (PALLEASE)

Emir Mushahwar LAW OFFICES OF NABIL A. MUSHAHWAR

Manal Nassar JERUSALEM DISTRICT ELECTRICITY COMPANY (JDECO)

Tony H. Nassar A.F. & R. SHEHADEH LAW OFFICE

Mark-George Nesnas ITTQAN CONSULTING SERVICES

Raed Rajab Wael Saadi

*PWC* Hazem Salah

ARAB BANK ICES Mavsa Sarhan

PALESTINIAN MONETARY AUTHORITY Suhaib Sharief THE PALESTINIAN COMPANY FOR OPERATIONAL AND CAPITAL LEASE (PALLEASE) Kareem Fuad Shehadeh A.F. & R. SHEHADEH Khaled Mohammed Salem Ali

LUQMAN LEGAL ADVOCATES

& LEGAL CONSULTANTS

ENERGY MANAGEMENT

Nigel Truscott

**7A**MRIA

SERVICES

Sudhir Balsure

SWIFT FREIGHT

Salome Banda

Wilson Banda

AGENCY (PACRA)

Lewis K. Bwalya

ZESCO LTD.

REGISTRATION

Lilian Chibale

KPMG

Mutale

ELLIS & CO.

AGENCY (PACRA)

**KPMG** 

INTERNATIONAL LTD.

Agatha Ntutuma Banda

NATURAL RESOURCES

MINISTRY OF LANDS AND

PATENTS AND COMPANIES REGISTRATION

Anthony Bwembya PATENTS AND COMPANIES

Bonaventure Chibamba

Mwelwa Chibesakunda

Sydney Chipoyae

PRACTITIONERS

Alick Chirwa

JOHN KAITĖ LĖGAL

SINOK LOGISTICS LTD.

Bradley Choonga

Namuyombe Gondwe

INTERNATIONAL LTD.

Prasad Hettiarachchi

Malcolm G.G. Jhala

Bruce Kaemba ZAMBIA CUSTOMS AND

FORWARDING AGENTS

ELECTRICAL MAINTENANCE

CORPUS LEGAL PRACTITIONERS

PWC ZAMBIA

SWIFT FREIGHT

LUSAKA LTD.

lackie Ihala

DFI OITTE

ASSOCIATION

HIGH COURT

John K. Kaite

PRACTITIONERS

Kelly Kalumba

Arnold Kasalwe

Johan Lombaard

Fumanikile Lungani

Christopher Mapani

REGISTRATION

AGENCY (PACRA)

FY ZAMRIA

Charles Kafunda

IOHN KAITE LEGAL

GREEN COLD ARCHITECTS

MANICA AFRICA PTY. LTD.

PATENTS AND COMPANIES

CORPUS LEGAL PRACTITIONERS

CHIBESAKUNDA & COMPANY,

MEMBER OF DLA PIPER GROUP

Sydney Chisenga CORPUS LEGAL PRACTITIONERS

DAMAC GROUP

LAW OFFICE Mazin Theeb SHAHD ELECTRICAL ENGINEERING CONSULTANTS

Tareg Z. Tougan

EQUITY LEGAL GROUP Yazeed Zakarneh PALESTINIAN SHIPPERS' COUNCII

Kosty Ziadeh ZIADEH LAW OFFICE

#### YEMEN, REP.

Khalid Abdullah SHEIKH MOHAMMED ABDULLAH SONS (EST. 1927)

Tariq Abdullah LAW OFFICES OF SHEIKH TARIQ ABDULLAH

Shafiq Adat LAW OFFICES OF SHEIKH TARIQ ABDULLAH

Jamal Adimi JAMAL ADIMI LAW OFFICE

Ghazi Shaif Al Aghbari AL AGHBARI & PARTNERS LAW FIRM

Maher Al Kladi LAW OFFICES OF SHEIKH TARIQ ABDULLAH

Khaled Al Wazir *KHALED AL WAZIR LAW FIRM* Noura Yahya H. Al-Adhhi

CENTRAL BANK OF YEMEN Yaser Al-Adimi ABDUL GABAR A. AL-ADIMI FOR CONSTRUCTION & TRADE

GRANT THORNTON YEMEN

KHALED AL-BURAIHI FOR

ADVOCACY & LEGAL SERVICES

Ramzi Al-Ariqi

Khaled Al-Buraihi

Ahmed Al-Gharasi

MOHAMED TAHA

HAMOOD & CO.

Omar Al-Oatani

Oais Alsanabani

Al-sharmani

Amani Hail

Ejlal Mofadal

AL AGHBARI &

LAWYER

Q&A LAW OFFICE

Mahmood Abdulaziz

Abdulla Farouk Lugman

& LEGAL CONSULTANTS

LUQMAN LEGAL ADVOCATES

CENTRAL BANK OF YEMEN

CENTRAL BANK OF YEMEN

Laila A. Mohammed

PARTNERS LAW FIRM

TARIO ABDULLAH

Zuhair Abdul Rasheed

LAW OFFICES OF SHEIKH

Al-Hashimi

AL-GHASARI TRADING

Mohamed Taha Hamood

CENTRAL BANK OF YEMEN

Ernest Mate CORPUS LEGAL PRACTITIONERS Bonaventure Mbewe

BONAVENTURE MBEWE Harriet Mdala

MUSA DUDHIA & COMPANY Jyoti Mistry

PWC ZAMBIA

Mukuka Mubanga ZESCO LTD.

Monde Mukela ENTRY POINT AFRICA

Chintu Y. Mulendema CYMA

Muchinda Muma CORPUS LEGAL PRACTITIONERS

Charles Musonda SIMSURVEY MAPPING & CONSULTANTS

Llovd Musonda PATENTS AND COMPANIES REGISTRATION AGENCY (PACRA)

Chanda Musonda-Chiluba AFRICA LEGAL NETWORK (ALN)

Arthi Muthusamy PWC ZAMBIA

Inonge Elizabeth Muuba MUSA DUDHIA & COMPANY

Kafula Mwiche MADISON FINANCIAL SERVICES PLC

Hope Ndao MUSA DUDHIA & COMPANY

Peter Ngoma SIMSURVEY MAPPING & CONSULTANTS

Miriam Sabi ZRA - TAXPAYER SERVICES

Namakuzu Shandavu CORPUS LEGAL PRACTITIONERS Lindiwe Shawa

PWC ZAMBIA

Clavel M. Sianondo MALAMBO AND COMPANY Chitembo Simwanza

ZESCO LTD.

Mutengo Sindano MINISTRY OF LANDS AND NATURAL RESOURCES

Mildred Stephenson CREDIT REFERENCE BUREAU AFRICA LIMITED T/A TRANSUNION

Jimmy Zulu DELOITTE

Lungisani Zulu BANK OF ZAMBIA

#### ZIMBABWE

FINANCIAL CLEARING BUREAU

**Richard Beattie** THE STONE/BEATTIE STUDIO

Tim Boulton MANICA AFRICA

Peter Cawood PWC ZIMBABWF

Shaxious Cheza ZIMBABWE INVESTMENT AUTHORITY

Simplicius Julius Chihambakwe CHIHAMBAKWE, MUTIZWA & PARTNERS

Clayton Z. Chikara DHLAKAMA B. ATTORNEYS Nonhlanhla Chiromo RESERVE BANK OF ZIMBABWE

Ruzayi Chiviri RESERVE BANK OF ZIMBABWE

Beloved Dhlakama DHLAKAMA B. ATTORNEYS

Farayi Dyirakumunda EXPERT DECISION

SYSTEMS ZIMBABWE Paul Fraser

LOFTY & FRASER Takunda Gumbo CHINAWA LAW CHAMBERS

Takura Gumbo ATHERSTONE & COOK

Obert Chaurura Gutu GUTU & CHIKOWERO

Charles Jaure ZIMBABWE INVESTMENT AUTHORITY

Shamiso Khupe GUTU & CHIKOWERO

Charity Machiridza BDO TAX & ADVISORY

SERVICES PVT. LTD. Rita Makarau HIGH COURT ZIMBABWE

Zanudeen Makorie

COGHLAN, WELSH & GUEST Chatapiwa Malaba

KANTOR AND IMMERMAN Oleen Maponga nee Singizi EXPERT DECISION

SYSTEMS ZIMBABWE Gertrude Maredza

GUTU & CHIKOWERO R. R. Mariwa ZIMBABWE ELECTRICITY

TRANSMISSION & DISTRIBUTION COMPANY Tsungirirai Marufu-Maune GUTU & CHIKOWERO

David Masaya PWC ZIMBABWE

Collen Masunda RESERVE BANK OF ZIMBABWE

Norman Mataruka RESERVE BANK OF ZIMBABWE

Thembiwe Mazingi COGHLAN, WELSH & GUEST Jim McComish

PEARCE MCCOMISH ARCHITECTS

Nyasha Mhunduru EXPERT DECISION SYSTEMS ZIMBABWE

H.P. Mkushi SAWYER & MKUSHI Kundai Msemburi SECURITIES & EXCHANGE

COMMISSION Sithembinkosi Msipa JUDICIAL SERVICES COMMISSION

Benjamin Mukandi FREIGHT WORLD PVT. LTD. Haruperi Mumbengegwi

MANOKORE ATTORNEYS Tiri Muringani SPEARTEC

Eldard Mutasa HIGH COURT ZIMBABWE Ostern Mutero SAWYER & MKUSHI Alec Tafadzwa Muza MAWERE & SIBANDA

LEGAL PRACTITIONERS Christina Muzerengi GRANT THORNTON ZIMBABWE

Christopher Muzhingi PWC ZIMBABWE

Sympathy Muzondiwa ŚAWYER & MKUSHI

Duduzile Ndawana GILL, GODLONTON & GERRANS

Itavi Ndudzo MUTAMANGIRA AND ASSOCIATES

Maxwell Ngorima BDO TAX & ADVISORY SERVICES PVT. LTD.

Edwell Ngwenya FREIGHT WORLD PVT. LTD.

Tatenda Nhemachena MAWERE & SIBANDA LEGAL PRACTITIONERS

Farai Nyabereka MANOKORE ATTORNEYS

Michael Nyamazana AFRICA CORPORATE ADVISORS

Dorothy Pasipanodya GILL, GODLONTON & GERRANS

Phillipa M. Phillips PHILLIPS LAW

MUVINGI & MUGADZA

BCHOD AND PARTNERS

Edward Rigby

Unity Sakhe

Bellina Sigauke

AUTHORITY

Ruby Tapera ZIMBABWE INVESTMENT

Murambiwa Tarabuku PEARCE MCCOMISH ARCHITECTS

LEGAL PRACTITIONERS

Sonia Vas SCANLEN & HOLDERNESS

Adam Bongani Wenyimo GUTU & CHIKOWFRÓ

Ruvimbo Zakeo GILL. GODLONTON & GERRANS

Nobert Musa Phiri LEGAL PRACTITIONERS John Ridgewell

CASLING, RIGBY, MCMAHON

KANTOR & IMMERMAN

RESERVE BANK OF ZIMBABWE

Sichoni Takoleza ZIMBABWE INVESTMENT

AUTHORITY

Takunda Timbe MUVINGI & MUGADZA

*Doing Business 2018* is the 15th in a series of annual reports investigating the regulations that enhance business activity and those that constrain it. The report provides quantitative indicators covering 11 areas of the business environment in 190 economies. The goal of the *Doing Business* series is to provide objective data for use by governments in designing sound business regulatory policies and to encourage research on the important dimensions of the regulatory environment for firms.





www.doingbusiness.org